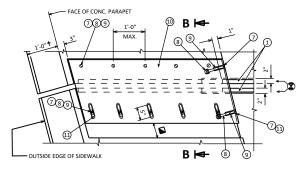
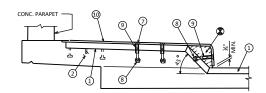


6 GALVANIZED PLATE  $\frac{2}{3}$ " X 10½" X (2'-2" LONG FOR SKEWS TO 45° AND 3'-0" LONG FOR SKEWS ≥ 45°) WITH HOLES FOR NO. 7. BEND AS SHOWN.

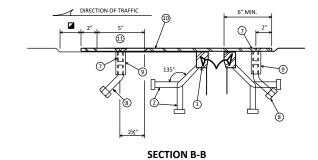


### **PLAN AT SIDEWALK**

† 1'-2" WHEN "VERTICAL FACE PARAPET TYPE 'TX' IS USED



**SECTION AT SIDEWALK** 



# HOLES FOR (2) SLOTTED HOLES FOR (2)

# PLAN OF SIDEWALK COVER PLATE WITH SLIP-RESISTANT SURFACE

PLACE SLIP-RESISTANT SURFACE ON TOP WALKING SURFACE IN SHADED AREA ONLY (NOT ON CURB FACE).

## **DESIGNER NOTES**

PRODUCT

SLIPNOT GRADE 2, STEEL

ALGRIP, STEEL

FOR JOINT REPLACEMENT PROJECTS, JOINT SHALL BE DETAILED TO MATCH ORIGINAL CONFIGURATION (STRAIGHT OR KINKED) IN ORDER TO REDUCE SUBSTRUCTURE MODIFICATIONS REQUIRED.

APPROVED SLIP-RESISTANT APPLIED SURFACES FOR STEEL PLATES

MANUFACTURER

W. S. MOLNAR COMPANY

ROSS TECHNOLOGY CORP.

CONTACT AT

1-800-SLIPNOT

1-800-345-8170

PLAN DETAILS SHALL REMOVE ENOUGH PARAPET LATERALLY, AND FULL HEIGHT, TO ENSURE DURABILITLY OF THE JOINT REPLACEMENT.

VIEW OF PARADET DI ATEC

# FROM ROADWAY

SLOPED FACE PARAPET

- BLOCK OUT CONCRETE 2" EACH SIDE OF JOINT OPENING
- JOINT OPENING DIM. ALONG SKEW PLUS ½"

STRIP SEAL COVER PLATES SLOPED FACE PARA./SDWK.



APPROVED: Laura Shadewald

1-20

. Edill a Shadeward