

# **Wisconsin Department of Transportation**

March 3, 2015

# **Division of Transportation Systems Development**

Bureau of Project Development 4802 Sheboygan Avenue, Rm 601 P O Box 7916 Madison, WI 53707-7916

Telephone: (608) 266-1631 Facsimile (FAX): (608) 266-8459

### **NOTICE TO ALL CONTRACTORS:**

Proposal #14: 1060-34-73

Zoo IC, DPW Site Facilities Milwaukee Co DPW Site

**USH 45** 

**Milwaukee County** 

### Letting of March 10, 2015

This is Addendum No. 2, which provides for the following:

### **Special Provisions**

Revised Special Provisions		
Article	Description	
No.	Description	
63	Gabion Pillars	
93	Storage Building 1, Storage Building 2, Salt Brine Building, Bins	

#### **Plan Sheets**

Revised Plan Sheets		
Plan	Plan Sheet Title (brief description of changes to sheet)	
Sheet		
5	Typical Sections (Concrete pavement shall be doweled)	
6	Typical Sections (Concrete pavement shall be doweled)	
69	Site Landscape Details (Gabion baskets shall be 9 gauge steel)	
158	Building Plan Typical Masonry Sections and Details (#4 stirrups @ 8" OC for Storage Bldg 1)	

The responsibility for notifying potential subcontractors and suppliers of these changes remains with the prime contractor.

Sincerely,

## Mike Coleman

Proposal Development Specialist Proposal Management Section

### ADDENDUM NO. 2 1060-34-73 March 3, 2015

#### **Special Provisions**

### 63. Gabion Pillars, Item SPV.0060.7001.

Delete the first paragraph under **B.1 Gabion Baskets** and replace with the following:

Furnish assembled gabion baskets comprised of 3" x 3" 9 ga. galvanized wire welded mesh with galvanized spiral bind connectors. Baskets to be 3-feet wide, 1 ½-feet tall, and 6' long. Stacked baskets to be connected with spiral bound connectors.

93. Storage Building 1, Item SPV.0105.0102; Storage Building 2, Item SPV.0105.0103; Salt Brine Building, Item SPV.0105.0104; Bins, Item SPV.0105.0105.

Add the following bullet point under the following existing paragraph in A.3 Submittals:

- Shop Drawings: For building structure components (include plans, elevations, sections, details, and attachments to other work) including:
  - Precast concrete.

Replace the first paragraph under A.4 Building Permits with the following:

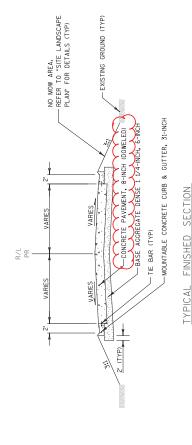
Department of Commerce approval has been obtained by the department. Submit one set of properly signed and sealed precast plans, a completed SB-118 application form signed by a professional engineer licensed to practice in the State of Wisconsin, and a \$100 submittal fee to Industry Services, P.O. Box 7162, Madison, WI 53707-7162. Reference transaction identification number 2488643 and site identification number 808890 on the application form.

Building permits shall be obtained by the contractor.

### **Plan Sheets**

The following  $8\frac{1}{2}$  x 11-inch sheets are attached and made part of the plans for this proposal: Revised: 5, 6, 69, and 158.

**END OF ADDENDUM** 



NO MOW AREA. REFER TO "SITE LANDSCAPE PLAN" FOR DETAILS (TYP)

VARIES

VARIES

Z 8 -

- EXISTING GROUND (TYP)

-BASE AGGREGATE DENSE 1 1/4-INCH, 8-INCH

\*SLOPE IS 2:1 FROM STA. 1PR+28, 18LT TO STA. 1PR+85, 44' LT

-HMA TYPE E-1, 4-INCH

2' (TYP)

VARIES

CONCRETE CURB & GUTTER, 31-INCH

TYPICAL FINISHED SECTION

PARK AND RIDE

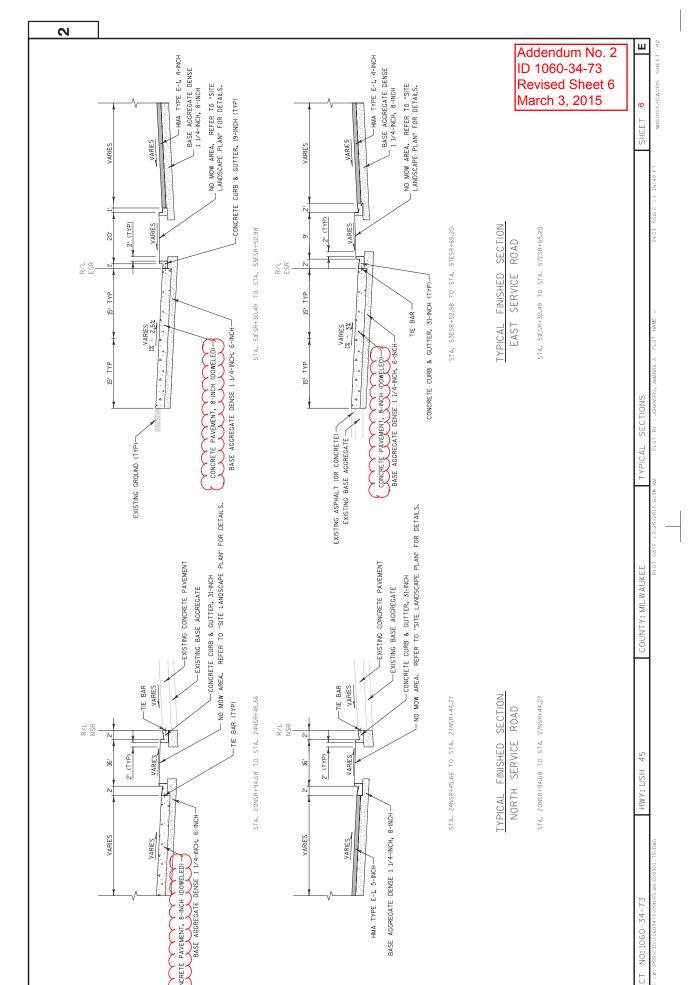
STA, 5PR+39,03 TO STA, 7PR+48,11

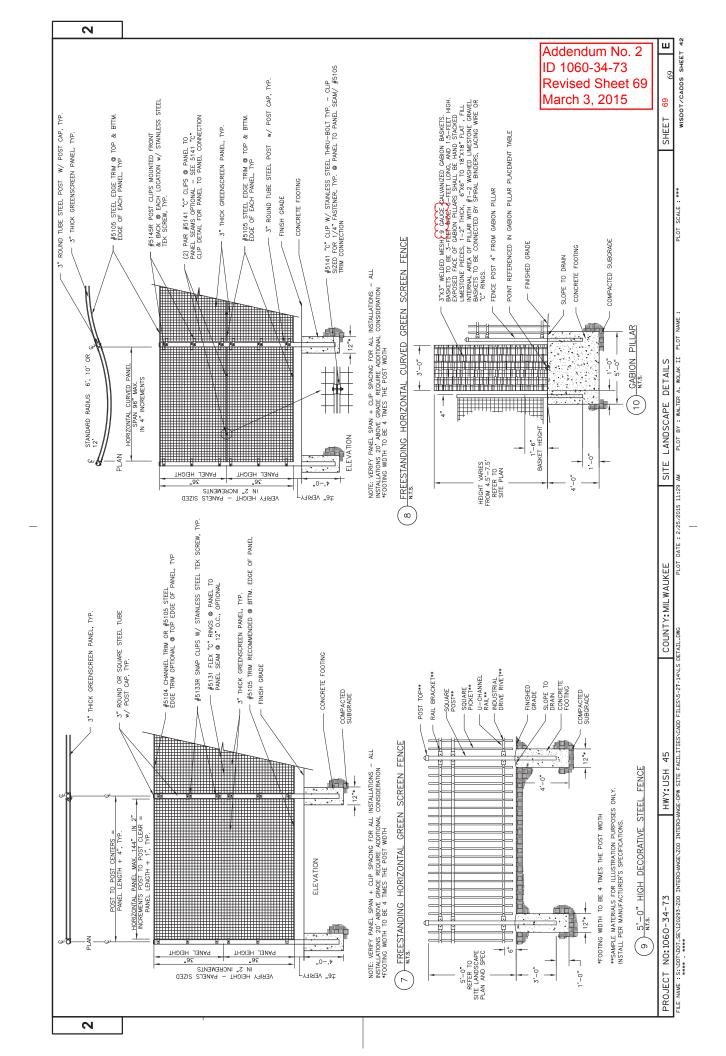
PARK AND RIDE

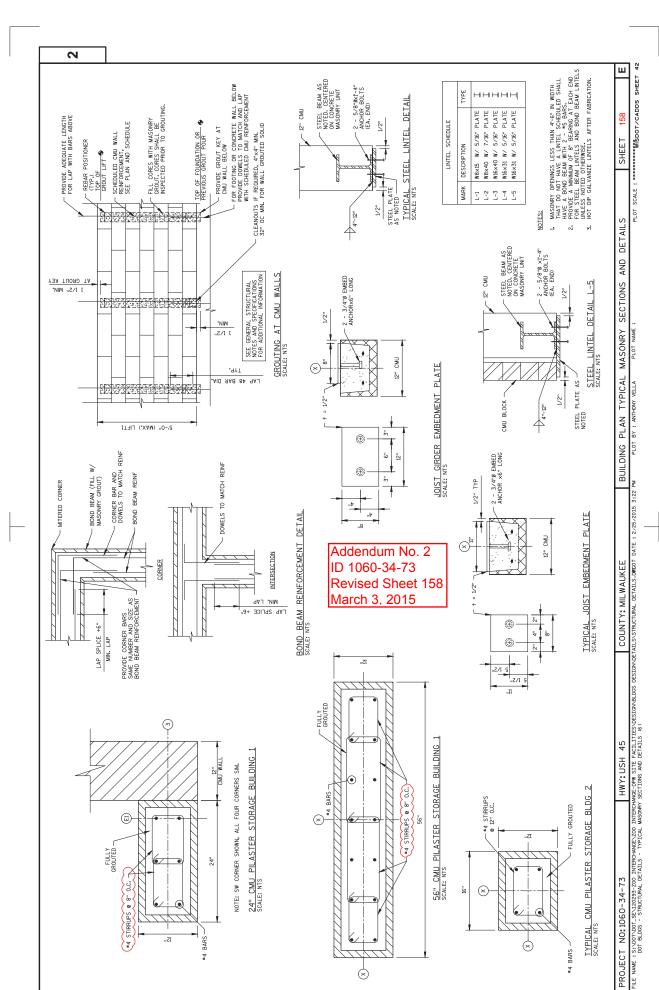
STA, 1PR+30,91 TO STA, 5PR+39,03

ш

N







 $\bigotimes$ 

#4 BARS -