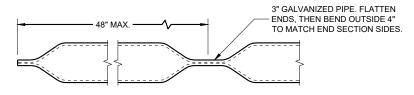
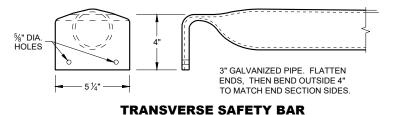
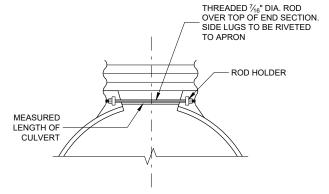


FRONT VIEW FRONT VIEW

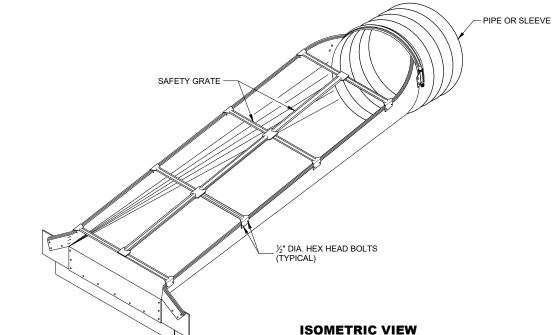


LONGITUDINAL SAFETY BAR

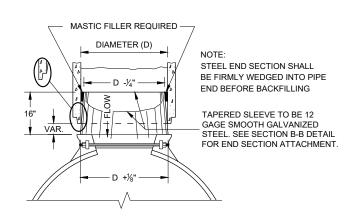




TYPE 2 CONNECTION DETAIL



(48" SIZE ILLUSTRATED)



STEEL ADAPTER SLEEVE FOR CONCRETE PIPE

GENERAL NOTES

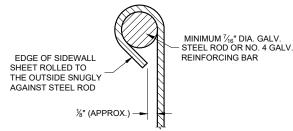
DETAILS OF CONSTRUCTION, MATERIALS AND WORKMANSHIP NOT SHOWN ON THIS DRAWING SHALL CONFORM TO THE PERTINENT REQUIREMENTS OF THE STANDARD SPECIFICATIONS AND THE APPLICABLE SPECIAL PROVISIONS.

SAFETY GRATES SHALL BE FABRICATED FROM 3-INCH DIAMETER GALVANIZED PIPE MEETING THE REQUIREMENTS OF ASTM A-53, GRADE B, SCHEDULE 40 OR APPROVED EQUAL. THE LONGITUDINAL BAR SHALL BE WELDED TO THE TRANSVERSE BARS WHERE THE BARS CROSS. THE NUMBER OF TRANSVERSE BARS REQUIRED WILL VARY DEPENDING ON THE LENGTH OF THE END SECTION.

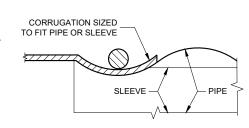
SLOPED STEEL ENDWALLS LOCATED AT THE ENDS OF CONCRETE CULVERT PIPE SHALL BE FURNISHED WITH STEEL ADAPTER SLEEVES.

STEEL APRON ENDWALLS FOR CULVERT PIPE CROSS DRAINS											
PIPE	MIN. THICKNESS		D	IMEN	SIONS	(INCHES)	L DIMENSIONS (INCHES)				
DIA.			Α	Н	w	OVERALL	SLOPE	LENGTH	SLOPE	LENGTH	
(IN.)	IN.	GAGE	, ,			WIDTH		INCHES		INCHES	
36	.109	12	12	9	42	66	4:1	104	6:1	156	
42	.109	12	16	12	48	80	4:1	128	6:1	192	
48	.109	12	16	12	54	86	4:1	152	6:1	228	
54	.109	12	16	12	60	92	4:1	176	6:1	264	
60	.109	12	16	12	66	98	4:1	200	6:1	300	

STEEL APRON ENDWALLS FOR PIPE ARCH SLOPED CROSS DRAINS												
EQUIV	INCHES		MIN. THICKNESS		DIMENSIONS (INCHES)				L DIMENSIONS (INCHES)			
DIA. (IN.)					_	н	w	OVERALL	CL ODE	LENGTH	CL ODE	LENGTH
	SPAN	RISE	IN.	GAGE	Α	П М	VV	WIDTH	SLOPE	INCHES	SLOPE	INCHES
30	35	24	.079	14	12	9	41	65	4:1	56	6:1	84
36	42	29	.109	12	12	9	48	72	4:1	76	6:1	114
42	49	33	.109	12	16	12	55	87	4:1	92	6:1	138
48	57	38	.109	12	16	12	63	95	4:1	112	6:1	168
54	64	43	.109	12	16	12	70	102	4:1	132	6:1	198
60	71	47	.109	12	16	12	77	109	4:1	148	6:1	222



SECTION A - A



SECTION B - B

STEEL APRON ENDWALLS FOR CULVERT PIPE AND PIPE ARCH SLOPED CROSS DRAINS

STATE OF WISCONSIN
DEPARTMENT OF TRANSPORTATION

 APPROVED
 /S/ Jerry H. Zogg

 6/5/2012
 /S/ Jerry H. Zogg

 DATE
 ROADWAY STANDARDS DEVELOPMENT ENGINEER

SDD 08F08 - 02

DD 08F08 - (

Standard Detail Drawing 8F8

June 14, 2012

Steel Apron Endwalls for Culvert Pipe and Pipe Arch Sloped Cross Drains

References:

NONE

Bid items associated with this drawing:

<u>ITEM NUMBER</u>	DESCRIPTION	<u>UNIT</u>
521.0300 - 0499	Apron Endwalls for Culvert Pipe Sloped Cross Drains Steel (size) (slope)	EACH
521.0500 - 0699	Apron Endwalls for Pipe Arch Sloped Cross Drains Steel (size) (slope)	EACH

Standardized Special Provisions associated with this drawing:

STSP NUMBER TITLE

NONE

Other SDDs associated with this drawing:

NONE

Design Notes:

Review FDM Chapter 13 (<u>FDM 13-1</u>) and <u>FDM 11-45-30</u>.

Contact Person:

Ed Lilla (608) 266-2312