

Table of Contents

I.2 Inspection Program Overview	2
1.2.1 Introduction	2
1.2.2 Program Summary	2
1.2.2.1 Bridge Inspection Program	3
1.2.2.2 Ancillary Structures Inspection Program	5
1.2.3 Program Leadership and Organization	6
1.2.3.1 Management Qualifications	7
1.2.3.2 Field Inspection Team Qualifications and Responsibility Attributes	17
Qualifications	21
1.2.4 Official Structure Files	24
1.2.5 WisDOT Bridge Inspection Quality Contol Program	26
1.2.5.1 Purpose	26
1.2.5.2 Components	26
1.2.5.3 Training Courses	
1.2.5.4 Inspector Qualification Records	28
1.2.5.5 Data Management	29
1.2.5.6 Inspection Operations	30
1.2.5.7 Inspection Frequency Compliance Procedure	31
1.2.5.8 Inspection Meetings	34
1.2.5.9 Quality Control Best Practices	34
1.2.5.10 Quality Control DT Form	35
1.2.6 WisDOT Bridge Inspection Quality Assurance Program	37
1.2.6.1 Purpose	37
1.2.6.2 Components	37
1.2.6.3 Quality Assurance Field Reviews	38
1.2.6.4 Quality Assurance DT Form	40
1.2.6.5 Example Schedules for Various QA Reviews	41
1.2.6.6 Field Review Summary Report	42
1.2.6.7 Disqualification/Requalification Procedures	42
1.2.6.8 WisDOT Quality Assurance Metrics	43
1.2.6.9 Quarterly Performance Measures on Inspection Compliance	44

1.2 INSPECTION PROGRAM OVERVIEW

1.2.1 Introduction

The goal of the Wisconsin Department of Transportation (WisDOT) Structures Inspection Program is to compile accurate inventory and condition data, along with the functional, structural, maintenance, and safety conditions of all transportation-related structures in the state in order to provide a safe and economically prudent infrastructure. The information in these records is gathered through thousands of structure inspections conducted at regular intervals. Standardized and consistent methods must be used to inspect and report on these structures if the program database is to be of any substantial use. Without a standardized system of inspection methods, inspection frequencies, and inspection reporting systems, the likelihood of vital information being overlooked or misreported increases dramatically. An inaccurate assessment or an overlooked problem can result in increased long-term maintenance costs and the consequences associated with failure of the structure. Therefore, the primary aim of this program is to provide the structure inspector with a framework that promotes consistency and uniformity in the methods used to inspect and document the condition of highway structures throughout the state.

The Structure Inspection Program shall follow the values as outlined in the WisDOT Strategic Directions Statement:

- Accountability
- Attitude
- Communication
- Excellence
- Improvement
- Integrity
- Respect
- Teamwork

1.2.2 Program Summary

The Structure Inspection Program operates under the directives of the Federal Highway Administration (FHWA) and the Wisconsin Department of Transportation (WisDOT) Bureau of Structures (BOS). The mission of the program is three-fold:

- 1. Ensure public safety.
- 2. Provide the most efficient use of resources for maintaining the serviceability of Wisconsin's transportation-related structures.
- 3. Maintain compliance with all federal and state laws, rules, and policies.

The Structure Inspection Program in Wisconsin is actually composed of two separate programs: bridges and ancillary structures.

1.2.2.1 Bridge Inspection Program

The WisDOT Bridge Inspection Program is federally mandated and has been in effect since 1971. The policies of the bridge inspection program are based upon the National Bridge Inspection Standards (NBIS) which are published in the Code of Federal Regulations, 23 CFR 650, subpart C. Bridge Inventory data inspection reports and records are warehoused by WisDOT in an electronic database, the Highway Structures Information System (HSIS). Inventory and inspection data from HSIS for all publicly owned bridges in Wisconsin are compiled and forwarded to the FHWA in a prescribed format on an annual basis. This submittal to FHWA includes element level data for those bridges requested by FHWA. Refer to the other portions of Part 2 of this Manual for further specific discussions on bridge inspections.

The American Association of State Transportation and Highway Officials (AASHTO) defines a bridge as:

"[A] structure including supports erected over a depression or an obstruction, such as water, highway, or railway, and having a track or passage way for carrying traffic or other moving loads, and having an opening measured along the center of the roadway of more than twenty feet (20 ft.) between undercopings of abutments or spring lines of arches, or extreme ends of openings for multiple boxes; it may also include multiple pipes, where the clear distance between openings is less than half of the smaller contiguous opening."

Refer to figures 1.2.2.1 - 1 and 1.2.2.1 - 2 for examples on measurement used to define a bridge.

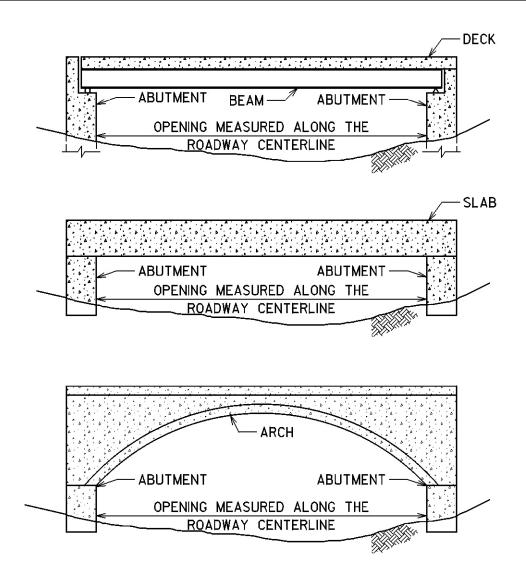


Figure 1.2.2.1-1: Measurement for Definition of a Bridge.

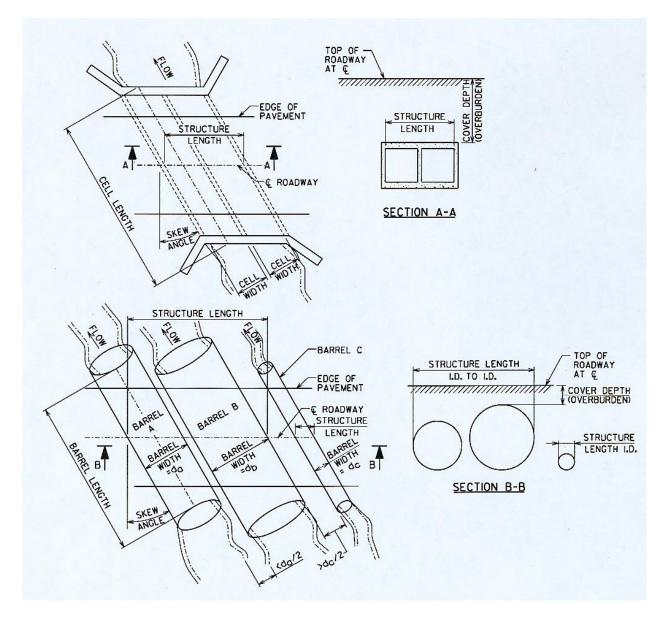


Figure 1.2.2.1-2: Measurement for Definition of a Culvert Structure.

1.2.2.2 Ancillary Structures Inspection Program

There currently is no national standard for the inspection of ancillary highway structures. WisDOT recognizes that neglecting the inspection of ancillary highway structures can result in increased maintenance costs and pose a safety risk to the traveling public. As a result, WisDOT has created a program for the routine inspection and maintenance of ancillary highway structures. Refer to Part 4 of this Manual for further specific discussions on the inspection of ancillary highway structures.

1.2.3 Program Leadership and Organization

NBIS Metric #1: Bridge inspection organization states:

An organization is in place to inspect, or cause to inspect, all highway bridges on public roads.

Organizational roles and responsibilities are clearly defined and documented for each of the following aspects of the NBIS: policies and procedures, QC/QA, preparation and maintenance of a bridge inventory, bridge inspections, reports, and load ratings.

Functions delegated to other agencies are clearly defined and the necessary authority is established to take needed action to ensure NBIS compliance.

An Inspection program manager (PM) is assigned the responsibility for the NBIS.

There are several levels of administration or management for the statewide structure inspection program. The Wisconsin Department of Transportation (WisDOT) Bureau of Structures, more specifically the Chief Structures Maintenance Engineer, is charged with administering the Statewide Structure Inspection Program. Therefore, the Chief Structures Maintenance Engineer also holds the title of Statewide Structure Inspection Program Manager. The Assistant Statewide Program Manager (ASPM), Region Program Managers (RPM), and County Managers follow under the leadership of the Statewide Structure Program Manager (SPM).

The organization of the state structure inspection program is shown in Figure 1.2.3-1 and described in detail later in this chapter.

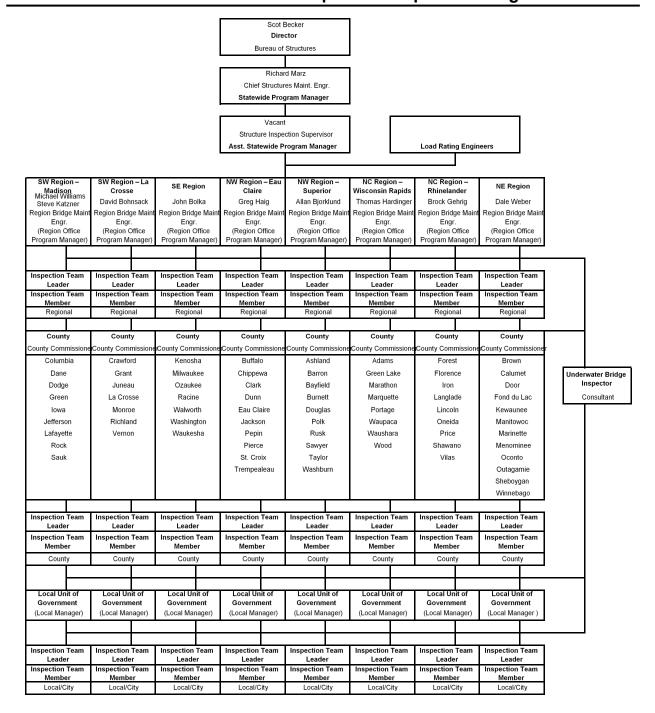


Figure 1.2.3-1: Structure Inspection Program Organization.

1.2.3.1 Management Qualifications

For the safety of the public, it is important that qualified personnel inspect Wisconsin's transportation facilities. Structure inspectors are required to render judgments on a daily basis pertaining to the safety and integrity of the bridges and ancillary highway structures they

inspect. Inspection program managers make important decisions ranging from suggestions regarding the allocation of scarce rehabilitation dollars to the decision to close a major structure. Therefore, it is important that inspectors and program managers are highly trained and adept individuals who understand the mechanics, behavior trends, and economics of a wide variety of structure types. WisDOT has adopted strict criteria for the qualification of structure inspectors and inspection program managers. In addition, all structure inspectors and inspection program managers are expected to be thoroughly familiar with this Manual.

The SPM, ASPM, CPM and RPM shall have the following minimum qualifications (shown also in Figure 1.2.3.1-1) as detailed in the *NBIS Metrics for the Oversight of the National Bridge Inspection Program*, Metric 2: Qualifications of personnel – Program Manager, which states:

- 1. The Program Manager (PM) is either a registered professional engineer or has tenyears of bridge inspection experience.
- The PM has successfully completed FHWA approved comprehensive bridge inspection training, must have attended and passed a comprehensive two-week training course such as the Federal Highway Administration (FHWA) "Safety Inspection of In-Service Bridges" (National Highway Institute (NHI) Course Number 130055) or approved course by the SPM or ASPM.
- 3. The PM has completed periodic bridge inspection refresher training according to State policy within the last 5 years.

The Regional Program Managers must be capable of overseeing the County Managers (qualifications shown in Figure 1.2.3.1-1):

- must have attended and passed a comprehensive two-week training course such as the Federal Highway Administration (FHWA) "Safety Inspection of In-Service Bridges" (National Highway Institute (NHI) Course Number 130055), AND
- 2. must be a registered professional engineer in the State of Wisconsin with appropriate training and experience,

OR

must have a minimum of 10 years* experience in bridge safety inspection assignments in a responsible capacity.

LEVEL	QUALIFICATIONS	COMMENTS
SPM		
ASPM	NHI 80 hour In-Service Bridge Training	
RPM	ANDWI P.E. Registration OR 10 yrs Experience	
CPM		

Figure 1.2.3.1-1: Program Manager Qualifications.



Statewide Inspection Program Manager

The Statewide Program Manager (SPM) is responsible for the organizational unit management of structure inspections, inventory, and reporting. The SPM is responsible for the overall supervision of the inspection teams in the field. The SPM advises on technical issues concerning problems or deficiencies discovered during the inspection. The SPM also assists the Assistant Statewide Program Manager (ASPM) or Inspection Team Leader (ITL) to determine what, if any, maintenance or repair actions are appropriate. Decisions regarding load posting and long-term bridge closures require the approval of the SPM or delegate.

A sound background in structure inspections, rehabilitation, and maintenance is required for the SPM to be an efficient and effective manager. On occasion, specialized knowledge and skills in fields such as structural design, construction, mechanical systems, electrical systems, soils, construction materials, and emergency repair techniques will be required.

The SPM is the liaison between the FHWA and WisDOT. The SPM is responsible for ensuring that WisDOT complies with Federal directives regarding structure inspection and maintenance. This includes making sure that all structures are inspected at the proper intervals and that the state structure files are kept up-to-date and accurate. This person is responsible for the Leadership and overall management of the statewide structure inspection and inventory program, statewide structure load posting program, statewide structure maintenance program, and statewide training of structure inspectors. The SPM has overall responsibility for personnel supervision; scheduling of structure inspections, maintenance, securing inspection and repair specialists; and scheduling the use of WisDOT-owned underbridge access machines. The responsibilities of this position that pertain directly to structure inspection and maintenance are described in more detail below:

- 1. Program leadership and management of the statewide structure inspection, inventory, and maintenance programs.
 - a. Monitor federal structure inspection requirements and recommend policy changes to assure that Wisconsin's program complies with all federal directives.
 - b. Ensure that inspection data is uploaded to centralized data file within mandated timeframes.
 - c. Review and confirm that all structures in the state are inspected at a frequency and by a method consistent with the National Bridge Inspection Standards, Section 84.17 SS, and Administrative Rule Trans. 212.
 - d. Leadership and the oversight of quality assurance reviews of region and local (County) inspection program operations and bridge inspectors. Coordinate with federal, state, and local governmental agencies.
 - e. Leadership and management of special inspection and in-depth inspection programs for structures with fracture critical members, underwater members or unique or special features requiring additional attention during inspection to assure the safety of such structures.
 - f. Conduct annual inspections of state border bridges in company with the respective state's personnel and region offices to determine required



maintenance efforts or other courses of action and then lead the effort to accomplish Wisconsin's portion of the required maintenance or action.

- g. Negotiate and coordinate updates to border bridge agreements with bordering states on the inspection, maintenance and repair of border bridges. Responsible for budgeting, tracking, and invoice approval for work performed by bordering states on Border Bridges.
- h. Manage and provide oversight of the moveable bridge aid programs.
- 2. Program leadership and management of the statewide load posting program.
 - a. Oversee monitoring of the signing of bridges statewide that require load posting.
 - b. Review and confirm that load posted structures receive required inspections as required by federal and state laws, rules, and policy.
 - c. Oversee quality assurance reviews with personnel from region offices and local units of government to assure that proper signing is in place for structures that require load posting.
- 3. Leadership and management of related programs.
 - a. Coordinate and provide technical support for the inspections and repairs of the Merrimac Ferry to ensure safe and available service to the traveling public.
 - b. Act as liaison between the Bureau of Railroads and Harbors and the Bureau of Structures to accomplish the state-owned railroad bridge inspections.
 - c. Work with staff and regions to furnish inspectors to accomplish the above.
 - d. Assist Regional Program Manager (RPM) in arranging vehicles and equipment as necessary for additional testing of railroad bridges.
 - e. Manage a technological transfer program for inspection of bridges and ancillary structures on the state-owned short line railroads.
 - f. Coordinate and provide technical support for the inspection and certain maintenance activities involved with weigh scale buildings, pits, and platforms.
- 4. Training of statewide bridge inspection, maintenance, and repair specialists to perform their duties.
 - a. Develop, monitor, and update training programs for state, county, city, village, town, and private consultant structure inspectors in structure inspection, maintenance, and repair techniques.
 - b. Arrange or conduct structure inspection, maintenance, and repair training programs throughout the state.



- c. Assist the region offices in giving refresher structure inspection and maintenance training programs.
- 5. Leadership and management of bridge inspection, maintenance, and repair personnel.
 - Manage structure inspectors, structure inspection specialists, and structure repair specialists to meet the needs of the statewide structure inspection and repair program.
 - b. Manage the WisDOT-owned underbridge access equipment to assist in the inspection, maintenance, and repair of structures statewide.
 - c. Manage inspection and repair activities to assure proper staffing by region and county personnel. Retain the services of private consultants or contractors to supplement region or county staff, as needed, to perform specialized inspection, testing or repair techniques.
 - d. Provide budget and training for personnel on proper access, equipment operation, and safety procedures.
- 6. Leadership in the determination, formulation, and administration of programs and policies.
 - a. Develop, implement, and evaluate policies, standards, procedures, and programs.
 - b. Analyze federal and state legislation administrative rules and national and industry standards for incorporation in programs and policies.
 - c. Recommend the revision of legislation and participate in new legislation development.
- 7. Leadership and overall responsibility for prompt, decisive, and effective responses to emergencies (e.g., floods, major bridge damage, and bridge failures).
- 8. Determination, development, and management of inspection and maintenance budgets for the Structures Maintenance Section within the Bureau of Structures.

Assistant Statewide Program Manager

The responsibilities of the Assistant Statewide Program Manager (ASPM) include the supervision of structure inspection, maintenance, operation, and related programs of the WisDOT Structure Inspection Unit in order to assure uniformity and consistency statewide. As a result, the ASPM is directly involved with the region, and local (county), inspection and maintenance programs. The ASPM is responsible for region, and local (county), compliance with federal and state laws and policies regarding structure inspection. The ASPM has direct responsibility for personnel supervision; scheduling of structure inspections, maintenance, securing inspection and repair specialists; and scheduling the use of WisDOT owned underbridge access machines. The responsibilities of this position that pertain to structure inspection are described in more detail below:



- 1. Program leadership and supervision of the structures inspection, inventory, and maintenance programs.
 - a. Monitor and evaluate region and staff performance of structure inspection procedures and methods to assure policy compliance and statewide continuity.
 - b. Direct and conduct quality assurance reviews of region and local (county) program operations and bridge inspectors. Coordinate with federal, state, and local governmental agencies.
 - c. Support Regional Program Managers (RPM) in the oversight of the inspection of local structures including recommendations for posting load restrictions, closing of structures, replacement, and frequency of inspections.
 - d. Coordinate the relationships between the inspection program, bridge management engineer, and the structure replacement, structures maintenance, and structure asset management programs.
 - e. Innovation: Analyze and evaluate new methods and equipment for incorporation in the inspection procedures.
 - f. Provide direction and oversight on which structures should receive an in-depth inspection, underwater inspection, or other special inspection procedures.
 - g. Solicitation and recommend selection of consultants for structure inspections. .
 - h. Manage the inspector certification program; assigning inspector numbers and maintaining credentials on bridge inspectors.

2. Supervision of related programs

- a. Coordinate and provide technical support for the inspections of and the repairs to the Merrimac Ferry to assure safe and available service to the traveling public.
- b. Act as liaison between the Bureau of Railroads and Harbors and the Bureau of Structures to accomplish the state-owned railroad bridge inspections.
- c. Work with staff and regions to furnish inspectors to accomplish the above.
- d. Assist Regional program manager (RPM) in arranging vehicles and equipment as necessary for additional testing of railroad bridges.
- e. Coordinate and administer a technological transfer program for inspection of bridges and ancillary structures on the state-owned short line railroads.
- f. Coordinate and provide technical support for the inspection and certain maintenance activities involved with weigh scale buildings, pits, and platforms.
- 3. Supervision and scheduling of bridge inspection, maintenance, and repair personnel.



- a. Supervise and scheduling of Bureau of Structures structure inspectors, structure inspection specialists, and structure repair specialists to meet the needs of the statewide structure inspection and repair program.
- b. Supervise and Scheduling of the WisDOT-owned underbridge access equipment to assist in the inspection, maintenance, and repair of structures statewide.
- c. Participate in select inspection and repair activities to assure proper staffing by region and county personnel. Retain the services of private consultants or contractors to supplement region or county staff, as needed, to perform specialized inspection, testing or repairs.
- d. Provide opportunities and training for personnel on proper access, equipment operation, and safety procedures.
- 4. Planning and directing the establishment and implementation of policies, programs, manuals, training, and services for the region and local (county) structures maintenance and inspection programs.
- 5. Leadership and delegation of prompt, decisive, and effective responses to emergencies (e.g., floods, major bridge damage, and bridge failures).
- 6. Determination, development, and management of inspection and maintenance budgets in accordance with the Structures Maintenance Section.
- 7. Provide recommendations to the SPM on inspection and maintenance budget issues for the Structures Inspection Unit.

Region Program Manager

The WisDOT Region Program Managers (RPM) are responsible for all state-owned bridges in their respective regions. The RPM has oversight responsibility for all bridges; including county bridges, city bridges, village bridges, and township bridges in their geographic region. County Program Managers (CPM) report to the RPM on matters related to structure inspection policy and procedures. The RPM is responsible for the following items:

General

- Wisconsin statutes delegate the Inspection program manager responsibilities for locally owned bridges to county program managers where the county program manager meet the qualifications for inspection program managers as described previously or their designee.
- 2. Inspection: the inspections of all state owned structures are scheduled and coordinated by the RPM. The RPM is responsible for the Quality Control (QC) of inspections on state owned structures. The RPM is responsible for the oversight of the County inspection programs in their geographic region and monitoring the completion and timeliness of local bridge inspections.



3. Maintenance: All maintenance required on state-owned structures is arranged by the region staff working with the RPM, typically through the counties. All maintenance items required on locally-owned bridges are the responsibility of the bridge owner and should be acted on in a timely manner as identified by the RPM in consultation with the SPM. If critical, serious or safety related maintenance items on locally-owned bridges are not dealt with in a timely manner, the region has authority to order the county to instigate the necessary repairs or close the bridge entirely or partially to traffic.

State-Owned Structures

- 1. Maintain up-to-date and accurate inventory and inspection data in HSIS for all state-owned bridges in their region.
- 2. Coordinate and assure compliance with structure inspection policies and procedures for all state-owned bridges in their region. As part of this process, the RPM shall:
 - a. Ensure that all bridges under their jurisdiction are receiving timely and appropriate inspections by qualified personnel.
 - b. Notify each inspector operating on the region's behalf that inspection Reports shall be entered into HSIS within twenty eight days (28 days) of the end of the field inspection.
 - c. Ensure that all state-owned structure inspection results are entered into WisDOT Highway Structures Information System (HSIS).
 - d. Ensure Load posted verification forms are entered into HSIS for any new or updated posting signage.
- Coordinate and ensure compliance with structure replacement and rehabilitation procedures for all state-owned bridges in the region. For this process, the RPM shall determine which structures are eligible for replacement or rehabilitation, and prioritize those structures.
- 4. Budget, Schedule, and Coordinate maintenance activities on state owned structures. Institute Bridge Preservation activities as directed by Bridge preservation policies.
- 5. The region shall submit an annual update of its structure inventory (Completion list) to the Statewide Structure Management Engineer in the Development Section of the Bureau of Structures (BOS) denoting new structures and structures no longer in service.

Locally-Owned Bridges

- 1. The region does request information from county managers, and those county managers are required to fulfill such requests in a timely manner as defined by the RPM in consultation with the SPM.
- 2. Keep the SPM and ASPM informed of changes to county Highway commissioners and CPM's



- 3. Monitor timeliness of local structure inspections through automated scheduling reports and coordinate with the CPM to ensure inspections are getting completed and inspected on time. Keep the SPM and ASPM informed of the status and reasoning for inspection that are late or past-due. As part of this process, the RPM shall:
 - a. Ensure that all bridges are receiving timely and appropriate inspections by qualified personnel.
- Notify each county program manager that inspections shall be entered into HSIS within twenty eight days (28 days) of the end of the field inspection.c. Ensure that all structure inspection results are entered into WisDOT Highway Structures Information System (HSIS).
- 5. Serve as the appeals administrator should a county not agree with a bridge inspection report or its recommendations.
- 6. Review county program manager qualifications. In counties where the County Commissioner does not meet the criteria for program managers, as set forth in Figure 1.2.3.1-1, the RPM must have on file a written agreement with the county commissioner that details and delegates the administrative responsibilities for the county program to a qualified program manager. Forward a copy of this agreement to the SPM..
- 7. Maintain a schedule of and Conduct regular written quality assurance (QA) evaluations of the county programs. The evaluation report should follow Section 1.2.6 of this manual.

County Program Manager

The WisDOT delegates to the county commissioners all inspection, load posting and maintenance responsibility for local owned structures on county, city, village, and town roads in their county. The county commissioner may be the county manager for structure inspections. The county manager is responsible for the following items and must meet the qualifications set forth previously for Inspection program manager. If a county commissioner does not meet the qualifications, then he/she shall make a formal, written agreement with a qualified individual to serve as county inspection program manager. The county commissioner shall file a copy of this agreement with the RPM, who will forward a copy to the SPM.

- 1. WisDOT does request information from county program managers. County program managers are required to fulfill such requests in an efficient and timely manner.
- 2. Maintain an up-to-date library of all locally-owned bridge records for the county. The county program manager shall coordinate and assure compliance with structure inspection procedures for all locally-owned bridges in the county. As part of this process, the county program manager shall:
 - a. Notify each local unit of government, in writing, that all local bridges shall be inspected bi-annually.
 - b. Ensure that all bridges are receiving timely and appropriate inspections by qualified personnel.



- c. Ensure that all structure inspection results are entered into WisDOT Highway Structures Information System (HSIS) and shall be entered into HSIS within twenty eight days (28 days) of the end of the field inspection
- d. Provide guidance and assistance as necessary to the local units of government.
- 3. Provide for Quality Control (QC) of the inspection program in the county.
- 4. Coordinate and ensure compliance with bridge replacement and rehabilitation procedures for all locally-owned bridges in the county. For this process, the county program manager, with the approval of the county commissioner, shall:
 - a. Notify each local unit of government, in writing, of the eligible local bridges and ask that they priority rate these bridges.
 - b. Meet with each local unit of government for eligible bridges to discuss their bridge stewardship responsibilities.
- 5. Serve as the appeals administrator should a local unit of government not agree with a bridge inspection report or its recommendations.
- 6. Coordinate and assure compliance with TRANS 212.10 requirements for load posted or closed locally-owned bridges in the county. Ensure current load posted verification forms are entered into HSIS when posting signage is erected or updated.

City, Town, and Village Manager

Wisconsin Trans 212 places responsibility for locally owned bridges within counties with that county's Highway Commissioner. Though cities, villages, and towns within a county may have staff or consultant perform inspections, qualify as inspection program managers, and/or perform maintenance on bridges; Wisconsin does not recognize inspection programs below the county level.

Load Rating Engineer

The load rating engineer is an individual responsible for determining and maintaining current and accurate load carrying capacity for a bridge through data obtained from existing plans and pertinent condition and defect information provided from the inspection report. Responsibilities include reviewing inspection reports for changed conditions that warrant revisions to load ratings on file through automated reporting, revising load ratings where required, creating load rating files for new bridges, and ensuring that the findings from load ratings are implemented.

Qualifications

The minimum qualifications for a Load Rating Engineer are established in the NBIS *Metrics for the Oversight of the National Bridge Inspection Program* Metric 4: Qualifications of personnel –Load Rater Engineer, which states:

1. The individual charged with the overall responsibility for load rating bridges must be a registered Professional Engineer.

1.2.3.2 Field Inspection Team Qualifications and Responsibility Attributes

The field inspection team consists of the personnel who are in the field doing the majority of the hands-on inspection work. These personnel typically include Inspection Team Leaders (ITLs) and Inspection Team Members (ITMs), both of which are explained in detail below. County, Region and Statewide Program Managers are automatically qualified to do field inspection as an ITL because the job requirements for those positions encompass the job requirements for the ITL, as described below.

POSITION	DESCRIPTION	COMMENTS
TEAM LEADER	NHI 80 hour In-Service Bridge Training AND WI P.E. Registration OR 5 yrs Bridge Safety Inspection Experience OR NICET Level III or IV Certification AND WisDOT Bridge Inspection Refresher Training	WI Policy for In-service Bridge Inspection
	NHI Fracture Critical Inspection Training AND Must be qualified Team Leader for In-Service Bridge Inspections	WI Policy for Fracture Critical Inspections
	NHI Underwater Inspection Training AND Certified Diver Must be qualified Team Leader for In-Service Bridge Inspections	WI Policy for Underwater Dive Inspections
	NHI Ancillary Structures Inspection Training AND Certified Welding Inspector (CWI)	WI Policy for Sign/Signal Inspections
TEAM MEMBER	Qualifications as required by Inspection Team Leader. NHI 80 hour In-Service Bridge Training course strongly encouraged.	

Figure 1.2.3.2-1: Inspection Team Qualifications.

Inspection Team Leader (ITL)

The ITL is responsible for leading the structure inspection team and planning, preparing, and performing structure inspections. The ITL is ultimately responsible for reviewing the inspection report or form and signing it. The ITL is also responsible for the content of any written inspection report and serves to ensure the quality of any inspections they lead. The ITL shall be familiar with this Manual and preferably have a strong background in such areas as structural engineering, structure behavior trends, bridge maintenance, and rehabilitation techniques. The ITL is also responsible for the general safety of the work site. Safety items can include obtaining and monitoring any required traffic control, ensuring each ITM complies with safety procedures, proper use of access equipment, and more. There must be at least one ITL at the



structure site at all times during each field inspection. A more complete discussion of the duties and responsibilities of the ITL are in Section 1.4.2.

Federal and State laws and rules define the qualifications and duties of the inspection team leader. People who sign inspection reports without meeting those qualifications, or who sign reports without being at the structure site and participating in the inspection as defined in the American Association of State Transportation and Highway Officials (AASHTO) Manual for Bridge Evaluation, may be subject to prosecution for forgery or fraud under Wisconsin Statutes §§943.38 and 943.39 or other applicable state or federal laws.

ITL Qualifications

The minimum qualifications for an Inspection Team Leader are established in the NBIS *Metrics* for the Oversight of the National Bridge Inspection Program, Metric 3: Qualifications of personnel – Team Leader(s) which states:

Each Team Leader must have at least one of the following qualifications:

- 1. PE Registration
- 2. Five years of bridge inspection experience
- 3. NICET Level III of IV Bridge Safety Inspector Certification
- 4. Bachelor degree in engineering from ABET accredited college or university, a passing score on the Fundamentals of Engineering Exam, and two years of bridge inspection experience
- 5. Associate Degree in engineering from ABET accredited college or university and four years of bridge inspection experience.

Additionally, Team Leaders for In-Service Bridge Inspections must have the following training:

- 1. Successful completion of FHWA approved comprehensive bridge inspection training
- 2. Completion of periodic bridge inspection refresher training. WisDOT requires team leaders to undergo refresher training at an interval not exceeding 5 years.

For certain inspections and ancillary structures, WisDOT specifies the following qualifications for Team Leader status:

Fracture Critical Inspection Team Leaders must have the following qualifications:

- 1. Qualified Team Leader of In-Service Bridges as based on the above qualifications
- 2. Successful completion of FHWA-NHI Fracture Critical Inspection Techniques for steel bridges Course

Underwater Dive Inspection Team Leaders must have the following qualifications:

1. Qualified Team Leader of In-Service Bridges as based on the above qualifications



- 2. Successful completion of FHWA-NHI Underwater Bridge Inspection Course
- 3. Certified Diver



Sign/Signal Structure Inspection Team Leaders, Including High Mast Light (HML) poles, must have the following qualifications:

- Successful completion of FHWA-NHI Inspection and Maintenance of Ancillary Highway Structures Course
- 2. Certified Welding Inspector (CWI)

ITL Desirable Physical Attributes

- 1. Uncorrected visual acuity of at least 20/40 based on the Jaeger Chart or have a corrected visual acuity of at least 20/40 based on the Jaeger Chart with the mandatory use of a corrective device (glasses, contact lenses, etc.) during the course of any inspection field work.
- 2. A bridge inspector should be able to perform the following physical tasks:
 - a. Walk on riprap and steep slopes;
 - b. Climb over fences;
 - c. Work comfortably at heights;
 - d. Work comfortably in confined spaces;
 - e. Work comfortably close to live traffic;
 - f. Work comfortably in or near water; and
 - g. Perform other similar field tasks.

Inspection Team Member (ITM)

This individual assists the ITL in the field. It is expected that this person, at a minimum, is familiar with appropriate parts of this Manual and has a competency level sufficient to follow the directives of the ITL. To ensure competency, all ITMs should be encouraged to take the two-week FHWA "Safety Inspection of In-Service Bridges" course. ITMs are essentially apprentices and should have the goal of becoming ITLs. ITLs and supervisors should provide appropriate training and guidance to assure the ITMs progress toward this goal. ITMs do not have the authority to sign inspection forms and should never do so. However, ITMs shall have their name entered on the inspection form under team members to document their participation and experience. They shall also maintain a log of their experience for future reference.

ITM Qualifications

1. Have the competency and ability to carry out the duties assigned by the ITL (see Figure 1.2.3.2-1).



ITM Desirable Physical Attributes

- 1. Uncorrected visual acuity of at least 20/40 based on the Jaeger Chart or have a corrected visual acuity of at least 20/40 based on the Jaeger Chart with the mandatory use of a corrective device (glasses, contact lenses, etc.) during the course of any inspection field work.
- 2. A bridge inspector should be able to perform the following physical tasks:
 - a. Walk on riprap and steep slopes;
 - b. Climb over fences;
 - c. Work comfortably at heights;
 - d. Work comfortably in confined spaces;
 - e. Work comfortably close to live traffic;
 - f. Work comfortably in or near water; and
 - g. Perform other similar field tasks.

Underwater Bridge Inspection Diver

All diving operations shall be conducted in accordance with all applicable federal and state regulations. Occupational Safety and Health Administration (OSHA) 29 CFR 1910 Subparts T and Y, as well as USCG 46 CFR 197.200, mandate training qualifications for all members associated with a diving activity. These federal regulations mandate diving and emergency management training (CPR and First Aid) requirements. Furthermore, FHWA provides guidelines for suggested minimum acceptable diver training in FHWA Report No. DP-80-1 and the Bridge Inspection Reference Manual.

Qualifications

In addition to diving and emergency management training, structure inspection training and qualifications shall be the same for underwater inspections as for above water inspections. However, the team leader shall be a certified diver and be able to perform the underwater inspection unless an "unmanned" method ensures a sufficient level of certainty. Furthermore, the team leader shall be on-site at all times and partake in at least 50 percent of the diving to ensure proper detection and assessment of defects.

Team members for underwater inspections shall have training and experience necessary to perform assigned tasks in a safe and healthful manner. It is preferable that all team members be certified divers since each may be called upon to act in a variety of roles including standby rescue diver, in an emergency. In accordance with OSHA regulations, the dive team should consist of at least three individuals.



The minimum qualifications for an underwater bridge inspector are defined in NBIS Metric #5: Qualifications of personnel – UW Bridge Inspection Diver, which states:

Underwater bridge inspection divers are qualified by having successfully completed one of the following training courses:

- 1. FHWA approved comprehensive bridge inspection training course
- 2. FHWA approved underwater bridge inspection diver training course

It is WisDOT Policy that Underwater Inspection Team Leaders have taken and passed both of the above courses as well as be certified divers.

In accordance with diving medical standards, it is recommended that all divers satisfy the following physical examination requirements:

1. So as to maintain an acceptable level of physical capability and a high standard of safety, an initial physical examination shall consist of the following:

Chest X-Ray Hematocrit or Hemoglobin Sickle Cell

Visual Acuity Color Blindness White Blood Cell Count

E.K.G. Standard 12L Urinalysis Hearing Test

2. All divers are required to have physical examinations conducted on an annual basis which shall consist of the following:

Visual Acuity White Blood Cell Count

Hearing Test Urinalysis

Hematocrit or Hemoglobin

3. All divers over the age of 40 are required to include in their physical examination an electrocardiogram stress test and full chest x-rays every fifth year. These additional tests may be required on a more frequent basis at the discretion of the attending physician.

Specialists

Non-Destructive Evaluation (NDE)

Non-Destructive Testing (NDT) personnel shall be qualified in accordance with nationally recognized NDE personnel qualifications practice or standards such as ANSI/ANST-CP-198, SNT-TC-1A, MIL STD 410, NAS-410 or a similar document. The practice or standard used and the applicable revision shall be specified in the contractual agreement between the structure owner and the NDE inspector.



Consultant, Contractor, and Subcontractor Personnel

A. NDE Requirements

Consultants, contractors, and their subcontractors performing NDE [magnetic particle testing (MT), liquid (dye) penetrant testing (PT), ultrasonic testing (UT),etc.] on bridges or ancillary structures as defined in the Wisconsin Structure Inspection Manual shall submit their written practice and personnel certifications for review prior to being allowed to solicit or perform these activities.

Consultants, contractors, and their subcontractors performing NDE (visual inspection) on bridges or ancillary structures, as defined in the *Wisconsin Structure Inspection Manual*, shall:

- 1. have taken and passed the NHI 80-hour course (Safety Inspection of In-service Bridges) or
- 2. be certified as an American Welding Society Certified Welding Inspector (AWS/CWI) or
- Submit their written practice and certifications documenting the equivalent training that qualifies their personnel to perform visual inspection on structures in the State of Wisconsin. This option must be approved by the DOT's Statewide Program Manager for approval prior to performing any work.

State, County, and Local Units of Government

A. NDE Requirements

State, county, and local units of government performing NDE (MT, PT, UT, etc.) shall be certified under the State of Wisconsin DOT's written practice or submit their written practice and personnel certifications for review prior to performing NDE (MT, PT, UT, etc.).

State, county, and local units of government performing NDE (visual inspection) on bridges or ancillary structures as defined in the *Wisconsin Structure Inspection Manual* shall:

- 1. have taken and passed the NHI 80-hour course (Safety Inspection of In-service Bridges) or
- 2. be certified as an American Welding Society Certified Welding Inspector (AWS/CWI) or
- Submit their written practice and certifications documenting the equivalent training qualifying their personnel to perform visual inspections on structures within their jurisdiction. This option must be approved by the Statewide Program Manager for approval prior to performing any work.

Movable Structures

Movable structures function with large complex pieces of machinery, hydraulic, and electrical equipment. Each part of a movable structure has a relationship to, and must interact with, many other parts. In order for a movable structure to operate efficiently and to provide a long



and serviceable life, all parts of the structure must be in alignment and receive proper maintenance. Proper maintenance requires that all functional systems (including electrical, mechanical, hydraulic, and structural elements related to the machinery) should be inspected and evaluated by personnel who are sufficiently experienced in that particular discipline.

The personnel who perform inspection of movable structures are required to have additional experience and training beyond just that for structural inspections. The inspection team may include separate structural, electrical, mechanical, and hydraulic Lead Inspectors. A single individual may serve as Inspection Team Leader and/or Lead Inspector in more than one of these disciplines if the individual possesses the necessary level of expertise. It is necessary that each Lead Inspector have the experience in their specific discipline to meet those qualifications comparable with the Inspection Team Leader for structural inspections. However, an experienced tradesman or engineer with a background in electricity or machinery may qualify as a Lead Inspector so long as their qualifications are adequate for the type of structure and approved by the Inspection Team Leader or Inspection Program Manager. Each Lead Inspector must supervise and monitor the work performed by anyone assisting in the efforts of their discipline. Likewise, the Inspection Team Leader must supervise and coordinate the Lead Inspectors and all team members. More specifics are documented in Part 3 of this manual.

1.2.4 Official Structure Files

The NBIS Metrics for Oversight of the National Bridge Inspection Program, Metric #15: Inspection procedures – Bridge File states:

- 1. Bridge files are prepared as described in the AASHTO Manual (The Manual for Bridge Evaluation (MBE)) to maintain and record the following:
 - a. Significant bridge file components
 - b. Results of bridge inspections together with notations of any action taken to address the findings of such inspections
 - c. Relevant maintenance and inspection data to allow assessment of current bridge condition
 - d. Findings and results of bridge inspections

Furthermore, NBIS Metric #22: Inventory – Prepare and Maintain states:

An inventory of all bridges subject to the NBIS is prepared and maintained.

Data collected is in accordance with that required for the Structure Inventory and Appraisal (SI&A) sheet.

Data is recorded according to FHWA procedures and available for collection by FHWA as requested.

The primary location for components of the structure/bridge files is Wisconsin's Highway Structures Information System (HSIS). This is supplemented by regional and county (local)



files which are maintained by the regional or county (local) Inspection Program Managers. The intent is to move all significant components to HSIS over time. Significant components include:

Inspection reports

Fracture Critical Member Diagrams (FCM) for fracture critical bridges

Historical Inspections reports that have been entered directly into HSIS

Structure plans where available (original construction, as-built, repairs, rehabilitation)

Structure and Hydraulic design computations where available

Waterway information, such as channel cross-sections, soundings, & streambed profiles

Historical waterway information where available

Limited significant correspondences (ownership, inspection & maintenance responsibility)

Special Inspection procedures and/or requirements

Load rating and bridge posting documentation

Critical findings and the response to critical findings

Scour assessment documentation, where not part of the structure design computations

Scour Plans of Action (POA)

Inventory data

The WisDOT centralized Highway Structure Information System (HSIS) is maintained by the Statewide Structure Management Engineer for all bridges and ancillary structures in Wisconsin. This database system consists of element level data, an electronic directory of supplemental information files (approved format such as .pdf, .doc, etc.), and inventory data utilized to create the National Bridge Inventory (NBI) File sent annually to FHWA. The data and files in this system are maintained by the regional and county (local) inspection Program Managers. Currently the Federal Highway Administration (FHWA) requires that all states maintain an NBI file that contains bridge inventory and inspection data in the format described in the current addition of the FHWA Recording and Coding Guide for the Structure Inventory and Appraisal of the Nation's Bridges (Coding Guide) for all bridges in the state. FHWA requires all States to collect and submit element data as provided by the current addition of the AASHTO Manual for Bridge Element Inspection.

Each year, the Statewide Structure Management Engineer uses inventory and inspection data in HSIS to create the NBI file. The Statewide Structure Management Engineer is the primary contact for data submittal and coordination with the FHWA, WisDOT regions, and counties. The official bridge inspection report file, which is the hardcopy paper file, for all state bridges is located at each regional office, and for all local bridges is located in each county office until April 1, 2017, when all future official inspection reports will be recognized in HSIS with digital signatures.



1.2.5 WisDOT Bridge Inspection Quality Contol Program

<u>1.2.5.1 Purpose</u>

The NBIS Metrics for Oversight of the National Bridge Inspection Program, Metric #20: Inspection Procedures – QC/QA states:

- 1. Systematic quality control (QC) and quality assurance (QA) procedures are used to maintain a high degree of accuracy and consistency in the inspection program.
- 2. QC/QA procedures include periodic field review of inspection teams, periodic refresher training requirements, and independent review of inspection reports and computations.

The accuracy and consistency of inspection data is crucial to the entire bridge management operation as it lays the foundation for any bridge management systems. The data gathered through the Bridge Inspection Program aids in making decisions for needed maintenance, repair, rehabilitation, and replacement as well as improving design for new bridges. Furthermore, quality inspection and documentation practices will help to uphold the Wisconsin Department of Transportation's (WisDOT) commitment to the safety of the traveling public.

In order to maintain the accuracy and consistency of structure inspections and structure inspection reports, inspection programs are required to have appropriate quality control and quality assurance (QC/QA) measures. Typical QC procedures will include a centralized qualification list for inspectors, the online data management software for bridge information (HSIS), and Quality Control Best Practices to provide a review or validation process. Furthermore, WisDOT Bureau of Structures, each region, and each county shall conduct QC practices of their inspection program as outlined in this section.

Private bridge owners are not subject to the NBIS and do not fall under WisDOT oversight. They are encouraged but not required to perform inspections that comply with the NBIS. Railroad structures fall under the oversight of the Federal Railroad Administration.

The purpose of the Quality Control Program is to ensure uniformity and consistency in inspector training and qualification, completeness and accuracy of inspection reports and structure data, and timeliness in adherence to inspection frequency requirements.

1.2.5.2 Components

The Quality Control Program within WisDOT's Bridge Inspection Program has numerous components, which cover the requirements WisDOT has established for both region and county programs.

1. Training Courses

WisDOT hosts several training courses for inspectors to learn new information or keep up-to-date with current practices. Inspectors from the state, region, and county level, as well as consultants, all have access to these trainings that are put on by WisDOT, as needed.

2. Inspector Qualification Records



WisDOT's Bureau of Structures maintains a system which houses the qualification records for all current and past inspectors that inspect within the State of Wisconsin. This record includes training completion certificates, experience histories, letters of recommendation, and licenses.

3. Data Management System

The Highway Structures Information System (HSIS) is the online database that contains bridge inventory and inspection information along with construction history and pertinent bridge related documents (such as bridge plans). The software is capable of performing data checks as well as running queries of its data to aid in achieving compliance for inspection frequency metrics.

4. Inspection Operations

Inspection programs shall have a process in place to ensure that inspectors are sufficiently equipped to properly inspect all necessary structures on time. While this process can vary in form, its function is vital to maintaining an accurate bridge management system.

5. Inspection Frequency Compliance Procedure

WisDOT has a procedure in place for actions to be taken by the Regional Program Managers and the Bureau of Structures as it relates to the inspection entry timeline.

6. Inspection Meetings

Inspection meetings on a regular basis can be utilized to discuss emerging issues or concerns with the inspection program or as a refresher of the inspection program.

7. Quality Control Best Practices

Inspection programs shall utilize some form of inspection report review and validation in order to ensure quality and completeness. Methods for accomplishing this component can vary from program to program.

8. Quality Control DT Form

Every Program will be required to have on-file a standardized Quality Control form (WisDOT DT 2002). This form will detail the program's staff, regular bridge meetings, review methods, and bridges (listed by inspection type).

Each component highlighted above will be discussed in further detail in the following sections.

1.2.5.3 Training Courses

There are several training courses offered by WisDOT that are required for inspectors as part of the qualification process to perform certain inspections. While WisDOT may offer these courses in order to maintain a sufficient pool of qualified inspectors, it remains the inspector's responsibility to ascertain the necessary training. A listing of future courses offered by WisDOT can be found on the Maintenance & Inspection Training & Tools webpage (http://wisconsindot.gov/Pages/doing-bus/eng-consultants/cnslt-rsrces/strct/inspection-training.aspx). The courses typically offered by WisDOT are described below.



Safety Inspection of In-Service Bridges

This is a National Highway Institute (NHI) standard course that is required for all Inspection Team Leaders and Program Managers. This comprehensive course, based on the 2012 Federal Highway Administration (FHWA) "Bridge Inspector's Reference Manual (BIRM)", covers AASHTO's element-level inspection approach as well as critical finding procedures. This training course is historically hosted by WisDOT during the spring of even years. However, this frequency is subject to change; individuals looking to take this training should coordinate with WisDOT to learn about options that exist in any given year.

WisDOT Inspector Refresher Training

Every inspector in the state of Wisconsin is required to take this course every time a new version is offered. WisDOT tends to revise the course and offer it roughly every four years, but will not exceed a frequency of five years. It builds off the knowledge obtained in the "Safety Inspection of In-Service Bridges" NHI course and gives updates on Wisconsin-specific practices. This course is the main forum for WisDOT to periodically ensure uniform practices are being applied. WisDOT will also accept the NHI standard course "Bridge Inspector Refresher Training" in lieu of the WisDOT option so long as the inspector also views the most recent Update Seminar WisDOT has on file.

Fracture Critical Inspection Techniques for Steel Bridges

Inspectors that wish to complete Fracture Critical Inspections in the state of Wisconsin are required to complete this NHI standard course. Inspectors will be taught the concepts of Fracture Critical Member identification, failure mechanisms, fatigue, Non-Destructive Evaluation (NDE) methods, and documenting inspection procedures. WisDOT offers this course as needed.

Underwater Bridge Inspection

Inspectors that wish to complete Underwater Dive Inspections in the state of Wisconsin are required to complete this NHI standard course. Inspectors will be taught the methods of underwater inspection, underwater material deterioration mechanisms, deterioration inspection techniques, and scour inspection techniques. WisDOT offers this course as needed.

Other Specialized or Field Specific Training

WisDOT may offer additional training in specific fields or for specialized tasks, as needed.

A complete listing of all NHI courses can be found on their website: www.nhi.fhwa.dot.gov

1.2.5.4 Inspector Qualification Records

Inspector ID numbers allow an inspector to enter an inspection into the HSIS database and are granted only to qualified individuals. Those seeking to acquire such a number must first submit a Qualifications Record form (WisDOT DT 2001). This form requires the applicants to verify their qualifications mainly through training course completion certificates, license numbers, experience histories, and letters of recommendation. This packet of documents should be emailed to the Assistant Statewide Program Manager (ASPM) within WisDOT's Bureau of Structures. For inspectors associated with a specific County Program, this packet



of documents should be first emailed to the Region Program Manager for recommendation to the ASPM.

The ASPM will review the documentation provided and make a decision on whether to accept the applicant and assign them an Inspector ID number. Follow-up on the experience history may be performed. Successful applicants will be emailed a cover letter informing them of their acceptance and their unique Inspector ID number. Once an ID number is assigned, the ASPM will coordinate with the Structure Management Engineer (SME) to get HSIS permissions assigned to the ID number. More specifics on the permissions within HSIS will be discussed in the following section.

All of the documents associated with this process will be stored by the Bureau of Structures in its filing system. This system is to be maintained by the ASPM.

Qualifications required for Team Leaders and Load Raters are summarized in Figure 1.2.3.2-1, which was presented earlier in this chapter.

1.2.5.5 Data Management

WisDOT utilizes its in-house software, the Highway Structures Information System (HSIS), as its tool for data management. HSIS performs many tasks in the Quality Control process, the more important of which will be enumerated below.

Inventory Data

HSIS houses the structure inventory data, construction history, structure plans, and rating files. All of this information is easily navigable through a tab hierarchy, as the software was designed to be used on a mobile platform.

Inspection Data and Checks

HSIS maintains an inspection history for each structure, starting in the late 1990s. Inspections are entered through the interface of the database within a standardized inspection form. Additionally, the system houses fields for inspection frequencies associated with each inspection type required for a given structure. Most importantly, for QC, however, are the data checks performed by HSIS during inspection entry.

One check relates back to the assignment of an inspector ID number. Once the Structure Management Engineer (SME) receives a new inspector ID to add to the database, the SME will assign specific permissions to the ID number. This will only allow the user to access certain fields and change data specific to a particular program. Furthermore, the permissions can be categorized by the training and special inspection qualifications associated with the individual inspector. This is to say that certain ID numbers will have permissions to enter Routine bridge inspections versus Fracture Critical bridge inspections versus Underwater Dive bridge inspections. This feature ensures that only those individuals that have been deemed qualified by the Assistant Statewide Program Manager are allowed to create a certain type of inspection.

Another check affects the ability of the inspector to complete the inspection being entered. HSIS will check to ensure that all necessary fields are filled with information prior to allowing inspection report completion. It will also check to make sure appropriate data rules are followed. Element quantity fields will even be checked for accuracy as they relate to the sum of defects associated with the given element. For example, material defect quantities cannot add up to more than the total quantity for that element.



Additionally, HSIS houses a series of over 50 data checks; all of which ensure that NBI, Element, SI&A, and Inspection data all conform to appropriate submission standards.

Automated Reports

Another important feature of HSIS is the ability to run queries of the inventory and inspection data. Over the years, certain queries have become more common and were written into the system as reports. These reports can be set up to automatically query data and email results to particular users on set intervals or upon changing of certain data fields. Three examples will be described below.

Bridge Owners and Inspection Program Managers are subscribed to a distribution list for bridge inspection scheduling. This report is generally run and distributed automatically on the first of each month (programs can opt to have it more or less frequently). The report queries for any bridges due for inspection within the next 4 to 6 months (depending on type of inspection) or any bridges that are overdue for an inspection. The information is displayed chronologically in order to highlight those structures that are most critical to inspect for inspection frequency compliance. The distribution list for this report is maintained by Bureau of Structures Staff.

Inspection Program Managers can also subscribe to a report which will send them an email upon completion of any inspection of a structure within their jurisdiction whose NBI Component value drops to a 4 or less. This tool allows for Program Managers to get an alert when structure condition is classified as poor in order to review inspection data and validate the inspectors concerns regarding condition.

Load Rating Engineers within the Bureau of Structures are subscribed to a report for structures that may need to be rerated. This report queries for any structures that have had the rerate flag checked, have significant changes to NBI Component values, or have a material defect in Condition State 4 for certain primary elements. There is a section within the HSIS interface that allows Load Rating Engineers to communicate rerate findings back to the inspector.

1.2.5.6 Inspection Operations

Inspection Operations are the cornerstones for a successful and efficient inspection program. These operations include scheduling, preparation, procedure, and submission.

Scheduling is a programmatic approach to dividing up structure inspections over time and between inspectors. This approach is unique for each inspection program and plays an important role in establishing a good Quality Control Program.

Preparation is a set of efforts put forth prior to an inspection. Pre-inspection preparations should at least include the following:

- Assess equipment needs, traffic control needs, and access requirements
- Coordinate equipment reservations (such as Under Bridge Inspection Vehicles) and any necessary traffic control
- Review prior inspection reports, maintenance history, and bridge plans for background knowledge on the structure
- Delegate inspection duties amongst members of the inspection team, if applicable
- Ensure that inspection vehicle is properly stocked with appropriate equipment and reference manuals



 As a safety precaution, make someone else aware of the inspection plan should you be inspecting alone

Inspection procedure is an established protocol to be followed while on-site. Aspects of this operation include the following:

- Proper safety equipment is utilized by all inspection personnel
- Appropriate inspection tools and measuring devices are used
- Proper selection, documentation, and use of access equipment (including Under Bridge Inspection Vehicles)
- Maintain safe operating limits and work practices
- Ensure that established inspection procedures are being followed, especially for special inspections
- Ensure that all areas with defects/deterioration are appropriately documented, including any pertinent measurements

Submission of inspection reports needs to be done in a timely fashion in order to ensure that required inspections are indeed being completed. Inspectors shall create the inspection report in HSIS within 28 days after the month in which the inspection was performed. For example, any inspection performed in the month of July shall be created in HSIS no later than August 28th. Creation of inspections in HSIS requires three basic pieces of information: the date of the inspection, the inspection Team Leader's name, and the inspection type. This inspection report shall then be filled out and submitted by the inspector within 30 days. WisDOT encourages programs to utilize tablet devices as an aid for a more timely entry of inspection reports.

1.2.5.7 Inspection Frequency Compliance Procedure

The Inspection Frequency Compliance Procedure was established in an effort to ensure timely inspections and adherence to FHWA Metrics 6 through 10. This procedure occurs on a monthly cycle (around the first of the month) and lays out actions to be taken for past-due inspections. The expectation is that an inspection will be performed on the correct frequency and entered in a timely fashion.

Past-due inspections are inspections that have exceeded the date of next required inspection and are not yet created in HSIS. For example, an inspection is two months past-due if it was required to be inspected in July and nothing is entered into HSIS as of September 1st. The Inspection Frequency Compliance Procedure is composed of three steps, with each subsequent step becoming more urgent. The level of urgency at each step is described below. After the step descriptions, there is a flowchart summarizing the contact tree for this procedure.

Step 1: Occurs for any inspection showing up as 2 months past-due. This step is an informal check-in in the form of either an email or a call asking about the completeness of the inspections in question. If the inspections are indeed complete, this information shall be passed on to WisDOT Bureau of Structures staff. If the inspections in question are not yet complete, the need to perform the inspection should be enumerated.

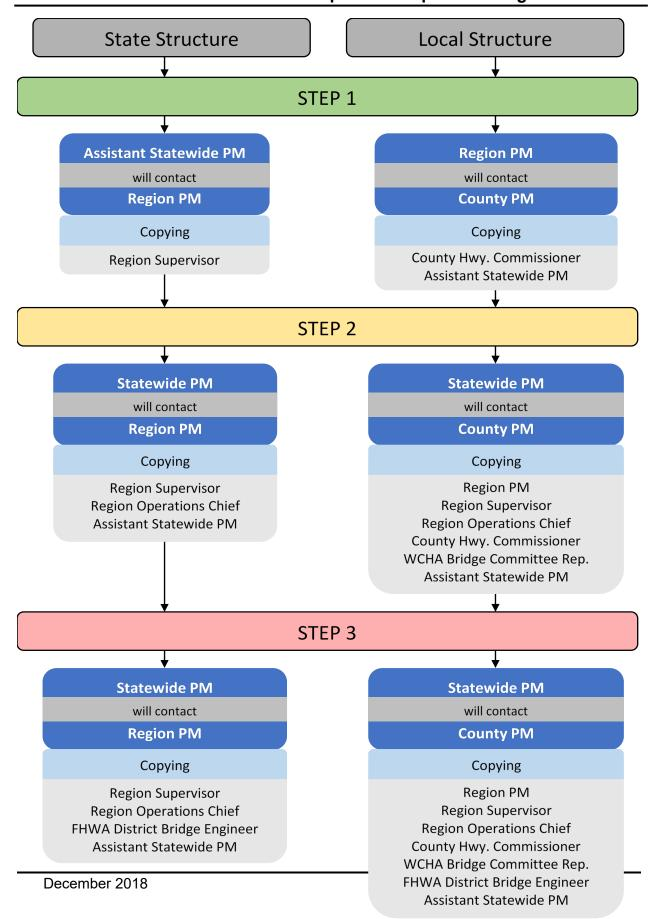
Step 2: Occurs for any inspections showing up as 3 months past-due. This step will be a little more formal in that the contact will be documented with an email to be saved on file with WisDOT Bureau of Structures. For State-owned structures, WisDOT will offer alternatives



available in order to get the inspection complete should the Region not have the capabilities to do so. For Local-owned structures, WisDOT will remind the County of their responsibility, under WI Statute 84.17, to perform the inspections in question.

Step 3: Occurs for any inspections showing up as 4 months past-due. In order to maintain compliance for Metrics 6 through 10, WisDOT must not let an inspection be inspected over 4 months past its required inspection date. Therefore, this step is the final and most urgent step. For State-owned structures, should the Region not have the capability to do so, WisDOT Bureau of Structures will cause it to be performed by the end of the 4th month. For Local-owned structures, WisDOT will send a Directive Letter to the County, copying Wisconsin County Highways Association (WCHA), citing WI Admin. Code Trans 212, directing the inspections in question to be performed.





1.2.5.8 Inspection Meetings

WisDOT encourages each program to have inspection meetings, as necessary to keep up-to-date on current issues and practices within the inspection program. These meetings can consist of Bridge Owners, Program Managers, and Inspection Team Leaders gathering to discuss the state of either the Bridge Program or the Inspection Program. Alternatively, or complementary to these meetings, some Regions may host an inspection season refresher in the early spring which serves as a reminder of inspection requirements and practices for Bridge Owners and Program Managers. Lastly, WisDOT may send out an Update Seminar for inspectors to reaffirm some of the Wisconsin-specific practices as well as to disseminate new program policies. These forums offer great opportunities for involved parties to ask questions and maintain uniform approaches for inspection.

1.2.5.9 Quality Control Best Practices

Quality Control Best Practices are defined as activities which satisfy the "independent review of inspection reports" section within the criteria language for FHWA's Metric #20. The intent of these Best Practices is to have each program internally provide some level of review as to the completeness and accuracy of information being submitted on inspection reports. WisDOT provides several Best Practice options (outlined below), but it is the responsibility of each program to utilize their own form of inspection report review and/or validation.

Collaborative Inspections

A Collaborative Inspection is defined as an inspection performed in a team of 2 or more in which all inspectors are working together in performing the inspection of the structure. This also implies that each inspector will be evaluating the structure in its entirety and not that each inspector only inspects a portion of the structure. While the latter method can lower inspection times, it does not qualify as a Quality Control Best Practice. Collaborative Inspections include a Team Leader working alongside any individual with at least one of the following qualifications: Regional Program Manager, County Program Manager, another Team Leader, Team Member, or Bridge Owner. WisDOT's Under Bridge Access Inspection Staff can qualify towards this Best Practice.

Quality Control Inspections

A Quality Control Inspection is defined as an inspection performed by a Team Leader under the supervision of any individual with at least one of the following qualifications: Regional Program Manager, County Program Manager, or another Team Leader. This Best Practice differs from Collaborative Inspections in that the additional inspector is present simply to observe the practices and process of the Team Leader. They need not participate directly in the inspection of the structure, but should provide input on the acceptability of the Team Leader's inspection methods and results. WisDOT's Under Bridge Access Inspection Staff can qualify towards this Best Practice.

Inspector Rotation

Inspector Rotation is accomplished by alternating Team Leaders each inspection cycle for all or a portion of the program's inventory. This format allows for several different sets of eyes to view the structure during its lifespan. The additional sets of eyes will provide quality



checks on Inventory Data, Elements, Defects, and Component Ratings. This method is predicated upon the assumption that the same inspector does not inspect the same structure in consecutive cycles.

Independent Entry

Independent Entry is defined as having another individual enter an inspection for the Team Leader that performed the inspection. The individual entering the inspection must have at least passed the NHI "Safety Inspection of In-Service Bridges" course and must not have participated on the same inspection he/she is entering. This Best Practice is targeted at having a fresh set of eyes review the elements and data present on the report. Elements should make sense for the structure type being inspected and low NBI Component Ratings should be supplemented with sufficient documentation.

Inspection Report Review

Inspection Report Review is defined as an independent review of an inspection report by a Bridge Owner or Program Manager. The Program Manager reviewing an inspection report for which he/she was the Team Leader will not qualify under this Best Practice. Data to be reviewed includes but is not limited to: Inventory Data, Elements, Defects and Quantities, NBI Component Ratings, Documentation/Justifications, and Maintenance Actions. Inspection reports should also be reviewed for completeness. This review only signifies that the Bridge Owner or Program Manager has reviewed the inspection report for the above aspects. It does not, under any circumstance, signify that the Bridge Owner or Program Manager assumes responsibility for the accuracy or thoroughness of either the field inspection itself, the assessment of the structure's condition, or the documentation of the structure's condition.

Each program must have some form of review and validation of inspection reports, whether it is one of the Best Practices outlined above or another method that has worked in their program. While every inspection report does not need to be reviewed under a Best Practice, the program shall review enough reports during a cycle to ascertain that inspection reports being submitted are of sufficient quality.

1.2.5.10 Quality Control DT Form

The Quality Control DT Form is a standardized form that lays out the scope and responsibilities of County and Region Inspection Programs. WisDOT requires that this form be updated and resubmitted to Bureau of Structures no later than January 15th on the year the program is due for a Quality Assurance Review. The reviewing agency will inform the program by December 1st of the prior year if they are required to complete this document. Additionally, the form shall be updated and resubmitted when a new County Highway Commissioner or Program Manager is hired. Each program is responsible to keep this document-up-to-date as it should be a living document. Sections of the form are listed and described below.

Inspection Program Staff

Inspection Program Staff includes Bridge Owners, Highway Commissioners, Program Managers, Team Leaders, and Team Members that are directly involved in the inspection program. These individuals are the human resource component available to maintain the inspection program. The minimum amount of information needed in this section includes the individual's name, their role within the program, and their Inspector ID number, if applicable. If



consultants are hired by the program to fill a Program Manager role, the DT form shall be accompanied by a document detailing the scope of services that the consultant will provide to fulfill that role.

Inspection Meetings

Any bridge related inspection meetings, as detailed in section 1.2.5.8, can be documented under this section. These meetings highlight the programs dedication to maintain current and consistent inspection practices. Documentation should include an approximate frequency for each meeting listed.

Inspection Scheduling Method

Each program will document the general method they use to schedule structure inspections, including the following criteria:

- when inspections are typically performed (general months and years)
- how and why inspections are delegated to specific inspectors

Quality Control Best Practices

Each program will document the methods they have historically used over the last inspection cycle for satisfying the "independent review of inspection reports" clause in the Metric #20 language. There are entries available for the program to write in methods not detailed as Best Practices in section 1.2.5.9. Each Best Practice documented on the form shall be accompanied by either a percentage of the inventory reviewed, the number of inspections reviewed, or the number of days spent performing reviews.

Bridges within Program Jurisdiction

Bridge lists will be attached to the DT form to help define the scope of each program. Note that these lists capture the program at a certain point in time and any future references should understand that the lists may not be final or complete. Counties and Regions should still maintain their own separate lists of structures that should be up-to-date at all times. One list shall be provided for each of the following inspection or activity types:

- 24-month Routine
- 12-month Routine
- Fracture Critical
- Underwater Dive
- Underwater Profile
- In-Depth
- Movable
- Scour Critical

The minimum amount of information needed on these lists includes Structure ID and inspection frequency. To help better identify bridges WisDOT recommends including columns for Feature On, Feature Under, Owner, and Municipality. Bridges may very likely show up on multiple lists.

This form will serve as an aid not only in the Quality Assurance Process but also in detailing roles and responsibilities to Owners and Program Managers.

1.2.6 WisDOT Bridge Inspection Quality Assurance Program

1.2.6.1 Purpose

The NBIS Metrics for Oversight of the National Bridge Inspection Program, Metric #20: Inspection Procedures – QC/QA states:

- 1. Systematic quality control (QC) and quality assurance (QA) procedures are used to maintain a high degree of accuracy and consistency in the inspection program.
- 2. QC/QA procedures include periodic field review of inspection teams, periodic refresher training requirements, and independent review of inspection reports and computations.

In order to maintain the accuracy and consistency of structure inspections and structure inspection reports, structure owners should implement appropriate quality control and quality assurance (QC/QA) measures. Typical QA procedures will include a field review performed by an independent agent and various performance metrics monitored by the Wisconsin Department of Transportation (WisDOT).

The purpose of the Quality Assurance Program is to monitor the quality of the inspection program and to evaluate the need for possible adjustments to individual Quality Control Programs.

1.2.6.2 Components

The Quality Assurance Program within WisDOT's Bridge Inspection Program has numerous components, which cover the oversight responsibilities assigned to WisDOT's Bureau of Structures and its regions.

- Quality Assurance Field Reviews
 WisDOT utilizes various types of field reviews to assess the quality of inspection
 personnel, processes, and reports. These reviews are comprised of a sampling of
 completed inspections and may vary in scope, scale, frequency, and selection
 criteria. Where prudent, load rating reviews will be performed.
- Quality Assurance DT Form
 Every Quality Assurance Field Review will be documented using a standardized
 quality assurance form (WisDOT DT 2003). This form will include the type of field
 review, the adequacy of quality control documentation, a narrative on subject's
 performance, and detailed analysis of inspection report data.
- 3. Field Review Summary Report
 Quality Assurance Field Reviews within each year will be summarized in a concise
 report that documents the trends of current inspection practices while highlighting
 any potential opportunities for improvement.
- 4. Disqualification and Requalification Procedures



Inspectors that exhibit unethical behavior or fail to uphold the requirements of WisDOT's Bridge Inspection Program may be subject to a disqualification/requalification procedure.

- WisDOT Quality Assurance Metrics
 The Highway Structures Information System (HSIS) is WisDOT's online bridge information database and it has the capability to run queries of its data to aid in the creation of certain performance metrics. These metrics are aimed at guiding future WisDOT Policy.
- 6. Quarterly Inspection Performance Measures on Inspection Compliance Specialized query reports within HSIS allow WisDOT to monitor compliance to inspection frequency requirements on a quarterly basis.

Each component mentioned above will be discussed in further detail in the following sections.

1.2.6.3 Quality Assurance Field Reviews

Quality Assurance Field Reviews occur separately from the normal inspection process and are carried out by an independent team (as defined below). These field reviews shall be performed on a cycle such that each program is reviewed every fourth year. Further details of field reviews are described below.

Scope

Field reviews are an evaluation of the structure and its condition as it relates to the most recent Routine inspection report. Field reviews are not meant to substitute or constitute an inspection of any type and should not be treated as a full-scale inspection. The main purpose of the Quality Assurance Field Reviews is to assure that correct inventory data was captured, appropriate elements and assessments were documented, and justification via pictures and/or diagrams was provided for NBI component values. While the review does not require defect quantities to be calculated, a check of such values shall be performed to determine applicability to the structure's condition. Another goal for the field reviews, in assessing quality, is to assure that documented NBI component values are within 1 of the review panel's rating and that documented overburden measurements are within 1" of what is measured during the review.

Each field review shall consist of an on-site inspection review of at least 2 structures. WisDOT highly recommends reviewing 3 to 5 structures as the added effort will provide further opportunity to transmit inspection knowledge and establish program-to-program consistency.

Types of Field Reviews

Field reviews are categorized into one of four types: County, Region, Supplemental, or Federal.

County Program Reviews are led by the WisDOT Regional Bridge Program Manager. The Regional Program Manager is responsible to establish a 4-year cycle in which each county within their jurisdiction shall be reviewed. The review should be performed by a team of at least two participant, although it may be performed solely by the Regional Program Manager. These participants can be any combination of the following parties: Regional Program Manager, Regional Inspection Staff, County Program Manager,



Bureau of Structures Staff, or FHWA Division Bridge Engineer. Furthermore, WisDOT's Bureau of Structures Staff is required to participate in one County Program Review within each of the 8 Regional Offices on a 3-year cycle. This effort aims to ensure that County Program Reviews are being performed consistently statewide and affords the Bureau of Structures the opportunity to visit every county program at some extended frequency.

Region Program Reviews are led by WisDOT Bureau of Structures Staff and are scheduled such that each program will be reviewed on a 4-year cycle. The review shall be performed by a team of at least three participants. These participants can be any combination of the following parties (as long as at least one party is from Bureau of Structures): Bureau of Structures Staff, FHWA Division Bridge Engineer, Regional Program Manager, or Regional Inspection Staff.

Supplemental Reviews are led by WisDOT Bureau of Structures Staff and shall be performed each year. These reviews provide a more focused approach to assuring quality by targeting those areas of concern discovered by WisDOT, regardless of structure ownership. Additionally, these reviews will provide more quality assurance data to help improve any deficiencies in the program. The review shall be performed by a panel of at least two participants (as long as at least one party is from Bureau of Structures): Bureau of Structures Staff, FHWA Division Bridge Engineer, Regional Program Manager, Regional Inspection Staff, or County Program Manager. It is expected that these reviews will encompass 3 to 4 days of field review time.

Federal Reviews are led by the FHWA Division Bridge Engineer. These reviews are typically performed every year and generally involve the review of any publicly-owned bridges within select regions of the state. These reviews tend to rotate regions on a 4-cycle, similar to Region Program Reviews. The main difference to highlight is that WisDOT acts as a separate and independent agent from FHWA's Metric Review Program. WisDOT's presence is solely in an auxiliary capacity to aid the FHWA Division Bridge Engineer on his/her review as an extra review panel member. This effort also affords WisDOT the opportunity to collect more quality assurance data to further assure Inspection Program quality.

Selection Criteria

Structures used for Field Reviews will be selected based on one or more of the following factors.

Condition

Structures in poorer condition afford the review team the opportunity to gauge an inspector's thoroughness and diligence during the last inspection. Age can also play a role within this criterion as it may be prudent to review a structure inspection of a new structure in which accelerated deterioration is documented. Similarly, it may be prudent to review a structure inspection of an old structure in which limited deterioration is documented.

Large Drops in NBI Component Values

Bridges generally age gradually over time and it is therefore concerning when a structure's component rating for Deck, Superstructure, Substructure, or Culvert



drops rapidly between inspections. This criterion would allow WisDOT the opportunity to become informed of any accelerated deterioration.

Lack of Documentation/Justification

Inspection reports with lower NBI component ratings should have sufficient documentation to justify the ratings. Reports without sufficient documentation (as determined by a Program Manager) may be subject to review.

Inspectors

Inspectors that perform an excessive number of inspections in a single day may not have utilized proper inspection practices or performed their inspection duties to the appropriate extent and may therefore be subject to review. Likewise, any inspectors that perform very few inspections per cycle may not be as proficient with Wisconsin's inspection practices and could be subject to review.

Random

Bridges selected for review may be selected on a completely random or a selectively random basis. Selectively random could limit the randomization to a pool of structures that was filtered to a certain region of the state, certain superstructure types, particular inspectors or firms, or structures along an easily traversable path. Completely random would not be limited by any filters and would pull from any publicly-owned structure in the State of Wisconsin.

Input from Bridge Owner/Program Manager

WisDOT is willing to accommodate recommendations from Bridge Owners or Program Managers if they have concern about how future maintenance should be handled for the structure or if they have questions about how to document specific elements of the structure. Additionally, if Bridge Owners or Program Managers have concern about a specific inspector or program, WisDOT will give consideration to reviewing inspections performed by said inspector.

1.2.6.4 Quality Assurance DT Form

The Quality Assurance DT Form is a standardized form that serves as a location to document findings from both the review of the Quality Control DT Form and the Quality Assurance Field Reviews. It will also act as a To-Do list for any Follow-up Actions required from the field reviews. Sections of the Quality Assurance DT Form are detailed below.

Quality Control DT Form Check

In this short section, the completeness and adequacy of the program's QC DT Form will be documented. Commentary on any deficient areas is required. The reviewer shall then sign their name to confirm that the QC DT Form was reviewed in its entirety. Further details on what goes into a check of the QC DT Form will be given later, in section 1.2.6.5.

Program's Performance

Once the field reviews have been completed, this summary section shall be filled out to enumerate findings within the categories of Commendable Practices, Room for Improvement, and Follow-up Actions. Commendable Practices are those aspects of the



reviewed inspection program that yield quality work commensurate with or in excess of WisDOT's expectations. Room for Improvement is any portion of the reviewed inspection program that needs to be enhanced to meet WisDOT's expectation for quality. Follow-up Actions are any items that need to be addressed within the near future regarding findings from the field reviews.

Field Reviews

Several blocks are set aside for a detailed analysis of each inspection report that was field reviewed. Each block contains entries for Bridge ID, miscellaneous notes, required follow-up actions, elements, and NBI component values, among other things.

This completed form provides the layout for any required Follow-up Actions. Typical Follow-up Actions include the submission of miscellaneous inspection documents, diagrams, or pictures, and a load rating check. WisDOT's Load Rating Staff will review the load rating files for all structures that are field reviewed.

Upon completion of all Follow-up Actions, but no later than December 31st of that year, the QA DT Form shall be distributed to WisDOT Bureau of Structures and the agency that was subject to review.

1.2.6.5 Example Schedules for Various QA Reviews

Quality Assurance Reviews of County or Region Programs shall begin with an assessment of the program's Quality Control DT Form. Because this DT Form is required to be submitted by January 15th for all programs due for QA Review within the upcoming year, and because the review of this form can take place strictly in an office setting, WisDOT recommends that the QC DT Form be reviewed in winter or early spring. This practice would allow a portion of the QA Review to occur outside of the typically busy inspection months. During the review of the QC DT Form, the reviewer should check several pieces of information. First, the reviewer should be ensuring that all documented Team Leaders are indeed qualified through WisDOT to perform inspections. Next, a comprehensive cross-check of the given bridge lists with HSIS will be performed. If the lists provided differ from the lists in HSIS, then the reviewer shall follow up with the program to correct any inconsistencies. Once corrections are agreed upon, the updated lists, if applicable, shall be emailed to WisDOT Bureau of Structures. Lastly, the form shall be checked for completeness. Once the review of the QC DT Form is finished, the reviewer shall fill out the appropriate section of the Quality Assurance DT Form and sign his/her name.

The examples highlighted below may be used as a template for how WisDOT anticipates Quality Assurance Field Reviews to be scheduled.

County Program Reviews can take place in a single day. The Regional Bridge Program Manager shall coordinate with the County Program Manager, County Highway Commissioner, and Bureau of Structures Staff (if applicable) in order to find a date that will work for all involved parties to spend the day visiting bridges in the field. Once a date is agreed upon, the Regional Program Manager should then select several structures to field review using the selection criteria laid out in 1.2.6.3.



Region Program Reviews can take place in a single day, but may require Bureau of Structures Staff to travel the day prior to the review. Bureau of Structures Staff shall coordinate with the Regional Program Manager and the FHWA Division Bridge Engineer (if applicable) in order to find a date that will work for all involved parties. Once a date is agreed upon, Bureau of Structures Staff should then select several structures to field review using the selection criteria laid out in 1.2.6.3. Further thought should be given to planning progression of field reviews along a path as it relates to each Regional Program in order to limit the amount of travel time for all parties. Some regions may be close enough to WisDOT's Central Office that this additional step may not be necessary.

Supplemental Reviews should take place over the course of 3 or 4 consecutive days so as to create efficiencies in travel time for Bureau of Structures Staff. They should start with a pool of selected structures for field review based on selection criteria from 1.2.6.3. Then Bureau of Structures Staff shall contact all involved parties asking for their participation including the dates WisDOT has set aside for the field reviews. While more participation is encouraged, these reviews need only the minimum amount to constitute a review panel as laid out in 1.2.6.3.

Federal Reviews are scheduled entirely by the FHWA Division Bridge Engineer. WisDOT's goal is to make time to participate alongside FHWA for the entirety of these reviews.

1.2.6.6 Field Review Summary Report

Upon completion of the year's Quality Assurance Field Reviews (of all types), Bureau of Structure's Staff will summarize trends and findings in a concise report. This report will be used to highlight current inspection practices and, if applicable, opportunities for improvement to the Bridge Inspection Program. Bureau of Structures will look provide FHWA with a copy of this report by January 31st of the following year.

1.2.6.7 Disqualification/Requalification Procedures

Inspectors that fail to uphold the requirements for a quality inspector as established by WisDOT may be subject to the disqualification/requalification process. There are three different arms of this process and each one is described below.

Failure to Maintain Qualification

Should an inspector fail to attend required refresher trainings or fail to maintain their registration as a Professional Engineer, as applicable, WisDOT's Statewide Program Manager may disqualify this individual from performing inspections within the State of Wisconsin. These individuals may re-qualify as Wisconsin inspectors by simply completing the necessary training or updating any professional certifications, where required for Team Lead status.

Inspection Quality

Any inspector that shows a significant lack in inspection quality may be subject to disqualification via a review committee. Examples of inadequate inspection quality include but are not limited to: fraud, misconduct, falsification, other unethical behavior, and repeated failure to correct previous mistakes. The review committee shall be comprised of the following 3 individuals, all with voting powers:



- WisDOT Statewide Program Manager
- WisDOT Assistant Statewide Program Manager
- and a Region Program Manager from the same region as the inspector being reviewed

In addition to the 3-member review committee, non-voting members may be selected by the committee to participate in the review or may choose to participate voluntarily. This includes any of the following:

- FHWA Division Bridge Engineer
- Region Program Manager(s)
- Region Supervisor
- County Program Manager(s)
- WCHA Representative

Determinations within the committee will be decided by majority vote. After WisDOT investigates and compiles concerning evidence, the first action of this process is for the Statewide PM to notify the subject inspector that he/she is currently under review and for what reason. The subject inspector will have the opportunity to provide his/her defense to the review committee. The review committee shall then be assembled to determine whether or not the offense warrants disqualification or permanent removal. The review committee is permitted to permanently disallow an inspector from inspecting in the State of Wisconsin at any step in this process. If the inspector is disqualified, then the review committee notifies the subject inspector, and the requalification process begins. It will be the disqualified inspector's responsibility to create a plan enumerating corrective steps to be taken to re-establish and prove inspection competency. The review committee will meet for a second time to review this proposal, make any desired changes, and return to the inspector. The last action of the review committee will be one final meeting to determine the outcome of the inspector's plan for improvement. At this point the committee will either grant re-qualification, establish an auxiliary re-qualification procedure, or permanently disallow the inspector from inspecting in the State of Wisconsin. The timeline for the disqualification/requalification procedure involving the review committee will be established on a case-by-case basis, not to exceed one year from the date of notification by the Statewide PM.

Inspection Timeliness

Any inspector or program manager that fails to maintain timely inspection practices may be subject to disqualification via a review committee. Examples include but are not limited to: failure to quickly address critical findings, failure to properly inspect structures within prescribed frequencies, and failure to enter inspection reports in a timely manner. The review committee and requalification process is the same for this offense as it is for the prior offense.

1.2.6.8 WisDOT Quality Assurance Metrics

WisDOT utilizes its in-house software, the Highway Structures Information System (HSIS), as its tool for data management. HSIS is capable of running complex queries of the data to aid in producing several performance metrics used by WisDOT. Some of the metrics that WisDOT looks at in regards to inspection quality are described below.



Excessive Inspection Counts

WisDOT becomes concerned with inspection quality levels when an excessive number of inspections are performed in a single day. At the end of an inspection year, Bureau of Structures Staff creates a metric on the number of inspections performed as part of an excessive inspection count. Also, WisDOT will track which inspectors are performing these excessive inspections. These inspectors may be subject to a Supplemental Field Review.

Average Inspection Time

WisDOT will look at inspection times as a tool to assess inspection quality for a given structure.

Time to Create/Complete

One important, and often overlooked, aspect of quality is timeliness. HSIS has the ability to produce data regarding the amount of time it takes inspectors to perform the final documentation aspects of the inspection process. After performing an inspection, inspectors will start by creating the inspection in HSIS. This lets HSIS know that an inspection was indeed performed and will allow the inspector to then enter the inspection information into the database. Once an inspector enters all the information and determines that it is complete to his/her best knowledge, he/she will then digitally sign and submit the inspection report. WisDOT is gathering information on how long it takes for inspectors to first create the inspection after performing it then to complete it after creating it. WisDOT may then take this information to evaluate which inspectors, if any, may be subject to disciplinary actions as laid out in 1.2.6.7.

1.2.6.9 Quarterly Performance Measures on Inspection Compliance

In order to monitor adherence to inspection frequency requirements as laid out by the National Bridge Inspection Standards (NBIS), WisDOT Bureau of Structures Staff utilizes reports from HSIS. These reports query inspection data pertaining to inspection date, type, frequency, and late reason in order to establish whether or not a structure's inspection is in compliance. These reports are used on a quarterly basis as intermediate measures to gauge inspection frequency compliance as it relates to State and Federal bridge inspection requirements. These quarterly reports allow WisDOT to see trends that arise during an inspection season and afford the Bridge Inspection Program the opportunity to preemptively correct deficiencies that will be captured on future FHWA Metric Reviews. This effort is an attempt to strengthen WisDOT's Inspection Program in advance of federal requirements for corrective action or improvement.