

Wisconsin Department of Transportation

December 4, 2015

Division of Transportation Systems Development

Bureau of Project Development 4802 Sheboygan Avenue, Rm 601 P O Box 7916

Madison, WI 53707-7916

Telephone: (608) 266-1631 Facsimile (FAX): (608) 266-8459

NOTICE TO ALL CONTRACTORS:

Proposal #6: 5992-08-85, WISC 2015 635

> Lower Yahara River Trail Phase One **Capital City Trail to McDaniel Park**

Non Highway Dane County

Letting of December 8, 2015

This is Addendum No. 03, which provides for the following:

Plan Sheets

Revised Plan Sheets	
Plan Sheet	Plan Sheet Title (brief description of changes to sheet)
6	Construction Details – Modified composite decking call out and notes.
7	Construction Details – Modified composite decking call out and notes.
90	Structure B-13-811, Cross Sections, General Notes and Quantities – Modified general notes for composite decking.
94	Structure B-13-811, Abutment Details and Bill of Bars - Modified composite decking dimension call out.
102	Structure B-13-834, Cross Sections, General Notes and Quantities – Modified general notes for composite decking.
105	Structure B-13-834, Abutment General - Modified composite decking dimension call out.
107	Structure B-13-834, Truss Details – Removed composite decking note.

Plan Sheets

The following 8½ x 11-inch sheets are attached and made part of the plans for this proposal:

Revised: 6, 7, 90, 94, 102, 105 & 107

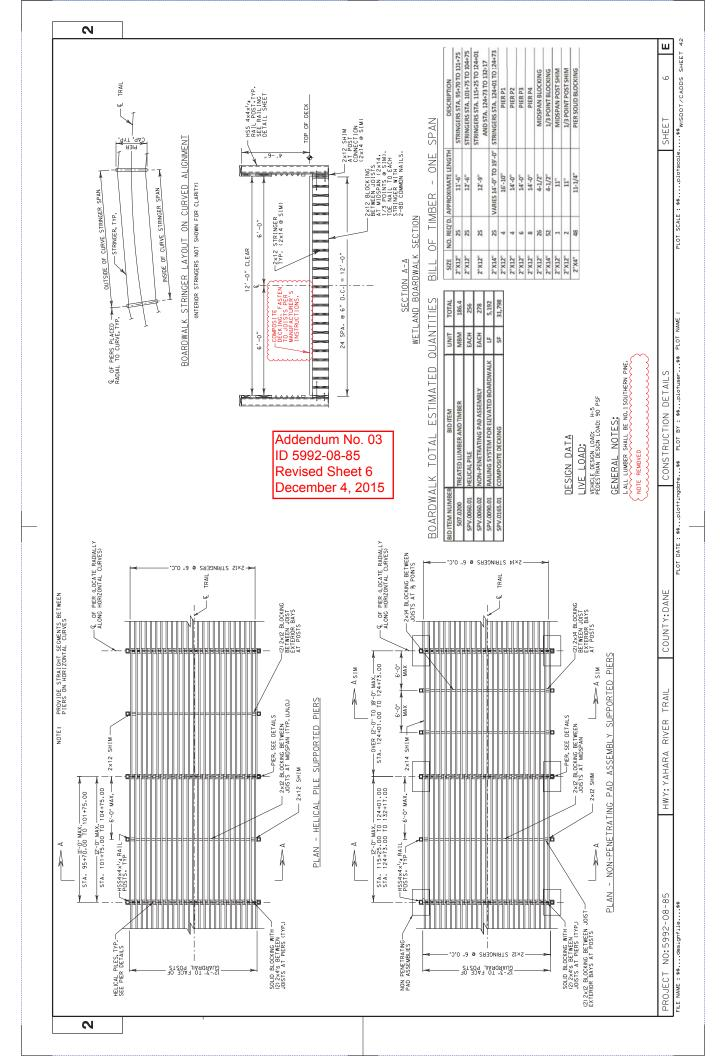
The responsibility for notifying potential subcontractors and suppliers of these changes remains with the prime contractor.

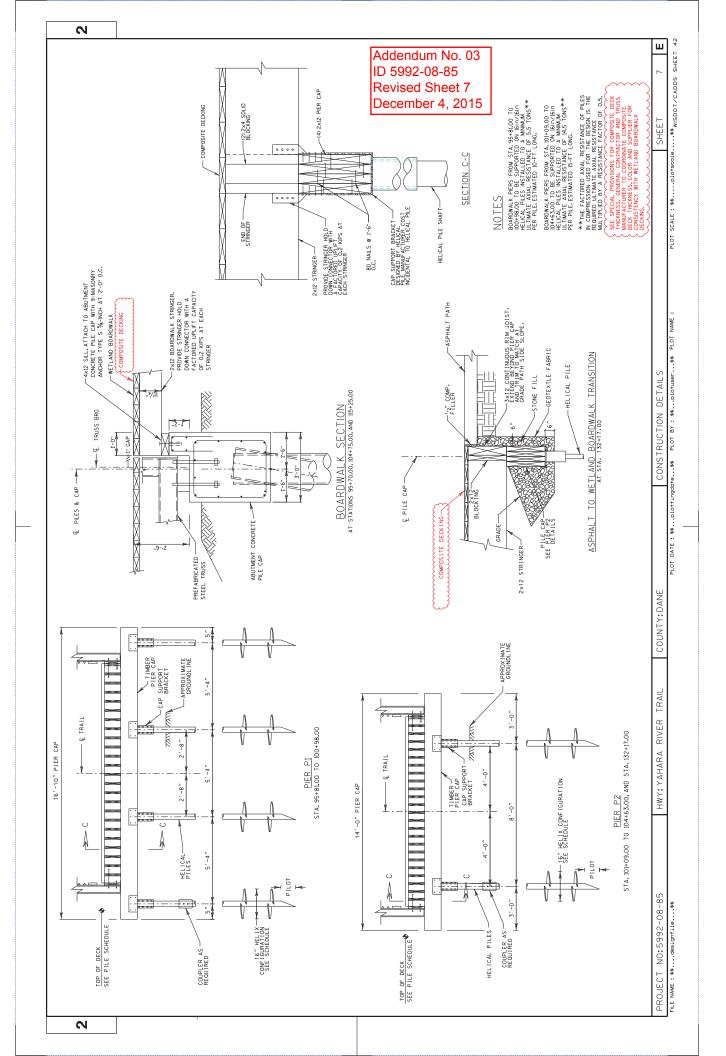
Sincerely,


Mike Coleman

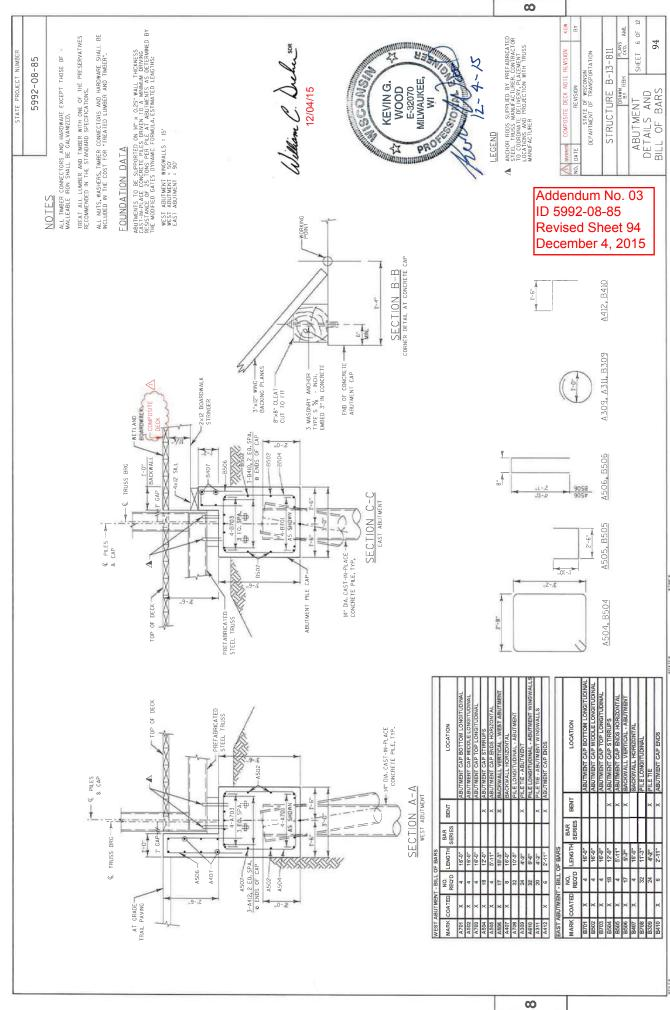
Proposal Development Specialist Proposal Management Section

END OF ADDENDUM









5992-08-85

GENERAL NOTES

DRAWINGS SHALL NOT BE SCALED.

ALL STATIONS AND ELEVATIONS ARE IN FEET.

UNIT W.ABUT, PIER1 PIER2 PIER3 PIER4 PIER5 PIER6 PIER7 PIER8 PIER9

TOTAL ESTIMATED QUANTITIES

CONCRETE 14 X 0.25-INCH NTFD STEEL TRUSS PEDESTRIAN BRIDGE B-13-834 LRFD

THE FIRST DIGIT OF A THREE DIGIT AND THE FIRST TWO DIGITS OF A FOUR DIGIT BAR MARK SIGNIFIES THE BAR SIZE. BEVEL EXPOSED EDGES OF CONCRETE $\mathcal{H}_{\text{\tiny T}}$ UNLESS OTHERWISE NOTED.

ALL DETAILS MATERIALS AND FABRICATION SHALL CONFORM TO THE CLORRENT EDITION OF THE STANDARD SPECIFICATIONS FOR HIGHWAY AND STRUCTURE SPECIFICATIONS OF THE STATE OF WISCONSIN DEPARTMENT OF TRANSPORTATION.

THE EXISTING GROUNDLINE SHALL BE THE UPPER LIMITS OF EXCAVATION FOR STRUCTURES.

AT THE BACKFACE OF THE ABUTMENT ALL VOLUME WHICH CANNOT BE PRACED BEFORE ABUTMENT CONDING DRY THE WES TRUCKING MES TRUCKING BY THE WES TRUCKING SEACHLED. BAR STEEL REINFORCEMENT SHALL BE EMBEDDED 2" CLEAR UNLESS OTHERWISE NOTED.

APPLY BRIDGE SEAT PROTECTION, AS SPECIFIED IN SECTION 502.3.12 OF THE STAMDARD SPECIFICATIONS, TO THE TOP SURFACE OF THE PIERS AND ABUTMENTS. THE TRUSS SHALL BE ANCHORED TO THE PIERS IN A MANNER TO ALLOW THE CHARMAL MOVEMENTS OF THE SUPERSTRUCTURE ALONG THE CENTERLINE OF THE PATH AND TO PREVENT MOVEMENT PERPENDICULAR TO THE CENTERURE OF THE PATH.

THE APPEARANCE OF THE TRUSSES SHALL CLOSELY RESEMBLE WHAT IS SHOWN IN THE ELEVATION VEW ON SHEET 7, THE BRIDGE SHALL BE UNPANTED WEATHERING STEEL.

BEARNO ANCHOR BOLTS, COMPOSIT DECKNO, STEEL RALLS, TIMBER RUB RALLS & TIMBER TOEL THATES ARE INCLUEDED IN BID ITEM "PREFABRICATED FEEL TRUSS PEDESTRAIN BINDGE, B-15-834 LIRPD"

ALL WOOD SHALL BE PRESSURE TREATED TO AWPA ACZA PER CURRENT TS ATE AMOUR AASING SPECIFICATIONS. WOOD SPECIES SHALL BE STATED BY 077.2.2.2 OF STANDARD SPECIFICATIONS.

ALL TRUSSES SHALL BE DESIGNED AS SIMPLE SPANS BETWEEN PIERS,

EXPOSED STEEL PILE SHELLS SHALL BE PANNTED IN ACCORDANCE WITH STETION SDS.3.1.3 OF THE STANDARD SPECIOLINDON. COLORS SHALL BE PERFALL STANDARD SPECIAL DELANGEMENT STANDARD SPECIAL BUCKL.

▲ COMPOSITE DECK ACTS AS A WEAR SURFACE FOR THE H-1D DESIGN VEHICL LOADING WITHIN HE 4—"WHEEL LUADINES, DECK SHALL BE DESIGNED FOR 90 PSF PERESTRAN LOADING IN REMAINING AREAS. CON HRACH IS NOT PSF PRESTRAN LOADING IN REMAINING AREAS. VEHICLE LUKE IS AND. LEGEND

WEER KEVIN G. WOOD E-32070 MILWAUKEE, SCONS, PRO

MARKS BENCH

Addendum No. 03 ID 5992-08-85 Revised Sheet 102 December 4, 2015

TRUSS VERTICAL AND END POST

TOP CHORD

- DIAGONAL

.0-.9

TRAIL 12'-0" CLEAR

- STRINGERS, TYP. PILE CAP TOP OF DECK POINT REFERRED TO ON PROFILE GRADE LINE - FLOOR BEAM FLAT WHEEL LINE MITHIN WHEEL COMPOSITE DECK BEARING 9-,5

TYPICAL SECTION THROUGH PREFABRICATED STEEL TRUSS

NORTHING EASTERN DESCRIPTION
465,348.01 | 841,696.03 | MCDANIEL PARK PARKING LOT 465,114.30 842,030.78 MAG NAIL ON NORTH SIDE BM 1 137+57.6, 32'RT STATION N/A BM 2

SHEET 2 OF

CROSS SECTION, GENERAL NOTES AND QUANTITIES

856.38 850.16

STRUCTURE B-13-834

DEPARTMENT OF TRANSPORTATION

102

