HIGHWAY WORK PROPOSAL

Notice of Award Dated

Wisconsin Department of Transportation DT1502 01/2020 s.66.0901(7) Wis. Stats

015 **Proposal Number:**

COUNTY STATE PROJECT **FEDERAL** PROJECT DESCRIPTION **HIGHWAY**

WISC 2024121 LOC STR Milwaukee 2455-07-70 C Milwaukee E/W Locust Street; N 7th

Street to N Holton Street

ADDENDUM REQUIRED

ATTACHED AT BACK

This proposal, submitted by the undersigned bidder to the Wisconsin Department of Transportation, is in accordance with the advertised request for proposals. The bidder is to furnish and deliver all materials, and to perform all work for the improvement of the designated project in the time specified, in accordance with the appended Proposal Requirements and Conditions.

| Proposal Guaranty Required: \$100,000.00 Payable to: Wisconsin Department of Transportation | Attach Proposal Guaranty on back of this PAGE. |
|----------------------------------------------------------------------------------------------|---------------------------------------------------|
| Bid Submittal Date: January 9, 2024 Time (Local Time): 11:00 am | Firm Name, Address, City, State, Zip Code SAMPLE |
| Contract Completion Time April 14, 2025 | NOT FOR BIDDING PURPOSES |
| Assigned Disadvantaged Business Enterprise Goal 8% | This contract is exempt from federal oversight. |

This certifies that the undersigned bidder, duly sworn, is an authorized representative of the firm named above; that the bidder has examined and carefully prepared the bid from the plans, Highway Work Proposal, and all addenda, and has checked the same in detail before

submitting this proposal or bid; and that the bidder or agents, officer, or employees have not, either directly or indirectly, entered into any agreement, participated in any collusion, or otherwise taken any action in restraint of free competitive bidding in connection with this proposal bid. Do not sign, notarize, or submit this Highway Work Proposal when submitting an electronic bid on the Internet.

| bscribed and sworn to before me this date | |
|------------------------------------------------------|-----------------------------|
| (Signature, Notary Public, State of Wisconsin) | (Bidder Signature) |
| (Print or Type Name, Notary Public, State Wisconsin) | (Print or Type Bidder Name) |
| (Date Commission Expires) | (Bidder Title) |
| Notary Seal | |
| pe of Work: For Department Us | se Only |

Date Guaranty Returned

PLEASE ATTACH PROPOSAL GUARANTY HERE

PROPOSAL REQUIREMENTS AND CONDITIONS

The bidder, signing and submitting this proposal, agrees and declares as a condition thereof, to be bound by the following conditions and requirements.

If the bidder has a corporate relationship with the proposal design engineering company, the bidder declares that it did not obtain any facts, data, or other information related to this proposal from the design engineering company that was not available to all bidders.

The bidder declares that they have carefully examined the site of, and the proposal, plans, specifications and contract forms for the work contemplated, and it is assumed that the bidder has investigated and is satisfied as to the conditions to be encountered, as to the character, quality, and quantities of work to be performed and materials to be furnished, and as to the requirements of the specifications, special provisions and contract. It is mutually agreed that submission of a proposal shall be considered conclusive evidence that the bidder has made such examination.

The bidder submits herewith a proposal guaranty in proper form and amount payable to the party as designated in the advertisement inviting proposals, to be retained by and become the property of the owner of the work in the event the undersigned shall fail to execute the contract and contract bond and return the same to the office of the engineer within fourteen (14) days after having been notified in writing to do so; otherwise to be returned.

The bidder declares that they understand that the estimate of quantities in the attached schedule is approximate only and that the attached quantities may be greater or less in accordance with the specifications.

The bidder agrees to perform the said work, for and in consideration of the payment of the amount becoming due on account of work performed, according to the unit prices bid in the following schedule, and to accept such amounts in full payment of said work.

The bidder declares that all of the said work will be performed at their own proper cost and expense, that they will furnish all necessary materials, labor, tools, machinery, apparatus, and other means of construction in the manner provided in the applicable specifications and the approved plans for the work together with all standard and special designs that may be designed on such plans, and the special provisions in the contract of which this proposal will become a part, if and when accepted. The bidder further agrees that the applicable specifications and all plans and working drawings are made a part hereof, as fully and completely as if attached hereto.

The bidder, if awarded the contract, agrees to begin the work not later than ten (10) days after the date of written notification from the engineer to do so, unless otherwise stipulated in the special provisions.

The bidder declares that if they are awarded the contract, they will execute the contract agreement and begin and complete the work within the time named herein, and they will file a good and sufficient surety bond for the amount of the contract for performance and also for the full amount of the contract for payment.

The bidder, if awarded the contract, shall pay all claims as required by Section 779.14, Statutes of Wisconsin, and shall be subject to and discharge all liabilities for injuries pursuant to Chapter 102 of the Statutes of Wisconsin, and all acts amendatory thereto. They shall further be responsible for any damages to property or injury to persons occurring through their own negligence or that of their employees or agents, incident to the performance of work under this contract, pursuant to the Standard Specifications for Road and Bridge Construction applicable to this contract.

In connection with the performance of work under this contract, the contractor agrees to comply with all applicable state and federal statutes relating to non-discrimination in employment. No otherwise qualified person shall be excluded from employment or otherwise be subject to discrimination in employment in any manner on the basis of age, race, religion, color, gender, national origin or ancestry, disability, arrest or conviction record (in keeping with s.111.32), sexual orientation, marital status, membership in the military reserve, honesty testing, genetic testing, and outside use of lawful products. This provision shall include, but not be limited to the following: employment, upgrading, demotion or transfer; recruitment or recruitment advertising; layoff or termination; rates of pay or other forms of compensation, and selection for training, including apprenticeship. The contractor further agrees to ensure equal opportunity in employment to all applicants and employees and to take affirmative action to attain a representative workforce.

The contractor agrees to post notices and posters setting forth the provisions of the nondiscrimination clause, in a conspicuous and easily accessible place, available for employees and applicants for employment.

If a state public official (section 19.42, Stats.) or an organization in which a state public official holds at least a 10% interest is a party to this agreement, this contract is voidable by the state unless appropriate disclosure is made to the State of Wisconsin Ethics Board.

BID PREPARATION

Preparing the Proposal Schedule of Items

A. General

- (1) Obtain bidding proposals as specified in section 102 of the standard specifications prior to 11:45 AM of the last business day preceding the letting. Submit bidding proposals using one of the following methods:
 - 1. Electronic bid on the internet.
 - 2. Electronic bid on a printout with accompanying diskette or CD ROM.
 - 3. Paper bid under a waiver of the electronic submittal requirements.
- (2) Bids submitted on a printout with accompanying diskette or CD ROM or paper bids submitted under a waiver of the electronic submittal requirements govern over bids submitted on the internet.
- (3) The department will provide bidding information through the department's web site at:

https://wisconsindot.gov/Pages/doing-bus/contractors/hcci/bid-let.aspx

The contractor is responsible for reviewing this web site for general notices as well as information regarding proposals in each letting. The department will also post special notices of all addenda to each proposal through this web site no later than 4:00 PM local time on the Thursday before the letting. Check the department's web site after 5:00 PM local time on the Thursday before the letting to ensure all addenda have been accounted for before preparing the bid. When bidding using methods 1 and 2 above, check the Bid ExpressTM on-line bidding exchange at http://www.bidx.com/ after 5:00 PM local time on the Thursday before the letting to ensure that the latest schedule of items Expedite file (*.ebs or *.00x) is used to submit the final bid.

(4) Interested parties can subscribe to the Bid ExpressTM on-line bidding exchange by following the instructions provided at the www.bidx.com web site or by contacting:

Info Tech Inc.
5700 SW 34th Street, Suite 1235
Gainesville, FL 32608-5371
email: mailto:customer.support@bidx.com

- (5) The department will address equipment and process failures, if the bidder can demonstrate that those failures were beyond their control.
- (6) Contractors are responsible for checking on the issuance of addenda and for obtaining the addenda. Notice of issuance of addenda is posted on the department's web site at:

https://wisconsindot.gov/Pages/doing-bus/contractors/hcci/bid-let.aspx

- or by calling the department at (608) 266-1631. Addenda can ONLY be obtained from the department's web site listed above or by picking up the addenda at the Bureau of Highway Construction, 4th floor, 4822 Madison Yards Way, Madison, WI, during regular business hours.
- (7) Addenda posted after 5:00 PM on the Thursday before the letting will be emailed to the eligible bidders for that proposal. All eligible bidders shall acknowledge receipt of the addenda whether they are bidding on the proposal or not. Not acknowledging receipt may jeopardize the awarding of the project.

B. Submitting Electronic Bids

B.1 On the Internet

- (1) Do the following before submitting the bid:
 - 4. Have a properly executed annual bid bond on file with the department.
 - 5. Have a digital ID on file with and enabled by Info Tech Inc. Using this digital ID will constitute the bidder's signature for proper execution of the bidding proposal.
- (2) In lieu of preparing, delivering, and submitting the proposal as specified in 102.6 and 102.9 of the standard specifications, submit the proposal on the internet as follows:
 - 1. Download the latest schedule of items reflecting all addenda from the Bid Express TM web site.
 - 2. Use ExpediteTM software to enter a unit price for every item in the schedule of items.
 - 3. Submit the bid according to the requirements of ExpediteTM software and the Bid ExpressTM web site. Do not submit a bid on a printout with accompanying diskette or CD ROM or a paper bid. If the bidder does submit a bid on a printout with accompanying diskette or a paper bid in addition to the internet submittal, the department will disregard the internet bid
 - 4. Submit the bid before the hour and date the Notice to Contractors designates
 - 5. Do not sign, notarize, and return the bidding proposal described in 102.2 of the standard specifications.
- (3) The department will not consider the bid accepted until the hour and date the Notice to Contractors designates.

B.2 On a Printout with Accompanying Diskette or CD ROM

- (1) Download the latest schedule of items from the Wisconsin pages of the Bid Express web site reflecting the latest addenda posted on the department's web site at:
 - https://wisconsindot.gov/Pages/doing-bus/contractors/hcci/bid-let.aspx
 - Use ExpediteTM software to prepare and print the schedule of items. Provide a valid amount for all price fields. Follow instructions and review the help screens provided on the Bid ExpressTM web site to assure that the schedule of items is prepared properly.
- (2) Staple an 8 1/2 by 11 inch printout of the Expedite □ □ generated schedule of items to the other proposal documents submitted to the department as a part of the bidder's sealed bid. As a separate submittal, not in the sealed bid envelop but due at the same time and place as the sealed bid, also provide the Expedite TM generated schedule of items on a 3 1/2 inch computer diskette or CD ROM. Label each diskette or CD ROM with the bidder's name, the 4 character department-assigned bidder identification code from the top of the bidding proposal, and a list of the proposal numbers included on that diskette or CD ROM as indicated in the following example:

Bidder Name BN00

Proposals: 1, 12, 14, & 22

- (3) If bidding on more than one proposal in the letting, the bidder may include all proposals for that letting on one diskette or CD ROM. Include only submitted proposals with no incomplete or other files on the diskette or CD ROM.
- (4) The bidder-submitted printout of the Expedite □ □ generated schedule of items is the governing contract document and must conform to the requirements of section 102 of the standard specifications. If a printout needs to be altered, cross out the printed information with ink or typewriter and enter the new information and initial it in ink. If there is a discrepancy between the printout and the diskette or CD ROM, the department will analyze the bid using the printout information.

- (5) In addition to the reasons specified in section 102 of the standard specifications, proposals are irregular and the department may reject them for one or more of the following:
 - 1. The check code printed on the bottom of the printout of the Expedite TM generated schedule of items is not the same on each page.
 - 2. The check code printed on the printout of the Expedite TM generated schedule of items is not the same as the check code for that proposal provided on the diskette or CD ROM.
 - 3. The diskette or CD ROM is not submitted at the time and place the department designates.

B Waiver of Electronic Submittal

- (1) The bidder may request a waiver of the electronic submittal requirements. Submit a written request for a waiver in lieu of bids submitted on the internet or on a printout with accompanying diskette or CD ROM. Use the waiver that was included with the paper bid document sent to the bidder or type up a waiver on the bidder's letterhead. The department will waive the electronic submittal requirements for a bidding entity (individual, partnership, joint venture, corporation, or limited liability company) for up to 4 individual proposals in a calendar year. The department may allow additional waivers for equipment malfunctions.
- (2) Submit a schedule of items on paper conforming to section 102 of the standard specifications. The department charges the bidder a \$75 administrative fee per proposal, payable at the time and place the department designates for receiving bids, to cover the costs of data entry. The department will accept a check or money order payable to: "Wisconsin, Dept. of Transportation."
- (3) In addition to the reasons specified in section 102 of the standard specifications, proposals are irregular and the department may reject them for one or more of the following:
 - 1. The bidder fails to provide the written request for waiver of the electronic submittal requirements.
 - 2. The bidder fails to pay the \$75 administrative fee before the time the department designates for the opening of bids unless the bidder requests on the waiver that they be billed for the \$75.
 - 3. The bidder exceeds 4 waivers of electronic submittal requirements within a calendar year.
- (4) In addition to the reasons specified in section 102 of the standard specifications, the department may refuse to issue bidding proposals for future contracts to a bidding entity that owes the department administrative fees for a waiver of electronic submittal requirements.

DT1303 1/2006

| Proposal Number | Project Number | | Letting Date |
|-------------------|----------------|--------------------------|--------------|
| Name of Principal | | | |
| Name of Surety | | State in Which Surety is | Organized |

We, the above-named Principal and the above-named Surety, are held and firmly bound unto the State of Wisconsin in the sum equal to the Proposal Guaranty for the total bid submitted for the payment to be made; we jointly and severally bind ourselves, our heirs, executors, administrators, successors and assigns. The condition of this obligation is that the Principal has submitted a bid proposal to the State of Wisconsin acting through the Department of Transportation for the improvement designated by the Proposal Number and Letting Date indicated above.

If the Principal is awarded the contract and, within the time and manner required by law after the prescribed forms are presented for signature, enters into a written contract in accordance with the bid, and files the bond with the Department of Transportation to guarantee faithful performance and payment for labor and materials, as required by law, or if the Department of Transportation shall reject all bids for the work described, then this obligation shall be null and void; otherwise, it shall be and remain in full force and effect. In the event of failure of the Principal to enter into the contract or give the specified bond, the Principal shall pay to the Department of Transportation within 10 business days of demand a total equal to the Proposal Guaranty as liquidated damages; the liability of the Surety continues for the full amount of the obligation as stated until the obligation is paid in full.

The Surety, for value received, agrees that the obligations of it and its bond shall not be impaired or affected by any extension of time within which the Department of Transportation may accept the bid; and the Surety does waive notice of any such extension.

IN WITNESS, the Principal and Surety have agreed and have signed by their proper officers and have caused their corporate seals to be affixed this date: **(DATE MUST BE ENTERED)**

PRINCIPAL

| (Company Name) (Affix Corporate Seal) | | | |
|----------------------------------------------------------------------|--------------------|-------------------------------------------------------|----------------------------------|
| (Signature and Title) | | | |
| (Company Name) | | | |
| (Signature and Title) | | | |
| (Company Name) | | | |
| (Signature and Title) | | (Name of Surety) (Affix Seal) | |
| (Company Name) | | (Signature of Attorney-in-Fact) | |
| (Signature and Title) | | | |
| NOTARY FOR PRINCIPAL | | NOTARY FO | R SURETY |
| (Date) | | (Dat | te) |
| State of Wisconsin) | | State of Wisconsin |) |
| (County) | SS. | |) ss. _County) |
| On the above date, this instrument was acknowledged named person(s). | d before me by the | On the above date, this instrument w named person(s). | as acknowledged before me by the |
| (Signature, Notary Public, State of Wisco | onsin) | (Signature, Notary Publi | ic, State of Wisconsin) |
| (Print or Type Name, Notary Public, State of V | Visconsin) | (Print or Type Name, Notary | Public, State of Wisconsin) |
| (Date Commission Expires) | | (Date Commis | sion Expires) |

Notary Seal Notary Seal

IMPORTANT: A certified copy of Power of Attorney of the signatory agent must be attached to the bid bond.

CERTIFICATE OF ANNUAL BID BOND

DT1305 8/2003

Wisconsin Department of Transportation

(Date)

| Time Period Valid (| From/To) |
|---------------------|--------------------------------------------------------------------------------------------------------------------------------------------------------------------------|
| Name of Surety | |
| Name of Contractor | |
| Certificate Holder | Wisconsin Department of Transportation |
| • | that an annual bid bond issued by the above-named Surety is currently on file with the artment of Transportation. |
| | is issued as a matter of information and conveys no rights upon the certificate holder mend, extend or alter the coverage of the annual bid bond. |
| Cancellation: | Should the above policy be cancelled before the expiration date, the issuing surety will give thirty (30) days written notice to the certificate holder indicated above. |
| | |
| | |

(Signature of Authorized Contractor Representative)

LIST OF SUBCONTRACTORS

Section 66.0901(7), Wisconsin Statutes, provides that as a part of the proposal, the bidder also shall submit a list of the subcontractors the bidder proposes to contract with and the class of work to be performed by each. In order to qualify for inclusion in the bidder's list a subcontractor shall first submit a bid in writing, to the general contractor at least 48 hours prior to the time of the bid closing. The list may not be added to or altered without the written consent of the municipality. A proposal of a bidder is not invalid if any subcontractor and the class of work to be performed by the subcontractor has been omitted from a proposal; the omission shall be considered inadvertent or the bidder will perform the work personally.

No subcontract, whether listed herein or later proposed, may be entered into without the written consent of the Engineer as provided in Subsection 108.1 of the Standard Specifications.

| Name of Subcontractor | Class of Work | Estimated Value |
|-----------------------|---------------|-----------------|
| | | |
| | | |
| | | |
| | | |
| | | |
| | | |
| | | |
| | | |
| | | |
| | | |
| | | |
| | | |
| | | |
| | | |
| | | |
| | | |
| | | |
| | | |
| | | |
| | | |
| | | |

CERTIFICATION REGARDING DEBARMENT, SUSPENSION, AND OTHER RESPONSIBILITY MATTERS - PRIMARY COVERED TRANSACTIONS

Instructions for Certification

- By signing and submitting this proposal, the prospective contractor is providing the certification set out below.
- 2. The inability of a person to provide the certification required below will not necessarily result in denial of participation in this covered transaction. The prospective contractor shall submit an explanation of why it cannot provide the certification set out below. The certification or explanation will be considered in connection with the department or agency's determination whether to enter into this transaction. However, failure of the prospective contractor to furnish a certification or an explanation shall disqualify such person from participation in this transaction.
- 3. The certification in this clause is a material representation of fact upon which reliance was placed when the department determined to enter into this transaction. If it is later determined that the contractor knowingly rendered an erroneous certification in addition to other remedies available to the Federal Government the department may terminate this transaction for cause or default.
- 4. The prospective contractor shall provide immediate written notice to the department to whom this proposal is submitted if at any time the prospective contractor learns that its certification was erroneous when submitted or has become erroneous by reason of changed circumstances.
- 5. The terms "covered transaction," "debarred," "suspended," "ineligible," "lower tier covered transaction," "participant," "person," "primary covered transaction," "principal," "proposal," and "voluntarily excluded," as used in this clause, have the meanings set out in the Definitions and Coverage sections of the rules implementing Executive Order 12549. You may contact the department to which this proposal is being submitted for assistance in obtaining a copy of those regulations.
- 6. The prospective contractor agrees by submitting this proposal that, should this contract be entered into, it shall not knowingly enter into any lower tier covered transaction with a person who is debarred, suspended, declared ineligible, or voluntarily excluded from participation in this covered transaction, unless authorized by the department entering into this transaction.
- 7. The prospective contractor further agrees by submitting this proposal that it will include the clause titled "Certification Regarding Debarment, Suspension, Ineligibility and Voluntary Exclusion-Lower Tier Covered Transaction," which is included as an addendum to PR- 1273 "Required Contract Provisions Federal Aid Construction Contracts," without modification, in all lower tier covered transactions and in all solicitations for lower tier covered transactions.
- 8. The contractor may rely upon a certification of a prospective subcontractor/materials supplier that it is not debarred, suspended, ineligible, or voluntarily excluded from the covered transaction, unless it knows that the certification is erroneous. A contractor may decide the method and frequency by which it determines the eligibility of its principals. Each contractor may, but is not required to, check the Disapproval List (telephone # 608/266/1631).

- 9. Nothing contained in the foregoing shall be construed to require establishment of a system of records in order to render in good faith the certification required by this clause. The knowledge and information of a contractor is not required to exceed that which is normally possessed by a prudent person in the ordinary course of business dealings.
- 10. Except for transactions authorized under paragraph 6 of these instructions, if a contractor in a covered transaction knowingly enters into a lower tier covered transaction with a person who is suspended, debarred, ineligible or voluntarily excluded from participation in this transaction, in addition to other remedies available to the Federal Government, the department may terminate this transaction for cause or default.

<u>Certification Regarding Debarment, Suspension, and Other Responsibility Matters - Primary Covered Transactions</u>

- 1. The prospective contractor certifies to the best of its knowledge and belief, that it and its principals:
 - (a) Are not presently debarred, suspended, proposed for debarment, declared ineligible, or voluntarily excluded from covered transactions by any Federal department or agency;
 - (b) Have not within a three-year period preceding this proposal been convicted of or had a civil judgment rendered against them for commission of fraud or a criminal offense in connection with obtaining, attempting to obtain, or performing a public (Federal, State or local) transaction or contract under a public transaction; violation of Federal or State antitrust statutes or commission of embezzlement, theft, forgery, bribery, falsification or destruction of records, making false statements or receiving stolen property;
 - (c) Are not presently indicted for or otherwise criminally or civilly charged by a governmental entity (Federal, State or local) with commission of any of the offense enumerated in paragraph (1)(b) of this certification; and
 - (d) Have not within a three-year period preceding this proposal had one or more public transactions (Federal, State or local) terminated for cause or default.
- 2. Where the prospective contractor is unable to certify to any of the statements in this certification, such prospective contractor shall attach an explanation to this proposal.

Special Provisions

Table of Contents

| | Article De: | scription | Page # |
|-----|-------------------------------------------------------------------------------------------------------------|---------------------------------------------|--------|
| 1. | General | | 4 |
| 2. | Scope of Work | | 4 |
| 3. | Prosecution and Progress. | | 4 |
| 4. | Traffic | | 10 |
| 5. | Holiday and Special Event Work Restrictions | | 13 |
| 6. | Utilities | | 13 |
| 7. | Referenced Construction Specifications | | 15 |
| 8. | Other Contracts. | | 15 |
| 9. | Work By Others. | | 16 |
| 10. | Erosion Control | | 16 |
| 11. | Notice to Contractor – Contamination Beyond Cor | nstruction Limits | 17 |
| 12. | Notice to Contractor – Sod and Fertilizer | | 17 |
| 13. | Notice to Contractor – Restoration within Right-of- | Way | 17 |
| 14. | Notice to Contractor – Survey | | 17 |
| 15. | Notice to Contractor – Milwaukee County Transit | System | 18 |
| 16. | Notice to Contractor – Traffic Signal Equipment Le | ead Time | 18 |
| 17. | Concrete Identification Stamping | | 18 |
| 18. | Water | | 18 |
| 19. | Roadway Lighting System | | 18 |
| 20. | Material List. | | 19 |
| 21. | Trenching and Surface Restoration | | 19 |
| 22. | Public Convenience and Safety | | 20 |
| 23. | Cover Plates Temporary, Item 611.8120.S | | 20 |
| 24. | Landscape Planting Surveillance and Care Cycles | s | 21 |
| 25. | Conduit Rigid Nonmetallic Schedule 40 2-inch, Ite Schedule 40 3-Inch, Item 652.0235; Conduit Rigid 652.0240 | Nonmetallic Schedule 40 4-Inch, Item | 21 |
| 26. | Electrical Wire Lighting 6 AWG, Item 655.0625 | | |
| 27. | Temporary Traffic Signals for Intersections Locust Signals for Intersections Locust at Holton, Item 66 | at MLK, Item 661.0201.01; Temporary Traffic | |
| 28. | Utility Line Opening, Item SPV.0060.01 | | 22 |
| 29. | Temporary No Parking Signs, Item SPV.0060.02. | | 23 |
| 30. | Adjusting Water Boxes, Item SPV.0060.03 | | 23 |
| 31. | Inlet Cover Type MS 55, Item SPV.0060.04 | | 24 |
| 32. | Inlet Cover Type MS 57, Item SPV.0060.05 | | 24 |
| 33. | Catch Basin Type 44A, Item SPV.0060.06 | | 25 |
| 34. | Ground Rods, Item SPV.0060.10 | | 25 |
| 35. | Temporary Street Lighting Secondary Riser, Item | SPV.0060.11 | 26 |

| 36. | Permanent Street Lighting Secondary Riser, Item SPV.0060.12. | 26 |
|-----|--------------------------------------------------------------------------------------------------------------------------------|----|
| 37. | Temporary Arm and Luminaire, Item SPV.0060.13 | 27 |
| 38. | Removing Temporary Arm and Luminaire, Item SPV.0060.14. | 28 |
| 39. | Installed Salvaged Luminaire and Arm, Item SPV.0060.15 | 28 |
| 40. | Pull Boxes 13-Inch x 24-Inch x 24-Inch, Item SPV.0060.16. | 29 |
| 41. | Pull Boxes 17-Inch x 30-Inch x 24-Inch, Item SPV.0060.17. | 29 |
| 42. | Removing Pole Complete, Item SPV.0060.18 | 30 |
| 43. | Poles Type 26-AL, SPV.0060.19. | 30 |
| 44. | Poles Type 25-AL-BD, SPV.0060.20 | 32 |
| 45. | Poles Type 30-AL-BD, SPV.0060.21 | 34 |
| 46. | 35' Wood Pole, Item SPV.0060.22. | 36 |
| 47. | Luminaire Arms Single Member 6-FT, Item SPV.0060.23. | 37 |
| 48. | Temporary Lighting Unit Single, Item SPV.0060.24; Temporary Lighting Unit Twin, SPV.0060.25 | 37 |
| 49. | Luminaire Architectural LED2, SPV.0060.26; Luminaire Architectural LED3, SPV.0060.27 | 38 |
| 50. | Fiber Optic Patch Cords, Item SPV.0060.28. | 41 |
| 51. | Ethernet Switch, Item SPV.0060.29. | 42 |
| 52. | Fiber Optic Patch Panels, Item SPV.0060.30 | 42 |
| 53. | Electrical Service Pedestal, Locust at MLK, Item SPV.0060.31; Electrical Service Pedestal, Locust at Holton, Item SPV.0060.32. | 43 |
| 54. | EVP 1 Direction Detector, Item SPV.0060.33. | 43 |
| 55. | EVP Phase Selector Card 4 Channel, Item SPV.0060.34 | 44 |
| 56. | EVP Confirmation Light, Item SPV.0060.35. | 44 |
| 57. | Remove Pole and Wire, Item SPV.0060.36. | 44 |
| 58. | Remove Traffic Signal Face, Item SPV.0060.37. | 45 |
| 59. | Adjusting CUC Manhole Cover, Item SPV.0060.38. | 45 |
| 60. | 4' Diameter Manhole Type CUC, Item SPV.0060.39. | 46 |
| 61. | 4' Diameter Doghouse Manhole Type CUC, Installed over Conduit, Item SPV.0060.40 | 47 |
| 62. | Installing Conduit into Existing Manhole, Item SPV.0060.41 | 50 |
| 63. | Voice Instruction Audible Control Unit, Item SPV.0060.42. | 50 |
| 64. | Voice Instruction Audible Pushbutton, Item SPV.0060.43 | 51 |
| 65. | Install City of Milwaukee Furnished Street Name Sign on Existing Pole (Concrete, Aluminum, Steel, or Wood), Item SPV.0060.44. | 51 |
| 66. | Manhole Cover Type MS 58-A, Item SPV.0060.45. | 52 |
| 67. | Temporary Bus Stop, Item SPV.0060.46. | 52 |
| 68. | Pavement Cleanup Project (2455-07-70), Item SPV.0075.01 | 53 |
| 69. | Marking Crosswalk Epoxy Transverse Line 12-Inch, SPV.0090.02. | 54 |
| 70. | Marking Crosswalk Epoxy Block Style 12-Inch, SPV.0090.03. | 55 |
| 71. | Marking Stop Line Epoxy 24-Inch, SPV.0090.04. | 55 |
| 72. | Aerial Cable Aluminum Quadplex 4 AWG; Item SPV.0090.05 | 56 |
| 73. | Removing Aerial Cable, Item SPV.0090.06 | 56 |
| 74. | Conduit Liquidtight Flexible Non-metallic 1 ½-Inch, Item SPV.0090.07. | 57 |

2455-07-70 2 of 67

| 75. | Cable 4#8/1#8 XLPE Type USE-2/RHH/RHW, SPV.0090.08; Cable 4#2/1#8 XLPE Type USE- 2/RHH/RHW, Item SPV.0090.09 | 57 |
|-----|------------------------------------------------------------------------------------------------------------------------------------------------------------------------------------|----|
| 76. | Conduit 3-Inch HDPE Schedule 40; Item SPV.0090.10. | 60 |
| 77. | Install Fiber Optic Cable Outdoor Plant 72-CT Contractor Supplied, Item SPV.0090.11 | 61 |
| 78. | 2-Duct Conduit, Cement Encased, 4-Inch Rigid Nonmetallic Conduit DB-60, Item SPV.0090.12; 9-Duct Conduit, Cement Encased, 4-Inch Rigid Nonmetallic Conduit DB-60, Item SPV.0090.13 | 62 |
| 79. | Storm Pipe Corrugated PVC, 8-Inch SPV 0090.14 | 66 |

2455-07-70 3 of 67

STSP'S Revised June 29, 2023 SPECIAL PROVISIONS

1. General.

Perform the work under this construction contract for Project 2455-07-70, C Milwaukee E/W Locust Street, N 7th Street to N Holton Street, Local Street, Milwaukee County, Wisconsin as the plans show and execute the work as specified in the State of Wisconsin, Department of Transportation, Standard Specifications for Highway and Structure Construction, 2024 Edition, as published by the department, and these special provisions.

If all or a portion of the plans and special provisions are developed in the SI metric system and the schedule of prices is developed in the US standard measure system, the department will pay for the work as bid in the US standard system.

100-005 (20230629)

2. Scope of Work.

The work under this contract shall consist of removals, milling existing asphalt, HMA overlay, base patching, concrete safety islands, median work, curb and gutter, sidewalk, curb ramp, driveway, signal and lighting replacement, signing, pavement marking, tree planting, erosion control and all incidental items necessary to complete the work as shown on the plans and included in the proposal and contract.

104-005 (20090901)

3. Prosecution and Progress.

Begin work within 10 calendar days after the engineer issues a written notice to do so.

Provide the start date to the engineer in writing within a month after executing the contract but at least 14 calendar days before the preconstruction conference. Upon approval, the engineer will issue the notice to proceed within 10 calendar days before the approved start date.

To revise the start date, submit a written request to the engineer at least two weeks before the intended start date. The engineer will approve or deny that request based on the conditions cited in the request and its effect on the department's scheduled resources.

Northern Long-eared Bat (Myotis septentrionalis)

Northern long-eared bats (NLEB) have the potential to inhabit the project limits because they roost in trees, bridges, and culverts. Roosts may not have been observed on this project, but conditions to support the species exist. The species and all active roosts are protected by the federal Endangered Species Act. If an individual bat or active roost is encountered during construction operations, stop work, and notify the engineer and the WisDOT Regional Environmental Coordinator (REC).

Ensure all operators, employees, and subcontractors working in areas of known or presumed bat habitat are aware of environmental commitments and avoidance and minimization measures (AMMs) to protect both bats and their habitat.

Direct temporary lighting, if used, away from wooded areas during the bat active season April 1 to October 31. both dates inclusive.

The department has contracted with others and will perform the following operations after October 31 and prior to April 1:

Cutting down and removing trees.

Contractor means and methods to remove additional trees will not be allowed. If it is determined that additional trees with a 3-inch or greater diameter at breast height (dbh) need to be removed beyond contractor means and methods, notify the engineer to coordinate with the WisDOT REC to determine if consultation with United States Fish and Wildlife Service (USFWS) is required. The contractor must be aware that the WisDOT REC and/or USFWS may not permit modifications.

2455-07-70 4 of 67

Schedule of Operations

The department anticipates that the schedule for each stage shall be as follows:

Do not move to the next stage until all work in the current stage is completed or as approved by the engineer.

Pre-Stage

This stage is needed to prepare the road for Stage 1. Remove the median noses at N Buffum Street as shown in the plans and place temporary asphalt to create more space for the crossovers in Stage 1.

Additionally, complete the following work in preparation for Stage 1:

- Remove sidewalk as needed at the following intersections to accommodate installation of the temporary traffic signals:
 - W Locust Street and N Dr Martin Luther King Jr Drive (N Dr MLK Jr Drive)
 - o E Locust Street and N Holton Avenue
- Install temporary signals in the intersection listed above.
- Install temporary lighting along the corridor.
- Install temporary curb ramps.

Stage 1 Construction

This stage consists of work on the westbound roadway of E/W Locust Street as well as the median from N 7th Street to N Buffum Street.

- Mill existing asphalt on westbound roadway and median openings.
- Base patch the westbound roadway and median openings after the existing asphalt is removed.
- Replace pavement around the median noses as shown in the plans.
- Complete median work (curb and gutter, type 5 curb ramps in the medians and median noses).
- Remove trees in the westbound terrace and in the median. Tree removal shall take place prior to sidewalk and curb and gutter installation near those trees.
- Replace curb and gutter in the westbound roadway as shown in the plans.
- Replace sidewalk and curb ramps in the westbound roadway as shown in the plans. This
 work shall take place one block at a time to minimize disruption to pedestrians.
- Replace driveways in the westbound roadway as shown in the plans.
- Install new HMA on the westbound roadway and median openings.
- Install concrete safety islands in the westbound roadway except at N 5th Street and N Vel R.
 Phillips Avenue because they will not allow enough space to maintain two lanes of traffic in
 Stage 2.
- Install signs, signals, and lighting.

Stage 2 Construction

This stage consists of work on the eastbound roadway of E/W Locust Street from N 7th Street to N Buffum Street.

- Mill existing asphalt on the eastbound roadway.
- Base patch the eastbound roadway after the existing asphalt is removed.
- Remove trees in the eastbound terrace. Tree removal shall take place prior sidewalk and curb and gutter installation near those trees.

2455-07-70 5 of 67

- Replace curb and gutter in the eastbound roadway as shown in the plans.
- Replace sidewalk and curb ramps in the eastbound roadway as shown in the plans. Replace sidewalk and curb ramps one block at a time to minimize disruption to pedestrians.
- Replace driveways in the eastbound roadway as shown in the plans.
- Install new HMA on the eastbound roadway.
- Install concrete safety islands in the eastbound roadway.
- Install signs, signals, and lighting.
- Install CUC conduit from N Dr MLK Jr Drive to N Buffum Street.

Stage 3 Construction

This stage consists of work on the eastbound roadway and westbound roadway of E/W Locust Street, as well as the median from N Buffum Street to N Holton Street. This section is narrow and work in this segment cannot be completed with staged construction.

- Mill existing asphalt on the eastbound and westbound roadways and at the median opening.
- Base patch the eastbound and westbound roadways and the median opening after the existing asphalt is removed.
- Remove trees in the eastbound and westbound terrace. Tree removal shall take place prior to sidewalk and curb and gutter installation near those trees.
- Replace pavement near the median nose at the east side of the intersection as shown in the plans.
- Complete median work (curb and gutter, type 5 curb ramps in the medians and median noses) at both sides of the N Buffum Street Intersection.
- Replace curb and gutter in the eastbound and westbound roadways as shown in the plans.
- Replace sidewalk in the eastbound and westbound roadways as shown in the plans.
- Replace the curb ramps at the east side of the N Buffum Street intersection. The curb ramps at the west side of the N Buffum Street intersection can also be replaced in this stage.
- Replace driveways in the eastbound and westbound roadways as shown in the plans.
- Install new HMA on the eastbound and westbound roadways and at the median openings.
- Install the concrete safety islands at the east side of the N Buffum Street intersection. The
 concrete safety island on the west side of the N Buffum Street intersection can also be
 installed in this stage.
- Install signs, signals, and lighting in the eastbound and westbound roadways as well as in the median.
- Final pavement markings can also be installed in this stage.
- Install CUC conduit from N Buffum Street to N Holton Street.

Stage 4 Construction

This stage has various sub-stages. The substages listed below shall not take place at the same time.

Substage 4-1: Install concrete safety islands in the westbound roadway at N 5th Street and N Vel R. Philips Avenue that were not installed in Stage 1.

Substage 4-2: Install signals at the east side of the N Holton Street intersection.

Substage 4-3: Install monotubes at the following intersections if the equipment is not available during Stages 1, 2 and 3.

- At the four corners of the N Dr MLK Jr Drive intersection
- West side of N Holton Street and E Locust Street intersection.

2455-07-70 6 of 67

Signal and Lighting Equipment Installation

Work on signals such as removal of signal equipment and installation of new signal equipment including monotubes, as well as removal and installation of the lighting equipment shall be coordinated with the roadway construction operations to minimize closures and delays to the traveling public.

Pavement Marking Operations

Installation of the final pavement markings shall be coordinated with the roadway construction operations, when possible. Moving pavement markings operations are allowed and shall be coordinated with the engineer in the field.

Forestry General

- The existing tree border width on E/W Locust Street from N 7th Street to N Holton Street is 5.7 feet to 7 feet.
- All new trees will be planted under the WisDOT contract.
- Plant all new trees in the spring between May 1st and May 15th with one care cycle from May through October.
- All cutting for the removal of sod and soil in order to establish a finished grade within 6 feet of the existing trees must be done manually if necessary.
- No construction equipment, cars, trucks, materials shall be parked or stored on any median or tree border on the project or adjacent roadways.
- Root foundations must remain adequate to withstand heavy windstorms.
- Root systems of trees shall not be cut for the installation of any type of cable by the contractor or city department. Contact the forestry division at (414) 708-2428 for directional boring specifications.
- Caution should be used during the construction process to avoid damage to roots, trunks and branches of all street trees. Damage caused to any street tree or irrigation system will be repaired by the forestry division and the costs of repair, rejuvenation, and/or value lost will be billed to the contractor or credited against the contract at the option of the city.
- At locations where the contractor has not complied with the forestry special requirements stated in the special provisions above, and the maximum clearance was exceeded or a thin form was not used, a minimum credit to the city of \$50.00 per location will be taken. The credit will increase in proportion to the excess distance beyond clearance allowed. The credit will be \$50.00 for each two-inch increment or part thereof in excess of the initial clearance allowed. Any damage to the tree's structure totaling fifteen percent of the tree's value will be billed on a prorate basis. If, in the opinion of the forestry division, the tree has been damaged to the point that it warrants removal, the credit taken will be equal to \$100.00 per inch diameter of the tree. A field measurement will be taken to determine the tree size.

Sidewalk Construction

- The root system on the walk side of the tree shall not be cut deeper than 9 inches below the
 finished grade of the new walks, and no more than 5 inches from the edge of the new walk.
 Roots in the walk area shall be removed only to a depth 9 inches below the grade of the new
 walk.
- When replacing walks adjacent to the following trees, a slip or thin form must be used. Additionally, soil disturbance in the tree border should be limited to no more than ¼ inch beyond the edge of the new walks.
 - Station 14+45 N/S, Station 17+39 N/S, Station 18+85 N/S, Station 19+46 N/S, Station 39+99 N/S
 - Station 16+54 S/S, Station 22+23 S/S, Station 30+44 S/S, Station 32+40 S/S, Station 36+80 S/S, Station 47+05 S/S.

2455-07-70 7 of 67

- Adjacent to the following tress, the new walk should be arched:
 - Station 13+43 N/S, Station 17+39 N/S, Station 18+85 N/S, Station 19+46 N/S, Station 22+26 N/S, Station 36+50 N/S, Station 36+94 N/S, Station 42+39 N/S, Station 43+46 N/S, Station 47+30 N/S
 - Station 15+03 S/S, Station 15+50 S/S, Station 18+27 S/S, Station 20+90 S/S, Station 22+00 S/S, Station 23+32 S/S, Station 24+30 S/S, Station 30+94 S/S, Station 33+35 S/S, Station 36+30S/S.
- Where sidewalks are to be narrowed, all old sidewalks should be removed prior to any root cutting. If necessary, the root system should be cut ½ inch of the edge of the proposed new walk, and not more than 9 inches below the finished graded of the new walk.
- Sidewalks are to be removed, and roots cut, by use of hand implements only.

Carriage Walk Construction

- When constructing or replacing carriage walks roots shall not be cut by means of mechanical root cutting machines. If root removal is essential to carriage walk replacement, roots shall be manually cut with hand implements. Roots shall be removed no deeper than 9" below the finished grade of the new carriage walk.
- Move the carriage walk to a position that does not interfere with the street tree, or eliminate the carriage walk, at the following locations:
 - Station 41+54 N/S: Move 1 foot to the west.

Curb. Gutter, and Road Construction

- The root system on the curb side shall be cut no more than 2 inches behind the back edge of the new curb, and not more than 18 inches in depth when constructing new curb and gutter.
- The root system on the curb side shall be cut no more than ¼ inch from the back edge of the new curb, and a ¼ inch slip or thin form, or slip form paver, shall be used for the following trees:
 - o Station 16+54 S/S
- Exposed tree roots shall be covered with mulch and watered from a period immediately following curb and gutter removal, until the area is backfilled following construction.

General Work Restrictions

All work and operations shall be completed according to WisDOT Standard Detail Drawings, the MUTCD, and as directed by the engineer. Installing construction zone signage on existing sign posts or utility poles is not permitted.

Comply with all local ordinances that apply to work operations pertaining to work during night time work hours. Furnish in writing any ordinance variance issued by the municipality or required permits to the engineer no less than three days before performing such work.

Park or store equipment and materials only at work sites approved by the engineer.

Contractor Coordination

Attend weekly scheduling meetings to discuss the near-term schedule activities, address any long-term schedule issues, and discuss any relevant technical issues. Develop a rolling three-week schedule identifying the previous week worked and a two week "look ahead". Provide sufficient detail to include actual and planned activities and all the subcontractors for offsite and construction activities, addressing all activities including ramp and lane closure schedules to be performed and identifying issues requiring engineering action or input.

Provide an individual to serve as the contractor's sole point of contact for field utility coordination and communication for the duration of the project.

2455-07-70 8 of 67

Local Road Work Restrictions

Locust Street

One through lane in each direction may be closed long-term on E/W Locust Street from N 8th Street to N Buffum Street during Stages 1 and 2 as it is shown in the plans.

E Locust Street may be fully closed between N Buffum Street and N Holton Avenue during the Pre-Stage and Stage 3 to complete the work in this section as it is shown in the plans.

One lane may be closed between N 5th Street and N Dr MLK Jr Drive in Stage 4 to install the concrete pined islands at N 5th Street and N Vel R. Phillips Avenue.

Locust Street Intersections

Intersections along E/W Locust Street will be fully closed short-term to complete work through the intersection. Do not close consecutive intersections at the same time.

Do not close any travel lanes on N Dr MLK Jr Drive at any time during this contact. The parking and bike lane may be fully closed to allow construction of the curb ramps and installation of the signal equipment at the intersection.

Do not close any travel lanes on N Holton Avenue at any time during the duration of this contact. The parking and bike lane may be fully closed to allow construction of the curb ramps and installation of the signal equipment at the intersection.

Locust Street Sideroads

The north leg of the N 2nd Street may be closed during Stage 1 because the median island does not allow for safe turning movement.

The south leg of N 2nd Street may be closed during Stage 2 because the median island does not allow for safe turning movements.

The north leg of N Buffum Street may be closed during Stage 1 because turning movements are not allowed through the crossover.

The south leg of N Buffum Street may be closed during Stage 2 because turning movements are not allowed through the crossover.

Interim Completion and Liquidated Damages

Stages 1, 2 and 3

Complete all work along Locust Street and sideroads by 11:59 PM on October 31, 2024. Tree planting, tree surveillance/care cycles, installation of the monotubes/traffic signals, and any street lighting that is installed on monotubes/traffic signals will be the only work remaining.

If the contractor fails to complete all work with the exception of the tree planting, tree surveillance/care cycles, monotube/traffic signals installation, and any street lighting that is installed on monotubes/traffic signals and fails to open all traffic lanes and remove traffic control devices associated with single lane closures by 11:59 PM on October 31, 2024, the department will assess the contractor \$3,500 in interim liquidated damages for each calendar day this work remains incomplete after 12:01 AM on November 1, 2024. An entire calendar day will be charged for any period of time within a calendar day that the work remains incomplete beyond 12:01 AM.

Monotubes/Traffic Signals Installation

Notify the engineer in writing ten days prior to resuming work for monotubes/traffic signal installation and any street lighting that is installed on monotubes/traffic signals.

2455-07-70 9 of 67

4. Traffic.

A General

Supplement standard spec 643.3.1 with the following:

Provide the Milwaukee Police Department and the engineer a current telephone number with which the contractor or his representative can be contacted during non-working hours in the event a safety hazard develops.

Yield to all through traffic at all locations. Equip all vehicles or equipment operating in the live traffic lanes with a hazard identification beam (flashing yellow signal light) that is visible from 360 degrees. Operate the flashing yellow beam only when merging or exiting live traffic lanes or when parked or operating near travel lanes. Do not park personal vehicles within the access control limits of the road. Do not cross live traffic lanes of E/W Locust Street with equipment or vehicles.

Provide minimum 24-hour advance notification to the engineer for any LCS cancellations (not related to weather).

Do not disturb, remove, or obliterate any traffic control signs, advisory signs, sand barrel array, shoulder delineators or beam guard in place along the traveled roadways without the approval of the engineer.

SER-643-001 (20230214)

B Local Access

Most residential properties have driveway access through alleys that connect to the parallel streets on the north and south side of E/W Locust Street. The following residential and business driveways have access only from E/W Locust Street:

Westbound direction:

- Station 15+00
- Station 17+25
- Station 17+50
- Station 25+00 (Milwaukee Police Department District Station)
- Station 33+75
- Station 40+75
- Station 43+25
- Station 45+75
- Station 48+50

Eastbound direction

- Station 29+75 (Burger King Drive-through)
- Station 35+75 (1st Street)
- Station 37+75 (alley with access to multiple homes)

The above stations are rounded in the nearest 25 feet.

Access for all residential driveways where alternative access is not available shall remain open at all times, except for when it is necessary to close it for driveway and/or sidewalk replacement. Prior to removal or closing of driveway access, provide 48-hour notice to the occupant and owner of the premises.

Do not fully close commercial driveways, and the driveways to the police station and the library. Construct these driveways in halves or by closing one access at a time for properties that have multiple driveways. Coordinate with the police station, library, and commercial property owners prior to performing work on their driveways.

Do not close consecutive intersections along the corridor.

2455-07-70 10 of 67

C Pedestrian Access

Maintain existing pedestrian accommodations including the sections of roadway closed to through traffic at all times during construction as shown in the plans and approved by the engineer. When performing work on the sidewalk, only close the sidewalk on the side of the road being constructed in this stage and only in one block at a time. Divert pedestrians around the work zone by detouring them to the sidewalk on the opposite side as shown in the plans.

When intersections have to be closed to complete the work at the intersection, guide pedestrians around the workzone using a detour as shown in the plans and directed by the engineer.

Construct the temporary surface to meet Americans with Disabilities Act Accessibility Guidelines (ADAAG) requirements consisting of temporary asphaltic surface, any grade of concrete, skid resistant steel plating, or alternative material as approved by the engineer. Gravel or base course material is not acceptable.

Maintain pedestrian movements crossing the construction zone at all intersections at all times, unless otherwise directed by the engineer. Construct pedestrian crossings of intersections to meet the requirements of the ADAAG consisting of temporary asphaltic surface, any grade of concrete, skid resistant steel plating, temporary curb ramps, or alternative material as approved by the engineer. Gravel or base course material is not acceptable. At all times, ADAAG accessible pedestrian walkways shall be maintained free from mud, sand, construction debris, and construction equipment.

D Parking

Parking will not be allowed along E/W Locust Street during the construction on either side of the road. Install no parking signs as it is noted in the plans.

E Traffic Staging

Complete all work as shown in the traffic control plans. All variations from the traffic control plans shall be approved in writing at least 48 hours prior to any traffic control change. Not all stages are shown in the plans. Follow the SDDs as noted below for stages not included in the plans.

The work on E/W Locust Street from N 7th Street to N Holton Street consists of one pre-stage and four stages:

Pre-Stage 1

- During this stage fully close the section of E Locust Street from N Buffum Street to N
 Holton Street including the N Buffum Street intersection.
- Detour vehicular traffic as shown in the plans and described below in Detours.
- Detour pedestrian traffic through the nearest network of streets/sidewalks as shown in the plans.

Pre-Stage 2

Utilize the Standard Detail Drawing "Traffic Control, Work on Shoulder or Parking Lane, Undivided Roadway" to close the parking lane around the turning radii to allow space for the installation of the temporary signal conduit and replacement of the sidewalk and curb ramps at the following intersections:

- N Dr MLK Jr Drive and W Locust Street
- N Holton Street and E Locust Street

Stage 1

- Close one lane in each direction.
- Crossover the westbound lane to the eastbound roadway.
- Push both lanes all the way to the outside edge (over the parking lane) to allow space for work in the median.
- Fully close the westbound roadway and median.

2455-07-70 11 of 67

- Close sidewalk in the westbound direction, one block at a time. Detour pedestrians around the workzone utilizing the sidewalk on the opposite side as shown in the plans.
- Close intersections, including curb ramps at those intersection, to complete the work through the intersections. Do not close consecutive intersections at the same time.
 Detour pedestrians through the nearest network of sidewalks as shown in the plans.
- Close the north leg of N 2nd Street.
- Close the north leg of N Buffum Street.

Stage 2

- Close one lane in each direction.
- Crossover the eastbound lane to the westbound roadway.
- Place both lanes between the median and the concrete safety islands constructed in Stage 1 as shown in the plans.
- Fully close the eastbound roadway.
- Close sidewalk in the eastbound direction, one block at a time. Detour pedestrians around the workzone utilizing the sidewalk on the opposite side as shown in the plans.
- Close intersections, including curb ramps at those intersections, to complete the work through the intersections. Do not close consecutive intersections at the same time.
 Detour pedestrians through the nearest network of sidewalks as shown in the plans.
- Close the outer right turn lane on N 7th Street. Do not allow trucks on N 7th Street to turn right to W Locust Street.
- Close the south leg of N 2nd Street.
- Close the south leg of N Buffum Street.

Stage 3

- During this stage fully close the section of E Locust Street from N Buffum Street to N
 Holton Street including the N Buffum Street intersection.
- Detour vehicular traffic as shown in the plans and described below in Detours.
- Detour pedestrian traffic through the nearest network of streets/sidewalks as shown in the plans.

Stage 4

Substage 4-1: Follow the Standard Detail Drawing "Traffic Control, Single Lane Closure, Divided Non-Freeway/Expressway" to close the outside lane on the westbound roadway between 6th Street and N Dr MLK Jr Drive for the installation of the concrete safety islands at N 5th Street and N Vel R. Phillips Avenue that could not be installed in Stage 1.

Substage 4-2: Utilize the Standard Detail Drawing "Traffic Control, Work on Shoulder or Parking Lane, Undivided Roadway" to close the parking lane around the turning radii to allow space for the installation of the permanent signal equipment and final curb ramps at the following intersections:

- At the four corners of the N Dr MLK Jr Drive intersection
- East side of N Holton Street and E Locust Street intersection.

2455-07-70 12 of 67

Substage 4-3: Follow the Standard Detail Drawing "Traffic Control for Lane Closure with Flagging Operation" to install monotubes at the following intersections if the equipment is not available during Stages 1, 2, and 3:

- At the four corners of the N Dr MLK Jr Drive intersection
- East side of N Holton Street and E Locust Street intersection.

Substage 4-4: Follow the Standard Detail Drawing "Traffic Control for Lane Closure with Flagging Operation" and "Traffic Control, Work on Shoulder or Parking Lane, Undivided Roadway" to plant the trees that are included in this contract.

F Detours

Provide signed detour routes, as shown in the plans that are fully open and free of construction. If the signs are installed prior to the beginning of construction, they shall be covered until the work begins. The following detour is needed for the project:

N Holton Street-Burleigh Street-N Dr MLK Jr Drive: Establish this detour to guide westbound Locust traffic around the workzone when E Locust Street is closed from N Buffum Street to N Holton Street.

N Dr MLK Jr Drive-Center Street-N Holton Street: Establish this detour to guide eastbound Locust traffic around the workzone when E Locust Street is closed from N Buffum Street to N Holton Street.

5. Holiday and Special Event Work Restrictions.

Do not perform work on, nor haul materials of any kind along or across any portion of the highway carrying E/W Locust Street traffic, and entirely clear the traveled way and shoulders of such portions of the highway of equipment, barricades, signs, lights, and any other material that might impede the free flow of traffic during the following holiday and special event periods:

- From noon Friday, May 24, 2024 to 6:00 AM Tuesday, May 28, 2024 for Memorial Day;
- From noon Wednesday, July 3, 2024 to 6:00 AM Monday, July 8, 2024 for Independence Day;
- From noon Friday, August 30, 2024 to 6:00 AM Tuesday, September 3, 2024 for Labor Day.

Holiday work restrictions do not apply in Stages 1 and 2.

6. Utilities.

This contract does not come under the provision of Administrative Rule Trans 220.

Within the limits of this project there are multiple utility facilities. Coordinate construction activities with a call to Diggers Hotline, and/or direct call to the utilities for the underground facilities in the area as required per statutes. Use caution to ensure the integrity of all facilities.

AT&T Distribution Communications Line has facilities within the project limits. No relocations prior to construction are anticipated for any underground facility. AT&T has nine manhole structures within the project limits, and it is anticipated that frame and cover adjustments will be required during construction at the following station-offsets:

- Station 14+18, 40' LT (MH1E03 Alley west of N 6th Street)
- Station 16+24.5, 32.5' LT (MH1F0 NEC of N 6th Street)
- Station 16+23, 53.2' RT (MH1F01A SEC of N 6th Street)
- Station 17+91, 38.5' LT (MH1E02 Alley west of N 5th Street)
- Station 19+67.5, 38.5' LT (MH1F01 NWC of N 5th Street)
- Station 21+87, 37.5' LT (MH1E01 Alley east of N 5th Street)
- Station 25+7.5, 10.5' LT (MH1062 2nd Median opening west of MLK Drive)
- Station 25+69, 15' LT (MH1011 1st Median opening west of MLK Drive)
- Station 25+66.5, 38' LT (MH1012 Entrance to Fire & Police Department)

2455-07-70 13 of 67

AT&T requires a minimum notification of 10 days for this work and will require approximately 1 working day per location.

City of Milwaukee Communications Line has fiber optic cable facilities within the project limits. At 6th and Locust, Buffum and Locust, and 1st and Locust, there are existing call boxes that will be removed by the City of Milwaukee prior to construction. This work is estimated to take 10 working days.

City of Milwaukee CUC has facilities within the project limits. Construct, adjust, and remove CUC facilities as shown in the plans and in the bid items for this project.

City of Milwaukee WATR has facilities within the project limits. Adjust thirty water gate valve boxes to the new finished pavement elevation. Perform this work during construction in accordance with the requirements of Adjusting Water Boxes.

Everstream Communications Line has facilities within the project limits. There is one conflict of Everstream's underground duct that runs under the sidewalk on the south side of Locust Street (eastbound) from approximately Station 27+10 to Station 29+60 at the N Doctor Martin Luther King Jr Drive intersection. Therefore, Everstream will pothole at the location of the facility and will relocate prior to construction. Everstream will place new duct to a minimum of 32 inches below grade between the two Everstream Handholes located at approximately Station 27+10 and Station 29+10. The work is estimated to take 2 working days.

Midwest Fibers Networks Communications Line has facilities within the project limits. No conflicts are anticipated.

Spectrum/Charter Communications Line has facilities within the project limits. No conflicts are anticipated.

WE Energies Electric has facilities within the project limits. WE Energies will inspect the following manhole prior to construction:

• Station 27+65 (+/- 5'), 40' (+/- 5') RT (MH3312)

The manhole will be adjusted by WE Energies during construction.

WE Energies requires a 14-calendar day notice before the work site is anticipated to be available for each location of relocation or adjustment work. WE Energies also requires a separate notice no less than 3 working days before the work site is anticipated to be available for relocation or adjustment work. Please contact Tara Blecha at tara.blecha@we-energies.com or (414) 540-5784. It is anticipated that the inspection prior to construction will take 1 working day and the adjustment during construction will take 2 working days.

Contact WE Energies before removing any electrical underground cables, to verify that they have been discontinued and carry no electrical current. The contractor must not assume that unmarked facilities have been discontinued. At no time is it acceptable to push, pull, cut, or drill an unmarked facility without explicit consent from WE Energies. Contractor must call the WE Energies 24-hour dispatch lines to arrange for this verification. The dispatch lines are noted in the general notes sheet of the plans.

WE Energies Gas has facilities within the project limits. Existing gas valves are located within the paved surface and will be affected by project actions. WE Energies will adjust the following gas valves to match the new finished pavement elevation:

- Station 39+52, 25' LT (V20769)
- Station 39+45, 1' LT (V04084)
- Station 40+08, 2' RT (V04085)
- Station 44+34, 85' LT (V11765)

2455-07-70 14 of 67

- Station 44+30, 20' LT (V04921)
- Station 47+68. 20' LT (V06365)
- Station 47+95, 20' LT (V04210)
- Station 35+52, 20' LT (V03353)
- Station 31+57, 28' LT (V06306)
- Station 31+67, 23' LT (V06308)
- Station 27+51, 48' LT (V07165)
- Station 23+65, 12' LT (V05638)
- Station 19+71, 21' LT (V04609)
- Station 20+05, 23' LT (V20311)
- Station 16+49, 20' LT (V05498)
- Station 15+75, 15' LT (V04279)

WE Energies requires a 14 to 16 calendar day notice before the work site is anticipated to be available for each location of relocation or adjustment work. WE Energies also requires a separate notice, for each location, no less than 3 working days before the work site is anticipated to be available for relocation or adjustment work. Please contact WE Energies at 1-800-261-5325 for gas valve adjustments. It is anticipated that the inspection prior to construction will take 4 working days and the adjustment during construction will take 4 working days.

Contact WE Energies before removing any gas facilities, to verify that they have been discontinued and carry no natural gas. The contractor must not assume that unmarked facilities have been discontinued. At no time is it acceptable to push, pull, cut, or drill an unmarked facility without explicit consent from WE Energies. Contractor must call the WE Energies 24-hour dispatch lines to arrange for this verification. The dispatch lines are noted in the general notes sheet of the plans.

7. Referenced Construction Specifications.

Construct the work enumerated below conforming to the City of Milwaukee standards. If there is a discrepancy or conflict between the referenced specification and the standard specs regarding contract administration, part 1 of the standard specs governs.

Conform to the referenced construction specifications for the following:

Some traffic signal and street lighting work is required to be executed according to City of Milwaukee Standards. The contact person for acquiring said standards is provided in the articles where the reference to City of Milwaukee Standards is made.

stp-105-002 (20130615)

8. Other Contracts.

Modifications to the traffic control plan may be required by the engineer to be safe and consistent with the adjacent work by others.

The following projects may be under construction concurrently with the work under this contract. Coordinate activities, detours, work zone traffic control, roadway and lane closures, and other work items as required with other contracts.

Project 1228-22-70
 I-43 Brown Street to Capitol Drive
 Nick Hernandez
 DAAR Engineering, Inc.
 (414) 573-1572, nick.hernandez@daarcorp.com

Bikeshare Construction

2455-07-70 15 of 67

Tomas Wangerin, P.E. Street Services Manager, City of Milwaukee, Department of Public Works (414) 286-5673, thomas.wangerin@milwaukee.gov

• MLK Library

The curb ramps at the NW corner of the Dr MLK Jr Drive intersection will be replaced as part of the MLK Library project. Coordinate any work at the NW corner of this intersection with the MLK Library project. For this project use the following contacts:

David J Anglehart
(920) 979-1636, davida@nccbuilds.com

Jackson Lindsay II
(414) 228-3513, jackson@generalcapitalgroup.com

Michael Emem
(414) 465-2808, michael@emem-group.com

Modifications to the traffic control plan may be required by the engineer to be safe and consistent with the adjacent work by others.

For all projects, coordinate activities, detours, work zone traffic control, roadway, erosion control and lane closures, and other work items as required with other contracts.

9. Work By Others.

Modifications to the traffic control plan may be required by the engineer to be safe and consistent with adjacent work by others.

It is expected that routine maintenance by city and county personnel may be required at certain times that is concurrent with the work being done under this contract.

City of Milwaukee SLTG has facilities within the project limits. The City of Milwaukee will make the final terminations back into the street lighting circuitry for both the temporary and permanent lighting and will inspect the installed temporary and permanent street lighting facilities. Street lighting will require a minimum of five burning days for both the temporary and permanent circuitry.

City of Milwaukee WISGN has facilities within the project limits. The City of Milwaukee will provide the electrical service for the traffic signals during construction. The estimated construction time for the City of Milwaukee to provide electrical service is 2 working days.

10. Erosion Control.

Add the following to standard spec 107.20 as paragraphs nine through fourteen:

- (9) Erosion control best management practices (BMPs) the plans show are at suggested locations. The actual locations shall be determined by the contractor's ECIP and by the engineer. Include each dewatering (mechanical pumping) operation in the ECIP submittal. The ECIP shall supplement information the plans show and not reproduce it. The ECIP shall identify how to implement the project's erosion control plan. ECIP shall demonstrate timely and diligently staged operations, continuing all construction operations methodically from the initial removals and topsoil stripping operations through the subsequent grading, paving, and re-application of topsoil to minimize the exposure to possible erosion.
- (10) Provide the ECIP 14 days before the pre-construction conference. Provide 1 copy of the ECIP to the department and 1 copy of the ECIP to the WDNR Liaison Ryan Pappas, (414) 750-7495, Ryan.Pappas@wisconsin.gov. Do not implement the ECIP until department approval and perform all work conforming to the approved ECIP.
- (11) Maintain Erosion Control BMPs until permanent vegetation is established or until the engineer determines that the BMP is no longer required.

2455-07-70 16 of 67

- (12) Re-apply topsoil on graded areas, as designated by the engineer, within a timeframe that is specified in the general notes in the plans. Seed, fertilize, and mulch/erosion mat top-soiled areas, as designated by the engineer, within 5 days after placement of topsoil.
- (mechanical pumping) of water containing sediments (sand, silt, and clay particles) to leave the work site or discharge to a storm water conveyance system without sediment removal treatment. Before each dewatering operation, submit to the department a separate ECIP amendment describing in words and pictorial format an appropriate BMP for sediment removal, conforming to WDNR Storm Water Construction Technical Standard, Code 1061, Dewatering. Include reasoning, location, and schedule duration proposed for each operation. Per Code 1061, include all selection criteria: site assessment, dewatering practice selection, calculations, plans, specifications, operations, maintenance, and location of proposed treated water discharge. Provide a stabilized discharge area. If directing discharge towards or into an inlet structure, provide additional inlet protection for back-up protection.

(14) Dewatering is incidental.

11. Notice to Contractor – Contamination Beyond Construction Limits.

The department completed testing for soil and ground water contamination for locations within this project where excavation is required. Testing indicated that petroleum-contaminated soil is present at the following sites:

- 1. Milwaukee Police Department
- 2. Fast n' Friendly Super Market in the SW corner of the N Dr MLK Jr Drive intersection
- 3. BP Gas Station at the NE corner of the N Dr MLK Jr Drive intersection

The contaminated soils at the above sites are expected to be beyond the excavation limits necessary to complete the work under this project. Control construction operations at these locations to ensure that they do not extend beyond the excavation limits indicated in the plans. If contaminated soils are encountered at these sites or elsewhere on the project during excavation, terminate excavation in the area and notify the engineer.

The Hazardous Materials Report is available by contacting Andrew Malsom at (262) 548-6705, Andrew.Malsom@dot.wi.gov.

stp-107-100 (20230113)

12. Notice to Contractor – Sod and Fertilizer.

Topsoil and sod are to be applied after sidewalk construction.

13. Notice to Contractor – Restoration within Right-of-Way.

Excavation and restoration for installation of sidewalk will be limited to 9 inches, beyond the back (high side) of the sidewalk, unless otherwise shown on the plans. This includes installation of sod lawn. Contractor must stay within right-of-way unless a construction permit has been obtained.

14. Notice to Contractor – Survey.

Digital design file information/existing surface data, including design surface DTMs and/or coordinate system GPS information will not be available for this project. As such, machine grading will not be possible.

All survey work necessary to stake out and construct all portions of this project will be measured and paid for under the staking bid items designated in this contract.

2455-07-70 17 of 67

15. Notice to Contractor – Milwaukee County Transit System.

The Milwaukee County Transit System (MCTS) operates the following bus routes within the construction limits: 40U Holt-College UBUS. Invite MCTS to all coordination meetings between the contractor, the department, local officials, and business owners to discuss the project schedule of operations including vehicular and pedestrian access during construction operations.

Notify MCTS at least 10 business days prior to beginning work. If necessary, MCTS will remove their existing bus stop signs and shelters before work begins and re-install or replace bus stop signs and shelters before new pavement opens to vehicular traffic. The contractor shall provide temporary bus stops with ADA compliant pedestrian accommodations, to be paid under separate bid item. Temporary bus stops must be connected to the sidewalk network when one is available. MCTS will provide temporary bus stop signs.

The MCTS contacts are:

Armond Sensabaugh Transportation Coordinator (Detours) Milwaukee County Transit System Phone: (414) 343-1728 asensabaugh@mcts.org

David Locher Transportation Manager (Bus Stops) Milwaukee County Transit System Phone: (414) 343-1727

dlocher@mcts.org

SER-107-004 (20220103)

16. Notice to Contractor – Traffic Signal Equipment Lead Time.

Order traffic signal equipment as soon as possible to assure the equipment is procured in a timely fashion and, therefore, installed, inspected, and ready for turn-on at the required date.

17. Concrete Identification Stamping.

Stamp ends of all monolithic Portland cement concrete surfaces with a stamp bearing the contractor's name and the year of construction. Make all letters 2 inches in height.

Include the cost of this work in the contract unit price for other Portland cement concrete items and no additional payment will be made.

18. Water.

Append standard spec 624 with the following:

Use water, if needed, upon engineer approval, to remove and clean the pavement of any remaining de-tacking agent prior to applying permanent pavement markings.

19. Roadway Lighting System.

General Requirements

Work under items related to the street lighting system shall conform to the National Electrical Code (NEC), 2017 Edition, or the latest edition adopted by the State of Wisconsin, Wisconsin Department of Commerce Chapter SPS 316 (Electrical) State of Wisconsin electrical code, the latest edition of the State of Wisconsin, Department of Transportation, standard specs for highway and structure construction, and these special provisions and good electrical practices. The contractor shall not take advantage of lack of

2455-07-70 18 of 67

details in plans or these specifications where to do so would conflict with the applicable code and standards.

An electrician holding all appropriate licenses (including City of Milwaukee licenses) shall supervise all work done referring to the street lighting system. All splices shall be made by an electrician. For the purpose of this contract, an electrician is a person who served a four-year apprenticeship and passed state exams.

The various items related to electrical construction shall read and be applied as a whole. Where the material, construction methods, or other specifications of one item could reasonably be applied to another item so as to construct a system of highest quality, the contractor shall do so.

If proposed location for a street lighting unit should happen to be in conflict with an underground utility and/or other obstacle, it may be necessary to move the unit five feet in either direction. Any change more than five feet must be approved by the engineer. The engineer must approve any changes in setback from curb face.

All-purpose anti-seize (or equivalent) to be applied on all bolts and screws, especially the street lighting pedestal and hand hole panel on street light pole.

Oxide inhibitor OX-4 (or equivalent) to be applied on all wire connections (aluminum or copper) and wire nuts.

After the city makes preliminary acceptance of the street lighting system, it shall be monitored by the City of Milwaukee, Street Lighting Electrical Services during a 60-calendar day operational "burn in". Final acceptance of the lighting system will be based on its meeting standard operational criteria as stated in these specifications. The contractor shall be responsible for all necessary repairs and adjustments to the lighting system to meet standard operational criteria.

City of Milwaukee Street Lighting contact only for disconnection from city lighting circuitry, inspection and final termination back into city lighting circuitry is Mr. Neal Karweik (Street Lighting Shop Supervisor), 1540 West Canal Street, Milwaukee, WI 53233, (414) 286-5943 office, (414) 708-4245 mobile, NKarwe@milwaukee.gov.

Plan changes must be approved by the City of Milwaukee. The primary contacts are Mr. Mark MacRae (414) 286-5928 office, (414) 708-0434 cell, for field operations; or Mr. Denis Kozelek, (414) 286-3252 for engineering.

Provide three sets of as-built plan sets to the City of Milwaukee upon completion of the project. The plan sets are incidental to the project and no extra payment will be made by the department. Contact Mr. Eng-Kie Lee at (414) 286-2174 for as-built plans delivery information. Payment equivalent to 15% of the street lighting work bid cost, or \$25,000, whichever is greater, will be withheld without the submittal of three sets of as-built plan.

20. Material List.

All materials furnished under this contract for street lighting installation are subject to approval by street lighting division.

The contractor shall furnish a complete list of materials to be furnished and used for street lighting. Such list shall include names and addresses of manufacturers, together with catalog numbers, invoice (for warranty purpose), certificates of compliance, specifications, and other product information requests by the engineer. The list shall be submitted within ten calendar days of execution of contract. No material shall be incorporated into the lighting system prior to the written approval of the engineer. Approval does not change the intent of the specifications. The contractor shall not substitute or make changes in material without resubmitting for approval.

21. Trenching and Surface Restoration.

General:

Conduit shall be trenched or directional bored as required by plans.

Surfaces shall be restored appropriately for the affected surfaces.

2455-07-70 19 of 67

Topsoiling, mulching, fertilizing, seeding or sod shall conform, respectively, to standard spec 625, 627, 629, and 631 and as they are amended herein.

Areas of restoration not adequately re-established within six months of installation shall be corrected at the contractor's own expense.

If restoration according to this specification is not completed (aside from watering) within two weeks of the completion of adjacent paving and underground operations (restoration may be delayed with written permission from the engineer), the city reserves the right to hire a third party, independent of the contractor, to complete the work, to be paid with funds deducted from monies owed to the contractor. Should the city exercise this right; the contractor will not be paid for any of the quantities that were completed by the third party.

Excavation:

The trench shall be excavated to a depth as required in install the conduit at the required depth as indicated on the plans. The trench bottom shall be level and clean of large rocks, etc. that may damage the material to be installed.

Backfill:

The trench shall be backfilled using the removed earth making sure not to cause damage to the material installed. Tamp down backfill at appropriate depth intervals at least every 12" to avoid excessive future settling.

Excess material not used for backfilling shall be removed from the site by the EC according to any Federal, State or Local Laws.

Soil Preparation:

Remove any non-topsoil material to a depth of 3 inches (min.) and backfill with topsoil as specified in standard spec 625.2. Analyze topsoil to determine the need for lime. Apply lime according to soil test recommendations, followed by an application of commercial fertilizer per standard spec 629. Rake or drag area until surface is thoroughly settled with a smooth, firm surface, free of humps or hollows. Ensure proper compaction to eliminate the risk of future settling or sinking.

Sod:

Provide sod that is level with surrounding grades.

The sod shall be blue grass nursery sod and shall be furnished and installed per standard spec 631.

22. Public Convenience and Safety.

Revise standard spec 107.8(6) as follows:

Check for and comply with local ordinances governing the hours of operation of construction equipment. Do not operate motorized construction equipment from 9:00 PM until the following 7:00 AM, unless prior written approval is obtained from the engineer.

stp-107-001 (20060512)

23. Cover Plates Temporary, Item 611.8120.S.

A Description

This special provision describes providing and removing steel plates to cover and support asphaltic pavement and traffic loading at manholes, inlets, and similar structures during milling and paving operations.

B Materials

Provide a 0.25-inch minimum thickness steel plate that extends to the outside edge of the existing masonry.

C (Vacant)

2455-07-70 20 of 67

D Measurement

The department will measure Cover Plates Temporary by each unit, acceptably completed.

E Payment

The department will pay for measured quantities at the contract unit price under the following bid item:

ITEM NUMBER

DESCRIPTION

UNIT

611.8120.S

Cover Plates Temporary

EACH

Payment is full compensation for furnishing, installing, and removing the cover plates.

The steel plates shall become the property of the contractor when no longer needed in the contract work. stp-611-006 (20151210)

24. Landscape Planting Surveillance and Care Cycles.

If the care specialist fails to perform any of the required care cycles as specified in standard spec 632.3.19.1, the department will assess daily damages in the amount of \$200 to cover the cost of performing the work with other forces. The department will assess these damages for each day the requirements of the care cycle remain incomplete, except when the engineer extends the required time period.

stp-632-005 (20070510)

25. Conduit Rigid Nonmetallic Schedule 40 2-inch, Item 652.0225; Conduit Rigid Nonmetallic Schedule 40 3-Inch, Item 652.0235; Conduit Rigid Nonmetallic Schedule 40 4-Inch, Item 652.0240.

Supplement standard spec 652 with the following:

652.2 Material

652.2.1 General

Add the following text:

(2) Contractor must submit a certificate of compliance certifying that the conduit rigid nonmetallic as furnished conform to the above requirements. Send a copy of the certificate of the conduit rigid nonmetallic to:

City of Milwaukee
Infrastructure Services Division
Transportation Section
Street Lighting & City Underground Conduit Engineer
841 N. Broadway (Room 920)

The use of HDPE conduit (as specified elsewhere) will be allowed in lieu of PVC conduit, where indicated on the plans, and shall be paid under this bid item.

Connections between PVC conduit, Rigid Steel conduit and/or HDPE duct shall be watertight, Duraline Shur-Lock II or approved equal.

652.3.1 Installation of Conduit

652.3.1.1 General

Add the following text:

(7) Locations of the conduits where they are required are identified in the plans. However, installation will require integration with existing field conditions. Appropriate adjustment on conduit locations may be made if the field conditions are such that the pipes cannot be installed at the specified locations. Any relocation of greater than five feet must be approved by the engineer.

2455-07-70 21 of 67

(8) Field design changes must be approved by the City of Milwaukee Electric Services Supervisor. The primary contacts are Mr. Neal Karweik, Street Lighting Supervisor (414) 286-5943 office, (414) 708-4245 mobile; or Mr. Steven Rhoda, Street Lighting Supervisor (414) 286-5942 office, (414) 708-4251 mobile.

This modifies a standard item.

26. Electrical Wire Lighting 6 AWG, Item 655.0625.

Supplement standard spec 655 with the following:

Insulation color for grounding/bonding conductor shall be green.

This modifies a standard item.

27. Temporary Traffic Signals for Intersections Locust at MLK, Item 661.0201.01; Temporary Traffic Signals for Intersections Locust at Holton, Item 661.0201.02.

Modify standard spec 661.0200 with the following:

661.2.1 General

The City of Milwaukee will furnish control cabinet, signal controller, and NEMA monitor.

The City of Milwaukee will provide the temporary electrical service for temporary traffic signals.

28. Utility Line Opening, Item SPV.0060.01.

A Description

This special provision describes excavating to uncover utilities for the purpose of determining elevation or location and potential conflicts as shown on the plans or as directed by the engineer.

B Materials

Furnish granular backfill that conforms to standard spec 209.

C Construction

Perform the excavation in such a manner that the utility in question is not damaged and the safety of the workers is not compromised.

Perform the utility line openings (ULOs) as soon as possible and at least 10 days in advance of proposed utility construction to allow any conflicts to be resolved with minimal disruption. Give the engineer a minimum of three working days once utility line opening information is received to review all relevant design information prior to proposed utility construction. Where utilities are within 6 feet of each other at a potential conflict location, only one utility line opening will be called for. In these cases, a single utility line opening will be considered full payment to locate multiple utilities. Utility line openings include a trench up to 10 feet long as measured at the trench bottom, and of any depth required to locate the intended utility.

Approve and coordinate all utility line openings with the engineer. Notify the utility engineers or their agents of this work a minimum of 3 days prior to the work so they may be present when the work is completed.

Replace pavement over utility line opening trenches which are within the staged traffic area as directed by the engineer. Replace pavement and open to traffic within 24 hours of the excavation.

D Measurement

The department will measure Utility Line Opening by each individual unit, acceptably completed.

E Payment

The department will pay for measured quantities at the contract unit price under the following bid item:

ITEM NUMBERDESCRIPTIONUNITSPV.0060.01Utility Line OpeningEACH

2455-07-70 22 of 67

Payment is full compensation for the excavation required to expose the utility line; backfilling with existing material removed from the excavation; compacting the backfill; restoring the site; and for cleanup.

The department will pay separately for sawing existing pavement, removing pavement, removing concrete curb and gutter, and removing sidewalk necessary to facilitate utility line openings under the respective removal bid items.

The department will pay separately for pavement replacement, concrete curb and gutter, and sidewalk materials under the respective bid items.

29. Temporary No Parking Signs, Item SPV.0060.02.

A Description

This special provision describes providing, installing, maintaining, and removing Temporary No Parking signs.

B Materials

Furnish materials under this item according to the details as shown on the plans.

Temporary No Parking signs shall be fabricated using 18"x24" 4mm white corrugated (polypropylene twinwall) plastic sign base to print R7-1 regulation; use R7-1D, R7-1L or R7-1R where necessary. Provide a 0.4-inch-thick base with a 0.035-inch wall thickness and 0.4-inch cell size. Prepare the sign base as the sheeting manufacturer recommends.

Sign shall be affixed to using 9-gauge galvanized electric fence wire.

C Construction

Install Temporary No Parking Signs according to the plans. Plan changes must be approved by a City of Milwaukee Traffic Engineer.

Any No Parking signage attached to city street trees shall be of a temporary method (nails or spikes are not allowed).

Please contact Mr. Cameron Potter at (414) 286-3276 with questions.

D Measurement

The department will measure Temporary No Parking Signs by each unit, acceptably completed.

E Payment

The department will pay for measured quantities at the contract unit price under the following bid item:

ITEM NUMBER

DESCRIPTION

UNIT

SPV.0060.02

Temporary No Parking Signs

EACH

Payment is full compensation for providing, installing, maintaining, and removing Temporary No Parking signs.

30. Adjusting Water Boxes, Item SPV.0060.03.

A Description

This special provision describes adjusting, protecting, and maintaining accessibility, for the duration of the paving project, to all City of Milwaukee water service boxes and water valve boxes located within the project limits.

B Materials

All material for the adjustment of these facilities shall meet City of Milwaukee specifications and will be provided by the City of Milwaukee by contacting Andray DeCordova, Milwaukee Water Works, at (414) 708-3209 (or Dave Goldapp, Milwaukee Water Works at (414) 286-6301).

If there is contractor damage, the materials must still be provided by the City of Milwaukee; however, in this case, the contractor will be charged for all materials. Materials furnished by the City of Milwaukee and not used on the project shall be delivered back to DPW Field Headquarters-Infrastructure, Operations, Water Works at 3850 N.35th St.

2455-07-70 23 of 67

C Construction

The contractor, or authorized project representative, shall contact Milwaukee Water Works prior to the start of construction. The city will locate, mark, inspect and repair all water service boxes and water valve boxes within the limits of the project prior to commencement of work on the project.

All water service boxes and water valve boxes within the project limits shall be adjusted to proposed elevations by the contractor using materials meeting city specifications.

Throughout the duration of the project, the contractor must ensure that all water service boxes, and water valve boxes are adequately located and identified by blue paint, and that at all times, all water appurtenances remain accessible for operations by city forces. Exercise caution working adjacent to water facilities to avoid damage and ensure accessibility.

Upon completion of the contract, the city will inspect all water facilities to ensure the water boxes are clean, properly aligned, and accessible. The contractor shall be responsible to make identified repairs and adjustments, and if any repairs or adjustments are made by the city, the cost will be charged to the contractor.

D Measurement

The department will measure Adjusting Water Boxes by each unit, acceptably completed.

E Payment

The department will pay for measured quantities at the contract unit price under the following bid item:

ITEM NUMBER

DESCRIPTION

UNIT

SPV.0060.03

Adjusting Water Boxes

EACH

Payment is full compensation for all excavation, backfilling, disposal of surplus materials, water box adjustments, water box clean-out, and restoration of the work site.

31. Inlet Cover Type MS 55, Item SPV.0060.04.

A Description

This special provision describes furnishing and installing inlet covers Type MS 55. Perform work under these items according to the requirements of standard spec 611 and the details as shown on the plans.

B Materials

Furnish materials under these items according to the requirements of standard spec 611 and the details as shown on the plans.

C Construction

Construct according to the requirements of standard spec 611.3 and the details as shown in the plans.

D Measurement

The department will measure Inlet Cover Type MS 55 by each unit, acceptably completed.

E Payment

The department will pay for measured quantities at the contract unit price under the following bid item:

ITEM NUMBER

DESCRIPTION

UNIT

SPV.0060.04

Inlet Cover Type MS 55

EACH

Payment will be made according to the standard spec 611.5.4 and the details as shown in the plans.

32. Inlet Cover Type MS 57, Item SPV.0060.05.

A Description

This special provision describes furnishing and installing inlet covers type MS 57. Perform work under these items according to the requirements of standard spec 611 and the details as shown on the plans.

2455-07-70 24 of 67

B Materials

Furnish materials under these items according to the requirements of standard spec 611 and the details as shown on the plans.

C Construction

Construct according to the requirements of standard spec 611.3 and the details as shown in the plans.

D Measurement

The department will measure Inlet Cover Type MS 57 by each unit, acceptably completed.

E Payment

The department will pay for measured quantities at the contract unit price under the following bid item:

ITEM NUMBER

DESCRIPTION

UNIT

SPV.0060.05

Inlet Cover Type MS 57

EACH

Payment will be made according to the standard spec 611.5.4 and the details as shown in the plans.

33. Catch Basin Type 44A, Item SPV.0060.06.

A Description

This special provision describes furnishing and installing catch basins Type 44A. Perform work under this item according to the requirements of standard spec 611 and the details as shown on the plans.

B Materials

Furnish materials under these items according to the requirements of standard spec 611 and the details as shown on the plans.

C Construction

Construct according to the requirements of standard spec 611.3 and the details as shown in the plans.

D Measurement

The department will measure Catch Basin Type 44A by each unit, acceptably completed.

E Payment

The department will pay for measured quantities at the contract unit price under the following bid item: ITEM NUMBER DESCRIPTION UNIT SPV.0060.06 Catch Basin Type 44A EACH

Payment will be made according to the standard spec 611.5.2 and the details as shown in the plans.

34. Ground Rods, Item SPV.0060.10.

A Description

This special provision describes furnishing and installing ground rods in pull boxes, where indicated on the plans.

B Materials

Furnish grounding electrode rods that are 5/8" x 8-feet copperclad steel.

C Construction

The ground rod shall be installed within the pull box with the rod per pull box detail. A mechanical connector shall be used to attach the grounding conductor to the ground rod.

D Measurement

The department will measure Ground Rods by each unit, acceptably completed.

2455-07-70 25 of 67

E Payment

The department will pay for measured quantities at the contract unit price under the following bid item:

ITEM NUMBER

DESCRIPTION

UNIT

SPV.0060.10

Ground Rods

EACH

Payment is full compensation for furnishing and installing all materials, including grounding electrodes and connectors.

35. Temporary Street Lighting Secondary Riser, Item SPV.0060.11.

A Description

This special provision describes furnishing and installing conduit, splice pedestals and appurtenances on poles to accommodate cabling, where indicated on the plans.

Removal of risers (and associated pedestals and cabling) shall be incidental to pole removal or aerial cable removal.

B Materials

Conduit shall be schedule 40 nonmetallic (PVC).

Splice Pedestals shall be 4" square x 36" (nom.) painted metal, with tongue-in-grove cover; Emerson UPCBD2 or equal.

Cable shall be as indicated on the plans and according to cable special provisions.

C Construction

Conduit on wood poles: Galvanized straps shall consist of one-hole type for temporary locations and two-hole type for permanent locations.

Conduits on concrete or aluminum poles: Stainless steel banding shall be used.

Cables on wood poles: zinc plated, one-hole rubber insulated cable straps (by KMC stampings, Kable Kontrol or equal).

Cables on concrete or aluminum poles: Heavy-duty, UL listed, outdoor rated cable ties.

Quantity of straps or banding shall be provided as appropriate to secure conduit(s) to poles, not to exceed 4-ft apart.

Splice pedestal shall be bonded to ground wire. Secure pedestal to concrete or aluminum pole with stainless steel strapping or fasten with lag bolts/washers to wood poles.

D Measurement

The department will measure Temporary Street Lighting Secondary Riser by each unit, acceptably completed.

E Payment

The department will pay for measured quantities at the contract unit price under the following bid item:

ITEM NUMBER

DESCRIPTION

UNIT

SPV.0060.11

Temporary Street Lighting Secondary Riser

EACH

Payment is full compensation for furnishing and installing all materials, including conduit, cable, spice pedestals, conduit straps, and fastening hardware.

36. Permanent Street Lighting Secondary Riser, Item SPV.0060.12.

A Description

This special provision describes furnishing and installing conduit, service head and appurtenances on poles to accommodate cabling, where indicated on the plans.

2455-07-70 26 of 67

B Materials

Furnish metallic (aluminum) conduit. Service heads shall be metallic, and appropriate to cable diameter and conduit size.

C Construction

Conduit on wood poles: Galvanized straps shall consist of one-hole type for temporary locations and two-hole type for permanent locations. Conduits on concrete or aluminum poles: Stainless steel banding shall be used. Quantity of straps or banding shall be provided as appropriate to secure conduit(s) to poles, not to exceed 4-feet apart.

D Measurement

The department will measure Permanent Street Lighting Secondary Riser by each unit, acceptably completed.

E Payment

The department will pay for measured quantities at the contract unit price under the following bid item: ITEM NUMBER DESCRIPTION UNIT

SPV.0060.12 Permanent Street Lighting Secondary Riser EACH

Payment is full compensation for furnishing and installing all materials, including conduit, service heads, splice pedestals, conduit straps, and fastening hardware.

37. Temporary Arm and Luminaire, Item SPV.0060.13.

A Description

This special provision describes furnishing and installing mast arm, luminaire, luminaire wiring, fusing, and other incidental items required on a pole as indicated on the plans. All work shall be according to standard spec 651.

B Materials

Luminaires shall be as indicated on the plans. Existing luminaires on existing lighting units shall be relocated where possible, with additional luminaires furnished by the city.

Mast arms shall be 6 feet long with a 2-foot rise suitable for attachment to a wood pole. The mast arms shall be mounted to the wood pole within 1 foot of the top using a through-bolt for attachment at the top and lag screws for attachment at the bottom.

C Construction

Relocate existing luminaires to temporary locations. Additional luminaires shall be picked up from City Street Lighting Yard at 1540 W. Canal Street, Milwaukee, WI 53233. Contact and coordinate with Neal Karweik (Street Lighting Shop Manager), (414) 286-5943 office / (414) 708-4245 cell or Morgan Monnot (Street Lighting Shop Manager), (414) 286-5942 office / (414) 708-4251 cell, prior to the work.

Provide wiring for the luminaire for a minimum length 1 foot longer than the mast arm. The wiring shall consist of 2#12 UF with ground.

D Measurement

The department will measure Temporary Arm and Luminaire by each unit, acceptably completed.

E Payment

The department will pay for measured quantities at the contract unit price under the following bid item:

ITEM NUMBER

DESCRIPTION

UNIT

SPV.0060.13

Temporary Arm and Luminaire

EACH

Payment is full compensation for furnishing and installing a mast arm, luminaire, luminaire wiring/fusing, insulators.

2455-07-70 27 of 67

38. Removing Temporary Arm and Luminaire, Item SPV.0060.14.

A Description

This special provision describes removing mast arms, luminaires, cabling, and appurtenances as shown in the plans; splicing through the circuit as required at the given site; transporting removed mast arms, and luminaires to the city's maintenance yard; pole wiring and remaining materials disposed of according to these specifications and standard spec 204.

B (Vacant)

C Construction

Contact and coordinate with Neal Karweik (Street Lighting Shop Manager), (414) 286-5943 office / (414) 708-4245 cell or Morgan Monnot (Street Lighting Shop Manager), (414) 286-5942 office / (414) 708-4251 cell, prior to the removal of any materials for determination of any materials to be salvaged.

Contractor to deliver salvaged materials to Street Lighting Yard at 1540 W. Canal Street, Milwaukee, WI 53233.

Dispose of remaining materials; recycle materials where possible.

D Measurement

The department will measure Removing Temporary Arm and Luminaire by each unit, acceptably completed.

E Payment

The department will pay for measured quantities at the contract unit price under the following bid item:

ITEM NUMBER

DESCRIPTION

UNIT

SPV.0060.14

Removing Temporary Arm and Luminaire

EACH

Payment is full compensation for removing mast arm, luminaire, luminaire wiring/fusing, and insulators.

39. Installed Salvaged Luminaire and Arm, Item SPV.0060.15.

A Description

This special provision describes installing salvaged luminaire and arm, furnishing and installing pole wiring, fusing, and other incidental items required on a pole as indicated on the plans. All work shall be according to Section 651 of the standard specs.

B (Vacant)

C Construction

Install lighting fixture on the mounting bracket on the pole according to manufacturer standards. Provisions for inserting 2#12UF with ground cable between the fixture and cable connecting point at the transformer base/hand hole shall be included per appliable plan details.

D Measurement

The department will measure Installed Salvaged Luminaire and Arm by each unit, acceptably completed.

E Payment

The department will pay for measured quantities at the contract unit price under the following bid item:

ITEM NUMBER

DESCRIPTION

UNIT

SPV.0060.15

Installed Salvaged Luminaire and Arm

EACH

Payment is full compensation for installing salvaged luminaire and arm; furnishing and installing pole wiring/fusing.

2455-07-70 28 of 67

40. Pull Boxes 13-Inch x 24-Inch x 24-Inch, Item SPV.0060.16.

A Description

This special provision describes furnishing and installing Fiberglass/Polymer Concrete Pull Boxes at the locations shown on the plans according to standard spec 653.

B Materials

Furnish fiberglass/polymer concrete pull box of rectangular composite enclosure with Tier 15 Rating (15,000 lb Design Load) & (22,500 lb Test Load), and nominal 13" wide x 24" long and 24" total depth, flared wall style #CHB132424 as by Highline Products or #B12132424A as by Hubbell Power Systems or approved equal. Cover shall be Tier 15 Rating (15,000 lb Design Load) & (22,500 lb Test Load), bolted cover with logo "Street Lighting" #CHC1324HL1 as by Highline Products or #C12132402A41 as by Hubbell Power Systems, or approved equal and use penta bolts to secure cover. The pull box shall be listed and labeled by (UL) or other Nationally Recognized Testing Laboratory.

C Construction

Conform to standard spec 673.3 and City of Milwaukee standards. The pull boxes shall be installed on 12-inches of crushed stone, set flush with grade and backfilled.

D Measurement

The department will measure Pull Boxes 13-Inch x 24-Inch x 24-Inch as each unit, acceptably completed.

E Payment

The department will pay for measured quantities at the contract unit price under the following bid item:

ITEM NUMBER

DESCRIPTION

UNIT

SPV.0060.16

Pull Boxes 13-Inch x 24-Inch

EACH

Payment is full compensation for furnishing and installing all materials, including pull box, crushed aggregate, for excavation, backfill, for disposing of surplus material.

41. Pull Boxes 17-Inch x 30-Inch x 24-Inch, Item SPV.0060.17.

A Description

This special provision describes furnishing and installing Fiberglass/Polymer Concrete Pull Boxes at the locations shown on the plans according to standard spec 653.

B Materials

Furnish fiberglass/polymer concrete pull box of rectangular composite enclosure with Tier 15 Rating (15,000 lb Design Load) & (22,500 lb Test Load), and nominal 17" wide x 30" long and 24" total depth, flared wall style #CHB173024 as by Highline Products or #B12173024A as by Hubbell Power Systems or approved equal. Cover shall be Tier 15 Rating (15,000 lb Design Load) & (22,500 lb Test Load), bolted cover with logo "Street Lighting" #CHC1730HL1 as by Highline Products or #C12173002A41 as by Hubbell Power Systems, or approved equal and use penta bolts to secure cover. The pull box shall be listed and labeled by (UL) or other Nationally Recognized Testing Laboratory.

C Construction

Conform to standard spec 673.3 and City of Milwaukee standards. The pull boxes shall be installed on 12-inches of crushed stone, set flush with grade and backfilled.

D Measurement

The department will measure Pull Boxes 17-Inch x 30-Inch x 24-Inch as each unit, acceptably completed.

E Payment

The department will pay for measured quantities at the contract unit price under the following bid item:

ITEM NUMBER

DESCRIPTION

UNIT

SPV.0060.17

Pull Boxes 17-Inch x 30-Inch x 24-Inch

EACH

Payment is full compensation for furnishing and installing all materials, including pull box, crushed aggregate, for excavation, backfill, for disposing of surplus material.

2455-07-70 29 of 67

42. Removing Pole Complete, Item SPV.0060.18.

A Description

This special provision describes removing anchor base mounted or direct buried lighting poles, wood poles, mast arms, luminaires, concrete bases, signage, cabling, traffic signal arms, traffic signal heads, secondary riser(s), and appurtenances as shown in the plans; splicing through the circuit as required at the given site; transporting removed poles, mast arms, traffic equipment, luminaires and signage to the city's maintenance yard; pole wiring and remaining materials disposed of according to these specifications and standard spec 204.

B (Vacant)

C Construction

Contact and coordinate with Neal Karweik (Street Lighting Shop Manager), (414) 286-5943 office / (414) 708-4245 cell or Morgan Monnot (Street Lighting Shop Manager), (414) 286-5942 office / (414) 708-4251 cell, prior to the removal of any materials for determination of any materials to be salvaged.

Contractor to deliver salvaged materials to Street Lighting Yard at 1540 W. Canal Street, Milwaukee, WI 53233.

Dispose of remaining materials; recycle materials where possible.

Remove associated underground conductors feeding poles being removed.

D Measurement

The department will measure Removing Pole Complete by each unit, acceptably completed.

E Payment

The department will pay for measured quantities at the contract unit price under the following bid item:

ITEM NUMBER

DESCRIPTION

UNIT

SPV.0060.18

Removing Pole Complete

EACH

Payment is full compensation for removing, storing and protecting, transporting and/or disposing of the pole, arms, pole wiring, traffic equipment, signage and luminaires, splicing and removing the conductors in conduits.

43. Poles Type 26-AL, SPV.0060.19.

A Description

This special provision describes furnishing and installing poles and all miscellaneous hardware required to complete the installation of light poles, according to standard spec 651, as shown on the plans, and as hereinafter provided.

The minimum requirements for a 26-feet direct bury aluminum street lighting pole assembly. All parts not specifically mentioned, which are necessary, or which are regularly furnished in order to provide this pole, shall be furnished, and shall conform in strength, quality of material and workmanship to that usually provided by the engineering practice indicated in this specification.

B Materials

B.1 Pole

The aluminum street lighting pole assembly to be furnished under this specification is to be round and tapered. The pole assembly shall be complete with shaft, pole cap, hardware, and base coating. All screws and fasteners shall be stainless steel or other approved materials.

The direct bury 26-ft aluminum street lighting pole assembly shall be according to this specification and City of Milwaukee (DPW-Infrastructure Services Division) Drawing #B-86-32 dated 10-27-86.

Minor deviations on the rest of the pole assembly that will not affect the strength, appearance, vertical and horizontal stability of the pole will be permitted, but all such deviations shall be approved by the City of Milwaukee Street Lighting Engineering.

2455-07-70 30 of 67

The 26-foot aluminum pole shaft shall be tapered from the top of the pole to the ground line. Horizontal and vertical stability shall be obtained by welding a 4" channel across the bottom of the shaft in line with the cable entrance holes. The channel is to extend 1" past the shaft wall. Dimensions from the pole top to the bracket mounting plate and the ground line to the top of the pole shall be rigidly adhered to.

Cable entrance holes shall be provided on both sides of the pole and shall be 2" diameter (minimum), shall be located 12" below ground line, and shall have grommets installed to prevent damage to the cable. They shall be 90 degrees from the mounting brackets.

The pole cap may be either cast, stamped, spun, etc., and have provisions to affix the cap firmly to the shaft.

The base coating shall be painted, sprayed, or dipped. Both the inside and outside of the shaft shall be coated from the bottom of the shaft to a point 2" ± above the ground line. The base coating shall be a Polyamide Epoxy Pittsburgh Aquapon or equal, applied un-thinned and shall be applied before installing the grommets in the cable entrance holes. The channel welded to the bottom of the shaft must be coated with the same material as above.

B.2. Hand Hole & Grounding

The hand hole shall be 4" x 6" nominal. A $\frac{1}{4}$ "-20 NC taped hole and bolt shall be provided in the shaft opposite the hand hole for grounding purposes. The hand hole cover shall be secured to the pole using $\frac{1}{4}$ "-20 NC by $\frac{3}{4}$ " long 18-8 stainless steel button head Torx T27H tamper proof screws. The hand hole is to be 90 degrees from the arms. The center line of the hand hole shall be 14 inches above the mounting plate.

B.3 Loading and Stability

The 25-ft aluminum pole assembly furnished under this specification shall support a fifty-pound fixture of an EPA of 3 on each arm when equipped with a pair of 6' upsweep arms. The pole design shall meet the latest revision of the AASHTO specifications for this pole as defined in the standard specs for structural supports for highway signs, luminaires, and traffic signals. The manufacturer shall submit engineering calculations for lighting poles to show that maximum stress and deflections do not exceed specified performance requirements under full design loading, as well as other certified reports and data which indicate that the poles meet all load requirements.

Engineering calculations shall be prepared and sealed by an engineer licensed in the State of Wisconsin. The entire horizontal and vertical "wind sail" area of the pole assembly subject to wind load including arm and luminaire shall be designed to withstand the AASHTO standard specs, from above, for wind load requirements for a 90 MPH wind load with gust factor computed per section 3.8.5 and height and exposure factors from table 3-5.

All welding shall be according to the latest applicable A.S.M.E. Standards.

The manufacturer warrants that the pole supplied will be of merchantable quality, will conform to applicable specifications, drawings, designs, samples, or descriptions, will be free from defects in materials and workmanship, and will be fit for the particular purpose intended.

B.4 Plaque

A plaque with the pole number as shown on the plans shall be affixed onto the pole shaft using high intensity reflective 2" silver numerals on black background.

B.5 Riser Cable

Pole is to be wired as shown on the plans. A separate riser cable will be required to be installed inside of pole for each lighting fixture on the pole. The riser cable shall be 35 feet in length and cut from copper 2#12 UF with ground cable. One wire shall be black, the other shall be white, and the ground can be either bare or green. All splicing is to be done inside the metal housing. The ground wires shall be spliced inside the metal housing and grounded to the housing and each fixture. The cable shall conform to NEC Article 340. The riser cable shall be continuous without splices. The electrical system in use utilizes a full system ground. The neutral is not to be grounded at any point.

B.6 Pea Gravel

The pea gravel must consist of particles from natural gravel deposits and shall be composed of clean, hard, tough, durable pebbles free from adherent coatings, soft, flat, or elongated particles, and organic or other deteriorative matter. The following limits apply to deteriorative substances in the pea gravel.

2455-07-70 31 of 67

Chert not over 4% by weight
Coal not over ½% by weight
Clay lump and friable particles not over ½% by weight
Soft fragments not over 1% by weight
Any combination of the above not over 4% by weight
Flat, elongated, or laminated pcs.
(Flat and elongated particles are those having a length more than five times the average thickness)

Grading requirements of the pea gravel are as follows:

Passing 3/8-inch sieve 95% to 100%
Passing No. 4 sieve 25% to 50%
Passing No. 8 sieve 0% to 5%

Each unit will require approximately 0.25 cubic yards of pea gravel.

C Construction

The direct bury pole is to be set as illustrated in the plans. The holes are to be 12 or 14 inches in diameter and to a depth of 5 feet 6 inches. The holes can be bored, hydrovac, or hand dug but all shall be cylindrical. If any part of the hole is within three feet of a buried utility, the holes must be hand dug or hydrovac. No other method of setting poles is acceptable. The poles should be parallel and perpendicular to the horizon once set.

In some cases, the poles are to be installed in areas of concrete walk. Prior to concrete removal, the concrete should be saw cut to allow adequate room for pole and cable installation. Saw cutting for removal should be square or rectangular in shape. The contractor shall be responsible for disposing all debris from excavation and removed from site.

There is to be a minimum 6-inch bed of tamped pea gravel for the pole to set on. Then pea gravel is to be backfill around the pole and be tamped every 12 inches and filled to within 3 inches of finished grade.

In areas where concrete walk was removed, felt paper is to be installed around the base of pole and 3 inches of concrete installed. Concrete shall be the standard 5 bag mix, and the finished surface should match adjacent grades.

Grass areas that were disturbed during construction shall be filled with 3 inches of topsoil and sod to match the adjacent finished grade.

Pole addresses are to be installed on the pole as shown on the plans.

D Measurement

The department will measure Poles Type 26-AL by each unit, acceptably completed.

E Payment

The department will pay for measured quantities at the contract unit price under the following bid item:

ITEM NUMBER

DESCRIPTION

UNIT

SPV.0060.19

Poles Type 26-AL

EACH

Payment is full compensation for the pole, riser cables, pea gravel, and all connections.

44. Poles Type 25-AL-BD, SPV.0060.20.

A Description

This special provision describes furnishing and installing poles and all miscellaneous hardware required to complete the installation of light poles, according to standard spec 657 of the standard specs, as shown on the plans, and as hereinafter provided.

2455-07-70 32 of 67

The minimum requirements for a 25'-0" bolt down aluminum street lighting pole assembly. All parts not specifically mentioned, which are necessary, or which are regularly furnished in order to provide this pole, shall be furnished, and shall conform in strength, quality of material and workmanship to that usually provided by the engineering practice indicated in this specification. All work shall be according to standard spec 651.

The aluminum street lighting pole assembly to be furnished under this specification is to be round and tapered. The pole assembly shall be complete with shaft, pole cap, hardware, and base coating. All screws and fasteners shall be stainless steel or other approved materials.

B Materials

B.1 Pole

The bolt down 25'-0" aluminum street lighting pole assembly shall be according to this specification and City of Milwaukee (DPW-Infrastructure Services Division) Drawing #B-14-13.

Minor deviations on the rest of the pole assembly that will not affect the strength, appearance, vertical and horizontal stability of the pole will be permitted, but all such deviations shall be approved by the City of Milwaukee Street Lighting Engineering.

The 25'-0" aluminum pole shaft shall be tapered from the top of the pole to the mounting plate. Dimensions from the pole top to the bracket mounting plate and from the base plate to the top of the pole, as shown on the drawing, shall be rigidly adhered to.

The base plate shall be cast from either type 319 or 356T6 aluminum. The four elongated mounting holes shall be on 90-degree centers on an 11" bolt circle. The mounting slots shall be sized for 1-inch mounting bolts. The base shall be welded to the shaft so the arms bisect the angle between mounting holes at 45 degrees.

The poles shall be built as a double bracket unit and supplied with one cover plate per pole.

The pole cap is to be cast aluminum and be secured to the pole by three equally spaced ½"-20 hex head stainless steel screws.

B.2. Hand Hole & Grounding

The hand hole shall be 4" x 6" nominal. A $\frac{1}{4}$ "-20 NC taped hole and bolt shall be provided in the shaft opposite the hand hole for grounding purposes. The hand hole cover shall be secured to the pole using $\frac{1}{4}$ "-20 NC by $\frac{3}{4}$ " long 18-8 stainless steel button head Torx T27H tamper proof screws. The hand hole is to be 90 degrees from the arms. The center line of the hand hole shall be 14 inches above the mounting plate.

B.3 Loading and Stability

The 25'-0" assembly furnished under this specification shall support a fifty-pound fixture of an EPA of 3 on each arm when equipped with a pair of 6' upsweep arms. All pole designs shall meet the latest revision of the AASHTO specifications for these poles as defined in their standard specs for structural supports for highway signs, luminaires, and traffic signals. The manufacturer shall submit engineering calculations for lighting poles to show that maximum stress and deflections do not exceed specified performance requirements under full design loading, as well as other certified reports and data which indicate that the poles meet all load requirements, within 30 days of the bid award. Engineering calculations shall be prepared and sealed by an engineer licensed in the State of Wisconsin.

The entire horizontal and vertical "wind sail" area of the pole assembly subject to wind load including arm and luminaire shall be designed to withstand the AASHTO standard specs, from above, for wind load requirements for a 90 MPH wind load with gust factor computed per section 3.8.5 and height and exposure factors from table 3-5.

All welding shall be according to the latest applicable A.S.M.E. Standards.

The manufacturer warrants that the pole supplied will be of merchantable quality, will conform to applicable specifications, drawings, designs, samples, or descriptions, will be free from defects in materials and workmanship, and will be fit for the particular purpose intended.

B.4 Plaque

A plaque with the pole number as shown on the plans shall be affixed onto the pole shaft using high intensity reflective 2" silver numerals on black background.

2455-07-70 33 of 67

B.5 Riser Cable

Pole is to be wired as noted on the plans. A separate riser cable will be required to be installed inside of pole for each lighting fixture on the pole. The riser cable(s) shall be 35 feet in length and cut from copper 2#12 UF with ground cable. One wire shall be black, the other shall be white, and the ground to be green. The cable shall conform to NEC Article 340. The riser cable shall be continuous without splices.

C Construction

The lighting unit shall be assembled and installed per the manufacturer's instructions. The contractor shall install unit on a concrete base with proper arm/luminaire orientation as indicated on the plans.

Install the bolt down pole as specified in the plan and details. After raising the pole, use normal pole shaft raking techniques to ensure the centerline of shaft appears vertical to the horizon.

Grass areas that were disturbed during construction shall be filled with 3 inches of topsoil and sod to match the adjacent finished grade.

Pole addresses are to be installed on the pole as shown on the plans.

D Measurement

The department will measure Poles Type 25-AL-BD by each unit, acceptably completed.

E Payment

The department will pay for measured quantities at the contract unit price under the following bid item:

ITEM NUMBER

DESCRIPTION

UNIT

SPV.0060.20

Poles Type 25-AL-BD

EACH

Payment is full compensation for the pole, riser cable(s), and all connections.

45. Poles Type 30-AL-BD, SPV.0060.21.

A Description

This special provision describes furnishing and installing poles and all miscellaneous hardware required to complete the installation of light poles, according to standard spec 657, as shown on the plans, and as hereinafter provided.

The minimum requirements for a 30'-0" bolt down aluminum street lighting pole assembly. All parts not specifically mentioned, which are necessary, or which are regularly furnished in order to provide this pole, shall be furnished, and shall conform in strength, quality of material and workmanship to that usually provided by the engineering practice indicated in this specification. All work shall be according to standard spec 651.

The aluminum street lighting pole assembly to be furnished under this specification is to be round and tapered. The pole assembly shall be complete with shaft, pole cap, hardware, and base coating. All screws and fasteners shall be stainless steel or other approved materials.

B Materials

B.1 Pole

The bolt down 30'-0" aluminum street lighting pole assembly shall be according to this specification and City of Milwaukee (DPW-Infrastructure Services Division) Drawing #B-14-14.

Minor deviations on the rest of the pole assembly that will not affect the strength, appearance, vertical and horizontal stability of the pole will be permitted, but all such deviations shall be approved by the City of Milwaukee Street Lighting Engineering.

The 30'-0" aluminum pole shaft shall be tapered from the top of the pole to the mounting plate. Dimensions from the pole top to the bracket mounting plate and from the base plate to the top of the pole, as shown on the drawing, shall be rigidly adhered to.

The base plate shall be cast from either type 319 or 356T6 aluminum. The four elongated mounting holes shall be on 90-degree centers on an 11" bolt circle. The mounting slots shall be sized for 1-inch mounting bolts. The base shall be welded to the shaft so the arms bisect the angle between mounting holes at 45 degrees.

2455-07-70 34 of 67

The poles shall be built as a double bracket unit and supplied with one cover plate per pole.

The pole cap is to be cast aluminum and be secured to the pole by three equally spaced 1/4"-20 hex head stainless steel screws.

B.2. Hand Hole & Grounding

The hand hole shall be 4" x 6" nominal. A $\frac{1}{4}$ "-20 NC taped hole and bolt shall be provided in the shaft opposite the hand hole for grounding purposes. The hand hole cover shall be secured to the pole using $\frac{1}{4}$ "-20 NC by $\frac{3}{4}$ " long 18-8 stainless steel button head Torx T27H tamper proof screws. The hand hole is to be 90 degrees from the arms. The center line of the hand hole shall be 14 inches above the mounting plate.

B.3 Loading and Stability

The 30'-0" assembly furnished under this specification shall support a 50-pound fixture of an EPA of 3 on each arm when equipped with a pair of 6' upsweep arms. All pole designs shall meet the latest revision of the AASHTO specifications for these poles as defined in their standard specs for structural supports for highway signs, luminaires, and traffic signals. The manufacturer shall submit engineering calculations for lighting poles to show that maximum stress and deflections do not exceed specified performance requirements under full design loading, as well as other certified reports and data which indicate that the poles meet all load requirements, within 30 days of the bid award. Engineering calculations shall be prepared and sealed by an engineer licensed in the State of Wisconsin.

The entire horizontal and vertical "wind sail" area of the pole assembly subject to wind load including arm and luminaire shall be designed to withstand the AASHTO standard specs, from above, for wind load requirements for a 90 MPH wind load with gust factor computed per section 3.8.5 and height and exposure factors from table 3-5.

All welding shall be according to the latest applicable A.S.M.E. Standards.

The manufacturer warrants that the pole supplied will be of merchantable quality, will conform to applicable specifications, drawings, designs, samples, or descriptions, will be free from defects in materials and workmanship, and will be fit for the particular purpose intended.

B.4 Plaque

A plaque with the pole number as shown on the plans shall be affixed onto the pole shaft using high intensity reflective 2" silver numerals on black background.

B.5 Riser Cable

Pole is to be wired as noted on the plans. A separate riser cable will be required to be installed inside of pole for each lighting fixture on the pole. The riser cable shall be 40 feet in length and cut from copper 2#12 UF with ground cable. One wire shall be black, the other shall be white, and the ground can be either bare or green. All splicing is to be done inside the metal housing. The ground wires shall be spliced inside the metal housing and grounded to the housing and each fixture. The cable shall conform to NEC Article 340. The riser cable shall be continuous without splices. The electrical system in use utilizes a full system ground. The neutral is not to be grounded at any point.

C Construction

The lighting unit shall be assembled and installed per the manufacturer's instructions. The contractor shall install unit on a concrete base with proper arm/luminaire orientation as indicated on the plans.

Install the bolt down pole as specified in the plan and details. After raising the pole, use normal pole shaft raking techniques to ensure the centerline of shaft appears vertical to the horizon.

Grass areas that were disturbed during construction shall be filled with 3 inches of topsoil and sod to match the adjacent finished grade.

Pole addresses are to be installed on the pole as shown on the plans.

D Measurement

The department will measure Poles Type 30-AL-BD by each unit, acceptably completed.

2455-07-70 35 of 67

E Payment

The department will pay for measured quantities at the contract unit price under the following bid item:

ITEM NUMBER

DESCRIPTION

UNIT

SPV.0060.21

Poles Type 30-AL-BD

EACH

Payment is full compensation for pole, riser cable(s), and all connections.

46. 35' Wood Pole, Item SPV.0060.22.

A Description

This special provision describes furnishing and installing wood poles, down guys, insulators, and other incidental items required and as shown on the plans. All work shall be according to Section 651 of the standard specs.

B Materials

Wood poles shall be Class V or larger with a 35' minimum overall length. The poles shall be northern pine according to ANSI standards 05.1 (specifications and dimensions of wood poles). Pressure treatment shall be 5% pentachlorophenol with a minimum of 8 pounds per cubic foot net retention of the oil-borne preservative.

Down guys shall be galvanized and meet the following requirements:

- 1. Three-eighths (3/8) inch nominal diameter 7-strand, zinc coated steel wire conforming to ASTM A475, 11,500 pounds minimum breaking strength, utilities grade or better.
- 2. A twin eye 5/8-inch nominal diameter anchor rod with a minimum breaking strength of 11,500 pounds.
- 3. An expanding or plate type anchor with an expanded area of 125 square inches or greater. A screw type anchor may be used provided the anchor is 10 inches in diameter, has 78 square inches of area and a rod diameter 1-1/4 inch by 66 inches or larger and galvanized.
- 4. A 7-foot PVC or plastic guy guard.
- Guy wire clamps shall be 3-bolt and have a minimum breaking strength of 11,500 pounds. A
 galvanized service sleeve shall be used to hold down the loose guy ends beyond the guy
 clamp.
- 6. The dead ends shall be made of the same material as the guy wire.
- 7. A guy strain insulator ANSI Class 54-2 tensile strength 12,000 pounds maximum cable diameter of ½ inch.

C Construction

The depth of the pole in the ground shall not be less than 5 feet or as directed by the engineer.

All poles shall be raked 1-foot and down guyed before any span wire or cables are attached as appropriate.

Individual down guys shall be installed in the opposite direction of the strain of the span wires.

Angle thimble-eyes and/or angle-eye bolt shall be used to attach the down guy to the pole.

D Measurement

The department will measure 35' Wood Pole by each unit, acceptably completed.

E Payment

The department will pay for measured quantities at the contract unit price under the following bid item:

ITEM NUMBERDESCRIPTIONUNITSPV.0060.2235' Wood PoleEACH

Payment is full compensation for furnishing and installing a wood pole, insulators, down guy, for all excavation and backfill.

2455-07-70 36 of 67

47. Luminaire Arms Single Member 6-FT, Item SPV.0060.23.

A Description

This special provision describes furnishing and installation of the following material as shown in plans and according to the following. All work shall be according to standard spec 651.

B Materials

City of Milwaukee per city special and drawing C-87-76. Bracket arm material is Aluminum Alloy, with a satin finish.

- Bracket arm is 2" schedule 80 (2.375" O.D. x .218" wall) Aluminum pipe arm (6061-T6 Alloy).
- Bracket arm has a 7'-3" radius bend, with a 9-inch straight piece at the end of the arm for mounting the luminaire.
- Mounting plate is ½" thick Aluminum (6061-T6 Alloy).
- ¾" I.D. rubber grommet inserted in 1 1/16" Diameter hole located 8 inches from mounting plate.
- 1-inch I.D. rubber grommet for use in pole shaft.

C Construction

The bracket shall be attached to the pole with two (2) $\frac{1}{2}$ " x 13 NC x 1 $\frac{1}{2}$ " long stainless-steel hex bolts, two 1 $\frac{1}{4}$ " O.D. stainless steel flat washers and two (2) $\frac{1}{2}$ " stainless steel lock washers. Anti-seize needs to be applied to the threads of the bolts before assembly.

D Measurement

The department will measure Luminaire Arms Single Member 6-FT by each unit, acceptably completed.

E Payment

The department will pay for the labor to install the measured quantities at the contract unit price under the following bid item:

ITEM NUMBER DESCRIPTION UNIT SPV.0060.23 Luminaire Arms Single Member 6-FT EACH

Payment is full compensation for the bracket arm with all needed connections.

48. Temporary Lighting Unit Single, Item SPV.0060.24; Temporary Lighting Unit Twin, SPV.0060.25.

A Description

This special provision describes furnishing and installing wood pole, mast arm, luminaire, luminaire wiring, fusing, down guys, insulators and other incidental items required. All work shall be according to standard spec 651.

B Materials

Wood poles shall be Class V or larger with a 35' minimum overall length. The poles shall be northern pine according to ANSI standards 05.1 (specifications and dimensions of wood poles). Pressure treatment shall be 5% pentachlorophenol with a minimum of 8 pounds per cubic foot net retention of the oil-borne preservative.

Down guys shall be installed on poles that are at the end of an aerial cable run or where aerial cable tension would cause the pole to lean. The down guys shall be galvanized and meet the requirements as specified under Wood Poles.

Luminaires shall be as indicated on the plans. Existing luminaires on existing lighting units shall be relocated where possible, with additional luminaires furnished by the city.

Mast arms shall be 6 feet long with a 2 foot rise suitable for attachment to a wood pole. The mast arms shall be mounted to the wood pole within 1 foot of the top using a through-bolt for attachment at the top and lag screws for attachment at the bottom.

2455-07-70 37 of 67

C Construction

The depth of the pole in the ground shall not be less than 5 feet or as directed by the engineer.

Install poles according to the specification for Wood Poles.

Relocate existing luminaires to temporary lighting units. Additional luminaires shall be picked up from City Street Lighting Yard at 1540 W. Canal Street, Milwaukee, WI 53233. Contact and coordinate with Neal Karweik (Street Lighting Shop Manager), (414) 286-5943 office / (414) 708-4245 cell or Morgan Monnot (Street Lighting Shop Manager), (414) 286-5942 office / (414) 708-4251 cell, prior to the work.

Provide wiring for the luminaire for a minimum length 1 foot longer than the mast arm. The wiring shall consist of 2#12 UF with ground.

D Measurement

The department will measure Temporary Lighting Units by each unit, acceptably completed.

E Payment

The department will pay for measured quantities at the contract unit price under the following bid item:

| ITEM NUMBER | DESCRIPTION | UNIT |
|-------------|--------------------------------|------|
| SPV.0060.24 | Temporary Lighting Unit Single | EACH |
| SPV.0060.25 | Temporary Lighting Unit Twin | EACH |

Payment is full compensation for furnishing and installing a wood pole, mast arm, luminaire, luminaire wiring/fusing, insulators, down guy, for all excavation and backfill.

49. Luminaire Architectural LED2, SPV.0060.26; Luminaire Architectural LED3, SPV.0060.27.

A Description

This special provision describes furnishing and installing street lighting fixture according to current City of Milwaukee Electrical methods as shown in Typical Installation section and National Electrical Code standards. All work shall be according to standard spec 651.

B Materials

Luminaire Utility conforms with street lighting details and plans.

TECHNICAL SPECIFICATIONS:

All features below shall be incorporated into the equipment and all items shall be furnished and installed into a complete unit ready for operation.

The LED luminaires purchased under this contract will be of Architectural style, Signify RoadStar series with the below order numbers, or approved equal. The luminaires shall be designed so it can efficiently produce uniform illumination according to I.E.S. Type II, III or V light distribution according to the lighting plan.

2LED3 GPLM-64L530WW-G2-R3W-UNV-GY-DMG-RCD7-SP2-PH9-GY3

3LED3 GPLM-64L700WW-G2-R3W-UNV-GY-DMG-RCD7-SP2-PH9-GY3

- A. <u>TYPE:</u> Only luminaries that are readily available and of normal production item will be considered. Luminaire with customization to meet the specification will not be considered. The luminaries shall conform in overall specification as shown on Table A.
- B. HOUSING: The housing and door shall be rugged, high quality, cast aluminum for maximum strength, durability, and lasting beauty. All castings shall be free from pits, blowholes, or other irregularities. All edges are to be free from burrs.
 - 1. Level: The housing shall have an integral leveling pad or other suitable means for quick, easy, and proper positioning of the luminaire.
 - 2. Door: The door shall be hinged and easily opened downward for routine maintenance. All component parts shall be easily accessible with the lower housing opened. Tool-less entry is required.

2455-07-70 38 of 67

- 3. Hinges: Hinges shall be constructed and designed to accurately position the door and assure a positive locking with the housing. The hinges shall be provided with a safety catch to prevent the accidental disengagement of the door during servicing.
- 4. Finish: The entire housing shall be polyester powder-coated for durability and corrosion resistance (4 mils/100 microns) with a ±1 mils/24 microns of tolerance. The surface treatment shall yield >3000 hours of salt spray resistant finish per ASTM B117 standard. The housing shall have: 1) discoloration resistant finish according to ASTM D2244 standard, 2) luster retention that meets ASTM D523 standard, 3) humidity proof that meets ASTM D2247 standard.

The surface treatment shall yield >3000 hours of salt spray resistant finish that meets testing performed per ASTM B117 standard.

- 5. Color: The luminaire shall be grey in color.
- 6. Label: There shall be a NEMA label as shown on Table A (clearly visible at 30 feet height) furnished separately with the luminaire. In addition, the luminaire model number and manufacturing date shall be indicated inside the housing.

For example: 1LED2 (for 70W LED fixture with Type II light distribution)

1LED5 (for 70W LED fixture with Type V light distribution)

2LED2 (for 105W LED fixture with Type II light distribution)

2LED3 (for 105W LED fixture with Type III light distribution)

3LED3 (for 141W LED fixture with Type III light distribution)

TABLE A

| | Luminaire 70W (Type II medium or Type V light distribution) | Luminaire 105 W (Type II medium or Type III wide light distribution) | Luminaire 141W (Type II medium or Type III wide light distribution) |
|----------------------------|-------------------------------------------------------------------|----------------------------------------------------------------------------|------------------------------------------------------------------------------|
| Maximum input power (Watt) | 71 | 107 | 141 |
| LED current (mA) | 700 | 530 | 700 |
| Number of LEDs | 32 | 64 | 64 |
| NEMA Label | 1LED (for Type II med) 1LED5 (for Type V) | 2LED2 (for Type II med) 2LED3 (for Type III wide) | 3LED2(for Type II med) 3LED3 (for Type III wide) 3LED5 (for Type V) |
| Dimension | 13.25" (W) * 4.75" (H) *28.50"(D) | 13.75" (W) * 5" (H) * 43.375" (D) | 13.75" (W) * 5" (H) * 43.375" (D) |
| EPA | ≤ 0.65 | ≤0.95 | ≤ 0.95 |
| Weight | ≤ 17 lbs | ≤27 lbs | ≤27 lbs |
| Power Factor | 95% | 95% | 95% |
| BUG Rating | B2U0G1(1LED2) B3-U0-G2(1LED5) | B3-U0-G2(2LED2) B2-U0-G2(2LED3) | B3-U0-G2(3LED2) B2-U0-G2(3LED3) B4-U0-G2(3LED5) |
| Efficacy (lumen/Watt) | 99 | 119(2LED2) 117(2LED3) | 111(3LED2) 109(3LED3) 114(3LED5) |
| Min. Delivered Lumens | 7,050 | 11,600 | 14,500 |

2455-07-70 39 of 67

C. LED/OPTICAL ASSEMBLY:

There shall be a minimum 40 LED on the optical assembly system. The refractor shall be UV stabilized optical grade polymer refractor lenses for optimal lighting distribution and superior lighting uniformity over time. The system is to be NEMA IP66 rated for dust and water resistant. The luminaries shall meet LM-63, LM-79, and TM-15 (IESNA) standard for photometric performance.

The fixture shall be ordered with Type V, Type II, or Type III wide light distribution according to the lighting plans.

The L_{70} for the luminaries, per IESNA TM-21, must be \geq 60,000 hours. There shall be a manufacturing date code inside the housing.

The color temperature is to be 3,000K CCT.

THERMAL MANAGEMENT

The fixture shall be designed and built with passive cooling mechanism (no cooling device with moving parts) by natural vertical convection air flow. The fixture shall be designed and built with openings to enable natural cleaning and removal of dirt and debris, and resistant to animal trapped or building nest on the luminaire. The luminaire shall be rated for operation in ambient temperature of -40°F to 104 °F.

D. DRIVER

The luminaire shall be equipped with a 0-10V dimmable driver.

E. POWER SUPPLY

The electronic driver must have an expected lifespan of ≥60,000 hours at 25°C ambient. The supplied driver shall be auto adjusting type with universal voltage input from 120 Volts to 277 Volts @ 60Hz.

F. SURGE PROTECTION

A surge protector which provides a minimum of 20kV/20kA protection as per IEEE/ANSI C62.41 Category C and ANSI C136.2-2015 is to be included.

G. TERMINAL BLOCK

A heavy-duty terminal block shall be provided which will accept wire sizes up to #6 A.W.G. The terminal block shall be compatible with either aluminum or copper wire.

H. MOUNTING:

Mast arm mount is adjustable for arms from 1-1/4" to 2" (1-5/8" to 2-3/8" O.D.) diameter with option to mount the fixture at ±5° in 2.5° step. Provide a 2-bolt clamping mechanism with 3G vibration rating per ANSI C136.31. A built-in bird guard shall be standard with the fixture.

I. HARDWARE:

All nuts, bolts, latches, etc. furnished with the luminaire shall be fabricated from stainless steel or non-ferrous materials.

J. CONTROL:

The luminaire is to be equipped with 7-pin receptacle and shorting cap.

2455-07-70 40 of 67

K. SMART INVENTORY AND MAINTENANCE DESIGN:

Each luminaire should be uniquely identifiable by having a QR Code on each luminaire for app scanning to access the luminaire specification and configuration, in addition to the geographical location at point of installation. The app should be free of charge to purchaser for the lifetime of the luminaire.

L. WARRANTY:

The contractor and/or the manufacturer warrants that goods sold hereunder will be merchantable quality, will conform to applicable specifications, drawings designs, samples, or descriptions, will be free from defects in material and workmanship, and will be fit for the particular purpose intended by City of Milwaukee.

- i. This warranty will remain in effect for 10 years from date of acceptance.
- ii. Under this provision, the contractor and/or manufacturer agrees to repair or replace within a reasonable time, any part, feature, or product found to be defective during the warranty period at no cost to the city.

C Construction

Install lighting fixture on the mounting bracket on the pole according to manufacturer standards. Provisions for inserting 2#12UF with ground cable between the fixture and cable connecting point at the transformer base/hand hole shall be included per appliable plan details.

Contractor is responsible to scan the QR code of each fixture with the Signify app at point of installation. Details will be provided by Street Lighting field office.

D Measurement

The department will measure Luminaire Architectural by each unit, acceptably completed.

E Payment

The department will pay for measured quantities at the contract unit price under the following bid items:

ITEM NUMBERDESCRIPTIONUNITSPV.0060.26Luminaire Architectural LED2EACHSPV.0060.27Luminaire Architectural LED3EACH

Payment is full compensation for luminaire.

50. Fiber Optic Patch Cords, Item SPV.0060.28.

A Description

This special provision describes furnishing and installing patch cords.

B Materials

Furnish single mode LC-ST duplex fiber cable with segmented boot.

C Construction

Install patch cords following standard spec 678.

D Measurement

The department will measure Fiber Optic Patch Cords by each unit, acceptably completed.

E Payment

The department will pay for measured quantities at the contract unit price under the following bid item:

ITEM NUMBER

DESCRIPTION

UNIT

SPV.0060.28

Fiber Optic Patch Cords

EACH

Payment is full compensation for furnishing and installing fiber optic patch cords.

2455-07-70 41 of 67

51. Ethernet Switch, Item SPV.0060.29.

A Description

This special provision describes furnishing and installing an Ethernet switch according to the following standards.

B Materials

Furnish an Ethernet Switch with a compatible power supply.

Environmental: This equipment shall meet the NEMA environmental, power and surge ratings as set forth in NEMA TS2 specifications.

Mounting: This equipment must be DIN Rail mountable.

Interfaces: This equipment must support a minimum of 12 Ethernet interfaces, with a minimum of three being shared or dedicated SFP interfaces for pluggable optical connections and support for PoE+ on four or more interfaces.

Management: This equipment must be a managed switch with the ability to support 802.1Q VLAN Tagging, 802.1D Spanning Tree Protocol, and 802.1p Quality of Service. Multicast, broadcast, and flooding storm control should be features.

LEDs: This equipment must have a power input status LED, a ring status LED, and LEDs showing the port link and speed status per port.

Memory: This equipment must have a minimum of 128MB of DRAM, and a minimum of 16MB of flash memory.

C Construction

Install Ethernet switch into field cabinet. Connect switch to the devices as directed by the engineer. Contact Scott Reinbacher at (414) 286-3232 for more information.

D Measurement

The department will measure Ethernet Switch by each unit, acceptably completed.

E Payment

The department will pay for measured quantities at the contract unit price under the following bid item:

ITEM NUMBER

DESCRIPTION

UNIT

SPV.0060.29

Ethernet Switch

EACH

Payment is full compensation for furnishing and installing Ethernet switch and making necessary connections.

52. Fiber Optic Patch Panels, Item SPV.0060.30.

A Description

This special provision describes furnishing and installing a fiber optic patch panel according to the following standards.

B Materials

Furnish a fiber optic patch panel with cable lengths as specified in the plans. The patch panel shall have 6 steps, 12 count single-mode OS2 fiber, ST connectors, and a pigtail end. The cable shall be for indoor or outdoor use and shall be riser cable. The body of the patch panel shall be black in color. No pull kit should be pre-installed.

C Construction

Have a certified fiber optic technician perform work for fiber optic terminations, splicing and testing. Have a certified fiber optic technician supervise all fiber optic cable installation. Test the panel and demonstrate that all equipment is operational to the inspector. Ensure termination does not exceed attenuation limits specified in standard spec 678.3.4.

D Measurement

The department will measure Fiber Optic Patch Panels by each unit, acceptably completed.

2455-07-70 42 of 67

E Payment

The department will pay for measured quantities at the contract unit price under the following bid item:

ITEM NUMBER

DESCRIPTION

UNIT

SPV.0060.30

Fiber Optic Patch Panels

EACH

Payment is full compensation for furnishing and installing fiber optic patch panel and for testing the equipment.

53. Electrical Service Pedestal, Locust at MLK, Item SPV.0060.31; Electrical Service Pedestal, Locust at Holton, Item SPV.0060.32.

A Description

This special provision describes installing meter breaker pedestal.

B Materials

Furnish 120/240V meter breaker pedestal conforming to state standard spec 656.2.3, except do not supply service.

C Construction

Install service pedestal at location shown in plans. Install grounding electrodes as required by local utility and install appropriate grounding conductors. Contact Mr. Rudy Gutierrez, Electrical Services Manager (414) 286-5941 office, (414) 708-5148 mobile, when pedestal will be ready for service with two working days notice.

D Measurement

The department will measure Electrical Service Pedestal by each unit, acceptably completed.

E Payment

The department will pay for measured quantities at the contract unit price under the following bid item:

ITEM NUMBER

DESCRIPTION

UNIT

SPV.0060.31

Electrical Service Pedestal, Locust at MLK

EACH

SPV.0060.32

Electrical Service Pedestal, Locust at Holton

EACH

Payment is full compensation for furnishing and installing meter breaker pedestal.

54. EVP 1 Direction Detector, Item SPV.0060.33.

A Description

This special provision describes furnishing and installing an Emergency Vehicle Preemption (EVP) 1 Channel 1 Direction Infrared Detector.

B Materials

Furnish a 1 Channel 1 Direction Infrared Detector.

C Construction

Install detector as shown in the plans and according to manufacturer's recommendations.

D Measurement

The department will measure EVP 1 Direction Detector by each unit, acceptably completed.

E Payment

The department will pay for measured quantities at the contract unit price under the following bid item:

ITEM NUMBER

DESCRIPTION

UNIT

SPV.0060.33

EVP 1 Direction Detector

EACH

Payment is full compensation for furnishing and installing the EVP detector.

2455-07-70 43 of 67

55. EVP Phase Selector Card 4 Channel, Item SPV.0060.34.

A Description

This special provision describes furnishing and installing an Emergency Vehicle Preemption (EVP) Phase Selector Card 4 Channel.

B Materials

Furnish a 4-channel phase selector card. The selector card shall be capable of functioning with a GPS radio unit as well as infrared system detectors simultaneously.

C Construction

Install phase selector card into the appropriate slot in the controller cabinet and make all necessary wiring connections to EVP detectors.

D Measurement

The department will measure EVP Phase Selector Card 4 Channel by each unit, acceptably completed.

E Payment

The department will pay for measured quantities at the contract unit price under the following bid item:

ITEM NUMBER

DESCRIPTION

UNIT

SPV.0060.34

EVP Phase Selector Card 4 Channel

EACH

Payment is full compensation for furnishing and installing the phase selector card and making necessary connections.

56. EVP Confirmation Light, Item SPV.0060.35.

A Description

This special provision describes furnishing and installing an Emergency Vehicle Preemption (EVP) Confirmation Light Assembly.

B Materials

Furnish a typical confirmation light assembly and LED flood light.

C Construction

Install confirmation lights as described in the plans.

D Measurement

The department will measure EVP Confirmation Light by each unit, acceptably completed.

E Payment

The department will pay for measured quantities at the contract unit price under the following bid item:

ITEM NUMBER

DESCRIPTION

UNIT

SPV.0060.35

EVP Confirmation Light

EACH

Payment is full compensation for furnishing and installing the EVP confirmation light assembly.

57. Remove Pole and Wire, Item SPV.0060.36.

A Description

This special provision describes removing pole and filling hole. Remove all traffic signal wires from cabinet to pole.

B Materials

Furnish sufficient soil to fill the hole left by pole.

C Construction

Remove pole and fill hole to match surroundings. Properly dispose of removed wire.

2455-07-70 44 of 67

D Measurement

The department will measure Remove Pole and Wire by each unit, acceptably completed.

E Payment

The department will pay for measured quantities at the contract unit price under the following bid item:

ITEM NUMBER

DESCRIPTION

UNIT

SPV.0060.36

Remove Pole and Wire

EACH

Payment is full compensation for removing and disposing of pole, filling hole with soil.

58. Remove Traffic Signal Face, Item SPV.0060.37.

A Description

This special provision describes removing traffic signal face according to current City of Milwaukee standards.

B (Vacant)

C Construction

Remove signal equipment according to current City of Milwaukee Standards.

Deliver removed traffic signal faces to City of Milwaukee Electrical Services headquarters located at 1540 West Canal Street Milwaukee, WI 53233.

D Measurement

The department will measure Remove Traffic Signal Face by each unit, acceptably completed.

E Payment

The department will pay for measured quantities at the contract unit price under the following bid item: ITEM NUMBER DESCRIPTION UNIT SPV.0060.37 Remove Traffic Signal Face EACH

Payment is full compensation for removing traffic signal face.

59. Adjusting CUC Manhole Cover, Item SPV.0060.38.

A Description

This special provision describes adjusting the existing chimney of the block, precast, or brick round manholes; furnishing, installing and removing protection of the cables in the manhole during adjustment operations. Perform work according to the standard specs, the provisions of the article Adjusting Manhole Covers, as shown on the plans, and as hereinafter specified.

B Materials

Furnish and install materials that conform to the requirements of standard spec 519. Salvage and reinstall existing covers on the manholes. The city will supply covers designated for replacement. Contractor shall contact Karen Rogney at (414) 286-3242 to obtain the "Castings Requisitions Form" required to obtain the covers. Contractor shall contact Ricardo Lopez, Inventory Clerk at (414) 286-6123 prior to obtaining the frames and lids from the DPW Field Headquarters at 3850 N. 35th Street. Contractor must have the "Castings Requisitions Form" in hand in order to obtain the castings.

C Construction

Report any pre-existing problems to Mr. Curt Campagna, CUC Manhole Maintenance Manager at (414) 286-5967 three working days in advance of any construction on manholes.

Before removing the pavement around the manhole, the contractor shall place a ¾-inch plywood cover or equal over existing active street lighting, traffic control, communications, or private vendor electrical cables. This cover shall be properly supported to/at the manhole floor.

2455-07-70 45 of 67

Break out and remove pavement around manhole. Remove existing covers and store and secure them properly. Any damaged, lost, or stolen covers shall be the responsibility of the contractor and shall be replaced at contractor's expense.

Remove existing chimney to surface of concrete roof slab. If manhole does not have an existing concrete roof slab, remove sufficient chimney as to provide adequate corbel to fit new cast iron frame and cover.

Adjust manhole cover to proposed grade using bricks or concrete rings as necessary. Completely underpin entire flange area of manhole frame with mortar, bricks and/or concrete rings. Remove wedges/shims. Fill voids with grout. Do not back plaster inside walls.

After completion of paving, remove the temporary $\frac{3}{4}$ -inch plywood cover or equal which is over the existing electrical cables in the manhole as mentioned above.

Notify Mr. Campagna three working days in advance of completion of each manhole adjustment, for inspection and acceptance of work performed. The contractor will receive no payment until the above work is approved by City Underground Conduits.

D Measurement

The department will measure Adjusting CUC Manhole Cover by each unit, acceptably completed.

E Payment

The department will pay for measured quantities at the contract unit price under the following bid item:

ITEM NUMBERDESCRIPTIONUNITSPV.0060.38Adjusting CUC Manhole CoverEACH

Payment is full compensation for furnishing all required materials, exclusive of frames, grates, or lids available and designated for adjusting; for removing, reinstalling, and adjusting the covers; Covers to be adjusted and which are rendered unfit for use by the contractor through the contractor's operations will be replaced by the contractor in kind at the contractor's own cost and expense.

60. 4' Diameter Manhole Type CUC, Item SPV.0060.39.

A Description

This special provision describes installing a 4'-0" round precast concrete manhole for the City of Milwaukee Underground Conduit Section at locations shown in the plans, according to standard spec 301, 611, and 501, and as hereinafter provided.

B Materials

Furnish and install a 4' diameter precast concrete manhole. Concrete and steel reinforcement shall conform to ASTM specification: C478 (latest edition), except that the single cage of circumferential reinforcement in all vertical walls shall consist of lines of #6 steel wire spaced 3" horizontally and lines of #10 steel wire spaced 8" vertically both located in the center of the wall.

Cast two lifting inserts for 1-1/2" diameter lifting eyes in the wall of the base and all other riser sections except the top cap section.

Cast up to four 7/8" diameter galvanized steel 1-11/16" pulling-in eyes in the wall of the base section directly across from each duct entrance.

Cast four 5/8" diameter plastic threaded cable rack bolt inserts in the wall of the riser section.

Supply and lay a continuous circumferential Butyl Rubber gasket on the wall joint of the base and riser section when manhole is being assembled at job site.

The number of pulling-in eyes and/or cable rack bolt inserts may vary. Additionally, the size, location, shape, and number of duct entrances and/or knock-out area may vary. Unit price of manhole shall not vary for number of openings, pulling-in eyes and/or rack bolt inserts.

The city will supply a frame and lid for the manhole. Contractor shall contact Mr. Ricardo Lopez, Inventory Clerk at (414) 286-6123 prior to obtaining the frame and lid from the DPW Headquarters at 3850 N. 35th St. Contractor must have the "Casting Requisition Form" which shall be supplied by the city.

To obtain the "Casting Requisition Form" and/or any questions on materials, contact Ms. Karen Rogney at (414) 286-3243.

2455-07-70 46 of 67

C Construction

4' Diameter Manholes Type CUC shall be installed according to standard spec 611.3.

Install the top of the roof deck at a standard depth of 18" below finished grade where possible. A minimum depth of 12" from finished grade to the top of the roof deck must be maintained.

Install manhole cover to proposed grade using concrete rings and/or bricks. Completely underpin entire flange area of manhole frame with mortar, bricks and/or concrete rings. Remove wedges/shims. Fill voids with grout. Do not back plaster inside walls.

D Measurement

The department will measure 4' Diameter Manhole Type CUC by each unit, acceptably completed.

E Payment

The department will pay for measured quantities at the contract unit price under the following bid item:

ITEM NUMBER

DESCRIPTION

UNIT

SPV.0060.39

4' Diameter Manhole Type CUC

EACH

Payment is full compensation for all excavation work and disposal of material; for adjusting manhole frame to final grade, for furnishing and installing all materials, including precast manhole, conduit, conduit fittings, end bells, bricks, and coarse aggregate, bedding, concrete forms, concrete placement, appurtenances, and backfilling.

61. 4' Diameter Doghouse Manhole Type CUC, Installed over Conduit, Item SPV.0060.40.

A Description

This special provision describes installing a 4'-0" diameter precast concrete "doghouse" manhole for the City of Milwaukee Underground Conduit Section at locations shown in the plans, according to standard spec 301, 611, and 501, and as hereinafter provided. This work includes providing and placing PVC pipe and associated fittings, cement encasement, and other appurtenances to extend existing conduit as required to provide a complete and fully functional communications manhole unit.

B Materials

B.1 Manhole

Furnish and install a 4' diameter precast concrete doghouse manhole. Concrete and steel reinforcement shall conform to ASTM specification: C478 (latest edition), except that the single cage of circumferential reinforcement in all vertical walls shall consist of lines of #6 steel wire spaced 3" horizontally and lines of #10 steel wire spaced 8" vertically both located in the center of the wall, and #6 hoop rebar centered in the wall 3" above the window knock-outs.

Two lifting inserts for 1-1/2" diameter lifting eyes shall be cast in the wall of the base and all other riser sections except the top cap section.

Up to four 7/8" diameter galvanized steel 1-11/16" pulling-in eyes shall be cast in the wall of the base section directly across from each duct entrance.

Four 5/8" diameter plastic threaded cable rack bolt inserts shall be cast in the wall of the riser section.

A continuous circumferential Butyl Rubber gasket shall be supplied, to be laid on the wall joint of the base and riser section when manhole is being assembled at job site.

The number of pulling-in eyes and/or cable rack bolt inserts may vary. Additionally, the size, location, shape, and number of duct entrances and/or knock-out area may vary. Unit price of manhole shall not vary for number of openings, pulling-in eyes and/or rack bolt inserts.

Field verify window depth and locations prior to ordering manhole.

The city will supply a frame and lid for the manhole. Contractor shall contact Mr. Ricardo Lopez, Inventory Clerk at (414) 286-6123 prior to obtaining the frame and lid from the DPW Headquarters at 3850 N. 35th St. Contractor must have the "Casting Requisition Form" which shall be supplied by the city.

2455-07-70 47 of 67

B.2 Conduit

Furnish and install DB_60 polyvinyl chloride (PVC) conduit. Conduit will be accepted on the basis of a Manufacturer's Certificate of Compliance and WisDOT field inspection upon delivery to a project.

Manufacturers of PVC Conduit DB-60 shall request evaluation and approval of their products by filing with the department's Research Supervisor, Bureau of Highway Construction, a certificate setting forth the name or brand of pipe to be furnished, the specified type, category, grade, and PVC plastic cell classifications. The certificate shall have attached a certified test report from an approved independent testing laboratory showing specific results of tests performed on each diameter conduit to be furnished conforming to all requirements of these specifications. The conduit tested shall be randomly selected for test by the independent testing laboratory as being representative of that manufacturer's conduit. The manufacturer of the conduit shall also submit with the certification, a guarantee that all conduit furnished be of the same quality and composition and conform to the specification requirements as tested by the independent laboratory, as long as the manufacturer continues to furnish materials for WisDOT projects.

PVC conduit and fittings shall conform to the requirements of standard specs for Smooth-Wall Poly (Vinyl Chloride) (PVC) Conduit and Fittings for Underground Installation, ASTM Designation: F512 (latest edition).

B.3 Concrete

The type of concrete mix to be used to encase the ducts will be:

| Type I Cement | 280 | lbs |
|------------------------------------|-----|-------|
| Fly Ash | 100 | lbs |
| Sharp Torpedo Sand | 310 | 0 lbs |
| Water | 35 | gals |
| Chryso Air 260 or approved equal | 2.0 | ozs |
| Chryso Plast 209 or approved equal | 7.0 | ozs |
| Air | 5% | |

Mix the materials to provide an approximate 3-inch slump.

B.4 Slurry Backfill

Aggregate slurry backfill consists of No. 1 concrete aggregate Class 'C' concrete mix with the cement deleted.

Fly Ash (Class C) 75 lbs.

Concrete Sand (Damp) 1830 lbs.

No. 1 Concrete Aggregate 1830 lbs.

Mix with water to inundate the aggregate sufficiently to provide an approximate 3-inch slump. Deposit the mix directly from a concrete transit mix truck.

For any questions on materials, contact Ms. Karen Rogney at (414) 286-3243.

C Construction

C.1 Conduit Alterations

Excavate to expose existing conduit. Break back by hand sections of cement encased conduit to facilitate excavation for the new proposed structure. Hand chip concrete away for the existing pipes. Carefully remove pipes from around the cables. Hand chip enough concrete away from the pipes to allow for the coupling of split ducts on to the ends of the pipes. Protect exposed pipe ends and existing cables from damage.

C.2 Manhole

Manhole Type CUC Doghouse shall be installed according to standard spec 611.3. The bottom section of the manhole shall be installed while avoiding damage to the live active cables. The excavation may need to be widened to slide the bottom under the existing cables. After the bottom section of the manhole has been set, the existing cables need to be placed within the window openings, splice cases and/or coils placed back into the manhole.

2455-07-70 48 of 67

Exercise extreme care in the handling of working cables within the excavation. When cables need to be moved, particularly lead sheathed cables, move cables slowly and gradually. Avoid sharp kinks that may damage the inner core of the cables and the sheath.

Complete the doghouse manhole installation without any damage or service disruption to the existing cables.

Install 4' Diameter Doghouse Manholes Type CUC Installed over Conduit according to standard spec 611.3.

Install the top of the roof deck at a standard depth of 18" below finished grade where possible. A minimum depth of 12" from finished grade to the top of the roof deck must be maintained.

Install manhole cover to proposed grade using concrete rings and/or bricks. Completely underpin entire flange area of manhole frame with mortar, bricks and/or concrete rings. Remove wedges/shims. Fill voids with grout. Do not back plaster inside walls.

C.3 Placing Duct

All ducts shall be inspected before placing to see that the bores are clean and free from mud, sand, etc. Only ducts with a smooth bore, free from burrs, rough projections etc. shall be used. Where burrs or other rough areas likely to damage cable are found in the duct, they shall be smoothed off by rasping or scraping.

All existing ducts shall be extended into the new manhole structure unless otherwise noted on the plan. Split PVC duct should be used on ducts containing cables. The split duct shall be installed per manufacturer's recommendations using tape and reinforced with plastic straps to produce a rigid, stable unit.

All ducts shall terminate on the inside wall of the manhole. A standard end bell fitting shall be installed on all duct access points into the manhole.

Where trace wires are present, reconnect and extend trace with #10 copper wire extended 2 feet past the inside wall of the manhole.

C.4 Concreting

Begin concreting after conduit has been laid and the trench and duct have been inspected. The minimum concrete encasement of the ducts is 3 inches on the top, 2 inches on the sides, and 3 inches on the bottom. After placing, the concrete shall be puddled with a splicing bar or similar tool so that complete duct encasement is accomplished. Wood braces used to keep the conduit from floating shall be removed before the concrete sets completely and the resultant encasement voids filled with concrete.

Allow the concrete encasement to set for a minimum of 6 hours before backfilling is commenced.

C.5 Slurry Backfill

Commence backfilling immediately after the duct has been inspected, approved, and has set to withstand the load.

An aggregate slurry as specified shall be used to backfill all concrete encased conduit. The trench shall be slurry backfilled to the proposed or existing subgrade. The mix shall be deposited in the trench directly from a concrete transit mix truck.

D Measurement

The department will measure 4' Diameter Doghouse Manhole Type CUC, Installed over Conduit by each unit, acceptably completed.

Notify Ms. Rogney three working days in advance of completion of each manhole, for inspection and acceptance of work performed. The contractor will receive no payment until the above work is approved by City Underground Conduit.

E Payment

The department will pay for measured quantities at the contract unit price under the following bid item:

ITEM NUMBERDESCRIPTIONUNITSPV.0060.404' Diameter Doghouse Manhole Type CUC, Installed over ConduitEACH

2455-07-70 49 of 67

Payment is full compensation for all excavation work and disposal of material; for adjusting manhole frame to final grade, for furnishing and installing all materials, including precast manhole, conduit, conduit fittings, end bells, bricks, and coarse aggregate, bedding, concrete forms, concrete placement, appurtenances, and backfilling.

62. Installing Conduit into Existing Manhole, Item SPV.0060.41.

A Description

This special provision describes providing locating existing conduit system manholes and installing new conduit into those manholes at the locations shown on the plans. The contractor shall verify existing conduit manhole locations with the City of Milwaukee, and shall maintain any existing conductors, fibers, and conduit paths without interruption or damage. Repair and restoration of all disturbed areas resulting from the work shall be according to the pertinent provisions of the standard specs, and as hereinafter provided.

B Materials

Furnish conduit, as provided, and paid for under other items in this contract. All materials shall conform to the pertinent provisions of the standard specs unless otherwise noted.

C Construction

Carefully expose the outside of the existing structure without disturbing any existing conduits or cabling.

Drill the appropriately sized hole in a concrete structure or saw and remove full sections of block or bricks from the existing structure for the entering of conduit at a location within the structure that will not disturb the existing cabling and will not hinder the installation of new cabling within the installed conduit. This work may include the removal of the existing abandoned conduit from the structure to allow for the installation of the new conduits as indicated on the plans.

Fill any void area between the drilled hole and conduit with an engineer-approved filling material to protect against conduit movement and entry of fill material into the structure.

Carefully tamp backfill into place.

All disturbed areas shall be repaired and restored in kind.

D Measurement

The department will measure Installing Conduit into Existing Manhole by each unit, acceptably completed. Up to six conduits entering a structure per entry point into the existing structure will be considered a single unit. Conduits in excess of six, or conduits entering at significantly different entry points into the existing manhole will constitute multiple units.

E Payment

The department will pay for measured quantities at the contract unit price under the following bid item:

ITEM NUMBERDESCRIPTIONUNITSPV.0060.41Installing Conduit into Existing ManholeEACH

Payment is full compensation for drilling holes; sawing; removing blocks: removing bricks; removing abandoned conduit; furnishing and installing all materials, including bricks, and coarse aggregate; for excavation, bedding, and backfilling, including any sand or other required materials; furnishing and placing topsoil, fertilizer, seed, and mulch in disturbed areas; for disposal of surplus materials; for making inspections.

63. Voice Instruction Audible Control Unit, Item SPV.0060.42.

A Description

This special provision describes furnishing and installing a Voice Instruction Audible Control Unit.

B Materials

The Voice Instruction Audible Control Unit shall be a rack mount card able to be used in a 300 series cabinet. An interconnect panel shall provide enough connection for 16 or more pushbuttons. The panel shall have a separate power supply connection. No polarity requirement shall be needed for the

2455-07-70 50 of 67

pushbuttons. The control unit shall have LCD display showing status information. Setup shall be performable via Ethernet or Wi-Fi using a PC or by using an app. Any connection option should allow access to setup and configuration of the control unit and any attached voice instruction audible pushbutton.

C Construction

Install a Voice Instruction Audible Control Unit into the controller cabinet's detector rack. Mount the panel to the side of the cabinet in the side panel access. Terminate all pushbutton connections to the panel. Complete setup of the system and demonstrate the pushbuttons are correctly wired and configured.

D Measurement

The department will measure Voice Instruction Audible Control Unit by each unit, acceptably completed.

E Payment

The department will pay for measured quantities at the contract unit price under the following bid item:

ITEM NUMBER

DESCRIPTION

UNIT

SPV.0060.42

Voice Instruction Audible Control Unit

EACH

Payment is full compensation for furnishing and installing voice instruction audible control unit; making necessary connections; and configuring the system.

64. Voice Instruction Audible Pushbutton, Item SPV.0060.43.

A Description

This special provision describes furnishing and installing a Voice Instruction Audible Pushbutton.

B Materials

The Voice Instruction Audible Pushbutton shall be a 2-wire pushbutton that meets ADA requirements. The pushbutton shall be capable of providing audio cues with sound emanating from both the front and back of the unit. Sound shall be synchronized between units and automatically adjust to ambient sound levels. Changing settings and firmware updates shall be done wirelessly over Bluetooth. The switch operating life shall be greater than 20 million operations. The pushbutton station shall have an MUTCD compliant sign on its faceplate.

C Construction

Install a Voice Instruction Audible Pushbutton as shown on plans. Follow requirements outlined in MUTCD Section 4E.9 through 4E.12. Pushbutton plates and related signage should provide the direction of travel with a single or double arrow as required and shall be properly focused upon installation.

D Measurement

The department will measure Voice Instruction Audible Pushbutton by each unit, acceptably completed.

E Payment

The department will pay for measured quantities at the contract unit price under the following bid item:

ITEM NUMBER

DESCRIPTION

UNIT

SPV.0060.43

Voice Instruction Audible Pushbutton

EACH

Payment is full compensation for furnishing and installing voice instruction audible pushbutton; focusing arrows.

65. Install City of Milwaukee Furnished Street Name Sign on Existing Pole (Concrete, Aluminum, Steel, or Wood), Item SPV.0060.44.

A Description

This special provision describes installing City of Milwaukee furnished street name sign on existing pole (concrete, aluminum, steel, or wood pole) according to current City of Milwaukee practices.

2455-07-70 51 of 67

B Materials

Furnish Street Name Sign Wing L-Bracket, 201 Stainless Steel Banding 3/4" x 0.20., 201 Stainless Steel Wing Seal (buckle) for 3/4" banding.

C Construction

Install and orient sign and mounting hardware on existing pole (concrete, aluminum, steel, or wood) as shown on the plans.

D Measurement

The department will measure Install City of Milwaukee Furnished Street Name Sign on Existing Pole (Concrete, Aluminum, Steel, or Wood) by each unit, acceptably completed.

E Payment

The department will pay for measured quantities at the contract unit price under the following bid item:

ITEM NUMBER

DESCRIPTION

UNIT

SPV.0060.44

Install City of Milwaukee Furnished Street Name Sign on Existing Pole

EACH

(Concrete, Aluminum, Steel, or Wood)

Payment is full compensation for furnishing labor, equipment, and coordination.

66. Manhole Cover Type MS 58-A, Item SPV.0060.45.

A Description

This special provision describes installing Manhole Cover Type MS 58-A. Perform work under these items according to the requirements of standard spec 611 and the details as shown on the plans.

B Materials

Furnish materials under these items according to the requirements of standard spec 611 and the details as shown on the plans.

C Construction

Construct according to the requirements of standard spec 611.3 and the details as shown in the plans.

D Measurement

The department will measure Manhole Cover Type MS 58-A by each unit, acceptably completed.

E Payment

The department will pay for measured quantities at the contract unit price under the following bid item:

ITEM NUMBER

DESCRIPTION

UNIT

SPV.0060.45

Manhole Cover Type MS 58-A

EACH

Payment will be made according to the standard specification 611.5.4 and the details as shown in the plans.

67. Temporary Bus Stop, Item SPV.0060.46.

A Description

This special provision describes furnishing, maintaining, and removing temporary pavement and fence temporary for Temporary Bus Stop during construction conforming to 465 and 602 of the standard specs and as the plans show.

B Materials

Furnish asphaltic surface temporary in accordance with standard spec 465.2 (2) or furnish concrete in accordance with standard spec 602.2.

C Construction

Construct temporary bus stop that meets the requirements of the current Americans with Disabilities Act Accessibility Guidelines (ADAAG).

2455-07-70 52 of 67

Form the foundation by excavating 2 inches for temporary asphalt or 3 inches for concrete. Tamp or compact the foundation to ensure stability.

Place two inches of Asphaltic Surface Temporary in accordance with standard spec 465.3.1 or place three inches of concrete in accordance with standard spec 602.3.2.3.

Connect temporary bus stop to crosswalks, existing sidewalks, or permanent sidewalks.

Temporary bus stop signs and poles will be furnished and installed by Milwaukee County Transit System.

D Measurement

The department will measure Temporary Bus Stop as each individual unit, acceptably completed.

E Payment

The department will pay for measured quantities at the contract unit price under the following bid item:

ITEM NUMBER

DESCRIPTION

UNIT

SPV.0060.46

Temporary Bus Stop

EACH

Payment is full compensation for furnishing, installing, and maintaining all materials and for removing temporary pavement and temporary fence.

68. Pavement Cleanup Project (2455-07-70), Item SPV.0075.01.

A Description

This special provision describes cleanup of dust and debris from pavements within and adjacent to the job site. Pavement Cleanup includes surveillance and reporting of all active haul routes.

B Materials

B.1 Pavement Cleanup

Furnish a vacuum-type street sweeper equipped with a power broom, water spray system, and a vacuum collection system.

Use vacuum equipment with a self-contained particulate collector capable of preventing discharge from the collection bin into the atmosphere.

Use a vacuum-type sweeper as the primary sweeper, except as specified in this special provision or approved by the engineer.

C Construction

C.1 Surveillance

Provide daily surveillance of active haul routes to identify if material is being tracked from the jobsite. Document the condition of the roads and all sweeping recommendations in a daily report. Submit reports to the engineer daily, including hourly metered tickets for that day's sweeping activities.

C.2 Pavement Cleanup

Keep all pavements, sidewalks, driveways, curb lanes and gutters within the project boundaries, free of dust and debris generated from all activity under the contract. Keep all pavements, sidewalks, driveways, curb lanes, and gutters adjacent to the project free of dust and debris that are caused by land disturbing, dust generating activities. Provide routine sweeping of all pavements, sidewalks, driveways, curb lanes and gutters on local-street active haul routes as directed by the engineer. Include the following roadways for routine sweeping:

- Locust Street
- Side Roads along Locust Street

In addition to routine sweeping, conduct sweepings as the engineer directs or approves, to eliminate dust problems that might arise during off-work hours or emergencies. Provide the engineer with a contact person available at all times to respond to requests for emergency sweeping. Coordinate with engineer to determine deadlines for responding to emergency sweeping requests and cleaning up spillage and material tracked to/from the project.

2455-07-70 53 of 67

Skid steers with mechanical power brooms may only be used on sidewalks and driveways whose pavements will not support the weight of a street sweeper, unless otherwise approved by the engineer. Do not dry sweep. Ensure all broomed equipment used for sweeping has a functioning water bar.

D Measurement

The department will measure Pavement Cleanup Project (2455-07-70) by the hour, acceptably completed.

Tickets shall include:

- Date
- Company
- Operator name
- Equipment make/model
- Routes swept
- Total hours.

Total hours shall be to the nearest 0.25 hour that work under this item was performed.

E Payment

The department will pay for measured quantities at the contract unit price under the following bid item:

ITEM NUMBERDESCRIPTIONUNITSPV.0075.01Pavement Cleanup Project (2455-07-70)HR

Payment is full compensation for daily surveillance; preparing and submitting the daily surveillance report with hourly metered tickets; mobilization; sweeping; and disposing of materials.

69. Marking Crosswalk Epoxy Transverse Line 12-Inch, SPV.0090.02.

A Description

This special provision describes furnishing and installing Marking Crosswalk Epoxy Transverse Line 12-Inch as directed by the engineer, as shown on the drawings and as hereinafter provided.

Perform work under these items according to the requirements of standard spec 646 and the details as shown on the plans, with the exception of the differences noted here within.

B Materials

Furnish epoxy pavement marking and glass bead material according to the standard spec 646.

C Construction

Construction of pavement markings shall be according to manufacturer application and installation procedures, standard spec 646, and engineer.

All pavement marking areas shall be laid out by the contractor and then reviewed by the engineer. Approval of the marking layout shall be approved by the engineer prior to placement of material.

The contractor shall protect the pavement markings from damage and allow them to fully cure prior to allowing traffic to drive over markings. Any damage shall be corrected by the contractor at the contractor's expense.

D Measurement

The department will measure Marking Crosswalk Epoxy Transverse Line 12-Inch by the linear foot, acceptably completed.

E Payment

The department will pay for the measured quantities at the contract unit price under the following bid item:

 ITEM NUMBER
 DESCRIPTION
 UNIT

 SPV.0090.02
 Marking Crosswalk Epoxy Transverse Line 12-Inch
 LF

Payment is full compensation for preparing the surface, furnishing, and installing marking crosswalk epoxy transverse line 12-Inch.

2455-07-70 54 of 67

70. Marking Crosswalk Epoxy Block Style 12-Inch, SPV.0090.03.

A Description

This special provision describes furnishing and installing Marking Crosswalk Epoxy Block Style 12-Inch as directed by the engineer, as shown on the drawings, and as hereinafter provided.

Perform work under these items according to the requirements of standard spec 646 and the details as shown on the plans, with the exception of the differences noted here within.

B Materials

Furnish epoxy pavement marking and glass bead material according to the standard spec 646.

C Construction

Construction of pavement markings shall be according to manufacturer application and installation procedures, standard spec 646, and engineer.

All pavement marking areas shall be laid out by the contractor and then reviewed by the engineer. Approval of the marking layout shall be approved by the engineer prior to placement of material.

The contractor shall protect the pavement markings from damage and allow them to fully cure prior to allowing traffic to drive over markings. Any damage shall be corrected by the contractor at the contractor's expense.

D Measurement

The department will measure Marking Crosswalk Epoxy Block Style 12-Inch by the linear foot, acceptably completed.

E Payment

The department will pay for the measured quantities at the contract unit price under the following bid item:

 ITEM NUMBER
 DESCRIPTION
 UNIT

 SPV.0090.03
 Marking Crosswalk Epoxy Block Style 12-Inch
 LF

Payment is full compensation for preparing the surface, furnishing, and installing marking crosswalk epoxy block style 12-inch.

71. Marking Stop Line Epoxy 24-Inch, SPV.0090.04.

A Description

This special provision describes furnishing and installing Marking Stop Line Epoxy 24-Inch as directed by the engineer, as shown on the drawings, and as hereinafter provided.

Perform work under these items according to the requirements of standard spec 646 and the details as shown on the plans, with the exception of the differences noted here within.

B Materials

Furnish epoxy pavement marking and glass bead material according to the standard spec 646.

C Construction

Construction of pavement markings shall be according to manufacturer application and installation procedures, standard spec 646, and the engineer.

All pavement marking areas shall be laid out by the contractor and then reviewed by the engineer. Approval of the marking layout shall be approved by the engineer prior to placement of material.

The contractor shall protect the pavement markings from damage and allow them to fully cure prior to allowing traffic to drive over markings. Any damage shall be corrected by the contractor at the contractor's expense.

2455-07-70 55 of 67

D Measurement

The department will measure Marking Stop Line Epoxy 24-Inch by the linear foot, acceptably completed.

E Payment

The department will pay for the measured quantities at the contract unit price under the following bid item:

ITEM NUMBERDESCRIPTIONUNITSPV.0090.04Marking Stop Line Epoxy 24-InchLF

Payment is full compensation for preparing the surface, furnishing, and installing marking stop line epoxy 24-inch.

72. Aerial Cable Aluminum Quadplex 4 AWG; Item SPV.0090.05.

A Description

This special provision describes furnishing and installing temporary overhead lines for secondary lighting distribution as shown on the plans. Any receptacle circuits will not be operational (connected) under temporary conditions.

B Materials

The aerial cable shall consist of a quadplex assembly of three XLP insulated power conductors with an ACSR bare messenger (for ground conductor where appropriate) wire.

C Construction

The contractor shall install the overhead lines in a manner which is safe and according to applicable codes and shall correct excessive sag or loose connections for the length of the contract, or until removal, whichever comes first. The cable shall maintain minimum height above any roadway surface as indicated on the plans.

Provide insulators or other appropriate materials to connect aerial cable to existing and proposed poles. Attachment methods shall NOT damage the pole finish. Any damage shall be repaired by the contractor. Extend the aerial cable down the existing or proposed lighting unit by removing the top cap and extending down the interior of the pole shaft and connecting to the underground conductors as appropriate. Provide means to reduce potential water entering lighting unit due to removed pole cap.

D Measurement

The department will measure Aerial Cable Aluminum Quadplex 4 AWG by the linear foot, acceptably completed.

E Payment

The department will pay for measured quantities at the contract unit price under the following bid item:

ITEM NUMBER DESCRIPTION UNIT SPV.0090.05 Aerial Cable Aluminum Quadplex 4 AWG LF

Payment is full compensation for furnishing and installing the wires; junction boxes; cable guards; for hardware, insulators, tie wire, splices, and circuit cuts; for dead ends.

73. Removing Aerial Cable, Item SPV.0090.06.

A Description

This special provision describes removing aerial cable and insulators, and secondary riser(s) as shown in the plans, splicing through the circuit if required at the given site, and removing materials from the site according to these specifications and standard spec 204.

2455-07-70 56 of 67

B (Vacant)

C Construction

Disconnect aerial cable and related appurtenances. Dispose of materials off the site. Restore splices inside of lighting units to remain in an appropriate manner. Re-install pole caps.

D Measurement

The department will measure Removing Aerial Cable by the linear foot, acceptably completed.

E Payment

The department will pay for measured quantities at the contract unit price under the following bid item:

ITEM NUMBERDESCRIPTIONUNITSPV.0090.06Removing Aerial CableLF

Payment is full compensation for removing aerial cable and insulators as required and, if required, for splicing through the circuit for operation.

74. Conduit Liquidtight Flexible Non-metallic 1 ½-Inch, Item SPV.0090.07.

A Description

This special provision describes furnishing and installing liquidtight flexible nonmetallic conduit for traffic signals and street lighting according to standard spec 652 of the standard specs, and as shown in the plan details. All work shall be according to standard spec 651.

B Materials

The liquidtight flexible nonmetallic conduit shall be Type LFNC-B. The conduit shall be nonconductive, noncorrosive to oil, acid, ozone, and alkaline. The conduit shall have a smooth inner surface with integral reinforcement within the conduit wall.

The flexible nonmetallic conduit shall be UL listed for use as indicated in Article 356 of the latest NEC, and for outdoor use and sunlight resistant.

The fittings and adapters shall be of the same manufacturer as the conduit.

C Construction

Install the fittings, adapters, and conduit in conjunction with street lighting. Install per the manufacturer's instructions and as shown on the plans.

D Measurement

The department will measure Conduit Liquidtight Flexible Non-metallic 1 ½-Inch per size by the linear foot of conduit installed, acceptably completed.

E Payment

The department will pay for measured quantities at the contract unit price under the following item:

ITEM NUMBER DESCRIPTION UNIT SPV.0090.07 Conduit Liquidtight Flexible Non-metallic 1 ½-Inch LF

Payment is full compensation for furnishing and installing the conduit, including the connectors.

75. Cable 4#8/1#8 XLPE Type USE-2/RHH/RHW, SPV.0090.08; Cable 4#2/1#8 XLPE Type USE-2/RHH/RHW, Item SPV.0090.09.

A Description

This special provision describes furnishing and installing underground service entrance cable according to current City of Milwaukee Electrical methods and National Electrical Code standards. The service cable shall consist of five cross-linked polyethylene covered, stranded, copper conductors. All work shall be according to standard spec 651.

2455-07-70 57 of 67

B Materials

B.1.1

Unless otherwise specified, the cable to be furnished shall comply with the manufacturer and test requirements of the Insulated Cable Engineers Association (ICEA) Specification No. S-61-402, NEMA WC5, latest revision.

B.1.2 Conductors

The conductors shall be of soft round annealed uncoated stranded copper conductor per ASTM B-3, ASTM B-8, and UL Standard UL-44. Conductors No. 8 A.W.G. or larger shall be stranded. Conductors smaller than No. 8 A.W.G. shall be solid unless otherwise specified. Stranding must meet the requirements of ASTM B8, Class B.

B.2 Insulation

B.2.1 600V

The insulation for cable rated 600V shall be cross XLPE thermosetting chemically crosslinked polyethylene insulation according to industry standard ICEA Pub. No. S-95-658/Nema WC-70 (2009), latest revision, and shall be a nominal 45 mils thickness. Insulation shall meet the ANSI/ASTM D2220-74 (latest revision) accelerated water absorption requirements and -30°C (-22°F) cold bend test with a separator applied between the stranded conductor and insulation to facilitate cable stripping. The outside diameter of the insulating covering must be circular and extruded concentrically over the conductor.

B.2.2 Nominal Thickness

The nominal insulation thickness around each individual conductor shall be not less than 90% of the thickness specified in the schedule.

B.2.3 Color Code

The insulation compound which covers each conductor making up a cable shall be color coded in conformance with the N.E.M.A. Color Code Standard, unless otherwise specified; however, printed color designations as in I.3.2 or I.3.3., will not be acceptable under this specification (see schedule). Individual cable will be black, white, red, gray and green.

B.3 Marking

B.3.1

Identification for each conductor must be provided by colors according to I.M.S.A. Standards. The outer insulation must be marked with the following information at a minimum: conductor size (AWG), 600V, XLPE, 90°, RHW-2 or USE-2, manufacturer's name, date of manufacturer. All markings must be a minimum of 1/8" in height. Marking shall be at approximately 2 foot intervals. A sequential footage marking must be located on the opposite side of the jacket. All marking must be perfectly legible with permanent white ink.

B.4 Round Cable

B.4.1 Cable

This cable shall consist of stranded, uncoated, conductors each concentrically encased with a cross linked polyethylene USE-2 rubber insulation.

B.4.2 Inspection and Tests

Each length of the individual insulated conductor and completed cable shall comply with all requirements of I.C.E.A. Standards S-61-402. Sampling and Test Methods shall be according to Part 6. A certified report of the tests made on the cable to show compliance with this specification may be required prior to shipment. If requested, a sample of the cable covered by the report shall also be submitted.

2455-07-70 58 of 67

POWER, CABLE SCHEDULE FOR SPECIFICATION

| | 4#2/1#8 | | 4#8/1#8 | |
|------------------------------|---------------------------------------------|----------------------------------------|---------------------------------------------|----------------------------------------|
| Size of Conductor | #2 | #8 | #8 | #8 |
| Number of Conductors | 4 | 1 | 4 | 1 |
| Number of Wires in Conductor | 7 | 7 | 7 | 7 |
| Type of Insulation | 4 Cross-Linked Polyethylene (XLPE) | Cross-Linked Polyethylene (XLPE) | 4 Cross-Linked Polyethylene (XLPE) | Cross-Linked Polyethylene (XLPE) |
| Insulation Thickness | 60 mils | 60 mils | 60 mils | 60 mils |
| Insulation Voltage Rating | 600 volt | 600 volt | 600 volt | 600 volt |
| Insulation Color Code | 1-black 1-white 1-red 1-gray | 1-green | 1-black 1-white 1-red 1-gray | 1-green |
| Non-hydroscopic Fill | None | | None | |
| Moisture Resisting Sheath | | | | |
| Jacket Thickness None | | ne | None | |

All conductors shall be uncoated annealed soft copper.

C Construction

The cable shall be installed in HDPE, PVC, and Liquidtight Flexible Non-Metallic conduit when indicated on plans. Any turf damage during installation of cable shall be restored (grass, asphalt, or concrete) by the contractor. All splices in luminaires, pull boxes, and transformer bases / hand holes, must be completed by the contractor unless otherwise designated on plans. Do not splice directly in underground or conduit. Do not leave wire or cable ends uncovered or submerged in water. If the engineer observes this condition, the engineer may reject the entire length of cable or wire. Make all electrical connections and splices in the luminaire, pole or transformer base with approved pressure or compression type fittings. Cover tape with a liberal coating of an electrical varnish or sealant providing flexible protection from oil, moisture, and corrosion. Obtain the engineer's approval of this electrical coating before using. Extend wire for termination 15 inches beyond the pole hand hole. Make all electrical splices in the pull box with pre-approved insulated direct burial and submersible multi-port splice and tap connectors with wire range 2/0 - #14 AWG.

For all cables entering each pull box/vault, provide an extra loop, approximately 3 feet in length, to remain in each pull box/vault. This loop of cable is in addition to the amount needed to reach from the entrance conduit raceway end to the opening in the exiting conduit raceway.

When there is more than one circuit, bundle the circuit conductors with nylon cable ties or engineer approved electrical tape at access points.

At each pull box, identify the line side of each circuit with an attached tag using a fade-resistant waterproof black marker pen and provide the following info:

Circuit ID: (Cir.WD-E)

Line Side coming from unit street light unit is on: (Street Name)

Side of street light unit is on: (N,S,E,or W)

Number of street lighting units from nearest crossing street: (1,2,3,4,5)

Direction from the nearest crossing street: (*N*,*S*,*E*,*or W*)

Name of the nearest crossing street: (Street Name)

2455-07-70 59 of 67

Example of Tag Info:

Cir.WD-E,

Line Side from: W. Canal St. / N. / 1 / W. /of Potawatomi Cir.

Install conductors in continuous lengths without splices from termination to termination. The contractor may only splice at pull boxes that connect to light poles by using pre-approved insulated direct burial and submersible multi-port splice and tap connectors with wire range 2/0 - #14 AWG. At locations where no pull box or transformer bases exist, splice at the hand-holes in poles.

D Measurement

The department will measure Cable 4#8/1#8 XLPE Type USE-2/RHH/RHW and Cable 4#2/1#8 XLPE Type USE-2/RHH/RHW by the linear foot, acceptably completed.

E Payment

The department will pay for measured quantities at the contract unit price under the following bid items:

| ITEM NUMBER | DESCRIPTION | UNI |
|-------------|---------------------------------------|-----|
| SPV.0090.08 | Cable 4#8/1#8 XLPE Type USE-2/RHH/RHW | LF |
| SPV.0090.09 | Cable 4#2/1#8 XLPE Type USE-2/RHH/RHW | LF |

Payment is full compensation for furnishing and installing the cables, removing construction debris and restoring the site.

76. Conduit 3-Inch HDPE Schedule 40; Item SPV.0090.10.

A Description

This special provision describes providing conduit 3-inch-high density polyethylene HDPE schedule 40 for lighting, and/or other electrical work.

B Materials

General

Furnish electrical conduit and fittings with a UL or NRTL label on each piece installed.

High-Density Polyethylene HDPE Conduit

Furnish red, smooth, high-density polyethylene (HDPE), solid-wall conduit rated for outdoor and underground use conforming to ASTM D2447 / F2160 NEMA TC-7. Use the size the plans show with a size-to-diameter ratio (Schedule 40).

The construction and testing of the conduit must comply with applicable EIA/TIA, ANSI, and ASTM standards.

Furnish bends, adapters, couplings, fittings, and other materials used to install conduits. They are to meet duct manufacturer's installation recommendations.

Pull Tape

Provide pull tape for empty ducts in the run. The pull tape must have documentation as duct cutting resistant, tensile strength of greater than 1,500 pounds, nominal width of 5/16 inch, and marked every foot. Dry silk or equal.

Contractor must submit a certificate of compliance certifying that the conduit rigid nonmetallic as furnished conform to the above requirements. Send a copy of the certificate of the conduit rigid nonmetallic to:

Eng-Kie Lee

City of Milwaukee

Infrastructure Services Division

Transportation Section

Street Lighting & City Underground Conduit

841 N. Broadway (Room 920)

Milwaukee WI 53202

2455-07-70 60 of 67

C Construction

General

Use conduit of the nominal inside diameter the plans show. Make each run of conduit the distance the plans show or as the engineer directs. Install each run of conduit between adjacent access points using one size for its entire length. A run is the conduit from pull box to pull box, junction box to junction box, or pull box to junction box. If the engineer approves, the contractor may substitute a larger size of conduit than the contract shows for that run.

Install pull tape in each conduit run that will receive future conductors as the conduit is laid.

Cap or plug conduit immediately after installation, unless the conduit terminates in a pull box, and keep capped or plugged until installing the wire or cable. Install end bells on conduit raceway access points before installing pull tape or cable. Ream non-metallic conduits to eliminate internal sharp edges before installing end bells.

Installing HDPE Conduit

Install conduit by directional boring; unless indicated as a substitution for nonmetallic (PVC) conduit. Refer to nonmetallic conduit specification.

Excavate trenches true to line and grade to provide the conduit uniform bearing throughout its length. Do not backfill the trench before inspecting the conduit. Carefully tamp the backfill in place as specified for placing backfill in layers in standard spec 651.3. Place at least 0.7 cubic feet of size No. 2 coarse aggregate conforming to standard spec 501.2.7.4.2 directly under each drainage hole.

Do not exceed the minimum bending radius of the cable installed in the conduit. Do not pull cable over edges or corners, over or around obstructions, or through unnecessary curves or bends.

Repairs are not allowed. Remove broken, chipped, cracked, or impaired lengths of fittings or conduit and replace with new materials. Do not install conduit above ground or on structures.

Marking and Inspecting

Mark the location of each conduit as the plans show.

After the conduit installation is complete, inspect each installed conduit before any wire is pulled. During this inspection, ensure that the conduit raceway is fully open for its entire length. Replace any conduit that the engineer determines is crushed, damaged, or unsatisfactory.

If the engineer directs, expose the conduit at a randomly selected conduit arrow mark. If the distance from that conduit's centerline to a plumb line projected down from the tip of the arrow mark is more than 6 inches, expose all arrow marked conduits. Destroy arrow marks not meeting the 6-inch limit and remark the conduit.

D Measurement

The department will measure Conduit 3-Inch HDPE Schedule 40 by the linear foot, acceptably completed.

E Payment

The department will pay for measured quantities at the contract unit price under the following item:

ITEM NUMBERDESCRIPTIONUNITSPV.0090.10Conduit 3-Inch HDPE Schedule 40LF

Payment is full compensation for furnishing and installing the conduit, including any necessary connectors.

77. Install Fiber Optic Cable Outdoor Plant 72-CT Contractor Supplied, Item SPV.0090.11.

A Description

This special provision describes furnishing and installing fiber optic cable.

2455-07-70 61 of 67

B Materials

Furnish ultra-low loss single mode loose tube OS2 fiber cable suitable for outdoor installation. Each fiber shall be color coded with a maximum 12 fibers per color coded polyethylene buffer tube jacket. Color coding shall not cause microbending or fibers to stick to each other. The cable shall have a fully water blocked core. Cable shall be armored for rodent resistance.

Furnish a pull rope for use during installation of the fiber cable. The pull rope shall be rated for 1,800 lbs or greater of pull strength.

Furnish 1" protective subduct with nominal inner diameter of 1.03", nominal outer diameter of 1.31", and a weight of 14 pounds per 100' length. Furnish materials to rack subduct cable at manholes.

C Construction

Install and perform testing of the fiber optic cable according to standard spec 678.3.

D Measurement

The department will measure Install Fiber Optic Cable Outdoor Plant 72-CT Contractor Supplied by the linear foot, acceptably completed.

E Payment

The department will pay for measured quantity at the contract unit price under the following bid item:

ITEM NUMBER DESCRIPTION UNIT SPV.0090.11 Install Fiber Optic Cable Outdoor Plant 72-CT Contractor Supplied LF

Payment is full compensation for furnishing and installing fiber optic cable including all hardware and fittings necessary to install the fiber optic cable.

78. 2-Duct Conduit, Cement Encased, 4-Inch Rigid Nonmetallic Conduit DB-60, Item SPV.0090.12;

9-Duct Conduit, Cement Encased, 4-Inch Rigid Nonmetallic Conduit DB-60, Item SPV.0090.13.

A Description

This special provision describes furnishing and installing cement encased multiple duct conduit packages below grade as shown on the plans and as hereinafter described.

B Materials

B.1 Conduit

Furnish and install DB-60 polyvinyl chloride (PVC) conduit. Conduit will be accepted on the basis of a Manufacturer's Certificate of Compliance and WisDOT field inspection upon delivery to a project.

PVC conduit and fittings shall conform to the requirements of standard specs for Smooth-Wall Poly (Vinyl Chloride) (PVC) Conduit and Fittings for Underground Installation, ASTM Designation: F512 (latest edition).

B.2 Conduit Spacers

Furnish and install nonmetallic interlocking base spacers and intermediate spacers that provide a 1-1/2" vertical and 1-1/2" horizontal separation between PVC pipes. The base spacers shall provide a 3" vertical separation from the trench bed to the bottom of the PVC pipes.

2455-07-70 62 of 67

B.3 Conduit Bed

Furnish and install a minimum 2" conduit bed of stone chips or crushed stone screenings conforming to the following:

3/8 Inch Crushed Stone Chips

| Sieve Sizes | % Passing by Weight |
|-------------|---------------------|
| 1/2" | 100 |
| 3/8" | 90-100 |
| No. 8 | 0-15 |
| No. 30 | 0-3 |

Crushed Stone Screenings

| Sieve Sizes | % Passing by Weight |
|-------------|---------------------|
| 1/2" | 100 |
| No. 4 | 75-100 |
| No. 100 | 10-25 |

B.4 Concrete

The type of concrete mix to be used to encase the ducts will be:

| Type I Cement | 280 lbs |
|------------------------------------|----------|
| Fly Ash | 100 lbs |
| Sharp Torpedo Sand | 3100 lbs |
| Water | 35 gals |
| Chryso Air 260 or approved equal | 2.0 ozs |
| Chryso Plast 209 or approved equal | 7.0 ozs |
| Air | 5% |

Mix the materials to provide an approximate 3-inch slump.

B.5 Slurry Backfill

Aggregate slurry backfill consists of No. 1 concrete aggregate Class 'C' concrete mix with the cement deleted.

| Fly Ash (Class C) | 75 lbs. |
|--------------------------|-----------|
| Concrete Sand (Damp) | 1830 lbs. |
| No. 1 Concrete Aggregate | 1830 lbs. |

Mix the materials with water to inundate the aggregate sufficiently to provide an approximate 3-inch slump. Deposit the mix in the trench directly from a concrete transit mix truck.

B.6 Pull Rope

Pull rope specifications will be:

- Flat construction (7/16" to 5/8" wide)
- 100% woven aramid fiber (may include tracer wire)
- 1500 lbs. Minimum pull strength prelubricated
- sequential footage markings for location

For any questions on materials, contact Ms. Karen Rogney at (414) 286-3243.

2455-07-70 63 of 67

C Construction

C.1 Excavation

The excavation shall have the minimum or maximum dimensions shown on the plans and as follows:

| Number of Ducts Wide | Minimum (Inches) | Maximum (Inches) |
|-------------------------|---------------------|---------------------|
| 1 | 8 1/2 | 11 |
| 2 | 14 5/8 | 17 1/8 |
| 3 | 20 3/4 | 23 1/4. |
| 4 | 26 7/8 | 29 3/8 |
| 5 | 33 | 35 1/2 |
| 6 | 39 1/8 | 41 5/8 |
| 7 | 45 1/4 | 47 3/4 |
| 8 | 51 3/8 | 53 7/8 |

These minimum and maximum trench widths apply to standard 4-inch PVC electrical duct only. When required, the excavation may be widened for the handling and placing of materials.

Sheath and brace open-cut trenches as required by code and as necessary to maintain safety. The cost of furnishing, placing and removing of sheathing and bracing shall be included in the unit bid for the work.

The dimensions of the excavation will be governed by the number, configuration and the grade (cover) to which the conduit is to be installed as shown on the plan. The walls of the excavation shall be clean and true.

Prior to excavating trenches, expose the existing manhole and conduit lines. The object of this is to permit adjustments in line and grade to avoid special construction methods. Protect the exposed manhole and conduit from damage.

Lay the conduit at a depth so that sufficient protection from damage is provided. Allowable covers shall be as follows:

The standard cover for mainline conduit is 39 inches and the minimum cover acceptable is 28 inches.

Maintain the standard cover wherever possible and any deviation less than the minimum cover requires the approval of the engineer.

Grade the trench to have a minimum pitch of three inches per 100 feet. When an obstruction is encountered in the trench and it is necessary to excavate a deeper trench than would otherwise be required, in order to obtain drainage, refer the matter to the engineer to determine whether the extra excavation should be made.

In grading a trench for mainline conduit, there are three general practices for direction of pitch.

- 1. When grading a trench in a street with a level grade, the high point of the trench bottom should ordinarily be centered between manholes and pitched downward equally toward each manhole.
- 2. Where the street slopes in one direction, locate the high point of the trench bottom approximately 30 feet from the end wall of the higher manhole and grade toward both manholes.
- 3. Where a steep grade is encountered, grade the trench at the minimum pitch from the end wall of the higher manhole to a point 20 feet plus or minus toward the lower manhole. From this point, follow the street grade at the standard cover to a point 20 feet plus or minimum away from the end wall of the lower manhole. From this point, the remainder of the section shall be laid at the normal pitch.

2455-07-70 64 of 67

After the rough excavation is completed, prepare the bottom of the trench to receive the conduit. Bring the duct bed to the final grade by grading uniformly from the high point to the low or drainage points. Use stone chips or crushed stone screenings to grade the trench. The duct bed shall be a minimum of 2" in depth.

C.2 Placing of Duct

Proceed with placing the ducts as soon as the duct bed has been completed. Inspect all ducts before placing to see that the bores are clean and free from mud, sand, etc. Use only ducts with a smooth bore, free from burrs, rough projections etc. Smooth off burrs or other rough areas likely to damage cable are found in the duct by rasping or scraping.

Place the duct on base spacers with the ends staggered so no two couplings are adjacent. This may be accomplished by the use of the short lengths in stock or cutting back full-length sections to the desired lengths. If cut pieces are used, place the cut end at the manhole. Locate the base spacers within 2 feet of the end of each duct and one base spacer located in the middle of the duct.

Use full length pieces for the balance of the conduit line.

Formations of two ducts or more in height are to be carried forward in full formation, that is, as each tier of 20-foot lengths is laid, the next higher tier of ducts shall then be placed on the intermediate spacers. Place these intermediate spacers on top of the base spacers located within two feet from each duct end and one in the middle of each duct. Place the intermediate spacers and ducts for the remaining tiers. Glue each length into the adjoining coupling. A twist and push on the duct being placed will suffice for a watertight joint. Exercise caution in the driving operation, so that neither the coupling nor the duct will be split or damaged in any way. After the full formation has been completed, place wood trench and duct bracing on the ducts to prevent shifting or floating while the concrete envelope is being placed and during driving operation.

This procedure shall be followed with succeeding lengths, providing spacers at the proper intervals, until sufficient trench footage of completed formation has been placed and is ready to receive concrete encasement.

The terminating point for mainline conduit will be the inside manhole wall. Install a standard end bell fitting flush with the wall on all duct access points.

Install a #10 copper tracer wire along and above the centerline of the duct for encasement in the concrete. The wire shall be 4 feet longer than the run of conduit and be at least 2 feet long at each access point.

Install a pull rope in each run of conduit, as laid. The rope shall be 4 feet longer than the run of conduit and shall be doubled back at least 2 feet at each raceway access point. Anchor the pull rope at each access point in a manner acceptable to the engineer.

C.3 Concreting

Begin concreting after sufficient conduit has been laid and the trench and duct have been inspected. The minimum concrete encasement of the ducts is 3 inches on the top, 2 inches on the sides, and 3 inches on the bottom. After placing, puddle the concrete with a splicing bar or similar tool so that complete duct encasement is accomplished. Remove wood braces used to keep the conduit from floating before the concrete sets completely and the resultant encasement voids filled with concrete.

Allow the concrete encasement to set for a minimum of 6 hours before backfilling is commenced.

C.4 Slurry Backfill

Commence backfilling of the conduit immediately after the duct has been inspected, approved, and has set to withstand the load.

An aggregate slurry as specified shall be used to backfill the concrete encased conduit. The trench shall be backfilled to the proposed or existing subgrade. The mix shall be deposited in the trench directly from a concrete transit mix truck.

D Measurement

The department will measure 9-Duct, 8-Duct, 6-Duct, 4-Duct, 2-Duct and 1-Duct Cement Encased, 4-Inch Rigid Non-Metallic Conduit DB-60, furnished and installed at the locations on the plans, as measured by the linear foot, acceptably installed. The measured quantity will equal the linear feet of encased duct, based on the distance along the centerline of duct between ends of conduit. City of Milwaukee shall have final acceptance by the linear foot, acceptably completed.

2455-07-70 65 of 67

E Payment

The department will pay for measured quantities at the contract unit price under the following bid item:

| ITEM NUMBER | DESCRIPTION | UNIT |
|-------------|------------------------------------------------------------------------|------|
| SPV.0090.12 | 2-Duct Conduit, Cement Encased, 4-Inch Rigid Nonmetallic Conduit DB-60 | LF |
| SPV.0090.13 | 9-Duct Conduit, Cement Encased, 4-Inch Rigid Nonmetallic Conduit DB-60 | LF |

Payment is full compensation for furnishing the conduit, conduit bodies, conduit fittings, conduit spacers, end caps and trace wire; for excavating, bedding, encasement and backfilling including any concrete, stone, aggregate slurry, bracing, or other related materials; for disposing of surplus materials; and for making inspections, and for installing the conduit.

79. Storm Pipe Corrugated PVC, 8-Inch SPV.0090.14.

A Description

This special provision describes furnishing and installing storm sewer according to standard spec 608, as shown on the plans, and as hereinafter provided.

B Materials

Supplement standard spec 608.2 as follows:

Furnish corrugated polyvinyl chloride (PVC) pipe. Storm sewer will be accepted on the basis of a Manufacturer's Certificate of Compliance and WisDOT field inspection upon delivery to a project.

Manufacturers of corrugated PVC pipe shall request evaluation and approval of their projects by filing with the department's Bureau of Technical Services, a certificate setting forth the name or brand of pipe to be furnished, the specified type, category, grade, and PVC plastic cell classification. The certificate shall have attached a certified test report from an approved independent testing laboratory showing specific results of tests performed on each diameter pipe to be furnished conforming to all requirements of these specifications. The pipes tested shall be randomly selected for test by the independent testing laboratory as being representative of that manufacturer's pipe. The manufacturer of the pipe shall also submit with the certification, a guarantee that all pipe furnished be of the same quality and composition and conform to the specifications requirements as tested by the independent laboratory, as long as the manufacturer continues to furnish materials for WisDOT projects.

Corrugated PVC pipe and fittings shall conform to the requirements of standard specification for PVC Corrugated Sewer Pipe with a smooth interior and fittings, ASTM Designation: F949. Joint connections shall include gaskets as recommended by the manufacturer.

C Construction

Supplement standard spec 608.3 for corrugated PVC pipe with the following:

Trench width shall be according to standard practice for underground installation of flexible thermoplastic sewer pipe, ASTM Designation D 2321. Minimum trench width shall be not less than a greater of either the pipe outside diameter plus 16 inches or the pipe outside diameter times 1.25 plus 8 inches.

Seal joints for sewer pipe to be soil tight according to AASHTO standard specs for Highway Bridges, section 26.4.2(e).

Protect all storm sewer pipes until final acceptance of the work; replace all pipes that are damaged either through the construction operations or due to contractor failure to properly protect the same, in kind at contractor expense.

Backfill all trenches and excavations immediately after the sewers have been constructed therein. Use backfilling material that is according to the requirements for granular backfill, standard spec 209, except that all such materials placed around the pipe and to 6 inches above the pipe shall pass a 25 mm sieve.

D Measurement

The department will measure Storm Pipe Corrugated PVC, 8-Inch by the linear foot, acceptably completed, according to standard spec 608.4.

2455-07-70 66 of 67

E Payment

The department will pay for measured quantities at the contract unit price under the following bid item:

ITEM NUMBERDESCRIPTIONUNITSPV.0090.14Storm Pipe Corrugated PVC, 8-InchLF

Payment is according to standard spec 608.5. The payment includes the incidental costs of labor and materials for connecting to existing manhole structures and existing pipes.

2455-07-70 67 of 67

ADDITIONAL SPECIAL PROVISION 1 (ASP 1) FOR TRANSPORTATION ALLIANCE FOR NEW SOLUTIONS (TrANS) PROGRAM EMPLOYMENT PLACEMENTS AND APPRENTICESHIPS

The Safe, Accountable, Flexible, Efficient Transportation Equity Act: A Legacy for Users (SAFETEA-LU), Section 5204(e) – Surface Transportation Workforce Development Training and Education, provides for 100 percent Federal funding if the core program funds are used for training, education, or workforce development purposes, including "pipeline" activities. The core programs includes: Congestion Mitigation and Air Quality Improvement (CMAQ) Program, Highway Bridge Program (HBP), Interstate Maintenance (IM), National Highway System (NHS), and Surface Transportation Program (STP). These workforce development activities cover surface transportation workers, including OJT/SS programs for women and minorities as authorized in 23 U.S.C. §140(b).

TrANS is an employment program originally established in 1995 in Southeastern Wisconsin. Currently TrANS has expanded to include TrANS program locations to serve contractors in Southeast (Milwaukee and surrounding counties), Southcentral (Dane County and surrounding counties including Rock County), and most Northeastern Wisconsin counties from locations in Keshena, Rhinelander and surrounding far Northern areas. TrANS attempts to meet contractor's needs in other geographic locations as possible. It is an industry driven plan of services to address the outreach, preparation, placement and retention of women, minorities and non-minorities as laborers and apprentices in the highway skilled trades. These candidate preparation and contractor coordination services are provided by community based organizations. For a list of the TrANS Coordinators contact the Disadvantaged Business Enterprise Office at (414) 438-4583 in Milwaukee or (608) 266-6961 in Madison. These services are provided to you at no cost.

I. BASIC CONCEPTS

contract.

Training reimbursements to employing contractors for new placements, rehires or promotions to apprentice of TrANS Program graduates will be made as follows:

| 1) | On-the-Job Training, Item ASP.1T0G, ASP 1 Graduate. At the rate of \$5.00 per hour |
|----|-------------------------------------------------------------------------------------------------------------------------------------------------|
| • | on federal aid projects when TrANS graduates are initially hired, or seasonally rehired, as unskilled laborers or the equivalent. |
| | <u>Eligibility and Duration:</u> To the employing contractor, for up to 2000 hours from the point of initial hire as a TrANS program placement. |
| | Contract Goal: To maintain the intent of the Equal Employment Opportunity |

program, it is a goal that ___9 ___ (number) TrANS Graduate(s) be utilized on this

2) On-the-Job Training, Item ASP.1T0A, ASP 1 Apprentice. At the rate of \$5.00 per hour on federal aid projects at the point when an employee who came out of the TrANS Program is subsequently entered into an apprenticeship contract in an underutilized skilled trade (this will include the Skilled Laborer Apprenticeship when that standard is implemented).

<u>Eligibility and Duration:</u> To the employing contractor, for the length of time the TrANS graduate is in apprentice status.

<u>Contract Goal:</u> To maintain the intent of the Equal Employment Opportunity program, it is a goal that <u>3</u> (number) TrANS Apprentice(s) be utilized on this contract.

3) The maximum duration of reimbursement is two years as a TrANS graduate plus time in apprentice status.

- If a TrANS program is not available in the contractor's area and another training program is utilized, payment of On-the-Job Training hours may be approved by the Wisconsin Department of Transportation (WisDOT) if the training program meets the established acceptance criteria. Only On-the-Job Training Hours accumulated after WisDOT approval will be reimbursed as specified under Items ASP.1T0G and ASP.1T0A. For more information, contact the Disadvantaged Business Enterprise Office at the phone numbers listed above.
- 5) WisDOT reserves the right to deny payments under items ASP.1T0G and ASP.1T0A if the contractor either fails to provide training or there is evidence of a lack of good faith in meeting the requirements of this training special provision.

II. RATIONALE AND SPECIAL NOTE

The \$5.00 per hour now being paid for TrANS placements is intended to cover the duration of two years to allow for reaching entry-level laborer status. An additional incentive, the \$5.00 rate, would promote movement into the underutilized skilled trades' apprenticeships and applies until the individual completes their apprenticeship. These incentives benefit TrANS candidates by giving them a better opportunity to enter a skilled trade; benefits contractors who will be assisted in meeting their EEO profiles and goals; and benefits the public who will see the program reinforce larger public-private employment reform in Wisconsin. The pool of TrANS graduates was created for the purpose of addressing underutilization in the skilled trades, an objective that is further reinforced by a parallel retention pilot program, known as the Companywide Reporting. Whether or not reimbursement is involved, the WisDOT reassures contractors who are in the Companywide Program that TrANS placements still contribute toward fulfilling the new hire goal of 50% women and minorities. Based on data administered by United States Department of Labor (US DOL), the highway skilled trades remain underutilized for women statewide (less than 6.9%); and for minorities in all counties (% varies by county).

<u>NOTE</u>: Unless using other advancement strategies, contractors are encouraged to use some or all of this monetary incentive to offset the cut in hourly wages an individual may incur when entering an apprenticeship if the full general laborer hourly rate has been previously paid. No special accounting measures are required.

III. IMPLEMENTATION

The implementation of ASP 1 is intended to cover only the amount of time it takes for underutilization to be resolved across the trades. This will be measured annually at the county and/or state levels using data administered by WisDWD in relation to goals set by the USDOL-OFCCP. With appropriate state and federal approvals, we may also do some measurement at the company level.

It is the contractor's responsibility to note on their Certified Payrolls if their employee is a TrANS graduate or a TrANS apprentice. The District EEO Coordinators utilize the information on the Certified Payrolls to track the hours accumulated by TrANS Graduates and TrANS apprentices on WisDOT contracts. Payment under this ASP 1 is made based on the hours recorded off of the Certified Payrolls. Tracking may eventually include improved linkages with the WisDWD apprentice database, information from company and committee level sources.

TrANS is nondiscriminatory by regulation, and is a tool for optional use by contractors to address the underutilization of women and minorities as laborers and apprentices in our industry's skilled trades.

IV. TRANS TRAINING

As part of the contractor's equal employment opportunity affirmative action program, training shall be provided to employees enrolled in apprenticeship and on-the-job training programs as follows:

The contractor shall provide on-the-job training aimed at developing full journey workers in the type of trade or job classifications involved. In the event the contractor subcontracts a portion of the contract work, the contractor shall determine how many, if any, of the trainees are to be trained by the subcontractor provided, however, that the contractor shall retain the primary responsibility for meeting the training requirements imposed by this special provision. The contractor shall also insure that this training special provision is made applicable to such subcontract.

Training and upgrading of minorities and women toward journey workers status is a primary objective of this training special provision. Accordingly, the contractor shall make every effort to enroll minority trainees and women (e.g., by conducting systematic and direct recruitment through public and private sources likely to yield minority trainees and women trainees); to the extent such persons are available within a reasonable area of recruitment. The contractor will be given an opportunity and will be responsible for demonstrating the steps that they have taken in pursuance thereof, prior to determination as to whether the contractor is in compliance with this training special provision. This training commitment is not intended, and shall not be used, to discriminate against any applicant for training, whether a member of a minority group or not.

No employee shall be employed as a trainee in any classification in which they have successfully completed a training course leading to journey workers status or in which they have been employed as a journey worker. The contractor should satisfy this requirement by including appropriate questions in the employee application or by other suitable means. Regardless of the method used, the contractor's records should document the findings in each case.

V. APPRENTICESHIP TRAINING

The Federal Highway Administration's (FHWA) policy is to require full use of all available training and skill improvement opportunities to assure increased participation of minority groups,

disadvantaged persons and women in all phases of the highway construction industry. The FHWA On-the-Job Training (OJT) Program requires the State transportation agencies (STAs) to establish apprenticeships and training programs targeted to move women, minorities, and disadvantaged individuals into journey-level positions to ensure that a competent workforce is available to meet highway construction hiring needs, and to address the historical under-representation of members of these groups in highway construction skilled crafts.

The OJT Supportive Services (OJT/SS) Program was established in Title 23 Code of Federal

Regulations (CFR), Part 230) to supplement the OJT program and support STA training programs by providing services to highway construction contractors and assistance to highway construction apprentices and trainees. The primary objectives of OJT/SS are:

- (1) To increase the overall effectiveness of the State highway agencies' approved training programs.
- (2) To seek other ways to increase the training opportunities for women, minorities, and disadvantaged individuals.

The STAs are responsible for establishing procedures, subject to the availability of Surface Transportation and Bridge Funds under 23 U.S.C. §140(b) (Nondiscrimination), for the provision of supportive services with respect to training programs approved under 23 CFR, Part 230(a) (Equal Employment Opportunity on Federal and Federal-aid Construction Contracts – including Supportive Services).

The contractor and subcontractor shall maintain records to demonstrate compliance with these apprenticeship requirements. Reasonable exemptions and modifications to and from any or all of these requirements will be determined by the Wisconsin Department of Transportation-Civil Rights Office. A request for an exemption or modification, with justification, shall be made in writing, addressed to WisDOT Civil Rights Office, 4802 Sheboygan Avenue, P.O. Box 7965, Rm. 451, Madison, WI 53707.

ADDITIONAL SPECIAL PROVISION 3

DISADVANTAGED BUSINESS ENTERPRISE (DBE) PROGRAM IMPLEMENTATION

Authority

Wisconsin Department of Transportation (WisDOT) is a recipient of funds from the US Department of Transportation's Federal Highway Administration. The DBE program is a federal program applicable on all contracts administered by WisDOT that include federal-aid highway funds. The authority for the DBE program is the Transportation Bill as approved by Congress periodically. DBE program guidance and requirements are outlined in the Code of Federal Regulations at 49 CFR Part 26. This contract is subject to DBE provisions because it is financed with federal-aid-highway funds. Additionally, this contract is subject to the *State of Wisconsin Standard Specifications for Highway and Structure Construction* and all applicable contract documents.

Requirements

Pursuant to the federal DBE program regulation at 49 CFR Part 26, a contractor's failure to comply with any provision of the DBE program regulatory provisions will be considered a material breach of contract. This is nonnegotiable.

If a contractor fails to carry out the DBE program requirements and/or the Required Contract Provisions for Federal Aid Contracts (FHWA 1273) referenced in this document, sanctions will be assessed depending upon the facts, reasoning, severity, and remedial efforts of the contractor that may include: termination of contract, withholding payment, assessment of monetary sanctions, and/or suspension/debarment proceedings that could result in the disqualification of the contractor from bidding for a designated period of time.

- (1) The Commitment to Subcontract to DBE (Form DT1506 or digital submittal), Attachments A, and Good Faith Effort Documentation (Form DT1202) will be submitted as described in Section 2.
- (2) Any change to DBE Commitments thereafter must follow modification of DBE subcontracting commitment as described in Section 9.
- (3) The Department requires this list of DBE subcontractors from all bidders at time of bid to ensure the lowest possible cost to taxpayers and fairness to other bidders and subcontractors. Bid shopping is prohibited.
- (4) The contractor must utilize the specific DBE firms listed in the approved DBE Commitment to perform the work and/or supply the materials for which the DBE firm is listed unless the contractor obtains written consent in advance from WisDOT. The contractor will not be entitled to payment for any work or materials on the approved DBE Commitment that is not performed or supplied by the listed DBE without WisDOT's written consent.

Description

The Wisconsin Department of Transportation is committed to the compliant administration of the DBE Program. The DBE provisions work in tandem with FHWA 1273 and WisDOT's *Standard Specifications for Highway and Structure Construction* and *Construction and Materials Manual*. The WisDOT Secretary is signatory to assurances of department-wide compliance.

The Department assigns the contract DBE goal as a percentage of work items that could be performed by certified DBE firms on the contract. The assigned DBE goal is expressed on the bid proposal as a percentage applicable to the total contract bid amount.

(1) WisDOT identifies the assigned DBE goal in its contract advertisements and posts the contract DBE goal on the cover of the bidding proposal. The contractor can meet the assigned contract DBE goal by subcontracting work to a DBE firm or by procuring services or materials from a DBE firm.

- (2) Under the contract, the prime contractor should inform, advise, and develop participating DBE firms to be more knowledgeable contractors who are prepared to successfully complete their contractual agreement through the proactive provision of assistance in the following areas:
 - Produce accurate and complete quotes
 - Understand highway plans applicable to their work
 - Understand specifications and contract requirements applicable to their work
 - Understand contracting reporting requirements
- (3) The Department encourages contractors to assist DBE subcontractors more formally by participating in WisDOT's Business Development program as a mentor, coach, or resource. For comprehensive information on the Disadvantaged Business Enterprise Program, visit the Department's Civil Rights and Compliance Section website at: http://wisconsindot.gov/Pages/doing-bus/civil-rights/dbe/default.aspx

1. Definitions

Interpret these terms, used throughout this additional special provision, as follows:

- a. Assigned DBE Contract Goal: The percentage shown on the cover of the Highway Work Proposal that represents the feasible level of DBE participation for each contract. The goal is calculated using the Engineer's Estimate and DBE Interest Report. Goal assignment includes review of FHWA funds, analyzes bid items for subcontract opportunity and compatibility with DBE certified firm work codes. Additional factors considered include proximity, proportion, and regulations.
- b. **Bid Shopping:** In construction law, bid shopping is the practice of divulging a subcontractor's bid to another prospective contractor(s) before or after the award of a contract to secure a lower bid.
- c. **DBE:** Disadvantaged Business Enterprise A for-profit small business concern where socially and economically disadvantaged individuals own at least a 51% interest and control management and daily business operations.
- d. DBE Commitment: The DBE Commitment is identified in the Commitment to Subcontract to DBE (Form DT1506) and is expressed as the amount of DBE participation the prime contractor has secured. The DT1506, a contract document completed by the bidder, is required to be considered a responsive bidder on an FHWA-funded contract that has an assigned DBE goal. The prime contractor will have the option to submit the DT1506 digitally, as an entry with the bid in Bid Express, or as an attachment to the bid.
- e. **DBE Utilization:** The actual participation of a DBE subcontractor on a project. WisDOT verifies DBE utilization through review of the DBE Commitment, payments to subcontractors, and contract documentation. The Prime Contractor receives DBE credit for payments made to the DBE firms performing the work listed on the approved DBE Commitment, and those submitted after approved commitment with Attachment A.
- f. **Good Faith Effort:** Legal term describing a diligent and honest effort taken by a reasonable person under the same set of facts or circumstances. For DBE subcontracting, the bidder must show that it took all necessary and reasonable steps to achieve the assigned DBE goal by the scope, intensity, and appropriateness of effort that could reasonably be expected for a contractor to obtain sufficient DBE participation.
- g. **Manufacturer:** A firm that operates or maintains a factory or establishment that produces, on the premises, the materials, supplies, articles, or equipment required under the contract.
- h. **Reasonable Price:** Contractors are expected to assess reasonable price by analyzing the contract scope for DBE subcontract feasibility and comparing common line items in DBE and non-DBE subcontract quotes for the same work. Per federal regulation, reasonable price is not necessarily the lowest price.
- Supplier: A firm that owns, operates, or maintains a store, warehouse, or other establishment in which the
 materials, supplies, articles, or equipment required under the contract are bought, kept in stock, and regularly sold
 or leased to the public.
- j. **Tied quote:** Subcontractor quote that groups multiple bid/line items at a bundled/package price with a notation that the items within the quote will not be separated.

2. WisDOT DBE Program Compliance

a. Documentation Submittal

- The Commitment to Subcontract to DBE (Form DT1506 or digital submittal) must be submitted at the time
 of bid (Tuesday) by all prime contractors.
- Attachments A OR quotes from all DBEs included in the Commitment must be submitted at bid (Tuesday)
 OR
- Within one-hour following bid submittal by ALL prime contractors via eSubmit (Tuesday).
- If only DBE quotes were submitted, all remaining signed Attachments A must be submitted within 24-hours of bid closing via eSubmit (Wednesday).
- If the assigned DBE contract goal is not met, Documentation of Good Faith Effort (Form DT1202) and supporting documentation must be submitted within 24-hours of bid closing (Wednesday) via eSubmit.
 Instructions for eSubmit.

**Bidders have the option of submitting the DBE Commitment at the time of bid via direct entry through Bid Express OR with attachment of Form DT1506 (Commitment to Subcontract to DBE). The DBE Commitment entered with bid is the digital form of the DT1506. Separate submission of Form DT1506 is not required if the DBE Commitment is entered in Bid Express. Form DT1202, if applicable, is no longer required to be submitted at time of bid; submit DT1202 within the 24-hour supplemental time frame following bid closing.

The DBE Office will not certify Good Faith Effort and the Bureau of Project Development will consider the bid nonresponsive if the contractor fails to furnish the DBE Commitment (digitally entered into the bid OR Form DT1506 as an attachment), Attachments A, and Form DT1202 if applicable, as required. See sample forms in the Appendix.

b. Verification of DBE Commitment

The documentation related to DBE subcontract commitment submitted prior to contract award is evaluated as follows:

(1) DBE Goal Met

If the bidder indicates that the contract DBE goal is met, the Department will evaluate the DBE Commitment submitted with bid OR Form DT1506, and Attachments A to verify the actual DBE percentage calculation. If the DBE Commitment is verified, the contract is eligible for award with respect to the DBE Commitment.

(2) DBE Goal Not Met

- a) If the bidder indicates a bid percentage on the DBE Commitment that does not meet the assigned DBE contract goal, the bidder must request alternative evaluation of good faith effort through submission of Form DT1202 (Documentation of Good Faith Effort) within 24-hours of bid including narrative description. Supplementary documentation of good faith effort that supports the DT1202 submission is also due within 24-hours of bid submission and prior to bid posting. The Department will review the bidder's DBE Commitment and evaluate the bidder's good faith efforts submission.
- b) Following evaluation of the bidder's Good Faith Effort documentation the bidder will be notified that the Department intends to:
 - 1. Approve the request (adequate documentation of GFE has been submitted) no conditions placed on the contract with respect to the DBE Commitment;
 - 2. *Deny* the request (inadequate documentation of GFE has been submitted) the contract is viewed as non-responsive per Wisconsin Standard Specifications for Highway and Structure Construction and will not be executed.

c) If the Department denies the bidder's request, the contract is ineligible for award. The Department will provide a written explanation for denying the request to the bidder. The bidder may appeal the Department's denial (see Section 4).

Supplemental good faith effort documentation must be submitted through eSubmit.

3. Department's Criteria for Good Faith Effort Documentation

The Federal-aid Construction Contract Provision, referenced as FHWA-1273, explicitly states that the prime contractor shall be responsible for all work performed on the contract by piecework, station work, or subcontract.

The contractor shall take all necessary and reasonable steps to ensure nondiscrimination in the administration of the contract including assurances of equal employment opportunity laws, DBE regulations, and affirmative action. Compliance encompasses responsible and responsive action, documentation, and good faith effort.

Contractually, all contractors, subcontractors, and service providers on the contract are bound by FHWA 1273 and DBE program provisions. **Prime contractors should encourage subcontractors to utilize DBE firms whenever possible to contribute to the assigned DBE contract goal.**

Bidders are required to document good faith effort. Per 49 CFR Part 26.53, good faith effort is demonstrated in one of two ways. The bidder:

- (1) Documents that it has obtained enough DBE participation to meet the goal; OR
- (2) Documents that it made adequate good faith efforts to meet the goal, even though it did not succeed

Appendix A of 49 CFR Part 26 provides guidance concerning good faith efforts. WisDOT evaluates good faith effort on a contract basis just as each contract award is evaluated individually.

The efforts employed by the bidder should be those that WisDOT can reasonably expect a bidder to take to actively and aggressively obtain DBE participation sufficient to meet the DBE contract goal. The Department will only approve demonstration of good faith effort if the bidder documents the quality, quantity, and intensity of the variety of activities undertaken that are commensurate with expected efforts to meet the stated goal.

The Department, in conjunction with industry stakeholders, has developed the following guidance for contractor good faith effort activity. The guidance and the attached appendices provide a framework for the actions required by all parties in the processing and evaluation of bidder's total efforts to achieve the project specific DBE goal prior to the bid letting date.

a. Solicitation Guidance for Prime Contractors:

- (1) Document all efforts and decisions made toward achieving the DBE goal on the contract. The bidder should use WisDOT-approved DBE outreach tools, including the UCP DBE Directory and the Bid Express Small Business Network to foster DBE participation on all applicable contracts.
- (2) As needed, request assistance with DBE outreach and follow-up by contacting the Department's DBE Support Services Office by phone or email request at least 14 days prior to the bid letting date. Phone numbers are (414) 438-4584 and/or (608) 267-3849; Fax: (414) 438-5392; E-mail: DBE_Alert@dot.wi.gov
- (3) Participate in and document a substantive conversation with at least one DBE firm per Let, to discuss questions, concerns, and any other contract related matters that may be applicable to the DBE firm. Guidelines for this conversation are provided in Appendix A of ASP-3.
- (4) Request quotes by identifying potential items to subcontract and solicit. In their initial contacts, contractors are strongly encouraged to include a single page, detailed list of items for which they are accepting quotes, by project, within a letting. See attached sample entitled "Sample Contractor Solicitation Letter" in Appendix B. Prime contractors should also indicate a willingness to accept quotes in areas they are planning to perform themselves, as required by federal rules. In some cases, it might be appropriate to use DBE firms to do work in a prime contractor's area of specialization.

- i. Solicit quotes from certified DBE firms who match possible items to subcontract using all reasonable and available means. Additionally, forward copies of solicitations highlighting the work areas for which quotes are being sought to DBE Alert@dot.wi.gov
- ii. Acceptable outreach tools include SBN (Small Business Network, see Appendix C): https://www.bidx.com/wi/main, postal mail, email, fax, and phone.
 - a. Contractors must ask DBE firms for a response in their solicitations. See Sample Contractor Solicitation Letter, Appendix B. This letter may be included as an attachment to the sub-quote request.
 - b. Solicit quotes at least 10 calendar days prior to the letting date to allow DBE firms sufficient time to respond. Prime contractors should contact DBE firms early, asking if they need help organizing their quote, assistance confirming equipment needs, or other assistance supporting their submission of a competitive quote for their services.
 - c. A follow up solicitation should take place within 5 calendar days of the letting date. Email and/or SBN are the preferred method for the solicitation.
- iii. Upon request, provide interested DBE firms with adequate information about plans, specifications, and the requirements of the contract by letter, information session, email, phone call, and/or referral.
- iv. When potential exists, the contractor should advise interested DBE firms on how to obtain bonding, line of credit, or insurance if requested.
- v. Document DBE firm's interest in quoting by taking appropriate steps to follow up initial solicitation with:
 - a. Email to all prospective DBE firms in relevant work areas
 - b. Phone call log to DBE firms who express interest via written response or call
 - c. Fax/letter confirmation
 - d. Signed copy of record of subcontractor outreach effort

b. Guidance for Evaluating DBE quotes

- (1) Quote evaluation practices required to evaluate DBE quotes:
 - i. Reasonable Price: Contractors are expected to assess reasonable price by analyzing the contract scope for DBE subcontract feasibility and comparing common line items in DBE and non-DBE subcontract quotes for the same work. Per federal regulation, reasonable price is not necessarily the lowest price. See 49 CFR Part 26, Appendix A. IV.D(2).
- (2) Documentation submitted by the prime of the following evaluation is required to evaluate DBE quotes by contractors:
 - i. Evaluation of DBE firm's ability to perform "possible items to subcontract" using legitimate reasons, including but not limited to, a discussion between the prime and DBE firm regarding its capabilities prior to the bid letting. If lack of capacity is the reason for not utilizing the DBE firm's quote, the prime is required to contact the DBE by phone and email regarding their ability to perform the work indicated in the UCP directory listed as their work area by NAICS code. Only the work area indicated by the NAICS code(s) listed in the UCP directory can be counted toward DBE credit. Documentation of the conversation is required.
 - a In striving to meet an assigned DBE contract goal, contractors are expected to use DBE quotes that are responsive and reasonable. This includes DBE quotes that are not the low quote.
 - Additional evaluation Evaluation of DBE quotes with <u>tied bid items</u>. Typically, this type of quoting represents a cost saving but is not clearly stated as a discount. Tied quotes are usually presented as an 'all or none' quote. When non-DBE subcontractors submit tied bid items in their quotes, the DBE firm's quote may not appear competitive. In such a case, the following steps are taken in comparing the relevant quotes. These are qualitative examples:

- i Compare bid items common to both quotes, noting the reasonableness in the price comparison.
- Review quotes from other firms for the bid items not quoted by the DBE firm to see if combining both can provide the same competitive advantage that the tied bid items offered.

See Appendix D - Good Faith Effort Evaluation Measures and Appendix E - Good Faith Effort Best Practices.

- c. Requesting Good Faith Effort Evaluation At the time of bid- if the DBE goal is not met in full, the prime contractor must indicate they will file form DT1202- Documentation of Good Faith Effort within 24-hours of bid submission. Supplementary documentation of good faith effort that supports the DT1202 submission is also due within 24-hours of bid submission and prior to bid posting. Supporting documentation for the DT1202 is to include the following:
 - (1) Solicitation Documentation: The names, addresses, email addresses, and telephone numbers of DBE firms contacted along with the dates of both initial and follow-up contact; electronic copies of all written solicitations to DBE firms. A printed copy of SBN solicitation is acceptable.
 - (2) Selected Work Items Documentation: Identify economically feasible work units to be performed by DBEs to include activities such as: list of work items to be performed; breaking up of large work items into smaller tasks or quantities; flexible time frames for performance and delivery schedules.
 - (3) Documentation of Project Information provided to interested DBEs: A description of information provided to the DBE firms regarding the plans, specifications, and estimated quantities for portions of the work to be performed by that DBE firm.
 - (4) Documentation of Negotiation with Interested DBEs: Provide sufficient evidence to demonstrate that good faith negotiations took place. Merely sending out solicitations requesting bids from DBEs does not constitute sufficient good faith efforts.
 - (5) Documentation of Sound Reasoning for Rejecting DBEs and copies of each quote received from a DBE firm and, if rejected, copies of quotes from non-DBEs for same items.
 - (6) Documentation of Assistance to Interested DBEs- Bonding, Credit, Insurance, Equipment, Supplies/Materials
 - (7) Documentation of outreach to Minority, Women, and Community Organizations and other DBE Business Development Support: Contact organizations and agencies for assistance in contacting, recruiting, and providing support to DBE subcontractors, suppliers, manufacturers, and truckers at least 14 days before bid opening. Participate in or host activities such as networking events, mentor-protégé programs, small business development workshops, and others consistent with DBE support.

If the Good Faith Effort documentation is deemed adequate, the request will be approved and the DBE office will promptly notify the Prime Contractor and Bureau of Project Development.

If the DBE Office denies the request, the Prime Contractor will receive written correspondence outlining the reasons. The Department encourages the Prime Contractor to communicate with DBE staff to clarify any questions related to meeting goals and/or contractor demonstration of good faith efforts.

If the contract is awarded, the Prime Contractor must obtain written consent from the DBE Office to change or replace any DBE firm listed on the approved DBE Commitment. No contractor, prime or subsequent tier, shall be paid for completing work assigned to a DBE subcontractor on an approved DBE Commitment <u>unless</u> WisDOT has granted permission for the reduction, replacement, or termination of the assigned DBE in writing. If a prime contractor or a subcontractor on any tier uses its own forces to perform work assigned to a DBE on an approved DBE Commitment, **they will not be paid for the work**. Any changes to DBE Commitment after the approval of the DBE Commitment must be reviewed and approved by the DBE Office prior to the change (see Section 9).

Additional resources for demonstrating and tracking good faith effort can be found on the "Contracting with a DBE" webpage in the <u>ASP-3 and Good Faith Effort Guidance</u> section.

4. Bidder's Documentation of Good Faith Effort Evaluation Request Appeal Process

A bidder can appeal the Department's decision to deny the bidder's demonstration of Good Faith Effort through Administrative Reconsideration. The bidder must provide a written justification refuting the specific reasons for denial as stated in the Department's denial notice. The bidder may meet in person with the Department if so requested. Failure to appeal within 5 business days after receiving the Department's written notice denying the request constitutes a forfeiture of the bidder's right of appeal. Receipt of appeal is confirmed by email date stamp or certified mail signed by WisDOT staff. A contract will not be executed without documentation that the DBE provisions have been fulfilled.

The Department will appoint a representative who did not participate in the original good faith effort determination, to assess the bidder's appeal. The Department will issue a written decision within 5 business days after the bidder presents all written and oral information. In that written decision, the Department will explain the basis for finding that the bidder did or did not demonstrate an adequate good faith effort to meet the contract DBE goal. The Department's decision is final.

5. Determining DBE Eligibility

Directory of DBE firms

- a. The only resource for DBE firms certified in the State of Wisconsin is the Wisconsin Unified Certification Program (UCP) DBE Directory. WisDOT maintains a current list of certified DBE firms at: http://wisconsindot.gov/Documents/doing-bus/civil-rights/dbe/dbe-ucp-directory.xlsx
- b. The DBE Program office is available to assist with contracting DBE firms:(608) 267-3849.
- c. DBE firms are certified based on various factors including the federal standards from the Small Business Administration that assigns a North American Industrial Classification (NAICS) Codes. DBE firms are only eligible for credit when performing work in their assigned NAICS code(s). If a DBE subcontractor performs work that is not with its assigned NAICS code, the prime contractor should contact the DBE Office to inquire about compatibility with the Business Development Program.

6. Counting DBE Participation

Assessing DBE Work

The Department will only count the DBE usage towards the contract DBE goal if the DBE firm is certified as a DBE by one of the UCP agencies. The Department only counts the value of the work a DBE actually performs towards the DBE goal. The Department assesses the DBE work as follows:

- a. The Department counts work performed by the DBE firm's own resources. The Department includes the cost of materials and supplies the DBE firm obtains for the work. The Department also includes the cost of equipment the DBE firm leases for the work. The Department will not include the cost of materials, supplies, or equipment the DBE firm purchases or leases from the prime contractor or its affiliate, with the exception of non-project specific leases the DBE has in place before the work is advertised.
- b. The Department counts fees and commissions the DBE subcontractor charges for providing bona fide professional, technical, consultant, or managerial services. The Department also counts fees and commissions the DBE charges for providing bonds or insurance. The Department will only count costs the program engineer deems reasonable based on experience or prevailing market rates.
- c. If a DBE firm subcontracts work, the Department counts the value of the work subcontracted to a DBE subcontractor.
- **d.** The contractor will maintain records and may be required to furnish periodic reports documenting its performance under this item.
- e. It is the Prime Contractor's responsibility to determine whether the work that is committed and/or contracted to a DBE firm can be counted for DBE credit by referencing the work type and NAICS code listed for the DBE firm on the Wisconsin UCP DBE Directory.

- f. It is the Prime Contractor's responsibility to assess the DBE firm's ability to perform the work for which it is committing/contracting the DBE to do. Note that the Department encourages the Prime Contractor to assist and develop DBE firms to become fully knowledgeable contractors to successfully perform on its contracts.
- **g.** The Prime Contractor will inform the DBE office via email of all DBE subcontractors added to the project following execution of the contract. The Prime Contractor may omit submission of another form DT1506, but must submit signed Attachment A forms for additional DBE firms.
- **h.** See Section 7 for DBE credit evaluation for Trucking and Section 8 for DBE credit evaluation for Manufacturers, Suppliers, and Brokers

Naming conventions: When emailing files, please use the following language to identify your submission- "Project #, Proposal #, Let date, Business Name, Attachment A" Email: DBE Alert@dot.wi.gov

*Note: A sublet request is required for DBE work, regardless of subcontract tier, and also for reporting materials or supplies furnished by a DBE.

- Sublet Requests via form DT1925 or WS1925 are required for 1st Tier DBEs
- For all 2nd Tier and below notification of DBE sublet is indicated by the contractor entering them in CRCS

7. Credit Evaluation for Trucking

All bidders are expected to adhere to the Department's current trucking policy posted on the HCCl website at: http://wisconsindot.gov/Documents/doing-bus/civil-rights/dbe/trucking-utilization-policy.pdf

The prime contractor is responsible for ensuring that all subcontractors including trucking firms, receive Form FHWA 1273: https://www.fhwa.dot.gov/programadmin/contracts/1273/1273.pdf

See Section 8 for Broker credit.

8. Credit Evaluation for Manufacturers, Suppliers, Brokers

The Department will calculate the amount of DBE credit awarded to a prime using a DBE firm for the provisions of materials and supplies on a contract-by-contract basis. The Department will count the material and supplies that a DBE firm provides under the contract for DBE credit based on whether the DBE firm is a manufacturer, supplier, or broker. Generally, DBE credit is determined through evaluation of the DBE owner's role, responsibility, and contribution to the transaction. Maximum DBE credit is awarded when the DBE firm manufactures materials or supplies. DBE credit decreases when the DBE firm solely supplies materials, and minimal credit is allotted when the DBE firm's role is administrative or transactional. It is the bidder's responsibility to confirm that the DBE firm is considered a supplier or a manufacturer before listing them on Commitment to Subcontract to DBE form DT1506 or DBE Commitment submitted with the bid.

a. Manufacturers

- (1) A manufacturer is a firm that operates or maintains a factory or establishment that produces, on the premises, the materials, supplies, articles, or equipment required under the contract and of the general character described by the specifications.
- (2) If the materials or supplies are obtained from a DBE manufacturer, **100**% percent of the cost of the materials or supplies counts toward DBE goals.

b. Regular Dealers of Material and/or Supplies

(1) A regular dealer is a firm that owns, operates, or maintains a store, warehouse, or other establishment in which the materials, supplies, articles or equipment of the general character described by the specifications

- and required under the contract are bought, kept in stock, and regularly sold or leased to the public in the usual course of business.
- (2) If the materials or supplies are purchased from a DBE regular dealer, count **60%** percent of the cost of the materials or supplies toward DBE goals.
- (3) At a minimum, a regular dealer must meet the following criteria to be counted for DBE credit:
 - i. The DBE firm must be an established, regular business that engages, as its principal business and under its own name, in the purchase and sale or lease of the products in question.
 - ii. The DBE firm must both own and operate distribution equipment for the product--bulk items such as petroleum products, steel, cement, gravel, stone, or asphalt. If some of the distribution equipment is leased, the lease agreement must accompany the DBE Commitment form for evaluation of the dealer's control before the DBE office approves the DBE credit.
- (4) When DBE suppliers are contracted, additional documentation must accompany the DBE Commitment and Attachment A forms. An invoice or bill-of-sale that includes names of the bidder and the DBE supplier, along with documentation of the calculations used as the basis for the purchase agreement, subcontract, or invoice. WisDOT recognizes that the amount on the Attachment A form may be more or less than the amount on the invoice per b.(1) above.
 - i. The bidder should respond to the following questions and include with submission of form DT1506 or the DBE Commitment entered with bid:
 - a. What is the product or material?
 - b. Is this item in the prime's inventory or was the item purchased when contract was awarded?
 - c. Which contract line items were referenced to develop this quote?
 - d. What is the amount of material or product used on the project?
- (5) Supplies purchased in **bulk** from DBE firms at the beginning of the season may be credited to current contracts if submitted with appropriate documentation to the DBE office.
 - i. To ensure that the appropriate credit is assigned, follow the procedure below:
 - a. When DBE suppliers are contracted for bulk supply or commodity purchases, an invoice or bill-of-sale that includes names of the contractor and the DBE supplier should be submitted to the DBE Office via eSubmit (preferred during letting) or the DBE_Alert email box. The supply/commodity credit may be applied during the federal fiscal year (October- September) in which the purchase was made.
 - b. When the contractor intends to apply the credit to a particular project, submit a copy of the original invoice, documentation of the calculations for supplies/commodities to be used on the project, and an Attachment A. Indicate on the Attachment A:
 - c. This supply/commodity is in the prime's inventory or pre-paid in case of commodities
 - d. The full value of the original invoice submitted to the DBE Office, above in (1)
 - e. The amount of material or product used on this project
 - f. Fuel estimate listed on Attachment A will be recorded as a deduction from the full fuel purchase amount shown on the invoice
 - ii. DBE Office Process (Applies only to bulk purchases)
 - Supply/Commodity commitment is received
 - Engineer verifies amount listed on invoice and enters the full amount into spreadsheet
 - c. The amount of credit applied for each project is updated on the spreadsheet until the bulk purchase is exhausted
 - d. Engineer informs contractor when full amount of bulk purchase has been applied

c. Brokers, Transaction Expediters, Packagers, Manufacturers' Representatives

- (1) No portion of the cost of the materials, supplies, services themselves will count for DBE credit. However, WisDOT will evaluate the fees or commissions charged when a prime purchases materials, supplies, or services from a DBE certified firm which is neither a manufacturer nor a regular dealer, namely: brokers, packagers, manufacturers' representatives, or other persons who arrange or expedite transactions.
- (2) Brokerage fees are calculated as 10% of the purchase amount.
- (3) WisDOT may count the amount of fees or commissions charged for assistance in the procurement of the materials and supplies, fees, or transportation charges for the delivery of materials or supplies required on a job site.
- (4) Evaluation of DBE credit includes review of the contract need for the item/service, the sub-contract or invoice for the item/service, and a comparison of the fees customarily allowed for similar services to determine whether they are reasonable.

9. DBE Commitment Modification Policy (Formerly "DBE Replacement Policy")

a. Issuing a Contract Change Order

Any changes or modifications to the contract once executed are considered contract modifications and as such require a change order. In addition, the DBE office must provide consent for reduction, termination, or replacement of subcontractors approved on the DBE Commitment *in advance* of the modification for the prime contractor to receive payment for work or supplies. Additions to the DBE Commitment do not require advance notification of the DBE office. (see below e. DBE Utilization beyond the approved DBE Commitment)

b. Contractor Considerations

- (1) A prime contractor cannot modify the DBE Commitment through reduction in participation, termination, or replacement of a DBE subcontractor listed on the approved DBE Commitment without prior written consent from the DBE Office. This includes, but is not limited to, instances in which a prime contractor seeks to perform work originally designated for a DBE subcontractor with its own forces or those of an affiliate, a non-DBE firm, or with another DBE firm.
- (2) If a prime contractor reduces participation, replaces, or terminates a DBE subcontractor who has been approved for DBE credit toward its contract, the prime is required to provide documentation supporting its inability to fulfill the contractual commitment made to the Department regarding the DBE utilization.
- (3) The Prime Contractor is required to demonstrate efforts to find another DBE subcontractor to perform at least the same amount of work under the contract as the DBE subcontractor that was terminated, to the extent needed to meet the assigned DBE contract goal. When additional opportunity is available by contract modifications, the Prime Contractor must utilize DBE subcontractors that were committed to equal work items, in the original contract.
- (4) In circumstances when a DBE subcontractor fails to complete its work on the contract for any reason, or is terminated from a contract, the Prime Contractor must undertake efforts to maintain its commitment to the assigned DBE goal.
- (5) The DBE subcontractor should communicate with the Prime Contractor regarding its schedule and capacity in the context of the contract. If the DBE firm anticipates that it cannot fulfill its subcontract, they will advise the Prime Contractor and suggest a DBE subcontractor that may replace their services and provide written consent to be released from its subcontract.
 - i. Before the Prime Contractor can request modification to the approved DBE Commitment, the Prime Contractor must:
 - a. Make every effort to fulfill the DBE Commitment by working with the listed DBE subcontractor to ensure that the firm is fully knowledgeable of the Prime Contractor's expectations for successful performance on the contract. Document these efforts in writing.

- b. If those efforts fail, provide written notice to the DBE subcontractor of the Prime Contractor's intent to request to modify the Commitment through reduction in participation, termination, and/or replacement of the subcontractor including the reason(s) for pursuing this action.
- c. Copy the DBE Office on all correspondence related to changing a DBE subcontractor who has been approved for DBE credit on a contract, including preparation and coordination efforts.
- d. Clearly state the amount of time the DBE firm has to remedy and/or respond to the notice of intent to replace/terminate. The DBE must be allowed five days from the date notice was received as indicated by email time stamp or signed certified mail, to respond, in writing. EXCEPTION: The Prime Contractor must provide a verifiable reason for a response period shorter than five days. For example, a WisDOT project engineer or project manager confirms that WisDOT has eliminated an item the DBE subcontractor was contracted for.
- e. The DBE subcontractor must acknowledge the contract modification with written response to the Prime Contractor and the DBE Office. If objecting to the subcontract modification, the DBE subcontractor must outline the basis for objection to the proposed modification, providing sound reasoning for WisDOT to reject the prime's request.

c. Request to Modify DBE Subcontracting Commitment

The written request referenced above may be delivered by email or fax. The request must contain the following:

- (1) Project ID number
- (2) WisDOT Contract Project Engineer's name and contact information
- (3) DBE subcontractor name and work type and/or NAICS code
- (4) Contract's progress schedule
- (5) Reason(s) for requesting that the DBE subcontractor be replaced or terminated
- (6) Attach/include all communication with the DBE subcontractor to deploy/address/resolve work completion

Naming conventions: When emailing files, please use the following language to identify your submission- "Project #, Proposal #, Let date, Business Name, MODIFICATION" Email: DBE Alert@dot.wi.gov + Project Engineer

WisDOT will review the request and any supporting documentation submitted to evaluate if the circumstance and the reasons constitute good cause for replacing or terminating the approved DBE subcontractor.

Good Causes to Replace a DBE subcontractor according to the federal DBE program guidelines {49 CFR part 26.53}

- · The listed DBE subcontractor fails or refuses to execute a written contract
- The listed DBE subcontractor fails or refuses to perform the work of its subcontract in a way consistent with normal industry standards. Provided, however, that good cause does not exist if the failure or refusal of the DBE subcontractor to perform its work on the subcontract results from the bad faith or discriminatory action of the prime contractor
- The listed DBE subcontractor fails or refuses to meet the prime contractor's reasonable, nondiscriminatory bond requirements
- The listed DBE subcontractor becomes bankrupt, insolvent, or exhibits credit unworthiness
- The listed DBE subcontractor is ineligible to work on public works projects because of suspension and debarment proceedings pursuant 2 CFR Parts 180, 215, and 1,200 or applicable state law
- The prime has determined that the listed DBE subcontractor is not a responsible contractor
- The listed DBE subcontractor voluntarily withdraws from the project and provides written notice of its withdrawal
- The listed DBE subcontractor is ineligible to receive DBE credit for the type of work required

• A DBE firm owner dies or becomes disabled with the result that the listed DBE subcontractor is unable to complete its work on the contract.

d. Evaluation and Response to the Request

WisDOT's timely response to the Prime Contractor's request for modification of the approved DBE Commitment will be provided to the prime and the WisDOT project engineer via email.

If WisDOT determines that the Prime Contractor's basis for reduction in participation, replacement, or termination of the DBE subcontractor is not consistent with the good cause guidelines, the DBE office will provide a response via email within 48-hours of receipt of request from the Prime Contractor as indicated by email time stamp. The communication will include: the requirement to utilize the committed DBE, actions to support the completion of the contractual commitment, a list of available WisDOT support services, and administrative remedies, including withholding payment to the prime, that may be invoked for failure to comply with federal DBE guidelines for DBE replacement.

The WisDOT contact for all actions related to modification of the approved DBE Commitment is the DBE Program Engineer who can be reached at DBE_Alert@dot.wi.gov or (414) 335-0413.

e. DBE Utilization beyond the approved DBE Commitment

When the prime or a subcontractor increases the scope of work for an approved DBE subcontractor or adds a DBE subcontractor who was not on the approved form DT1506 or DBE Commitment submitted with bid at any time after contract execution, this is referred to as voluntary DBE contract goal achievement. The contractor must follow these steps to ensure that the participation is accurately credited toward the DBE goal:

- (1) Forward a complete, signed Attachment A form to the DBE Office. A complete Attachment A includes DBE subcontractor contact information, signatures, subcontract value, and description of the work areas to be performed by the DBE. The DBE Office will verify the DBE participation and revise the DBE Commitment based on the email/discussion and the new Attachment A.
- (2) When adding to an existing DBE Commitment, submit a new Attachment A to the DBE Alert mailbox
- (3) OR Submit a final Attachment A to DBE Alert during the Finals Process when Compliance receives notice of "Substantially Complete"

Naming conventions: When emailing files, please use the following language to identify your submission-"Project #. Proposal #. Let date, Business Name, New Attachment A" Email: DBE Alert@dot.wi.gov

Special note on trucking

- DBE truckers added to the sublets in CRCS will be approved without DBE credit (You will see a "N" in CRCS instead of "Y")
- Prime Contractors may enter a "place holder" e.g. \$1000.00, for DBE Trucking in CRCS if the full amount of trucking is unknown for sublet purposes only
- The hiring contractor may obtain the Attachment A with DBE signature included but the **Prime Contractor** must sign the Attachment A before submitting
- DBE truckers need to be added to the DBE commitment once. If the DBE trucker is on the initial commitment (DT1506/E1506) there is no requirement to submit another Attachment A for that trucker for that contract.

10. Commercially Useful Function

- **a.** Commercially Useful Function (CUF) is evaluated after the contract has been executed, while the DBE certified firm is performing contracted work items.
- **b.** The Department uses Form DT1011, DBE Commercially Useful Function Review and Certification to evaluate if the DBE is performing a commercially useful function. WisDOT counts expenditures of a DBE toward the DBE goal only if the DBE is performing a commercially useful function on that contract.

- c. A DBE firm is performing a commercially useful function if the following conditions are met:
 - (1) For contract work, the DBE is responsible for executing a distinct portion of the work and is carrying out its responsibilities by actually performing, managing, and supervising that work.
 - (2) For materials and supplies, the DBE is responsible for negotiating price, determining quality and quantity, ordering, and paying for those materials and supplies.
- d. Offsite Hauling when DBE truck will haul between a pit and plant or location other than the construction site associated with the commitment
 - (1) Indicate Offsite Hauling on Attachment A
 - (2) Discuss offsite hauling at weekly progress meetings with Project Engineer (PE)
 - (3) PE conducts spot checks of pits/plants to verify DBE truck is hauling and/or verifying hauling log
 - (4) Prime should be prepared to submit haul tickets, plant/pit tickets, timecards, and other pertinent documentation if requested by PE or DBE Office

11. Credit Evaluation for DBE Primes

WisDOT calculates DBE credit based on the amount and type of work performed by DBE certified firms for work submitted with required documentation. If the prime contractor is a DBE certified firm, the Department will only count the work that the DBE prime performs with its own forces for DBE neutral credit. The Department will also calculate DBE credit for work performed by any other DBE certified subcontractor, DBE certified supplier, and DBE certified manufacturer on the contract in each firm's approved NAICS code/work areas that are submitted with required documentation. Crediting for manufacturers and suppliers is calculated consistent with Section 8 of this document and 49 CFR Part 26.

12. Joint Venture

A joint venture is an association of a DBE firm and one or more other firms to carry out a single, for-profit business enterprise, for which the parties combine their property, capital, efforts, skills and knowledge, and in which the DBE is responsible for a distinct, clearly defined portion of the work of the contract and whose share in the capital contribution, control, management, risks, and profits of the joint venture are commensurate with its ownership interest. If a DBE performs as a participant in a joint venture, the Department will only credit the portion of the total dollar value of the contract equal to the portion of the work that the DBE performs with its own forces.

13. Mentor-Protégé

- **a.** If a DBE performs as a participant in a mentor-protégé agreement, the Department will credit the portion of the work performed by the DBE protégé firm.
- **b.** DBE credit is evaluated and confirmed by the DBE Office for any contracts on which the mentor-protégé team identifies itself to the DBE Office as a current participant of the Mentor-Protégé Program.
 - (1) DBE credit may only be awarded to a non-DBE mentor firm for using its own protégé firm for less than one half of its goal on any contract; and
 - (2) Not award DBE credit to a non-DBE mentor firm for using its own protégé firm for more than every other contract performed by the protégé firm.
- **c.** A DBE protégé firm may be eligible for conditional NAICS code extension for training with the mentor. Request permission from the DBE Office- Certification area.
- **d.** Refer to WisDOT's Mentor-Protégé guidelines for guidance on the number of contracts and amount of DBE credit allowed on WisDOT projects.

14. Use of Joint Checks

The use of joint checks is allowable if it is a commonly recognized business practice in the material industry. A joint check is defined as a two-party check between a DBE subcontractor, a prime contractor, and the regular dealer or materials supplier who is neither the prime nor an affiliate of the prime. Typically, the prime contractor issues one check as payor to the DBE subcontractor and to the supplier jointly (to guarantee payment to the supplier) as payment for the material/supplies used by the DBE firm in cases where the DBE subcontractor and materials have been approved for DBE credit. The DBE subcontractor gains the opportunity to establish a direct contracting relationship with the supplier to potentially facilitate a business rapport that results in a line of credit or increased partnering opportunities.

The cost of material and supplies purchased by the DBE firm is part of the value of work performed by the DBE to be counted toward the goal. To receive credit, the DBE firm must be responsible for negotiating price, determining quality and quantity, ordering the materials, and installing (where applicable) and "paying for the material itself." See 49 CFR 26.55(c)(1).

The approval to use joint checks constitutes a commitment to provide further information to WisDOT, upon request by staff. WisDOT will allow the use of joint checks when the following conditions are met:

- **a.** The Prime Contractor must request permission to use joint checks from the DBE Office by submitting the Application to Use Joint Checks.
 - (1) Request should be made when the DBE Commitment or the Request to Sublet is submitted; the request will not be considered if submitted after the DBE Subcontractor starts its work.
 - (2) Approval/Permission must be granted prior to the issuance of any joint checks.
 - (3) The payment schedule for the supplier must be presented to the DBE office before the first check is issued.
 - (4) The joint check for supplies must be strictly for the cost of approved supplies.
- b. The DBE subcontractor is responsible for furnishing and/or installing the material/work item and is not an 'extra participant' in the transaction. The DBE firm's role in the transaction cannot be limited solely to signing the check(s) to release payment to the material supplier. At a minimum, the DBE subcontractor's tasks should include the following:
 - (1) The DBE subcontractor (not the prime/payor) negotiates the quantities, price, and delivery of materials.
 - (2) The DBE subcontractor consents to sign/release the check to the supplier by signing the <u>Application to Use</u> <u>Joint Checks</u> after establishing the conditions and documentation of payment within the subcontract terms or in a separate written document.
- c. The Prime contractor/payor acts solely as a guarantor.
 - (1) The Prime Contractor agrees to furnish the check used for the payment of materials/supplies under the contract.
 - (2) The prime contractor/payor cannot require the subcontractor to use a specific supplier or the prime contractor's negotiated unit price.

15. Payment

Costs for conforming to this Additional Special Provision (ASP) and any associated DBE requirements are incidental to the contract.

Appendix A Substantive Conversation Guidelines

The substantive conversation is critical to all bidders' demonstration of good faith effort to meet the DBE goal prior to bid opening. Relationship building between primes and subcontractors is crucial to DBE goal attainment. Responsible bidders seek to build rapport with potential DBE subcontractors to understand capacity, areas of expertise, and assess contracting feasibility. Bidders who compete for WisDOT contracts are specialty contractors responding to a growing and changing contract environment. Just as these specialists are responsible for care of the roads, they are likewise responsible for contributing to the health of the industry. The substantive conversation drives collaboration that will build industry health and capacity. The following is intended to provide guidance for such discussions but is not an exhaustive list. Contractors are encouraged to incorporate their existing strategies for cultivating business relationships as well.

Prior to Bid Opening- this discussion should happen as early as possible (WisDOT advertisements are released weeks prior to each Let)

- 1. Determine DBE subcontractor's interest in quoting
- 2. If response indicates inexperience with quoting- offer support/assistance to the DBE in understanding the industry including fundamentals a subcontractor needs to know, required reading and/or resources.
- 3. Assess their interest and experience in the road construction industry by asking questions such as:
 - Have you competed for other WisDOT contracts? Ratio of competed/to wins
 - Have you performed on any transportation industry contracts (locally or with other states)?
 - What the largest contract you've completed?
 - Have you worked in the industry: apprentice, journeyman, safety, inspection etc.?
 - Does this project fit into your schedule? Are you working on any contracts now?
 - Have you reviewed a copy of the plans? Are you comfortable performing within the scope and quantity considerations of this contract?
 - What region do you work in? Home base?
 - Which line items are you considering?
 - Have you read/are you familiar with WisDOT Standard Specifications? Construction Material Manual?
 - Do you understand where your work fits in the project schedule, project phases?

Following Bid Opening- this discussion can happen at any time

- 1. After reviewing their quote, note the following in your discussion:
 - Does the quote look complete? Irregular?
 - Are there errors in the quote? Are items very high or very low?
 - In general, does the quote look competitive?
- 2. Questions and Advice for the bidder to share with the potential DBE subcontractor:
 - What line items would typically be in a competitive quote for a subcontractor of their specialty?
 - How many employees and what is their role/experience/expertise in your firm?
 - Do you have resources for labor (union member, family-based, community-resourced) and capital (banking relationship, bond agent, CPA)?
 - Where have you worked: cities, states, government, commercial, residential/private sector, etc. Explain similarities or differences.
 - Refer them to reliable, trusted, industry resources that can educate or connect them to relevant resources, education/certification resources, more appropriate contract opportunities.
 - Discussion about prime contract and subcontract liability, critical path items, contract quantities, schedule risks, and potential profit/loss (for upcoming known projects or in general).
 - Discussion of bonding, insurance, and overall business risk considerations.

Appendix B

Sample Contractor Solicitation Letter Page 1 (This sample is provided as a guide, not a formatting requirement)

DBE Solicitation - [Month] [Day], [Year] WisDOT Bid Letting

- Attention all DBEs. [Prime Contractor] is actively seeking your quote for the [Month][Day], [Year] Bid Letting. [Prime Contractor] is considering bidding on the projects listed on page 2 as a prime contractor. Please see page 2 for instructions and the sub-contractable opportunities for each proposal.
- **Does [Prime Contractor] accept quotes in areas we might self-perform?** Yes, we do! We support this federal rule and (if needed) we consider areas we might self-perform an opportunity to provide in the field assistance and training if we award your quote.
- Where can DBEs find the plans, specifications & addenda? Please visit [Prime Contractor's] plan room [LINK] or on WisDOT's Highway Construction Contract Information HCCI website: Wisconsin Department of Transportation Highway Construction Contract Information (wisconsindot.gov). This same website can be checked for the contract status.
- **What should your quote include?** All the costs required to complete the items you propose to perform including labor, equipment, material, and related bonding or insurance. The quote should also note items that you are DBE certified to perform, tied items, and any special terms. Please use page 2 as your cover sheet for your quote.
- Do you have a question regarding bonding, credit, insurance, equipment, or supplies/materials? We welcome all DBE questions! Please call [Prime Contractor] and ask to speak with [Contact]. [Prime Contractor] can provide basic information as well as a referral to a trusted industry partner for insurance and bonding needs.

When are quotes due?

- [Month] [Day], [Year] at [Time]. We accept quotes via SBN, email, or fax. Please make every effort to have your quotes in by this time or earlier. Quality check your quote so it includes the correct letting date, project ID, proposal number, unit price and extension.
- Who can DBEs contact for questions, information, clarification or for a quote evaluation? [Project Manager Name] [Phone] [Email]. If you are quoting [Prime Contractor] for the first time, we encourage you to come meet with us in person to discuss the project. Our office hours are 7:30 a.m. 5:00 p.m. On bid day, we are in the office by 6:30 a.m.

Why partner with [Prime Contractor]?

DBE partnership is a core part of [Prime Contractor's] mission. Including DBEs at the beginning of each project is essential in the success of each project. We consider DBEs to be important industry partners who bring dedication and knowledge at various stages during construction. We are proud to be an industry leader with our DBE partnership. Your success as a DBE is our success.

Please check all that apply:

Signs/Posts/Markers

Survey/Staking

Yes, we will be quoting the projects & items listed below

Please take our name off your monthly DBE contact list

No, we are not interested in quoting on the letting or its items referenced below

Sample Contractor Solicitation Letter Page 2

(This sample is provided as a guide, not a formatting requirement)

REQUEST FOR QUOTE

[Prime Contractor] Letting Date: [Month] [Day], [Year] Project IDs: 1234-56-00 (Proposal #1) & 1234-01-78 (Proposal #6)

| rime Contractor Contact: | DBE: | |
|--------------------------------|----------------------------------------|--------------------------------|
| none: | | |
| mail: | | |
| Please circle the proposals an | nd items you will be quoting below and | d contact us with any question |
| Proposal | 1 | 6 |
| County | Dane County | Crawford County |
| Clearing & Grubbing | X | Х |
| Dump Truck Hauling | X | Х |
| Curb/Gutter/Sidewalk | X | |
| Erosion Control Items | | Х |
| Excavation | X | Х |
| Pavement Marking | | Х |
| Traffic Control | X | |
| Sawing | X | Х |
| QMP, Base | | Х |
| Pipe Underdrain | X | |
| Landscape | | Х |
| Beam Guard | X | |
| Electrical | X | |

Again, please make every effort to have your quotes into our office by time deadline prior to the letting date.

X

X

Sample Contractor Solicitation Email - Simplified

(This sample is provided as a guide, not a formatting requirement)

ATTENTION DBEs

- [Prime Contractor] specializes in municipal projects in the XX Region(s)
- We have successfully competed for and completed XX WisDOT projects over the past XX years
- Consider [Prime Contractor] your partner on WisDOT Projects

[Prime Contractor] is seeking <u>your</u> subcontractor quote for the XX/XX/20XX WisDOT bid letting on the below projects:

| Project | Proposal | County | Region |
|------------|----------|----------|--------|
| 1234-56-00 | 2 | Dane | SW |
| 1234-01-78 | 6 | Crawford | SW |

- Please review the attachments [attach Solicitation Letter] and respond with your intent to quote (or not) along with the work items you are interested in performing and respond via fax or email by <u>date</u>. The quote should note items that you are DBE certified to perform, tied items, and any special terms. Please include labor, equipment, material, and related bonding or insurance.
- If you have any questions regarding bonding, credit, insurance, equipment and/or materials/supplies, please feel free to call [Prime Contractor] and ask for [Contact]. (Include if your company is willing to answer these types of DBE questions)
- o Plans and Specifications can be found: WisDOT HCCI Website: List webpage where plans are located
- If you do choose to quote, please make every effort to have your quote into our office by <u>time and date.</u>
 Make sure the correct letting date, project number, unit price and extension are included in your quote.
- Should you have questions regarding the mentioned project, please call our office at (414) 555-5555 and we will direct you to the correct estimator/project manager.
 Our office hours are 7:30 a.m. 5:00 p.m.

Thank you - we look forward to working with your company on this project!

Prime Contractor Project Manager

Direct: 414-555-555 Cell: 414-555-556

Sample Contractor Solicitation Email to non-DBE WisDOT Subcontractors -Simplified

(This sample is provided as a guide, not a formatting requirement)

ATTENTION WISDOT SUBCONTRACTORS

[Prime Contractor] is considering bidding on the below projects for the XX/XX/20XX WisDOT Bid Letting:

| Project | Proposal | County | Region | DBE Goal |
|------------|----------|---------|--------|----------|
| 1234-56-00 | 2 | Dodge | sw | 6.00% |
| 1234-01-78 | 11 | Adams | NC | 3.00% |
| 1234-00-99 | 20 | Buffalo | NW | 5.00% |
| 1234-00-98 | 33 | Portage | NC | 6.00% |

The above projects have DBE goals and [Prime Contractor] is committed to DBE inclusion with every project. As such, we are requesting:

- All WisDOT Subcontractors to **solicit and utilize** DBEs in your quotes.
- DBE participation can be achieved through purchasing materials from DBE suppliers, using DBE subcontractors and/or DBE trucking firms or any combination of these.
- If there is an opportunity to untie an item in your quote so a DBE can be utilized, please look for those opportunities as well.
- Your quote will be evaluated based on the amount of DBE participation your company is able to provide when compared to other quotes for the same work.

If you do choose to quote, please make every effort to have your quote into our office by time and date. Please submit all quotes to [Email]. Make sure the correct letting date, project number, unit price and extension are included in your quote.

Should you have guestions regarding the mentioned project, the Project Manager contact is: [Name] [Phone Number] [Email]

Thank you for utilizing DBEs who are trusted industry partners with WisDOT projects.

Prime Contractor Project Manager Direct: 414-555-555 Cell: 414-555-556

Page 19 of 36

Appendix C Small Business Network (SBN) Overview

The Small Business Network is a part of the Bid Express® service that was created to ensure that prime bidders have a centralized online location to find subs - including small and disadvantaged business enterprises (DBEs). It is available for prime bidders to use as part of their Basic Service subscription. Within the Small Business Network, **Prime Contractors** can:

- 1. Easily select proposals, work types and items:
 - a. After adding applicable work types, select items that you wish to quote. Enter the sub-quote quantities and add comments, if desired. Adding or removing items and work types can be done quickly. If needed, you can save the sub-quote for later completion.
- 2. Create sub-quotes for the subcontracting community:
 - a. Create sub-quotes with ease using the intuitive sub-quote creator. In seven short steps, you can rapidly create a custom sub-quote directed to all subcontractors that bid on the applicable work types. Steps include: provide contact information and sub-quote expiration date, select letting and proposal, add work types and items, specify terms and conditions, upload attachments, and select vendors.
 - b. Create a sub-quote to send to subcontractors or suppliers that lists the items in a proposal that you want quoted
 - c. Create an unlimited number of sub-quotes for items you want quoted, and optionally mark them as a DBE preferred request.
 - d. Add attachments to sub-quotes.
- 3. View sub-quote requests & responses:
 - a. After logging into the Bid Express service, you can quickly review all of your sub-quote requests and all unsolicited sub-quote requests from subcontractors. To simplify the Small Business Network home screen, sub-quote requests can be hidden with one click if they are not applicable.
 - b. View or receive unsolicited sub-quotes that subcontractors have posted, complete with terms, conditions and pricing.
- 4. View Record of Subcontractor Outreach Effort:
 - a. For each sub-quote produced, a *Record of Subcontractor Outreach Effort* is generated that shows the response statistics for a particular sub-quote. If accepted by the letting agency, this report may serve as proof of a "Good Faith" effort in reaching out to the DBE community.
 - b. Easily locate pre-qualified and certified small and disadvantaged businesses.
 - c. Advertise to small and disadvantaged businesses more efficiently and cost effectively.
 - d. Document your interactions with subs/DBEs by producing an Outreach Report (may be accepted as proof of DBE outreach at the discretion of each agency).

The Small Business Network help small businesses learn more about opportunities, compete more effectively, network with other contractors and subcontractors, and win more jobs. The DBE will provide free SBN accounts to DBEs when requested. Use DBE_Alert@dot.wi.gov to request an account. **DBE firms can:**

- 1. View and reply to sub-quote requests from primes:
 - a. After logging into the Bid Express service, you can quickly review all incoming sub-quote requests and all unsolicited sub-quotes created by your company. Receive notifications by selected work type. To simplify on the Small Business Network home screen, sub-quote requests can be filtered by work types relevant to your interests or hidden with one click if they are not applicable.
- 2. Select items when responding to sub-quote requests from primes:
 - a. You have the freedom to choose and price any number of items when responding to a sub-quote request. Quantities can be modified, and per-item comments are also available.
 - b. View requests for sub-quotes for work that primes have posted for projects they are bidding, add your pricing, terms, and conditions, and submit completed sub-quotes to the requesting primes. c. Add attachments to a sub-quote.
- 3. Create and send unsolicited sub-quotes to specific contractors:
 - a. Create unsolicited sub-quotes with ease using the intuitive sub-quote creator. In eight short steps, you can rapidly create a custom sub-quote directed at any number of specific vendors of your choosing. Steps include: provide contact information and sub-quote expiration date, select letting and proposal, add work types and items, specify terms and conditions, upload attachments, and select vendors.
- 4. Easily select and price items for unsolicited sub-quotes:
 - a. After adding applicable work types, select items that you wish to quote. The extended price calculates automatically, cutting out costly calculation errors. Comments can be provided on a per-item basis as well.
 - b. Create an unsolicited sub-quote that lists the items from a proposal that you want to quote, include pricing, terms and conditions, and send it to selected prime/plan holder.
 - c. Add attachments to a sub-quote.
 - d. Add unsolicited work items to sub-quotes that you are responding to.
- 5. Easy Access to Valuable Information
 - a. Receive a confirmation that your sub-quote was opened by a prime.
 - b. View Bid Tab Analysis data from past bids, including the high, average and low prices of items.
 - c. View important notices and publications from DOT targeted to small and disadvantaged businesses.
- 6. Accessing Small Business Network for WisDOT contracting opportunities
 - a. If you are a contractor not yet subscribing to the Bid Express service, go to **www.bidx.com** and select "Order Bid Express." The Small Business Network is a part of the Bid Express Basic Service.

Appendix D

Good Faith Effort Evaluation Measures by categories referenced in DBE regulations

Bidders must demonstrate that they took all necessary and reasonable steps to achieve the assigned DBE contract goal. For each contract, all bidders must submit documentation indicating the goal has been met <u>or</u> if falling short of meeting the assigned goal, must request a DBE Goal Waiver and document all efforts employed to secure DBE subcontractor participation on Form DT1202.

DBE staff analyze the bidder's documented good faith efforts to determine if action taken was sufficient to meet the goal. Sufficiency is measured contract-by-contract. WisDOT evaluates active and aggressive efforts, quality, quantity, scope, intensity, and appropriateness of the bidder's efforts as a scale of the principles of Good Faith outlined in 49 CFR Part 26, Appendix A. Additional emphasis is placed on the bidder's demonstration of timely submission of documentation and communication with DBE subcontractors, and business development initiatives undertaken to support DBE firm growth.

The following is a sample of good faith effort activities that are rated according to the accompanying rubric. Contractors are encouraged to identify additional activities that align with their business type(s).

- Personal, tailored solicitation to firms that specialize in work types planned or desired for subcontracting
- Follow up to initial solicitation via email or phone
- Substantive conversation including topics such as contract liability, critical path work items, schedule risks, and potential profit/loss
- SBN utilization including posting quotes
- Review and response to DBE quotes including provision of information about plans, specifications, and requirements as applicable
- Documentation requesting subcontractors support DBE goal by solicitation and inclusion of DBE subcontractor quotes
- Responsive and timely submission of organized documentation
- Analysis of number of DBE firms who do work types that you typically subcontract
- Analysis of number of DBE firms who reside in geographical areas where prime seeks work
- Analysis of firms who express interest in bidding/quoting including the number of firms who declined your solicitation
- Reference check of DBE subcontractor work or training (documentation of questions and response required)
- Number of different efforts undertaken to meet the assigned DBE goal as documented in accompanying Form DT1202
- Submission of all DBE quotes received matched with a variety of work to be performed by DBEs
- Number and names of DBE firms provided written advice, or referral to industry-specific business development resources
- Overall pattern of DBE utilization on all WisDOT contracts which may include contracting with municipalities
- Documentation of resources expended to meet assigned DBE goal (#of hours, staff titles, average pay rate, actions taken)
- Analysis of subcontractable work items to be completed by prime beyond prime contractor's 30%
- Risk analysis of work items that are typically in tied quotes that could be unbundled
- List of contract work items in smallest economically feasible units, identifying schedule impact
- Submission of a Gap Analysis identifying DBE skillset and/or industry needs
- Staff training in EEO and Civil Rights laws as documented in training logs
- Written Capacity Assessment completed with DBE firm documenting its ability to perform the work quoted
- DBE engagement efforts beyond simple solicitation that include a substantive discussion, initiated as early in the acquisition process as possible (points added for each day prior to letting)
- Outreach and marketing efforts with minority, women, and veteran-focused organizations at least 10 days prior to bid opening
- Active involvement in WisDOT's Business Development Program, TrANS training, facilitated networking efforts, workshops
- Customized teaching/training efforts for future opportunities with DBE subcontractor, contract specific and/or annually
- Introduction and reference provided for DBE subcontractor to a prime who has not previously contracted with the DBE firm
- Prime utilization of a DBE subcontractor the prime has not contracted with previously
- Written referral/recommendation to bond/insurance agents, manufacturer, supplier
- Documented efforts fostering DBE participation through administrative and/or technical assistance
- Evidence of negotiation with the DBE firm about current and future Let opportunities
- Recommendation of local and state services that support small business and access to opportunity: DOA, SBA, WEDC, WPI, etc.
- Advice on bonding, lines of credit, or insurance as required to complete the items quoted and contract requirements.
 Page 22 of 36

GFE Evaluation Rubric – Phase 1 – Initial Review

| DT1202 | Examples | Rating | OBOEC Feedback |
|----------------------------------------------------------------------------------------------------------------------------------|---------------------------------------------------------------------------------------------------------------------------------------------------------------------------------------------------------------------------------------------------------------------------------------------------------------------------------------------|--------|----------------|
| Solicitation Documentation | Identify all reasonable and available activities performed to solicit the interest of all certified DBEs who have capacity and ability to perform work on the project. Such as: Updated solicitation letter and email, timely solicitation, and follow-up, and/or utilized various methods to communicate solicitation (ex: letter, email, | | |
| Selected Work Items | publication, posting and/or website) All work items are broken out into economically feasible | | |
| Documentation | units to facilitate DBE participation. | | |
| | Such as: Selected work items are <u>specific</u> to each proposal and clearly identified in all solicitation(s) | | |
| Documentation of Project Information provided to Interested DBEs | Provide interested DBEs with adequate information about the plans, specifications, and any other contractual requirements in a timely manner to assist DBEs in response to solicitation. | | |
| | Such as: Project information is clearly identified in all solicitation(s) | | |
| Documentation of Negotiation with Interested DBEs | Provide sufficient evidence demonstrating that good faith negotiations took place during the bid letting. | | |
| | Such as: Documented attempts with DBEs or on behalf of DBEs to increase DBE participation | | |
| Documentation of Sound Reason for Rejecting DBEs | Provide sufficient evidence demonstrating that DBEs are rejected for sound reasons. | | |
| | Such as: Detailed and thoughtful analysis that considers both the percentage and dollar difference when rejecting a DBE including past performance, relevant business experience and stability, safety record, business ethic and integrity, technical capacity, and other tangible factors. | | |
| Documentation of Assistance to Interested DBEs- bonding, credit, insurance, equipment, supplies/materials | Documented assistance in both solicitation(s) and outreach to DBEs. | | |
| Documentation of Outreach to Minority, Women, and Community organizations and other DBE Business Development Support | Effectively use the services of minority, women, and community organizations as well as contractors' groups, local, state, and federal business assistance offices and organization that provide assistance in recruiting and supporting DBEs, as well participation in activities that support DBE business development. | | |
| | Such as: Variety of activities that translate into meaningful DBE participation | | |
| Documentation of other GFE activities | Such as: Used DT1202 Excel Workbook, Diversity & Inclusion company policy, Mentor-Protégé participant, awarded neutral DBE after bid submission, included company GFE overview/strategy information and/or company website highlights DBE opportunities and participation | | |
| Overall Demonstration of GFE | F | | |
| | | 1 | |

GFE EVALUATION RATING LEGEND – PHASE 1 – Initial Review

Documentation provided by bidder is evaluated and rated on the rubric. Bidders should include activities characterized by the following types of effort:

ACTIVE & AGGRESSIVE: Demonstrated through engaged and assertive activity

QUALITY: Demonstrated through essential character of conscientious and serious activity

QUANTITY: Demonstrated through a measurable number of activities

SCOPE & INTENSITY: Demonstrated through a rigorous approach to an appropriate and purposeful range of activities

TIMING: Demonstrated through engagement efforts beyond simple solicitation, initiated early in the process

GFE EVALUATION - PHASE 2 - Team Review

GFE Team completes:

- Review of activities included on the rubric
- Review of the intent to award and sound reasoning submitted by Prime
- Bid analysis to confirm if any bid submitted met the DBE goal
- Review average of other bidders DBE goal achievement
- Team review of combined efforts documented in Phase 1 and 2 constitute final GFE determination

Rating Scale:

GFE Approval:

Bona Fide = 6 or more categories color coded green.

Genuine effort characterized by sincere and earnest activities - "Solicitation" and "Sound Reasoning" must be green

GFE Approval:

Sufficient = 5 or more categories color coded green or yellow

Adequate effort documented with a variety of quality activities – "Solicitation" and "Sound Reasoning" must be green or yellow

GFE Denial:

Pro Forma efforts = 4 or less categories color coded green or yellow. Perfunctory effort characterized by routine or superficial activities

Green = Exceeds expectations

Yellow = Meets expectations

Red = Areas in need of attention and/or absence of documentation

See OBOEC Rubric Analysis Feedback

Excerpt from Appendix A to 49 CFR Part 26:

V. In determining whether a bidder has made good faith efforts, it is essential to scrutinize its documented efforts. At a minimum, you must review the performance of other bidders in meeting the contract goal. For example, when the apparent successful bidder fails to meet the contract goal, but others meet it, you may reasonably raise the question of whether, with additional efforts, the apparent successful bidder could have met the goal. If the apparent successful bidder fails to meet the goal but meets or exceeds the average DBE participation obtained by other bidders, you may view this, in conjunction with other factors, as evidence of the apparent successful bidder having made good faith efforts. As provided in §26.53(b)(2)((vi), you must also require the contractor to submit copies of each DBE and non-DBE subcontractor quote submitted to the bidder when a non-DBE subcontractor was selected over a DBE for work on the contract to review whether DBE prices were substantially higher; and contact the DBEs listed

| GFE RUBRIC ANALYSIS | | |
|--------------------------------------------------------------------|-------------------------|--|
| OBOEC DECISION | APPROVAL OR DENIAL | |
| | | |
| Prime Contractor | | |
| Proposal | | |
| Project | | |
| Bid Letting | | |
| DBE Goal Amount | | |
| DBE Goal Amount Achieved | | |
| Bid Analysis | | |
| Goal % | Achieved % | |
| Apparent Low Bidder | % | |
| Bidder B | | |
| Bidder C | | |
| Average of OTHER Bidders (Not including Apparent Low Bidder) | | |
| DBE Quotes Received | | |
| DBE Quotes Awarded | | |
| DBE Quote(s) Rejected | Rejected Quote Analysis | |
| | | |
| | | |
| DBE Quote(s) Awarded | Awarded DBE Amount | |
| | | |
| | | |
| | | |

Appendix E Good Faith Effort Best Practices

This list is not a set of requirements; it is a list of potential strategies

Primes

- > Prime contractor open houses inviting DBE firms to see the bid "war room" or providing technical assistance.
- Participate in speed networking and mosaic exercises as arranged by DBE office.
- Host information sessions not directly associated with a bid letting.
- Participate in a formal mentor protégé or joint venture with a DBE firm.
- Participate in WisDOT advisory committees i.e. TRANSAC, or Mega Project committee meetings.
- Facilitate a small group DBE 'training session' clarifying how your firm prepares for bid letting, evaluates subcontractors, preferred qualifications, and communication methods.
- > Encourage subcontractors to solicit and highlight DBE participation in their quotes to you.
- Quality of communication, not quantity creates the best results. Contractors should be thorough in communicating with DBE firms before the bid and provide any assistance requested to assure best possible bid.

DBE

- ➤ DBE firms should contact primes as soon as possible with questions regarding their quotes or bid; seven days prior is optimal.
- Continually check for contract addendums on the HCCI website through the Thursday prior to letting to stay abreast of changes.
- Review the status of contracts on the HCCI website reviewing the 'apparent low bidder' list and bid tabs at a minimum.
- Prepare a portfolio or list of related projects and prime and supplier references; be sure to note transportation related projects of similar size and scope, firm expertise and staffing.
- Participate in DBE office assessment programs.
- Participate on advisory and mega-project committees.
- Sign up to receive the DBE Contracting Update.
- Consider membership in relevant industry or contractor organizations.
- Active participation is a must. Quote as many projects as you can reasonably work on; quoting the primes and bidding as a prime with the Department are the only ways to get work.

Appendix F Good Faith Effort Evaluation Guidance Appendix A of 49 CFR Part 26

I. When, as a recipient, you establish a contract goal on a DOT-assisted contract for procuring construction, equipment, services, or any other purpose, a bidder must, in order to be responsible and/or responsive, make sufficient good faith efforts to meet the goal. The bidder can meet this requirement in either of two ways. First, the bidder can meet the goal, documenting commitments for participation by DBE firms sufficient for this purpose. Second, even if it doesn't meet the goal, the bidder can document adequate good faith efforts. This means that the bidder must show that it took all necessary and reasonable steps to achieve a DBE goal or other requirement of this part which, by their scope, intensity, and appropriateness to the objective, could reasonably be expected to obtain sufficient DBE participation, even if they were not fully successful.

II. In any situation in which you have established a contract goal, Part 26 requires you to use the good faith efforts mechanism of this part. As a recipient, you have the responsibility to make a fair and reasonable judgment whether a bidder that did not meet the goal made adequate good faith efforts. It is important for you to consider the quality, quantity, and intensity of the different kinds of efforts that the bidder has made, based on the regulations and the guidance in this Appendix.

The efforts employed by the bidder should be those that one could reasonably expect a bidder to take if the bidder were actively and aggressively trying to obtain DBE participation sufficient to meet the DBE contract goal. Mere pro forma efforts are not good faith efforts to meet the DBE contract requirements. We emphasize, however, that your determination concerning the sufficiency of the firm's good faith efforts is a judgment call. Determinations should not be made using quantitative formulas.

- III. The Department also strongly cautions you against requiring that a bidder meet a contract goal (i.e., obtain a specified amount of DBE participation) in order to be awarded a contract, even though the bidder makes an adequate good faith efforts showing. This rule specifically prohibits you from ignoring bona fide good faith efforts.
- IV. The following is a list of types of actions which you should consider as part of the bidder's good faith efforts to obtain DBE participation. It is not intended to be a mandatory checklist, nor is it intended to be exclusive or exhaustive. Other factors or types of efforts may be relevant in appropriate cases.
- A. (1) Conducing market research to identify small business contractors and suppliers and soliciting through all reasonable and available means the interest of all certified DBEs that have the capability to perform the work of the contract. This may include attendance at pre-bid and business matchmaking meetings and events, advertising and/or written notices, posting of Notices of Sources Sought and/or Requests for Proposals, written notices or emails to all DBEs listed in the State's directory of transportation firms that specialize in the areas of work desired (as noted in the DBE directory) and which are located in the area or surrounding areas of the project.
- (2) The bidder should solicit this interest as early in the acquisition process as practicable to allow the DBEs to respond to the solicitation and submit a timely offer for the subcontract. The bidder should determine with certainty if the DBEs are interested by taking appropriate steps to follow up initial solicitations.

- B. Selecting portions of the work to be performed by DBEs in order to increase the likelihood that the DBE goals will be achieved. This includes, where appropriate, breaking out contract work items into economically feasible units (for example, smaller tasks or quantities) to facilitate DBE participation, even when the prime contractor might otherwise prefer to perform these work items with its own forces. This may include, where possible, establishing flexible timeframes for performance and delivery schedules in a manner that encourages and facilitates DBE participation.
- C. Providing interested DBEs with adequate information about the plans, specifications, and requirements of the contract in a timely manner to assist them in responding to a solicitation with their offer for the subcontract.
- D. (1) Negotiating in good faith with interested DBEs. It is the bidder's responsibility to make a portion of the work available to DBE subcontractors and suppliers and to select those portions of the work or material needs consistent with the available DBE subcontractors and suppliers, so as to facilitate DBE participation. Evidence of such negotiation includes the names, addresses, and telephone numbers of DBEs that were considered; a description of the information provided regarding the plans and specifications for the work selected for subcontracting; and evidence as to why additional Agreements could not be reached for DBEs to perform the work.
- (2) A bidder using good business judgment would consider a number of factors in negotiating with subcontractors, including DBE subcontractors, and would take a firm's price and capabilities as well as contract goals into consideration. However, the fact that there may be some additional costs involved in finding and using DBEs is not in itself sufficient reason for a bidder's failure to meet the contract DBE goal, as long as such costs are reasonable. Also, the ability or desire of a prime contractor to perform the work of a contract with its own organization does not relieve the bidder of the responsibility to make good faith efforts. Prime contractors are not, however, required to accept higher quotes from DBEs if the price difference is excessive or unreasonable.
- E. (1) Not rejecting DBEs as being unqualified without sound reasons based on a thorough investigation of their capabilities. The contractor's standing within its industry, membership in specific groups, organizations, or associations and political or social affiliations (for example union vs. non-union status) are not legitimate causes for the rejection or non-solicitation of bids in the contractor's efforts to meet the project goal. Another practice considered an insufficient good faith effort is the rejection of the DBE because its quotation for the work was not the lowest received. However, nothing in this paragraph shall be construed to require the bidder or prime contractor to accept unreasonable quotes in order to satisfy contract goals.
- (2) A prime contractor's inability to find a replacement DBE at the original price is not alone sufficient to support a finding that good faith efforts have been made to replace the original DBE. The fact that the contractor has the ability and/or desire to perform the contract work with its own forces does not relieve the contractor of the obligation to make good faith efforts to find a replacement DBE, and it is not a sound basis for rejecting a prospective replacement DBE's reasonable quote.
- F. Making efforts to assist interested DBEs in obtaining bonding, lines of credit, or insurance as required by the recipient or contractor.
- G. Making efforts to assist interested DBEs in obtaining necessary equipment, supplies, materials, or related assistance or services.

H. Effectively using the services of available minority/women community organizations; minority/women contractors' groups; local, State, and Federal minority/women business assistance offices; and other organizations as allowed on a case-by-case basis to provide assistance in the recruitment and placement of DBEs.

V. In determining whether a bidder has made good faith efforts, it is essential to scrutinize its documented efforts. At a minimum, you must review the performance of other bidders in meeting the contract goal. For example, when the apparent successful bidder fails to meet the contract goal, but others meet it, you may reasonably raise the question of whether, with additional efforts, the apparent successful bidder could have met the goal. If the apparent successful bidder fails to meet the goal, but meets or exceeds the average DBE participation obtained by other bidders, you may view this, in conjunction with other factors, as evidence of the apparent successful bidder having made good faith efforts. As provided in §26.53(b)(2)((vi), you must also require the contractor to submit copies of each DBE and non-DBE subcontractor quote submitted to the bidder when a non-DBE subcontractor was selected over a DBE for work on the contract to review whether DBE prices were substantially higher; and contact the DBEs listed on a contractor's solicitation to inquire as to whether they were contacted by the prime. Pro forma mailings to DBEs requesting bids are not alone sufficient to satisfy good faith efforts under the rule.

VI. A promise to use DBEs after contract award is not considered to be responsive to the contract solicitation or to constitute good faith efforts.

[79 FR 59600, Oct. 2, 2014]

Appendix G

(SAMPLE) Forms DT1506 and DT1202

Official Form DT1506 can be found here: https://wisconsindot.gov/Documents/formdocs/dt1506.pdf

| COMMITMENT TO SU | | | er- | - | | Departme | | sportation |
|---------------------------------------------------------------------|--------------------|---------------------------|--------------------|----------------------------------|----------------------|-------------|----------------------|------------|
| DT1506 12/2021 s.84.06(2) | | | 0.50 | Project ID: Proposal # | | | | |
| Prime Contractor: County: | | | | Letting Date: | | | | |
| This contract requires that a spec | rified percentage | of the work be subcontra | cted to a | Total \$ Value of | | | | |
| disadvantaged business enterprised described in ASP-3. The submitts | se and that this i | nformation be submitted a | as utes vour | Prime Contract: DBE Contract Go | _ <u>\$_</u> nal: | % | | |
| DBE commitment. Include Attach | ment A for DBE | s included on commitmen | t. | DBE Goal Achiev | - | 0.00% | | |
| This form must be complete | d and returne | d for this proposal. S | | | | | | |
| 1. DBE Firm | 2. Work or Ite | ms to be subcontracted | 3. Supplier Y/N | 4. Trucking Only | 5. DBE I Subcont | | 6. DBE / for Cred | |
| | | | | O# L# | | | | |
| | | | | O# L# | | | | |
| | | | | O# L# | | | | |
| | | | | O# L# | | | | |
| | | | | 0# | | | | |
| | | | | L# O# | | | | |
| | | | | L# O# | | | | |
| | | | | L# | | | | |
| | | | | O# L# | | | | |
| | | | | O# L# | | | | |
| | | | | O# L# | | | | |
| | | | | O# L# | | | | |
| | | | | 0# | | | | |
| | | | | L# O# | | | | |
| | | | | L# O# | | | | |
| | | | | L# O# | | | | |
| | | | | L# | | | | |
| | | | | O# L# | | | | |
| | | | | O# L# | | | | |
| | | | | O# L# | | | | |
| | | | | O# L# | | | | |
| | | | | 0# | | | | |
| | | | | L# O# | | | | |
| | | | | L# O# | | | | |
| | | | | L# | | | | |
| | | | | | \$ | 0.00 | \$ | 0.00 |
| Government L Approved Ar | nounts | | | | | | | |
| A = \$ V = \$ | % | | 8 | Prime Representa | tive Siar | nature 9 F | | |
| Total = \$ | % | | | i inne Nepresenta | .ive Sigi | iature ox L | /ate | |
| Signature: | | | | 0 900000 00000 00000 | 6.00 | 45 7500 | | |
| Date: Good faith effort approved: | Yes □ N | o □ | | DBE Office Signat | ure & Da | ate Appro | ved | |

1

COMMITMENT TO SUBCONTRACT TO DBE ATTACHMENT A

CONFIRMATION OF PARTICIPATION

| Project I.D.: | | Proposal Number: | | | | |
|------------------------------------------------------------------------------------------------------------------------------------------------------------------------------------------------------------------------------------------|-----------------------|-----------------------------------------------------------|------------------------------------|--------|--------------------------|--|
| Letting Date: | | | | | | |
| Name of DBE Firm Participat | ing in this Contract: | | | | | |
| Name of the Prime/Subcontractor who hired the DBE Firm: (list all names of tiers if more than one) | | | | | | |
| Type of Work or Type of Mate | erial Supplied: | | | | | |
| Total Subcontract Value: | | | Total DBE Credit Value: | | | |
| | | Prim | e Contractor Representative's Sigr | nature | | |
| FOR PRIME CONTRACTORS ONLY: I certify that I made arrangements with the participating DBE firm to perform the type of work listed or supply the material indicated above for the subcontract value listed above. | | Prime Contractor Representative's Name (Print Name) | | | | |
| | | Prime Contractor (Print Company Name) | | | | |
| | | Date | | | | |
| | | | | | | |
| FOR PARTICIPATING DBE FIR | ts with the Prime | Participating DBE Firm Representative's Signature Date | | | | |
| Contractor or the Hiring Contract work or supply the material indic subcontract value listed above. | | Participating DBE Firm Representative's Name (Print Name) | | | | |
| FOR DBE TRUCKING FIRMS ONLY: I certify that I will utilize, for DBE credit, only trucks listed on my WisDOT approved Schedule of Owned/Leased Vehicles for DBE Credit form and I will be utilizing the number of trucks as listed below. | | Participating DBE Firm (Print Company Name) | | | | |
| | | DBE Firm's Address: | | | | |
| # Owned Trucks | # Leased Trucks | | # DBE-Owned Leased Trucks | | -DBE-Owned sed Trucks | |
| | | | | | | |
| Off site Hauling | | | | | | |



DOCUMENTATION:OF:GOOD:FAITH:EFFORT:

Wisconsin-Department-of-Transportation DT1202......3/2020

+

| Project-ID Proposal-No. | | Letting |
|----------------------------|------------------|---------|
| Prime Contractor | County | |
| Person-Submitting-Document | Telephone-Number | |
| Address | Email-Address | |

All-bidders-must-undertake-necessary-and-reasonable-steps-to-achieve-the-assigned-DBE-contract-goal-per-federal-regulatory-guidance-at-49-CFR-Part-26.-Bidders-use-this-form-to-document-all-efforts-employed-to-meet-the-assigned-goal-as-a-record-of-contractor-good-faith-efforts-(GFE).-Refer-to-ASP3-or-49-CFR-Part-26-for-guidance-on-actions-that-demonstrate-good-faith-effort.

It is critical to list-all-efforts, attach-documentation, and follow the instructions to complete this submission.

Documentation of good faith effort includes copies of each DBE and non-DBE subcontractor quote submitted to the bidder for the same line items. Utilize the sample documentation logs to document and organize efforts.

Submit-good faith effort documentation per ASP-3 guidelines.

Instructions: Provide a narrative description of all activities pursued to demonstrate good faith efforts, any corresponding documentation, and applicable explanation on separate pages. Include the following items, organized in the order listed below.

1.→ Solicitation Documentation:

- a. Purpose: To identify all-reasonable and available activities the bidder-performed to solicit the interest of all-certified DBEs who have the capacity and ability to perform work on the project. All-solicitation efforts should begin as early as possible to ensure DBEs have ample time to respond and ask-questions.
- b. Action: Identify and list-all activities engaged in to solicit DBEs using all reasonable and available means such as written notice and follow-up communications; substantive conversations; pre-bid-meetings; networking events; market-research; advertising.

2.→ Selected·Work·Items·Documentation:

- a.→ Purpose: To ensure that all work items are broken out into economically feasible units to facilitate DBE participation. This must occur-even when you prefer to perform the work yourself.
- b. Action: Identify economically feasible work units to be performed by DBEs to include activities such as: list of work items to be performed; breaking up of large work items into smaller tasks or quantities; flexible time frames for performance and delivery schedules.

3.→ Documentation of Project Information provided to Interested DBEs:

- a.→ Purpose: To provide interested DBEs with adequate information about the plans, specifications, and any other contractual requirements in a timely manner to assist DBEs in response to solicitation.
- b.→ Action: Provide DBEs · access · to · plans, · specifications, · and · other · contract · requirements . · Early · solicitation · allows · ample · opportunity · to · provide · project · information, · links · to · Let · advertisements, · and · substantive · engagement · with · DBEs.

4.→ Documentation of Negotiation with Interested DBEs:

- a.→ Purpose: To ensure that negotiations with interested DBEs were made in good faith providing evidence as to why agreements could not be reached for DBEs to perform work.
- b. Action: Provide-sufficient evidence to demonstrate that good-faith negotiations took-place. Merely-sending-out-solicitations requesting-bids from DBEs does not constitute sufficient good-faith efforts. A bidder using good-business judgment considers a number of factors in negotiating with all subcontractors, and the firm's price and capabilities in addition to contract goals are taken into consideration. However, the fact that there may be some additional costs involved in finding and using DBEs is not in itself sufficient reason for failing to meet the DBE goal as long as costs are reasonable. (see 49 CFR Part 26 Appendix A)

5.→ Documentation·of·Sound·Reason·for·Rejecting·DBEs:

- a.→ Purpose: To ensure that bidders avoid rejecting DBEs as unqualified without sound reasons. Reasons for rejection must be based on thorough investigation of DBE capabilities.
- b. Action: Provide sufficient evidence to demonstrate that DBE was rejected for sound reasons such as past performance, relevant business experience and stability, safety record, business ethic and integrity, technical capacity, other tangible factors.

6.→ Documentation·of·Assistance·to·Interested·DBEs-·Bonding,·Credit,·Insurance,·Equipment,· Supplies/Materials:·

- a.→ Purpose: To assist interested DBEs in obtaining bonds, lines of credit, insurance, equipment, supplies, materials, and other assistance or services.
- b. Action: Assist-interested DBEs in obtaining bonding, lines of credit or insurance, and provide technical assistance or information related to plans, specifications, and project requirements. Assist DBEs in obtaining equipment, supplies, materials or other services related to meeting project requirements (excluding supplies or equipment the DBE purchases from the prime).

7.→ Documentation of outreach to Minority, Women, and Community Organizations and other DBE Business Development Support:

- a.→ Purpose: To effectively use the services of minority, women, and community organizations as well as contractors groups, local, state, and federal business assistance offices and organization that provide assistance in recruiting and supporting DBEs, as well as participation in activities that support DBE business development.
- b.→Action: Contact-organizations and agencies for assistance in contacting, recruiting, and providing support to DBE subcontractors, suppliers, manufacturers, and truckers at least 14 days before bid opening. Participate in or host activities such as networking events, mentor-protégé programs, small business development workshops, and others consistent with DBE support.

Return to: Wisconsin-Department of Transportation DBE-Program-Office PO-Box-7965 Madison, WI-53707-7965 DBE_Alert@dot.wi.gov

| I-certify-that-I-have-utilized-comprehensive-good-faith-efforts-to-solicit-and-utilize-DBE-firms-to-meet-the-DBE-participation-requirements-of-this-contract-proposal, as-demonstrated-by-my-responses-and-as-specified-in-Additional-Special-Provision-3-(ASP-3). I-certify-that-the-information-given-in-the-Documentation-of-Good-Faith-Efforts-is-true-and-correct-to-the-best-of-my-knowledge-and-belief I-further-understand-that-any-willful-falsification,-fraudulent-statement,-or-misrepresentation-will-result-in-appropriate-sanctions,-which-ma | | | | | | | |
|----------------------------------------------------------------------------------------------------------------------------------------------------------------------------------------------------------------------------------------------------------------------------------------------------------------------------------------------------------------------------------------------------------------------------------------------------------------------------------------------------------------------------------------------------------------|----------------------------------------------|--|--|--|--|--|--|
| involve debarment and/or prosecution under applicable state (Trans | s-504) and Federal laws. | | | | | | |
| | | | | | | | |
| | | | | | | | |
| | (Bidder/Authorized Representative Signature) | | | | | | |
| | 00000 | | | | | | |
| | (Print-Name) | | | | | | |
| | 99 99 9 | | | | | | |
| | (Title) | | | | | | |
| | | | | | | | |

Good·Faith·Effort·-·Sample·Documentation·Logs

The sample logs below are provided as guides rather than exhaustive list. See ASP3, Appendix A for additional examples of demonstrable good faith efforts. Attach documentation for each activity listed.

Acceptable forms of documentation include copies of solicitations sent to DBEs, notes from substantive conversations and negotiations with DBEs, copies of advertisements placed, email-communications, all quotes received from DBEs and from all subcontractors who were considered alongside DBE quotes, proof of attendance at applicable networking events; flyers for events or workshops for DBEs offered by the prime, and other physical records of good faith efforts activities.

SOLICITATION-LOG-

| Date | Activity | Name-of-DBE-Solicited | Follow-up |
|----------|---------------------------|-----------------------|---------------------------------------------------------------------|
| 4/1/2020 | Sent-May-Let-solicitation | Winterland Electric | Spoke-with-Mark-Winterland-on-4/15/20-to-ask-if- he-would-quote- |

SELECTED WORK-ITEMS-SOLICITED LOG

| Work-Type | DBE-Firm | Contact-Person | Date | Contact·Mode |
|------------------|---------------------|----------------|----------|----------------|
| Pavement-Marking | ABC-Marking | Leslie·Lynch | 4/1/2020 | Email; phone |
| | #1-Marking-Co. | Mark-Smart | 4/1/2020 | Email;·left·VM |
| Electrical | Winterland·Electric | Tabitha-Tinker | 4/3/2020 | Email,·left·VM |
| | Superstar-Wiring | Jose-Huascar | 4/3/2020 | Email; phone |

INFORMATION-PROVIDED-LOG

| Request- Date | DBE-Firm | Information·Requested·&·Provided | Response- Date |
|------------------|-----------------------|----------------------------------------------------------------------------------------------------------|-------------------|
| 4/1/2020 | | Requested-info-on-electrical-requirements;-provided- plan-and-link-to-specs | 4/3/2020 |
| 4/21/2020 | Absolute-Construction | Wanted to know how and when supplies are paid for by WisDOT; referred to spec that covers stockpiling | 4/21/2020 |

NEGOTIATIONS:LOG

| Date | DBE-Firm | Contact-Name | Work-Type | Quotes- Rec'd? | Considere d-for- project? | If-not-selected, why? |
|-----------|---------------|--------------|-----------------|-------------------|---------------------------------|--------------------------|
| 4/12/2020 | ABC-Landscape | John-Dean | Erosion-Control | Yes | No | Cannot-perform-all-items |
| 4/17/2020 | Wild-Ferns | Sandy-Lynn | Erosion-Control | Yes | Yes | |
| 4/20/2020 | #1·Marking | Mark-Smart | Electrical | Yes | Yes | |

ASSISTANCE-LOG

| Date | DBE-Firm | Contact-Person | Assistance-Provided |
|-----------|----------------------|----------------|----------------------------------------------------|
| 4/1/2020 | ABC-Sawing | Jackie-Swiggle | Informed·DBE·on·how·to·obtain·bonding |
| 4/17/2020 | Supreme-Construction | | Provided-contact-for-wholesale-supply- purchase |

OUTREACH & BUSINESS DEVELOPMENT LOG

| Date | Agency/Organization· Contacted | Contact-Person | Assistance Requested |
|-----------|-----------------------------------|----------------|---------------------------------------------------------------------------------------|
| 4/1/2020 | Women-in-Construction | LaTonya·Klein | Contact-information-for-woman-owned-suppliers |
| 4/28/2020 | WBIC | Sam-Smith | Asked-for-information-to-provide-to-DBE-regarding- financing-programs-through-WBIC |

Official Form DT1202 can be found here: https://wisconsindot.gov/pages/global-footer/formdocs/default.aspx

ADDITIONAL SPECIAL PROVISION 4

This special provision does not limit the right of the department, prime contractor, or subcontractors at any tier to withhold payment for work not acceptably completed or work subject to an unresolved contract dispute.

Payment to First-Tier Subcontractors

Within 10 calendar days of receiving a progress payment for work completed by a subcontractor, pay the subcontractor for that work. The prime contractor may withhold payment to a subcontractor if, within 10 calendar days of receipt of that progress payment, the prime contractor provides written notification to the subcontractor and the department documenting "just cause" for withholding payment.

The prime contractor is not allowed to withhold retainage from payments due subcontractors.

Payment to Lower-Tier Subcontractors

Ensure that subcontracting agreements at all tiers provide prompt payment rights to lower-tier subcontractors that parallel those granted first-tier subcontractors in this provision.

Acceptance and Final Payment

Within 30 calendar days of receiving the semi-final estimate from the department, submit written certification that subcontractors at all tiers are paid in full for acceptably completed work.

Additional Special Provision 6 ASP 6 - Modifications to the standard specifications

Make the following revisions to the standard specifications:

108 Prosecution and Progress

Add subsection 108.9.4.1 effective with the November 2023 letting:

108.9.4.1 Winter Suspension for Completion Date Contracts

- (1) The contractor may request a winter suspension for a completion date contract. If the department determines weather conditions do not allow for the completion of the remaining work, the department may approve the contractor's request and determine the start date of the winter suspension. The end date of the winter suspension is March 31 or a date mutually agreed upon by both parties. For multi-year contracts, the department will only consider winter suspension for the final year of the contract.
- (2) During winter suspension, store all materials in a manner that does not obstruct vehicular and pedestrian traffic and protect the materials from damage. Install traffic control and other safety devices necessary to protect the traveling public and pedestrians. Provide suitable drainage and install temporary erosion control where necessary. If the winter suspension begins when liquidated damages are being assessed, or when the work has not progressed as scheduled and would not have been completed prior to the completion date, the cost of necessary pre-suspension work is incidental. If the winter suspension begins prior to the contract completion date, and the work has progressed as scheduled and would have been completed prior to the completion date, the cost of pre-suspension work will be paid as specified under 109.4.
- (3) For a winter suspension that begins prior to the contract completion date and the work has progressed as scheduled and would have been completed prior to the completion date, the engineer will extend contract time to correspond with the end of the winter suspension and liquidated damages will not be assessed during the winter suspension.
- (4) For a winter suspension that begins when liquidated damages are being assessed or when the work has not progressed as scheduled and would not have been completed prior to the completion date, the engineer will not extend contract time. Time will be suspended until the end of the winter suspension. Liquidated damages will not be assessed during the winter suspension and liquidated damages will resume at the end of the winter suspension.

310 Open Graded Base

310.2 Materials

Replace paragraph two with the following effective with the November 2023 letting:

(2) The contractor may substitute material conforming to the gradation requirements for crushed aggregate specified in Table 310-01 if that material conforms to the fracture requirements for open-graded crushed gravel specified in 301.2.4.5.

TABLE 310-01 COARSE AGGREGATE (% passing by weight)

AASHTO No. 67^[1]

COARSE AGGREGATE (% PASSING by WEIGHT) **SEIVE** AASHTO No. 67 2-inch 1 1/2-inch _ 1-inch 100 90 - 1003/4-inch 1/2-inch 3/8-inch 20 - 55No. 4 0 - 10No. 8 0 - 5No. 16 No. 30

| No. 50 | - |
|---------|-------|
| No. 100 | - |
| No. 200 | <=1.5 |

[1] Size according to AASHTO M43.

390 Base Patching

390.4 Measurement

Replace entire section with the following effective with the November 2023 letting:

- (1) The department will measure Removing Pavement for Base Patching by the cubic yard acceptably completed. Measure the depth from the bottom of the adjacent pavement to the top of the patch.
- (2) The department will measure Base Patching Asphaltic by the ton acceptably completed as specified for asphaltic pavement in 450.4.
- (3) The department will measure Base Patching Concrete HES and Base Patching Concrete SHES by the cubic yard acceptably completed. Measure the depth from the bottom of the adjacent pavement to the top of the patch.

390.5 Payment

Replace entire section with the following effective with the November 2023 letting:

(1) The department will pay for measured quantities at the contract unit price under the following bid items:

| ITEM NUMBER | DESCRIPTION | <u>UNIT</u> |
|-------------|-------------------------------------|-------------|
| 390.0100 | Removing Pavement for Base Patching | CY |
| 390.0201 | Base Patching Asphaltic | TON |
| 390.0305 | Base Patching Concrete HES | CY |
| 390.0405 | Base Patching Concrete SHES | CY |

- (2) Payment for Removing Pavement for Base Patching is full compensation for removing old pavement; for preparing the foundation and bringing up to grade. If the engineer orders the contractor to excavate yielding or unstable subgrade materials and backfill with suitable materials, the department will pay for that work with contract bid items or as agreed upon using 109.4.
- (3) Payment for Base Patching Asphaltic is full compensation for providing and compacting asphaltic mixture including asphaltic binder.
- (4) Payment for Base Patching Concrete HES and Base Patching Concrete SHES is full compensation for providing, curing, and protecting concrete. Payment also includes providing tie bars and dowel bars in unhardened concrete and steel within the patch. For tie bars and dowel bars provided in concrete not placed under the contract, the department will pay separately under the Drilled Tie Bars and Drilled Dowel Bars bid items as specified in 416.5.
- (5) Payment for Base Patching SHES also includes providing test data to the engineer as specified in 416.2.4.
- (6) The department will pay for sawing existing concrete pavement for removal under the Sawing Concrete bid item as specified in 690.5.

460 Hot Mix Asphalt Pavement

460.2.8.2.1.3.1 Contracts with 5000 Tons of Mixture or Greater

Replace paragraph four with the following effective with the November 2023 letting:

(4) Use the test methods identified below, or other methods the engineer approves, to perform the following tests at the frequency indicated:

Blended aggregate gradations:

Drum plants:

- Field extraction by ignition oven according to WTM T308, chemical extraction according to AASHTO T-164 method A or B; or automated extraction according to WTM D8159. Gradation of resulting aggregate sample determined according to WTM T30.
- Belt samples, optional for virgin mixtures, obtained from stopped belt or from the belt discharge using an engineer-approved sampling device and performed according to WTM T11 and T27.

Batch plants:

 Field extraction by ignition oven according to WTM T308, chemical extraction according to AASHTO T-164 method A or B; or automated extraction according to WTM D8159. Gradation of resulting aggregate sample determined according to WTM T30.

Asphalt content (AC) in percent:

Determine AC using one of the following methods:

- AC by ignition oven according to WTM T308.
- AC by chemical extraction according to AASHTO T-164 method A or B.
- AC by automated extraction according to WTM D8159.
- If the department is using an ignition oven to determine AC, conform to WTP H003.
- If the department is not using an ignition oven to determine AC, ignition oven correction factor (IOCF) must still be reverified for any of the reasons listed in WTP H003 Table 2 and conform to WTP H-003 sections 3 through 6.
- Gradation of resulting aggregate sample determined according to WTM T30.

Bulk specific gravity of the compacted mixture:

According to WTM T166.

Theoretical maximum specific gravity:

According to WTM T209.

Air voids (Va) by calculation according to WTM T269.

VMA by calculation according to WTM R35.

460.2.8.3.1.4 Department Verification Testing Requirements

Replace paragraph three with the following effective with the November 2023 letting:

(3) The department will perform testing conforming to the following standards:

Bulk specific gravity (G_{mb}) of the compacted mixture according to WTM T166.

Maximum specific gravity (Gmm) according to WTM T209.

Air voids (Va) by calculation according to WTM T269.

VMA by calculation according to WTM R35.

Asphalt content by ignition oven according to WTM T308, chemical extraction according to AASHTO T-164 method A or B, or automated extraction according to WTM D8159. If using an ignition oven to determine AC, conform to WTP H-003.

503 Prestressed Concrete Members

503.2.2 Concrete

Replace paragraph five with the following effective with the November 2023 letting:

(5) Furnish prestressed concrete members cast from air-entrained concrete, except I-type girders may use non-air-entrained concrete. Use type I, IL, IS, IP, IT, II, or III cement. The contractor may replace up to 30 percent of type I, IL, II, or III cement with an equal weight of fly ash, slag, or a combination of fly ash and slag. Ensure that fly ash conforms to 501.2.4.2.2 and slag conforms to 501.2.4.2.3. Use only one source and replacement rate for work under a single bid item. Use a department-approved air-entraining admixture conforming to 501.2.5.2 for air-entrained concrete. Use only coarse aggregate conforming to 310.2(2).

604 Slope Paving

604.2 Materials

Replace paragraph three with the following effective with the November 2023 letting:

(3) Under the Slope Paving Crushed Aggregate bid item, furnish crushed stone or crushed gravel conforming to the gradation in Table 604-01, but with the additional requirements that at least 75 percent of the particles, by count, have at least one fractured face. Determine fracture according to WTM D5821.

TABLE 604-01 COARSE AGGREGATE (% passing by weight)

AASHTO No. 4^[1]

| SEIVE | COARSE AGGREGATE (% PASSING by WEIGHT) AASHTO No. 4 | | |
|------------|--------------------------------------------------------|--|--|
| 2-inch | 100 | | |
| 1 1/2-inch | 90 - 100 | | |
| 1-inch | 20 - 55 | | |
| 3/4-inch | 0 - 15 | | |
| 1/2-inch | - | | |
| 3/8-inch | 0 - 5 | | |
| No. 4 | - | | |
| No. 8 | - | | |
| No. 16 | - | | |
| No. 30 | - | | |
| No. 50 | - | | |
| No. 100 | - | | |
| No. 200 | <=1.5 | | |

^[1] Size according to AASHTO M43.

612 Underdrains

612.3.9 Trench Underdrains

Replace paragraph one with the following effective with the November 2023 letting:

(1) Under the Underdrain Trench bid item, excavate and backfill underdrain trenches. Backfill with coarse aggregate gradation conforming to 604.2(3). Before backfilling place geotextile as the plans show.

614 Semi-rigid Barrier Systems and End Treatments

614.2.6 Sand Barrel Arrays

Replace paragraph one with the following effective with the November 2023 letting:

(1) Furnish sand barrels from the APL. Use fine aggregate conforming to gradation shown in Table 614-2 mixed with sodium chloride conforming to AASHTO M143. Apply an object marker to front-most barrel in the array.

TABLE 614-2 FINE AGGREGATE GRADATION

| SEIVE | FINE AGGREGATE (% PASSING by WEIGHT) | | |
|----------|-----------------------------------------|--|--|
| 3/8-inch | 100 | | |
| No. 4 | 90 - 100 | | |
| No. 8 | - | | |
| No. 16 | 45 - 85 | | |
| No. 30 | - | | |
| No. 50 | 5 - 30 | | |
| No. 100 | 0 - 10 | | |
| No. 200 | <=3.5 | | |

628 Erosion Control

628.2.13 Rock Bags

Replace paragraph two with the following effective with the November 2023 letting:

(2) Fill the bags with a clean, sound, hard, durable, engineer-approved coarse aggregate conforming by visual inspection to the gradation specified for coarse aggregate gradation in 604.2(3).

639 Drilling Wells

639.2.1 General

Replace paragraph two with the following effective with the November 2023 letting:

(2) For grout use fine aggregate conforming to 501.2.7.2; and gradation conforming to 614.2.6(1); and type I, IL, IS, IP, or IT cement.

652 Electrical Conduit

652.3.1.2 Installing Underground

Replace paragraph two with the following effective with the November 2023 letting:

(2) Excavate trenches true to line and grade to provide the conduit uniform bearing throughout its length. Do not backfill the trench before inspecting the conduit. Carefully tamp the backfill in place as specified for placing backfill in layers in 651.3. Place at least 0.7 cubic feet of coarse aggregate gradation conforming to 604.2(3) directly under each drainage hole.

ERRATA

390.3.4 Special High Early Strength Concrete Patching

Correct errata link in paragraph (1) by changing from 416.3.8 to 416.3.7.

- (1) Construct as specified for special high early strength repairs under 416.3.7 except as follows:
 - The contractor may delay removal for up to 14 calendar days after cutting the existing pavement.
 - Open to traffic as specified for concrete base in 320.3.

ADDITIONAL SPECIAL PROVISION 7

- A. Reporting 1st Tier and DBE Payments During Construction
 - 1. Comply with reporting requirements specified in the department's Civil Rights Compliance, Contractor's User Manual, Sublets and Payments.
 - 2. Report payments to all DBE firms within 10 calendar days of receipt of a progress payment by the department or a contractor for work performed, materials furnished, or materials stockpiled by a DBE firm. Report the payment as specified in A(1) for all work satisfactorily performed and for all materials furnished or stockpiled.
 - 3. Report payments to all first tier subcontractor relationships within 10 calendar days of receipt of a progress payment by the department for work performed. Report the payment as specified in A(1) for all work satisfactorily performed.
 - 4. All tiers shall report payments as necessary to comply with the DBE payment requirement as specified in A(2).
 - 5. DBE firms must enter all payments to DBE and non-DBE firms regardless of tier.
 - 6. Require all first tier relationships, DBE firms and all other tier relationships necessary to comply with the DBE payment requirement in receipt of a progress payment by contractor to acknowledge receipt of payment as specified in A(1), (2), (3) and (4).
 - 7. All agreements made by a contractor shall include the provisions in A(1), (2), (3), (4), (5), and (6), and shall be binding on all first tier subcontractor relationships, all contractors and subcontractors utilizing DBE firms on the project, and all payments from DBE firms.
- B. Costs for conforming to this special provision are incidental to the contract.

NOTE: CRCS Prime Contractor payment is currently not automated and will need to be manually loaded into the Civil Rights Compliance System. Copies of prime contractor payments received (check or ACH) will have to be forwarded to paul.ndon@dot.wi.gov within 5 days of payment receipt to be logged manually.

***Additionally, for information on Subcontractor Sublet assignments, Subcontractor Payments and Payment Tracking, please refer to the CRCS Payment and Sublets manual at:

https://wisconsindot.gov/Documents/doing-bus/civil-rights/labornwage/crcs-payments-sublets-manual.pdf

ADDITIONAL SPECIAL PROVISION 9

Electronic Certified Payroll or Labor Data Submittal

- (1) Use the department's Civil Rights Compliance System (CRCS) to electronically submit certified payroll reports for contracts with federal funds and labor data for contracts with state funds only. Details are available online through the department's highway construction contractor information (HCCI) site on the Labor, Wages, and EEO Information page at:
 - https://wisconsindot.gov/Pages/doing-bus/civil-rights/labornwage/default.aspx
- (2) Ensure that all tiers of subcontractors, including all trucking firms, either submit their weekly certified payroll reports (contracts with federal funds) or labor data (contracts with state funds only) electronically through CRCS. These payrolls or labor data are due within seven calendar days following the close of the payroll period. Every firm providing physical labor towards completing the project is a subcontractor under this special provision.
- (3) Upon receipt of contract execution, promptly make all affected firms aware of the requirements under this special provision and arrange for them to receive CRCS training as they are about to begin their submittals. The department will provide training either in a classroom setting at one of our regional offices or by telephone. Contact Paul Ndon at (414) 438-4584 to schedule the training.
- (4) The department will reject all paper submittals for information required under this special provision. All costs for conforming to this special provision are incidental to the contract.
- (5) Firms wishing to export payroll/labor data from their computer system into CRCS should have their payroll coordinator contact Paul Ndon at paul.ndon@dot.wi.gov. Not every contractor's payroll system is capable of producing export files. For details, see Section 4.8 CPR Auto Submit (Data Mapping) on pages 49-50; 66-71 of the CRCS Payroll Manual at:
 - https://wisconsindot.gov/Documents/doing-bus/civil-rights/labornwage/crcs-payroll-manual.pdf

REQUIRED CONTRACT PROVISIONS FEDERAL-AID CONSTRUCTION CONTRACTS

- I General
- II. Nondiscrimination
- III. Non-segregated Facilities
- IV. Davis-Bacon and Related Act Provisions
- Contract Work Hours and Safety Standards Act Provisions
- VI. Subletting or Assigning the Contract
- VII. Safety: Accident Prevention
- VIII. False Statements Concerning Highway Projects
- IX. Implementation of Clean Air Act and Federal Water Pollution Control Act
- X. Certification Regarding Debarment, Suspension, Ineligibility and Voluntary Exclusion
- Certification Regarding Use of Contract Funds for Lobbying
- XII. Use of United States-Flag Vessels:

ATTACHMENTS

A. Employment and Materials Preference for Appalachian Development Highway System or Appalachian Local Access Road Contracts (included in Appalachian contracts only)

I. GENERAL

1. Form FHWA-1273 must be physically incorporated in each construction contract funded under title 23, United States Code, as required in 23 CFR 633.102(b) (excluding emergency contracts solely intended for debris removal). The contractor (or subcontractor) must insert this form in each subcontract and further require its inclusion in all lower tier subcontracts (excluding purchase orders, rental agreements and other agreements for supplies or services). 23 CFR 633.102(e).

The applicable requirements of Form FHWA-1273 are incorporated by reference for work done under any purchase order, rental agreement or agreement for other services. The prime contractor shall be responsible for compliance by any subcontractor, lower-tier subcontractor or service provider. 23 CFR 633.102(e).

Form FHWA-1273 must be included in all Federal-aid designbuild contracts, in all subcontracts and in lower tier subcontracts (excluding subcontracts for design services, purchase orders, rental agreements and other agreements for supplies or services) in accordance with 23 CFR 633.102. The design-builder shall be responsible for compliance by any subcontractor, lower-tier subcontractor or service provider.

Contracting agencies may reference Form FHWA-1273 in solicitation-for-bids or request-for-proposals documents, however, the Form FHWA-1273 must be physically incorporated (not referenced) in all contracts, subcontracts and lower-tier subcontracts (excluding purchase orders, rental agreements and other agreements for supplies or services related to a construction contract). 23 CFR 633.102(b).

2. Subject to the applicability criteria noted in the following sections, these contract provisions shall apply to all work

performed on the contract by the contractor's own organization and with the assistance of workers under the contractor's immediate superintendence and to all work performed on the contract by piecework, station work, or by subcontract. 23 CFR 633.102(d).

- 3. A breach of any of the stipulations contained in these Required Contract Provisions may be sufficient grounds for withholding of progress payments, withholding of final payment, termination of the contract, suspension / debarment or any other action determined to be appropriate by the contracting agency and FHWA.
- 4. Selection of Labor: During the performance of this contract, the contractor shall not use convict labor for any purpose within the limits of a construction project on a Federal-aid highway unless it is labor performed by convicts who are on parole, supervised release, or probation. 23 U.S.C. 114(b). The term Federal-aid highway does not include roadways functionally classified as local roads or rural minor collectors. 23 U.S.C. 101(a).
- II. NONDISCRIMINATION (23 CFR 230.107(a); 23 CFR Part 230, Subpart A, Appendix A; EO 11246)

The provisions of this section related to 23 CFR Part 230, Subpart A, Appendix A are applicable to all Federal-aid construction contracts and to all related construction subcontracts of \$10,000 or more. The provisions of 23 CFR Part 230 are not applicable to material supply, engineering, or architectural service contracts.

In addition, the contractor and all subcontractors must comply with the following policies: Executive Order 11246, 41 CFR Part 60, 29 CFR Parts 1625-1627, 23 U.S.C. 140, Section 504 of the Rehabilitation Act of 1973, as amended (29 U.S.C. 794), Title VI of the Civil Rights Act of 1964, as amended (42 U.S.C. 2000d et seq.), and related regulations including 49 CFR Parts 21, 26, and 27; and 23 CFR Parts 200, 230, and 633.

The contractor and all subcontractors must comply with: the requirements of the Equal Opportunity Clause in 41 CFR 60-1.4(b) and, for all construction contracts exceeding \$10,000, the Standard Federal Equal Employment Opportunity Construction Contract Specifications in 41 CFR 60-4.3.

Note: The U.S. Department of Labor has exclusive authority to determine compliance with Executive Order 11246 and the policies of the Secretary of Labor including 41 CFR Part 60, and 29 CFR Parts 1625-1627. The contracting agency and the FHWA have the authority and the responsibility to ensure compliance with 23 U.S.C. 140, Section 504 of the Rehabilitation Act of 1973, as amended (29 U.S.C. 794), and Title VI of the Civil Rights Act of 1964, as amended (42 U.S.C. 2000d et seq.), and related regulations including 49 CFR Parts 21, 26, and 27; and 23 CFR Parts 200, 230, and 633.

The following provision is adopted from 23 CFR Part 230, Subpart A, Appendix A, with appropriate revisions to conform to the U.S. Department of Labor (US DOL) and FHWA requirements.

- 1. Equal Employment Opportunity: Equal Employment Opportunity (EEO) requirements not to discriminate and to take affirmative action to assure equal opportunity as set forth under laws, executive orders, rules, regulations (see 28 CFR Part 35, 29 CFR Part 1630, 29 CFR Parts 1625-1627, 41 CFR Part 60 and 49 CFR Part 27) and orders of the Secretary of Labor as modified by the provisions prescribed herein, and imposed pursuant to 23 U.S.C. 140, shall constitute the EEO and specific affirmative action standards for the contractor's project activities under this contract. The provisions of the Americans with Disabilities Act of 1990 (42 U.S.C. 12101 et seq.) set forth under 28 CFR Part 35 and 29 CFR Part 1630 are incorporated by reference in this contract. In the execution of this contract, the contractor agrees to comply with the following minimum specific requirement activities of EEO:
- a. The contractor will work with the contracting agency and the Federal Government to ensure that it has made every good faith effort to provide equal opportunity with respect to all of its terms and conditions of employment and in their review of activities under the contract. 23 CFR 230.409 (g)(4) & (5).
- b. The contractor will accept as its operating policy the following statement:

"It is the policy of this Company to assure that applicants are employed, and that employees are treated during employment, without regard to their race, religion, sex, sexual orientation, gender identity, color, national origin, age or disability. Such action shall include: employment, upgrading, demotion, or transfer; recruitment or recruitment advertising; layoff or termination; rates of pay or other forms of compensation; and selection for training, including apprenticeship, pre-apprenticeship, and/or on-the-job training."

- 2. EEO Officer: The contractor will designate and make known to the contracting officers an EEO Officer who will have the responsibility for and must be capable of effectively administering and promoting an active EEO program and who must be assigned adequate authority and responsibility to do so.
- 3. Dissemination of Policy: All members of the contractor's staff who are authorized to hire, supervise, promote, and discharge employees, or who recommend such action or are substantially involved in such action, will be made fully cognizant of and will implement the contractor's EEO policy and contractual responsibilities to provide EEO in each grade and classification of employment. To ensure that the above agreement will be met, the following actions will be taken as a minimum:
- a. Periodic meetings of supervisory and personnel office employees will be conducted before the start of work and then not less often than once every six months, at which time the contractor's EEO policy and its implementation will be reviewed and explained. The meetings will be conducted by the EEO Officer or other knowledgeable company official.
- b. All new supervisory or personnel office employees will be given a thorough indoctrination by the EEO Officer, covering all major aspects of the contractor's EEO obligations within thirty days following their reporting for duty with the contractor.
- c. All personnel who are engaged in direct recruitment for the project will be instructed by the EEO Officer in the contractor's procedures for locating and hiring minorities and women

- d. Notices and posters setting forth the contractor's EEO policy will be placed in areas readily accessible to employees, applicants for employment and potential employees.
- e. The contractor's EEO policy and the procedures to implement such policy will be brought to the attention of employees by means of meetings, employee handbooks, or other appropriate means.
- **4. Recruitment:** When advertising for employees, the contractor will include in all advertisements for employees the notation: "An Equal Opportunity Employer." All such advertisements will be placed in publications having a large circulation among minorities and women in the area from which the project work force would normally be derived.
- a. The contractor will, unless precluded by a valid bargaining agreement, conduct systematic and direct recruitment through public and private employee referral sources likely to yield qualified minorities and women. To meet this requirement, the contractor will identify sources of potential minority group employees and establish with such identified sources procedures whereby minority and women applicants may be referred to the contractor for employment consideration.
- b. In the event the contractor has a valid bargaining agreement providing for exclusive hiring hall referrals, the contractor is expected to observe the provisions of that agreement to the extent that the system meets the contractor's compliance with EEO contract provisions. Where implementation of such an agreement has the effect of discriminating against minorities or women, or obligates the contractor to do the same, such implementation violates Federal nondiscrimination provisions.
- c. The contractor will encourage its present employees to refer minorities and women as applicants for employment. Information and procedures with regard to referring such applicants will be discussed with employees.
- **5. Personnel Actions:** Wages, working conditions, and employee benefits shall be established and administered, and personnel actions of every type, including hiring, upgrading, promotion, transfer, demotion, layoff, and termination, shall be taken without regard to race, color, religion, sex, sexual orientation, gender identity, national origin, age or disability. The following procedures shall be followed:
- a. The contractor will conduct periodic inspections of project sites to ensure that working conditions and employee facilities do not indicate discriminatory treatment of project site personnel.
- b. The contractor will periodically evaluate the spread of wages paid within each classification to determine any evidence of discriminatory wage practices.
- c. The contractor will periodically review selected personnel actions in depth to determine whether there is evidence of discrimination. Where evidence is found, the contractor will promptly take corrective action. If the review indicates that the discrimination may extend beyond the actions reviewed, such corrective action shall include all affected persons.
- d. The contractor will promptly investigate all complaints of alleged discrimination made to the contractor in connection with its obligations under this contract, will attempt to resolve such complaints, and will take appropriate corrective action

within a reasonable time. If the investigation indicates that the discrimination may affect persons other than the complainant, such corrective action shall include such other persons. Upon completion of each investigation, the contractor will inform every complainant of all of their avenues of appeal.

6. Training and Promotion:

- a. The contractor will assist in locating, qualifying, and increasing the skills of minorities and women who are applicants for employment or current employees. Such efforts should be aimed at developing full journey level status employees in the type of trade or job classification involved.
- b. Consistent with the contractor's work force requirements and as permissible under Federal and State regulations, the contractor shall make full use of training programs (i.e., apprenticeship and on-the-job training programs for the geographical area of contract performance). In the event a special provision for training is provided under this contract, this subparagraph will be superseded as indicated in the special provision. The contracting agency may reserve training positions for persons who receive welfare assistance in accordance with 23 U.S.C. 140(a).
- c. The contractor will advise employees and applicants for employment of available training programs and entrance requirements for each.
- d. The contractor will periodically review the training and promotion potential of employees who are minorities and women and will encourage eligible employees to apply for such training and promotion.
- 7. Unions: If the contractor relies in whole or in part upon unions as a source of employees, the contractor will use good faith efforts to obtain the cooperation of such unions to increase opportunities for minorities and women. 23 CFR 230.409. Actions by the contractor, either directly or through a contractor's association acting as agent, will include the procedures set forth below:
- a. The contractor will use good faith efforts to develop, in cooperation with the unions, joint training programs aimed toward qualifying more minorities and women for membership in the unions and increasing the skills of minorities and women so that they may qualify for higher paying employment.
- b. The contractor will use good faith efforts to incorporate an EEO clause into each union agreement to the end that such union will be contractually bound to refer applicants without regard to their race, color, religion, sex, sexual orientation, gender identity, national origin, age, or disability.
- c. The contractor is to obtain information as to the referral practices and policies of the labor union except that to the extent such information is within the exclusive possession of the labor union and such labor union refuses to furnish such information to the contractor, the contractor shall so certify to the contracting agency and shall set forth what efforts have been made to obtain such information.
- d. In the event the union is unable to provide the contractor with a reasonable flow of referrals within the time limit set forth in the collective bargaining agreement, the contractor will, through independent recruitment efforts, fill the employment vacancies without regard to race, color, religion, sex, sexual orientation, gender identity, national origin, age, or disability; making full efforts to obtain qualified and/or qualifiable minorities and women. The failure of a union to provide

sufficient referrals (even though it is obligated to provide exclusive referrals under the terms of a collective bargaining agreement) does not relieve the contractor from the requirements of this paragraph. In the event the union referral practice prevents the contractor from meeting the obligations pursuant to Executive Order 11246, as amended, and these special provisions, such contractor shall immediately notify the contracting agency.

- 8. Reasonable Accommodation for Applicants / Employees with Disabilities: The contractor must be familiar with the requirements for and comply with the Americans with Disabilities Act and all rules and regulations established thereunder. Employers must provide reasonable accommodation in all employment activities unless to do so would cause an undue hardship.
- 9. Selection of Subcontractors, Procurement of Materials and Leasing of Equipment: The contractor shall not discriminate on the grounds of race, color, religion, sex, sexual orientation, gender identity, national origin, age, or disability in the selection and retention of subcontractors, including procurement of materials and leases of equipment. The contractor shall take all necessary and reasonable steps to ensure nondiscrimination in the administration of this contract.
- a. The contractor shall notify all potential subcontractors, suppliers, and lessors of their EEO obligations under this contract.
- b. The contractor will use good faith efforts to ensure subcontractor compliance with their EEO obligations.

10. Assurances Required:

- a. The requirements of 49 CFR Part 26 and the State DOT's FHWA-approved Disadvantaged Business Enterprise (DBE) program are incorporated by reference.
- b. The contractor, subrecipient or subcontractor shall not discriminate on the basis of race, color, national origin, or sex in the performance of this contract. The contractor shall carry out applicable requirements of 49 CFR part 26 in the award and administration of DOT-assisted contracts. Failure by the contractor to carry out these requirements is a material breach of this contract, which may result in the termination of this contract or such other remedy as the recipient deems appropriate, which may include, but is not limited to:
 - (1) Withholding monthly progress payments;
 - (2) Assessing sanctions;
 - (3) Liquidated damages; and/or
- (4) Disqualifying the contractor from future bidding as non-responsible.
- c. The Title VI and nondiscrimination provisions of U.S. DOT Order 1050.2A at Appendixes A and E are incorporated by reference. 49 CFR Part 21.
- 11. Records and Reports: The contractor shall keep such records as necessary to document compliance with the EEO requirements. Such records shall be retained for a period of three years following the date of the final payment to the contractor for all contract work and shall be available at reasonable times and places for inspection by authorized representatives of the contracting agency and the FHWA.
- a. The records kept by the contractor shall document the following:

- (1) The number and work hours of minority and nonminority group members and women employed in each work classification on the project;
 - (2) The progress and efforts being made in cooperation with unions, when applicable, to increase employment opportunities for minorities and women; and
 - (3) The progress and efforts being made in locating, hiring, training, qualifying, and upgrading minorities and women.
- b. The contractors and subcontractors will submit an annual report to the contracting agency each July for the duration of the project indicating the number of minority, women, and non-minority group employees currently engaged in each work classification required by the contract work. This information is to be reported on Form FHWA-1391. The staffing data should represent the project work force on board in all or any part of the last payroll period preceding the end of July. If on-the-job training is being required by special provision, the contractor will be required to collect and report training data. The employment data should reflect the work force on board during all or any part of the last payroll period preceding the end of July.

III. NONSEGREGATED FACILITIES

This provision is applicable to all Federal-aid construction contracts and to all related construction subcontracts of more than \$10,000. 41 CFR 60-1.5.

As prescribed by 41 CFR 60-1.8, the contractor must ensure that facilities provided for employees are provided in such a manner that segregation on the basis of race, color, religion, sex, sexual orientation, gender identity, or national origin cannot result. The contractor may neither require such segregated use by written or oral policies nor tolerate such use by employee custom. The contractor's obligation extends further to ensure that its employees are not assigned to perform their services at any location under the contractor's control where the facilities are segregated. The term "facilities" includes waiting rooms, work areas, restaurants and other eating areas, time clocks, restrooms, washrooms, locker rooms and other storage or dressing areas, parking lots, drinking fountains, recreation or entertainment areas, transportation, and housing provided for employees. The contractor shall provide separate or single-user restrooms and necessary dressing or sleeping areas to assure privacy between sexes.

IV. DAVIS-BACON AND RELATED ACT PROVISIONS

This section is applicable to all Federal-aid construction projects exceeding \$2,000 and to all related subcontracts and lower-tier subcontracts (regardless of subcontract size), in accordance with 29 CFR 5.5. The requirements apply to all projects located within the right-of-way of a roadway that is functionally classified as Federal-aid highway. 23 U.S.C. 113. This excludes roadways functionally classified as local roads or rural minor collectors, which are exempt. 23 U.S.C. 101. Where applicable law requires that projects be treated as a project on a Federal-aid highway, the provisions of this subpart will apply regardless of the location of the project. Examples include: Surface Transportation Block Grant Program projects funded under 23 U.S.C. 133 [excluding recreational trails projects], the Nationally Significant Freight and Highway

Projects funded under 23 U.S.C. 117, and National Highway Freight Program projects funded under 23 U.S.C. 167.

The following provisions are from the U.S. Department of Labor regulations in 29 CFR 5.5 "Contract provisions and related matters" with minor revisions to conform to the FHWA-1273 format and FHWA program requirements.

1. Minimum wages (29 CFR 5.5)

- a. Wage rates and fringe benefits. All laborers and mechanics employed or working upon the site of the work (or otherwise working in construction or development of the project under a development statute), will be paid unconditionally and not less often than once a week, and without subsequent deduction or rebate on any account (except such payroll deductions as are permitted by regulations issued by the Secretary of Labor under the Copeland Act (29 CFR part 3)), the full amount of basic hourly wages and bona fide fringe benefits (or cash equivalents thereof) due at time of payment computed at rates not less than those contained in the wage determination of the Secretary of Labor which is attached hereto and made a part hereof, regardless of any contractual relationship which may be alleged to exist between the contractor and such laborers and mechanics. As provided in paragraphs (d) and (e) of 29 CFR 5.5, the appropriate wage determinations are effective by operation of law even if they have not been attached to the contract. Contributions made or costs reasonably anticipated for bona fide fringe benefits under the Davis-Bacon Act (40 U.S.C. 3141(2)(B)) on behalf of laborers or mechanics are considered wages paid to such laborers or mechanics, subject to the provisions of paragraph 1.e. of this section; also, regular contributions made or costs incurred for more than a weekly period (but not less often than quarterly) under plans, funds, or programs which cover the particular weekly period, are deemed to be constructively made or incurred during such weekly period. Such laborers and mechanics must be paid the appropriate wage rate and fringe benefits on the wage determination for the classification(s) of work actually performed, without regard to skill, except as provided in paragraph 4. of this section. Laborers or mechanics performing work in more than one classification may be compensated at the rate specified for each classification for the time actually worked therein: Provided, That the employer's payroll records accurately set forth the time spent in each classification in which work is performed. The wage determination (including any additional classifications and wage rates conformed under paragraph 1.c. of this section) and the Davis-Bacon poster (WH-1321) must be posted at all times by the contractor and its subcontractors at the site of the work in a prominent and accessible place where it can be easily seen by the workers.
- b. Frequently recurring classifications. (1) In addition to wage and fringe benefit rates that have been determined to be prevailing under the procedures set forth in 29 CFR part 1, a wage determination may contain, pursuant to § 1.3(f), wage and fringe benefit rates for classifications of laborers and mechanics for which conformance requests are regularly submitted pursuant to paragraph 1.c. of this section, provided that:
 - (i) The work performed by the classification is not performed by a classification in the wage determination for which a prevailing wage rate has been determined;

- (ii) The classification is used in the area by the construction industry; and
- (iii) The wage rate for the classification bears a reasonable relationship to the prevailing wage rates contained in the wage determination.
- (2) The Administrator will establish wage rates for such classifications in accordance with paragraph 1.c.(1)(iii) of this section. Work performed in such a classification must be paid at no less than the wage and fringe benefit rate listed on the wage determination for such classification.
- c. Conformance. (1) The contracting officer must require that any class of laborers or mechanics, including helpers, which is not listed in the wage determination and which is to be employed under the contract be classified in conformance with the wage determination. Conformance of an additional classification and wage rate and fringe benefits is appropriate only when the following criteria have been met:
 - (i) The work to be performed by the classification requested is not performed by a classification in the wage determination; and
 - (ii) The classification is used in the area by the construction industry; and
- (iii) The proposed wage rate, including any bona fide fringe benefits, bears a reasonable relationship to the wage rates contained in the wage determination.
- (2) The conformance process may not be used to split, subdivide, or otherwise avoid application of classifications listed in the wage determination.
- (3) If the contractor and the laborers and mechanics to be employed in the classification (if known), or their representatives, and the contracting officer agree on the classification and wage rate (including the amount designated for fringe benefits where appropriate), a report of the action taken will be sent by the contracting officer by email to DBAconformance@dol.gov. The Administrator, or an authorized representative, will approve, modify, or disapprove every additional classification action within 30 days of receipt and so advise the contracting officer or will notify the contracting officer within the 30–day period that additional time is necessary.
- (4) In the event the contractor, the laborers or mechanics to be employed in the classification or their representatives, and the contracting officer do not agree on the proposed classification and wage rate (including the amount designated for fringe benefits, where appropriate), the contracting officer will, by email to <code>DBAconformance@dol.gov</code>, refer the questions, including the views of all interested parties and the recommendation of the contracting officer, to the Administrator for determination. The Administrator, or an authorized representative, will issue a determination within 30 days of receipt and so advise the contracting officer or will notify the contracting officer within the 30–day period that additional time is necessary.
- (5) The contracting officer must promptly notify the contractor of the action taken by the Wage and Hour Division

- under paragraphs 1.c.(3) and (4) of this section. The contractor must furnish a written copy of such determination to each affected worker or it must be posted as a part of the wage determination. The wage rate (including fringe benefits where appropriate) determined pursuant to paragraph 1.c.(3) or (4) of this section must be paid to all workers performing work in the classification under this contract from the first day on which work is performed in the classification.
- d. Fringe benefits not expressed as an hourly rate. Whenever the minimum wage rate prescribed in the contract for a class of laborers or mechanics includes a fringe benefit which is not expressed as an hourly rate, the contractor may either pay the benefit as stated in the wage determination or may pay another bona fide fringe benefit or an hourly cash equivalent thereof.
- e. Unfunded plans. If the contractor does not make payments to a trustee or other third person, the contractor may consider as part of the wages of any laborer or mechanic the amount of any costs reasonably anticipated in providing bona fide fringe benefits under a plan or program, Provided, That the Secretary of Labor has found, upon the written request of the contractor, in accordance with the criteria set forth in § 5.28, that the applicable standards of the Davis-Bacon Act have been met. The Secretary of Labor may require the contractor to set aside in a separate account assets for the meeting of obligations under the plan or program.
- f. *Interest*. In the event of a failure to pay all or part of the wages required by the contract, the contractor will be required to pay interest on any underpayment of wages.

2. Withholding (29 CFR 5.5)

- a. Withholding requirements. The contracting agency may, upon its own action, or must, upon written request of an authorized representative of the Department of Labor, withhold or cause to be withheld from the contractor so much of the accrued payments or advances as may be considered necessary to satisfy the liabilities of the prime contractor or any subcontractor for the full amount of wages and monetary relief, including interest, required by the clauses set forth in this section for violations of this contract, or to satisfy any such liabilities required by any other Federal contract, or federally assisted contract subject to Davis-Bacon labor standards, that is held by the same prime contractor (as defined in § 5.2). The necessary funds may be withheld from the contractor under this contract, any other Federal contract with the same prime contractor, or any other federally assisted contract that is subject to Davis-Bacon labor standards requirements and is held by the same prime contractor, regardless of whether the other contract was awarded or assisted by the same agency, and such funds may be used to satisfy the contractor liability for which the funds were withheld. In the event of a contractor's failure to pay any laborer or mechanic, including any apprentice or helper working on the site of the work all or part of the wages required by the contract, or upon the contractor's failure to submit the required records as discussed in paragraph 3.d. of this section, the contracting agency may on its own initiative and after written notice to the contractor. take such action as may be necessary to cause the suspension of any further payment, advance, or guarantee of funds until such violations have ceased.
- b. Priority to withheld funds. The Department has priority to funds withheld or to be withheld in accordance with paragraph

- 2.a. of this section or Section V, paragraph 3.a., or both, over claims to those funds by:
- (1) A contractor's surety(ies), including without limitation performance bond sureties and payment bond sureties;
 - (2) A contracting agency for its reprocurement costs;
- (3) A trustee(s) (either a court-appointed trustee or a U.S. trustee, or both) in bankruptcy of a contractor, or a contractor's bankruptcy estate;
 - (4) A contractor's assignee(s);
 - (5) A contractor's successor(s); or
- (6) A claim asserted under the Prompt Payment Act, <u>31</u> U.S.C. 3901–3907.

3. Records and certified payrolls (29 CFR 5.5)

- a. Basic record requirements (1) Length of record retention. All regular payrolls and other basic records must be maintained by the contractor and any subcontractor during the course of the work and preserved for all laborers and mechanics working at the site of the work (or otherwise working in construction or development of the project under a development statute) for a period of at least 3 years after all the work on the prime contract is completed.
- (2) Information required. Such records must contain the name; Social Security number; last known address, telephone number, and email address of each such worker; each worker's correct classification(s) of work actually performed; hourly rates of wages paid (including rates of contributions or costs anticipated for bona fide fringe benefits or cash equivalents thereof of the types described in 40 U.S.C. 3141(2)(B) of the Davis-Bacon Act); daily and weekly number of hours actually worked in total and on each covered contract; deductions made; and actual wages paid.
- (3) Additional records relating to fringe benefits. Whenever the Secretary of Labor has found under paragraph 1.e. of this section that the wages of any laborer or mechanic include the amount of any costs reasonably anticipated in providing benefits under a plan or program described in 40 U.S.C. 3141(2)(B) of the Davis-Bacon Act, the contractor must maintain records which show that the commitment to provide such benefits is enforceable, that the plan or program is financially responsible, and that the plan or program has been communicated in writing to the laborers or mechanics affected, and records which show the costs anticipated or the actual cost incurred in providing such benefits.
- (4) Additional records relating to apprenticeship. Contractors with apprentices working under approved programs must maintain written evidence of the registration of apprenticeship programs, the registration of the apprentices, and the ratios and wage rates prescribed in the applicable programs.
- b. Certified payroll requirements (1) Frequency and method of submission. The contractor or subcontractor must submit weekly, for each week in which any DBA- or Related Actscovered work is performed, certified payrolls to the contracting

- agency. The prime contractor is responsible for the submission of all certified payrolls by all subcontractors. A contracting agency or prime contractor may permit or require contractors to submit certified payrolls through an electronic system, as long as the electronic system requires a legally valid electronic signature; the system allows the contractor, the contracting agency, and the Department of Labor to access the certified payrolls upon request for at least 3 years after the work on the prime contract has been completed; and the contracting agency or prime contractor permits other methods of submission in situations where the contractor is unable or limited in its ability to use or access the electronic system.
- (2) Information required. The certified payrolls submitted must set out accurately and completely all of the information required to be maintained under paragraph 3.a.(2) of this section, except that full Social Security numbers and last known addresses, telephone numbers, and email addresses must not be included on weekly transmittals. Instead, the certified payrolls need only include an individually identifying number for each worker (e.g., the last four digits of the worker's Social Security number). The required weekly certified payroll information may be submitted using Optional Form WH-347 or in any other format desired. Optional Form WH-347 is available for this purpose from the Wage and Hour Division website at https://www.dol.gov/sites/dolgov/files/WHD/ legacy/files/wh347/.pdf or its successor website. It is not a violation of this section for a prime contractor to require a subcontractor to provide full Social Security numbers and last known addresses, telephone numbers, and email addresses to the prime contractor for its own records, without weekly submission by the subcontractor to the contracting agency.
- (3) Statement of Compliance. Each certified payroll submitted must be accompanied by a "Statement of Compliance," signed by the contractor or subcontractor, or the contractor's or subcontractor's agent who pays or supervises the payment of the persons working on the contract, and must certify the following:
 - (i) That the certified payroll for the payroll period contains the information required to be provided under paragraph 3.b. of this section, the appropriate information and basic records are being maintained under paragraph 3.a. of this section, and such information and records are correct and complete;
 - (ii) That each laborer or mechanic (including each helper and apprentice) working on the contract during the payroll period has been paid the full weekly wages earned, without rebate, either directly or indirectly, and that no deductions have been made either directly or indirectly from the full wages earned, other than permissible deductions as set forth in 29 CFR part 3; and
 - (iii) That each laborer or mechanic has been paid not less than the applicable wage rates and fringe benefits or cash equivalents for the classification(s) of work actually performed, as specified in the applicable wage determination incorporated into the contract.
- (4) Use of Optional Form WH–347. The weekly submission of a properly executed certification set forth on the reverse side of Optional Form WH–347 will satisfy the requirement for submission of the "Statement of Compliance" required by paragraph 3.b.(3) of this section.

- (5) Signature. The signature by the contractor, subcontractor, or the contractor's or subcontractor's agent must be an original handwritten signature or a legally valid electronic signature.
- (6) Falsification. The falsification of any of the above certifications may subject the contractor or subcontractor to civil or criminal prosecution under 18 U.S.C. 1001 and 31 U.S.C. 3729.
- (7) Length of certified payroll retention. The contractor or subcontractor must preserve all certified payrolls during the course of the work and for a period of 3 years after all the work on the prime contract is completed.
- c. Contracts, subcontracts, and related documents. The contractor or subcontractor must maintain this contract or subcontract and related documents including, without limitation, bids, proposals, amendments, modifications, and extensions. The contractor or subcontractor must preserve these contracts, subcontracts, and related documents during the course of the work and for a period of 3 years after all the work on the prime contract is completed.
- d. Required disclosures and access (1) Required record disclosures and access to workers. The contractor or subcontractor must make the records required under paragraphs 3.a. through 3.c. of this section, and any other documents that the contracting agency, the State DOT, the FHWA, or the Department of Labor deems necessary to determine compliance with the labor standards provisions of any of the applicable statutes referenced by § 5.1, available for inspection, copying, or transcription by authorized representatives of the contracting agency, the State DOT, the FHWA, or the Department of Labor, and must permit such representatives to interview workers during working hours on the job.
- (2) Sanctions for non-compliance with records and worker access requirements. If the contractor or subcontractor fails to submit the required records or to make them available, or refuses to permit worker interviews during working hours on the job, the Federal agency may, after written notice to the contractor, sponsor, applicant, owner, or other entity, as the case may be, that maintains such records or that employs such workers, take such action as may be necessary to cause the suspension of any further payment, advance, or guarantee of funds. Furthermore, failure to submit the required records upon request or to make such records available, or to permit worker interviews during working hours on the job, may be grounds for debarment action pursuant to § 5.12. In addition, any contractor or other person that fails to submit the required records or make those records available to WHD within the time WHD requests that the records be produced will be precluded from introducing as evidence in an administrative proceeding under 29 CFR part 6 any of the required records that were not provided or made available to WHD. WHD will take into consideration a reasonable request from the contractor or person for an extension of the time for submission of records. WHD will determine the reasonableness of the request and may consider, among other things, the location of the records and the volume of production.
- (3) Required information disclosures. Contractors and subcontractors must maintain the full Social Security number and last known address, telephone number, and email address

of each covered worker, and must provide them upon request to the contracting agency, the State DOT, the FHWA, the contractor, or the Wage and Hour Division of the Department of Labor for purposes of an investigation or other compliance action

4. Apprentices and equal employment opportunity (29 CFR 5.5)

- a. Apprentices (1) Rate of pay. Apprentices will be permitted to work at less than the predetermined rate for the work they perform when they are employed pursuant to and individually registered in a bona fide apprenticeship program registered with the U.S. Department of Labor, Employment and Training Administration, Office of Apprenticeship (OA), or with a State Apprenticeship Agency recognized by the OA. A person who is not individually registered in the program, but who has been certified by the OA or a State Apprenticeship Agency (where appropriate) to be eligible for probationary employment as an apprentice, will be permitted to work at less than the predetermined rate for the work they perform in the first 90 days of probationary employment as an apprentice in such a program. In the event the OA or a State Apprenticeship Agency recognized by the OA withdraws approval of an apprenticeship program, the contractor will no longer be permitted to use apprentices at less than the applicable predetermined rate for the work performed until an acceptable program is approved.
- (2) Fringe benefits. Apprentices must be paid fringe benefits in accordance with the provisions of the apprenticeship program. If the apprenticeship program does not specify fringe benefits, apprentices must be paid the full amount of fringe benefits listed on the wage determination for the applicable classification. If the Administrator determines that a different practice prevails for the applicable apprentice classification, fringe benefits must be paid in accordance with that determination.
- (3) Apprenticeship ratio. The allowable ratio of apprentices to journeyworkers on the job site in any craft classification must not be greater than the ratio permitted to the contractor as to the entire work force under the registered program or the ratio applicable to the locality of the project pursuant to paragraph 4.a.(4) of this section. Any worker listed on a payroll at an apprentice wage rate, who is not registered or otherwise employed as stated in paragraph 4.a.(1) of this section, must be paid not less than the applicable wage rate on the wage determination for the classification of work actually performed. In addition, any apprentice performing work on the job site in excess of the ratio permitted under this section must be paid not less than the applicable wage rate on the wage determination for the work actually performed.
- (4) Reciprocity of ratios and wage rates. Where a contractor is performing construction on a project in a locality other than the locality in which its program is registered, the ratios and wage rates (expressed in percentages of the journeyworker's hourly rate) applicable within the locality in which the construction is being performed must be observed. If there is no applicable ratio or wage rate for the locality of the project, the ratio and wage rate specified in the contractor's registered program must be observed.
- b. Equal employment opportunity. The use of apprentices and journeyworkers under this part must be in conformity with

the equal employment opportunity requirements of Executive Order 11246, as amended, and 29 CFR part 30.

c. Apprentices and Trainees (programs of the U.S. DOT).

Apprentices and trainees working under apprenticeship and skill training programs which have been certified by the Secretary of Transportation as promoting EEO in connection with Federal-aid highway construction programs are not subject to the requirements of paragraph 4 of this Section IV. 23 CFR 230.111(e)(2). The straight time hourly wage rates for apprentices and trainees under such programs will be established by the particular programs. The ratio of apprentices and trainees to journeyworkers shall not be greater than permitted by the terms of the particular program.

- **5. Compliance with Copeland Act requirements.** The contractor shall comply with the requirements of 29 CFR part 3, which are incorporated by reference in this contract as provided in 29 CFR 5.5.
- **6. Subcontracts**. The contractor or subcontractor must insert FHWA-1273 in any subcontracts, along with the applicable wage determination(s) and such other clauses or contract modifications as the contracting agency may by appropriate instructions require, and a clause requiring the subcontractors to include these clauses and wage determination(s) in any lower tier subcontracts. The prime contractor is responsible for the compliance by any subcontractor or lower tier subcontractor with all the contract clauses in this section. In the event of any violations of these clauses, the prime contractor and any subcontractor(s) responsible will be liable for any unpaid wages and monetary relief, including interest from the date of the underpayment or loss, due to any workers of lower-tier subcontractors, and may be subject to debarment, as appropriate. 29 CFR 5.5.
- **7. Contract termination: debarment.** A breach of the contract clauses in 29 CFR 5.5 may be grounds for termination of the contract, and for debarment as a contractor and a subcontractor as provided in 29 CFR 5.12.
- **8.** Compliance with Davis-Bacon and Related Act requirements. All rulings and interpretations of the Davis-Bacon and Related Acts contained in 29 CFR parts 1, 3, and 5 are herein incorporated by reference in this contract as provided in 29 CFR 5.5.
- 9. Disputes concerning labor standards. As provided in 29 CFR 5.5, disputes arising out of the labor standards provisions of this contract shall not be subject to the general disputes clause of this contract. Such disputes shall be resolved in accordance with the procedures of the Department of Labor set forth in 29 CFR parts 5, 6, and 7. Disputes within the meaning of this clause include disputes between the contractor (or any of its subcontractors) and the contracting agency, the U.S. Department of Labor, or the employees or their representatives.
- 10. Certification of eligibility. a. By entering into this contract, the contractor certifies that neither it nor any person or firm who has an interest in the contractor's firm is a person or firm ineligible to be awarded Government contracts by virtue of $\underline{40}$ $\underline{\text{U.S.C. }3144(b)}$ or § 5.12(a).

- b. No part of this contract shall be subcontracted to any person or firm ineligible for award of a Government contract by virtue of 40 U.S.C. 3144(b) or § 5.12(a).
- c. The penalty for making false statements is prescribed in the U.S. Code, Title 18 Crimes and Criminal Procedure, $\underline{18}$ U.S.C. 1001.
- **11. Anti-retaliation**. It is unlawful for any person to discharge, demote, intimidate, threaten, restrain, coerce, blacklist, harass, or in any other manner discriminate against, or to cause any person to discharge, demote, intimidate, threaten, restrain, coerce, blacklist, harass, or in any other manner discriminate against, any worker or job applicant for:
- a. Notifying any contractor of any conduct which the worker reasonably believes constitutes a violation of the DBA, Related Acts, this part, or 29 CFR part 1 or 3;
- b. Filing any complaint, initiating or causing to be initiated any proceeding, or otherwise asserting or seeking to assert on behalf of themselves or others any right or protection under the DBA, Related Acts, this part, or 29 CFR part 1 or 3;
- c. Cooperating in any investigation or other compliance action, or testifying in any proceeding under the DBA, Related Acts, this part, or 29 CFR part 1 or 3; or
- d. Informing any other person about their rights under the DBA, Related Acts, this part, or 29 CFR part 1 or 3.

V. CONTRACT WORK HOURS AND SAFETY STANDARDS ACT

Pursuant to 29 CFR 5.5(b), the following clauses apply to any Federal-aid construction contract in an amount in excess of \$100,000 and subject to the overtime provisions of the Contract Work Hours and Safety Standards Act. These clauses shall be inserted in addition to the clauses required by 29 CFR 5.5(a) or 29 CFR 4.6. As used in this paragraph, the terms laborers and mechanics include watchpersons and guards.

- 1. Overtime requirements. No contractor or subcontractor contracting for any part of the contract work which may require or involve the employment of laborers or mechanics shall require or permit any such laborer or mechanic in any workweek in which he or she is employed on such work to work in excess of forty hours in such workweek unless such laborer or mechanic receives compensation at a rate not less than one and one-half times the basic rate of pay for all hours worked in excess of forty hours in such workweek. 29 CFR 5.5.
- 2. Violation; liability for unpaid wages; liquidated damages. In the event of any violation of the clause set forth in paragraph 1. of this section the contractor and any subcontractor responsible therefor shall be liable for the unpaid wages and interest from the date of the underpayment. In addition, such contractor and subcontractor shall be liable to the United States (in the case of work done under contract for the District of Columbia or a territory, to such District or to such territory), for liquidated damages shall be computed with respect to each individual laborer or

mechanic, including watchpersons and guards, employed in violation of the clause set forth in paragraph 1. of this section, in the sum currently provided in 29 CFR 5.5(b)(2)* for each calendar day on which such individual was required or permitted to work in excess of the standard workweek of forty hours without payment of the overtime wages required by the clause set forth in paragraph 1. of this section.

* \$31 as of January 15, 2023 (See 88 FR 88 FR 2210) as may be adjusted annually by the Department of Labor, pursuant to the Federal Civil Penalties Inflation Adjustment Act of 1990.

3. Withholding for unpaid wages and liquidated damages

- a. Withholding process. The FHWA or the contracting agency may, upon its own action, or must, upon written request of an authorized representative of the Department of Labor, withhold or cause to be withheld from the contractor so much of the accrued payments or advances as may be considered necessary to satisfy the liabilities of the prime contractor or any subcontractor for any unpaid wages; monetary relief, including interest; and liquidated damages required by the clauses set forth in this section on this contract, any other Federal contract with the same prime contractor, or any other federally assisted contract subject to the Contract Work Hours and Safety Standards Act that is held by the same prime contractor (as defined in § 5.2). The necessary funds may be withheld from the contractor under this contract, any other Federal contract with the same prime contractor, or any other federally assisted contract that is subject to the Contract Work Hours and Safety Standards Act and is held by the same prime contractor, regardless of whether the other contract was awarded or assisted by the same agency, and such funds may be used to satisfy the contractor liability for which the funds were withheld.
- b. *Priority to withheld funds*. The Department has priority to funds withheld or to be withheld in accordance with Section IV paragraph 2.a. or paragraph 3.a. of this section, or both, over claims to those funds by:
- (1) A contractor's surety(ies), including without limitation performance bond sureties and payment bond sureties;
 - (2) A contracting agency for its reprocurement costs;
- (3) A trustee(s) (either a court-appointed trustee or a U.S. trustee, or both) in bankruptcy of a contractor, or a contractor's bankruptcy estate;
 - (4) A contractor's assignee(s);
 - (5) A contractor's successor(s); or
- (6) A claim asserted under the Prompt Payment Act, <u>31</u> U.S.C. 3901–3907.
- **4. Subcontracts.** The contractor or subcontractor must insert in any subcontracts the clauses set forth in paragraphs 1. through 5. of this section and a clause requiring the subcontractors to include these clauses in any lower tier subcontracts. The prime contractor is responsible for compliance by any subcontractor or lower tier subcontractor with the clauses set forth in paragraphs 1. through 5. In the

event of any violations of these clauses, the prime contractor and any subcontractor(s) responsible will be liable for any unpaid wages and monetary relief, including interest from the date of the underpayment or loss, due to any workers of lower-tier subcontractors, and associated liquidated damages and may be subject to debarment, as appropriate.

- **5. Anti-retaliation.** It is unlawful for any person to discharge, demote, intimidate, threaten, restrain, coerce, blacklist, harass, or in any other manner discriminate against, or to cause any person to discharge, demote, intimidate, threaten, restrain, coerce, blacklist, harass, or in any other manner discriminate against, any worker or job applicant for:
- a. Notifying any contractor of any conduct which the worker reasonably believes constitutes a violation of the Contract Work Hours and Safety Standards Act (CWHSSA) or its implementing regulations in this part;
- b. Filing any complaint, initiating or causing to be initiated any proceeding, or otherwise asserting or seeking to assert on behalf of themselves or others any right or protection under CWHSSA or this part;
- c. Cooperating in any investigation or other compliance action, or testifying in any proceeding under CWHSSA or this part; or
- d. Informing any other person about their rights under CWHSSA or this part.

VI. SUBLETTING OR ASSIGNING THE CONTRACT

This provision is applicable to all Federal-aid construction contracts on the National Highway System pursuant to 23 CFR 635.116.

- 1. The contractor shall perform with its own organization contract work amounting to not less than 30 percent (or a greater percentage if specified elsewhere in the contract) of the total original contract price, excluding any specialty items designated by the contracting agency. Specialty items may be performed by subcontract and the amount of any such specialty items performed may be deducted from the total original contract price before computing the amount of work required to be performed by the contractor's own organization (23 CFR 635.116).
- a. The term "perform work with its own organization" in paragraph 1 of Section VI refers to workers employed or leased by the prime contractor, and equipment owned or rented by the prime contractor, with or without operators. Such term does not include employees or equipment of a subcontractor or lower tier subcontractor, agents of the prime contractor, or any other assignees. The term may include payments for the costs of hiring leased employees from an employee leasing firm meeting all relevant Federal and State regulatory requirements. Leased employees may only be included in this term if the prime contractor meets all of the following conditions: (based on longstanding interpretation)
- the prime contractor maintains control over the supervision of the day-to-day activities of the leased employees;
 - (2) the prime contractor remains responsible for the quality of the work of the leased employees;

- (3) the prime contractor retains all power to accept or exclude individual employees from work on the project; and
 - (4) the prime contractor remains ultimately responsible for the payment of predetermined minimum wages, the submission of payrolls, statements of compliance and all other Federal regulatory requirements.
- b. "Specialty Items" shall be construed to be limited to work that requires highly specialized knowledge, abilities, or equipment not ordinarily available in the type of contracting organizations qualified and expected to bid or propose on the contract as a whole and in general are to be limited to minor components of the overall contract. 23 CFR 635.102.
- 2. Pursuant to 23 CFR 635.116(a), the contract amount upon which the requirements set forth in paragraph (1) of Section VI is computed includes the cost of material and manufactured products which are to be purchased or produced by the contractor under the contract provisions.
- 3. Pursuant to 23 CFR 635.116(c), the contractor shall furnish (a) a competent superintendent or supervisor who is employed by the firm, has full authority to direct performance of the work in accordance with the contract requirements, and is in charge of all construction operations (regardless of who performs the work) and (b) such other of its own organizational resources (supervision, management, and engineering services) as the contracting officer determines is necessary to assure the performance of the contract.
- 4. No portion of the contract shall be sublet, assigned or otherwise disposed of except with the written consent of the contracting officer, or authorized representative, and such consent when given shall not be construed to relieve the contractor of any responsibility for the fulfillment of the contract. Written consent will be given only after the contracting agency has assured that each subcontract is evidenced in writing and that it contains all pertinent provisions and requirements of the prime contract. (based on long-standing interpretation of 23 CFR 635.116).
- 5. The 30-percent self-performance requirement of paragraph (1) is not applicable to design-build contracts; however, contracting agencies may establish their own self-performance requirements. 23 CFR 635.116(d).

VII. SAFETY: ACCIDENT PREVENTION

This provision is applicable to all Federal-aid construction contracts and to all related subcontracts.

- 1. In the performance of this contract the contractor shall comply with all applicable Federal, State, and local laws governing safety, health, and sanitation (23 CFR Part 635). The contractor shall provide all safeguards, safety devices and protective equipment and take any other needed actions as it determines, or as the contracting officer may determine, to be reasonably necessary to protect the life and health of employees on the job and the safety of the public and to protect property in connection with the performance of the work covered by the contract. 23 CFR 635.108.
- 2. It is a condition of this contract, and shall be made a condition of each subcontract, which the contractor enters into pursuant to this contract, that the contractor and any subcontractor shall not permit any employee, in performance of the contract, to work in surroundings or under conditions which are unsanitary, hazardous or dangerous to his/her health or safety, as determined under construction safety and

health standards (29 CFR Part 1926) promulgated by the Secretary of Labor, in accordance with Section 107 of the Contract Work Hours and Safety Standards Act (40 U.S.C. 3704). 29 CFR 1926.10.

3. Pursuant to 29 CFR 1926.3, it is a condition of this contract that the Secretary of Labor or authorized representative thereof, shall have right of entry to any site of contract performance to inspect or investigate the matter of compliance with the construction safety and health standards and to carry out the duties of the Secretary under Section 107 of the Contract Work Hours and Safety Standards Act (40 U.S.C. 3704).

VIII. FALSE STATEMENTS CONCERNING HIGHWAY PROJECTS

This provision is applicable to all Federal-aid construction contracts and to all related subcontracts.

In order to assure high quality and durable construction in conformity with approved plans and specifications and a high degree of reliability on statements and representations made by engineers, contractors, suppliers, and workers on Federal-aid highway projects, it is essential that all persons concerned with the project perform their functions as carefully, thoroughly, and honestly as possible. Willful falsification, distortion, or misrepresentation with respect to any facts related to the project is a violation of Federal law. To prevent any misunderstanding regarding the seriousness of these and similar acts, Form FHWA-1022 shall be posted on each Federal-aid highway project (23 CFR Part 635) in one or more places where it is readily available to all persons concerned with the project:

18 U.S.C. 1020 reads as follows:

"Whoever, being an officer, agent, or employee of the United States, or of any State or Territory, or whoever, whether a person, association, firm, or corporation, knowingly makes any false statement, false representation, or false report as to the character, quality, quantity, or cost of the material used or to be used, or the quantity or quality of the work performed or to be performed, or the cost thereof in connection with the submission of plans, maps, specifications, contracts, or costs of construction on any highway or related project submitted for approval to the Secretary of Transportation; or

Whoever knowingly makes any false statement, false representation, false report or false claim with respect to the character, quality, quantity, or cost of any work performed or to be performed, or materials furnished or to be furnished, in connection with the construction of any highway or related project approved by the Secretary of Transportation; or

Whoever knowingly makes any false statement or false representation as to material fact in any statement, certificate, or report submitted pursuant to provisions of the Federal-aid Roads Act approved July 11, 1916, (39 Stat. 355), as amended and supplemented;

Shall be fined under this title or imprisoned not more than 5 years or both."

IX. IMPLEMENTATION OF CLEAN AIR ACT AND FEDERAL WATER POLLUTION CONTROL ACT (42 U.S.C. 7606; 2 CFR 200.88; EO 11738)

This provision is applicable to all Federal-aid construction contracts in excess of \$150,000 and to all related subcontracts. 48 CFR 2.101; 2 CFR 200.327.

By submission of this bid/proposal or the execution of this contract or subcontract, as appropriate, the bidder, proposer, Federal-aid construction contractor, subcontractor, supplier, or vendor agrees to comply with all applicable standards, orders or regulations issued pursuant to the Clean Air Act (42 U.S.C. 7401-7671q) and the Federal Water Pollution Control Act, as amended (33 U.S.C. 1251-1387). Violations must be reported to the Federal Highway Administration and the Regional Office of the Environmental Protection Agency. 2 CFR Part 200, Appendix II.

The contractor agrees to include or cause to be included the requirements of this Section in every subcontract, and further agrees to take such action as the contracting agency may direct as a means of enforcing such requirements. 2 CFR 200.327.

X. CERTIFICATION REGARDING DEBARMENT, SUSPENSION, INELIGIBILITY AND VOLUNTARY EXCLUSION

This provision is applicable to all Federal-aid construction contracts, design-build contracts, subcontracts, lower-tier subcontracts, purchase orders, lease agreements, consultant contracts or any other covered transaction requiring FHWA approval or that is estimated to cost \$25,000 or more – as defined in 2 CFR Parts 180 and 1200. 2 CFR 180.220 and 1200.220.

1. Instructions for Certification – First Tier Participants:

- a. By signing and submitting this proposal, the prospective first tier participant is providing the certification set out below.
- b. The inability of a person to provide the certification set out below will not necessarily result in denial of participation in this covered transaction. The prospective first tier participant shall submit an explanation of why it cannot provide the certification set out below. The certification or explanation will be considered in connection with the department or agency's determination whether to enter into this transaction. However, failure of the prospective first tier participant to furnish a certification or an explanation shall disqualify such a person from participation in this transaction. 2 CFR 180.320.
- c. The certification in this clause is a material representation of fact upon which reliance was placed when the contracting agency determined to enter into this transaction. If it is later determined that the prospective participant knowingly rendered an erroneous certification, in addition to other remedies available to the Federal Government, the contracting agency may terminate this transaction for cause of default. 2 CFR 180.325.
- d. The prospective first tier participant shall provide immediate written notice to the contracting agency to whom this proposal is submitted if any time the prospective first tier participant learns that its certification was erroneous when submitted or has become erroneous by reason of changed circumstances. 2 CFR 180.345 and 180.350.

- e. The terms "covered transaction," "debarred,"
 "suspended," "ineligible," "participant," "person," "principal,"
 and "voluntarily excluded," as used in this clause, are defined
 in 2 CFR Parts 180, Subpart I, 180.900-180.1020, and 1200.
 "First Tier Covered Transactions" refers to any covered
 transaction between a recipient or subrecipient of Federal
 funds and a participant (such as the prime or general contract).
 "Lower Tier Covered Transactions" refers to any covered
 transaction under a First Tier Covered Transaction (such as
 subcontracts). "First Tier Participant" refers to the participant
 who has entered into a covered transaction with a recipient or
 subrecipient of Federal funds (such as the prime or general
 contractor). "Lower Tier Participant" refers any participant who
 has entered into a covered transaction with a First Tier
 Participant or other Lower Tier Participants (such as
 subcontractors and suppliers).
- f. The prospective first tier participant agrees by submitting this proposal that, should the proposed covered transaction be entered into, it shall not knowingly enter into any lower tier covered transaction with a person who is debarred, suspended, declared ineligible, or voluntarily excluded from participation in this covered transaction, unless authorized by the department or agency entering into this transaction. 2 CFR 180.330.
- g. The prospective first tier participant further agrees by submitting this proposal that it will include the clause titled "Certification Regarding Debarment, Suspension, Ineligibility and Voluntary Exclusion-Lower Tier Covered Transactions," provided by the department or contracting agency, entering into this covered transaction, without modification, in all lower tier covered transactions and in all solicitations for lower tier covered transactions exceeding the \$25,000 threshold. 2 CFR 180.220 and 180.300.
- h. A participant in a covered transaction may rely upon a certification of a prospective participant in a lower tier covered transaction that is not debarred, suspended, ineligible, or voluntarily excluded from the covered transaction, unless it knows that the certification is erroneous. 2 CFR 180.300; 180.320, and 180.325. A participant is responsible for ensuring that its principals are not suspended, debarred, or otherwise ineligible to participate in covered transactions. 2 CFR 180.335. To verify the eligibility of its principals, as well as the eligibility of any lower tier prospective participants, each participant may, but is not required to, check the System for Award Management website (https://www.sam.gov/). 2 CFR 180.300, 180.320, and 180.325.
- i. Nothing contained in the foregoing shall be construed to require the establishment of a system of records in order to render in good faith the certification required by this clause. The knowledge and information of the prospective participant is not required to exceed that which is normally possessed by a prudent person in the ordinary course of business dealings.
- j. Except for transactions authorized under paragraph (f) of these instructions, if a participant in a covered transaction knowingly enters into a lower tier covered transaction with a person who is suspended, debarred, ineligible, or voluntarily excluded from participation in this transaction, in addition to other remedies available to the Federal Government, the department or agency may terminate this transaction for cause or default. 2 CFR 180.325.

* * * * *

2. Certification Regarding Debarment, Suspension, Ineligibility and Voluntary Exclusion – First Tier Participants:

- a. The prospective first tier participant certifies to the best of its knowledge and belief, that it and its principals:
- (1) Are not presently debarred, suspended, proposed for debarment, declared ineligible, or voluntarily excluded from participating in covered transactions by any Federal department or agency, 2 CFR 180.335;.
- (2) Have not within a three-year period preceding this proposal been convicted of or had a civil judgment rendered against them for commission of fraud or a criminal offense in connection with obtaining, attempting to obtain, or performing a public (Federal, State, or local) transaction or contract under a public transaction; violation of Federal or State antitrust statutes or commission of embezzlement, theft, forgery, bribery, falsification or destruction of records, making false statements, or receiving stolen property, 2 CFR 180.800;
- (3) Are not presently indicted for or otherwise criminally or civilly charged by a governmental entity (Federal, State or local) with commission of any of the offenses enumerated in paragraph (a)(2) of this certification, 2 CFR 180.700 and 180.800: and
- (4) Have not within a three-year period preceding this application/proposal had one or more public transactions (Federal, State or local) terminated for cause or default. 2 CFR 180.335(d).
- (5) Are not a corporation that has been convicted of a felony violation under any Federal law within the two-year period preceding this proposal (USDOT Order 4200.6 implementing appropriations act requirements); and
- (6) Are not a corporation with any unpaid Federal tax liability that has been assessed, for which all judicial and administrative remedies have been exhausted, or have lapsed, and that is not being paid in a timely manner pursuant to an agreement with the authority responsible for collecting the tax liability (USDOT Order 4200.6 implementing appropriations act requirements).
- b. Where the prospective participant is unable to certify to any of the statements in this certification, such prospective participant should attach an explanation to this proposal. 2 CFR 180.335 and 180.340.

* * * * *

3. Instructions for Certification - Lower Tier Participants:

(Applicable to all subcontracts, purchase orders, and other lower tier transactions requiring prior FHWA approval or estimated to cost \$25,000 or more - 2 CFR Parts 180 and 1200). 2 CFR 180.220 and 1200.220.

- a. By signing and submitting this proposal, the prospective lower tier participant is providing the certification set out below.
- b. The certification in this clause is a material representation of fact upon which reliance was placed when this transaction was entered into. If it is later determined that the prospective lower tier participant knowingly rendered an erroneous certification, in addition to other remedies available to the Federal Government, the department, or agency with which

this transaction originated may pursue available remedies, including suspension and/or debarment.

- c. The prospective lower tier participant shall provide immediate written notice to the person to which this proposal is submitted if at any time the prospective lower tier participant learns that its certification was erroneous by reason of changed circumstances. 2 CFR 180.365.
- d. The terms "covered transaction," "debarred," "suspended," "ineligible," "participant," "person," "principal," and "voluntarily excluded," as used in this clause, are defined in 2 CFR Parts 180, Subpart I, 180.900 – 180.1020, and 1200. You may contact the person to which this proposal is submitted for assistance in obtaining a copy of those regulations. "First Tier Covered Transactions" refers to any covered transaction between a recipient or subrecipient of Federal funds and a participant (such as the prime or general contract). "Lower Tier Covered Transactions" refers to any covered transaction under a First Tier Covered Transaction (such as subcontracts). "First Tier Participant" refers to the participant who has entered into a covered transaction with a recipient or subrecipient of Federal funds (such as the prime or general contractor). "Lower Tier Participant" refers any participant who has entered into a covered transaction with a First Tier Participant or other Lower Tier Participants (such as subcontractors and suppliers).
- e. The prospective lower tier participant agrees by submitting this proposal that, should the proposed covered transaction be entered into, it shall not knowingly enter into any lower tier covered transaction with a person who is debarred, suspended, declared ineligible, or voluntarily excluded from participation in this covered transaction, unless authorized by the department or agency with which this transaction originated. 2 CFR 1200.220 and 1200.332.
- f. The prospective lower tier participant further agrees by submitting this proposal that it will include this clause titled "Certification Regarding Debarment, Suspension, Ineligibility and Voluntary Exclusion-Lower Tier Covered Transaction," without modification, in all lower tier covered transactions and in all solicitations for lower tier covered transactions exceeding the \$25,000 threshold. 2 CFR 180.220 and 1200.220.
- g. A participant in a covered transaction may rely upon a certification of a prospective participant in a lower tier covered transaction that is not debarred, suspended, ineligible, or voluntarily excluded from the covered transaction, unless it knows that the certification is erroneous. A participant is responsible for ensuring that its principals are not suspended, debarred, or otherwise ineligible to participate in covered transactions. To verify the eligibility of its principals, as well as the eligibility of any lower tier prospective participants, each participant may, but is not required to, check the System for Award Management website (https://www.sam.gov/), which is compiled by the General Services Administration. 2 CFR 180.300, 180.320, 180.330, and 180.335.
- h. Nothing contained in the foregoing shall be construed to require establishment of a system of records in order to render in good faith the certification required by this clause. The knowledge and information of participant is not required to exceed that which is normally possessed by a prudent person in the ordinary course of business dealings.
- i. Except for transactions authorized under paragraph e of these instructions, if a participant in a covered transaction knowingly enters into a lower tier covered transaction with a person who is suspended, debarred, ineligible, or voluntarily

excluded from participation in this transaction, in addition to other remedies available to the Federal Government, the department or agency with which this transaction originated may pursue available remedies, including suspension and/or debarment. 2 CFR 180.325.

* * * * *

4. Certification Regarding Debarment, Suspension, Ineligibility and Voluntary Exclusion--Lower Tier Participants:

- a. The prospective lower tier participant certifies, by submission of this proposal, that neither it nor its principals:
- (1) is presently debarred, suspended, proposed for debarment, declared ineligible, or voluntarily excluded from participating in covered transactions by any Federal department or agency, 2 CFR 180.355;
- (2) is a corporation that has been convicted of a felony violation under any Federal law within the two-year period preceding this proposal (USDOT Order 4200.6 implementing appropriations act requirements); and
- (3) is a corporation with any unpaid Federal tax liability that has been assessed, for which all judicial and administrative remedies have been exhausted, or have lapsed, and that is not being paid in a timely manner pursuant to an agreement with the authority responsible for collecting the tax liability. (USDOT Order 4200.6 implementing appropriations act requirements)
- b. Where the prospective lower tier participant is unable to certify to any of the statements in this certification, such prospective participant should attach an explanation to this proposal.

* * * * *

XI. CERTIFICATION REGARDING USE OF CONTRACT FUNDS FOR LOBBYING

This provision is applicable to all Federal-aid construction contracts and to all related subcontracts which exceed \$100,000. 49 CFR Part 20, App. A.

- 1. The prospective participant certifies, by signing and submitting this bid or proposal, to the best of his or her knowledge and belief. that:
- a. No Federal appropriated funds have been paid or will be paid, by or on behalf of the undersigned, to any person for influencing or attempting to influence an officer or employee of any Federal agency, a Member of Congress, an officer or employee of Congress, or an employee of a Member of Congress in connection with the awarding of any Federal contract, the making of any Federal grant, the making of any Federal loan, the entering into of any cooperative agreement, and the extension, continuation, renewal, amendment, or modification of any Federal contract, grant, loan, or cooperative agreement.
- b. If any funds other than Federal appropriated funds have been paid or will be paid to any person for influencing or attempting to influence an officer or employee of any Federal agency, a Member of Congress, an officer or employee of Congress, or an employee of a Member of Congress in connection with this Federal contract, grant, loan, or

cooperative agreement, the undersigned shall complete and submit Standard Form-LLL, "Disclosure Form to Report Lobbying," in accordance with its instructions.

- 2. This certification is a material representation of fact upon which reliance was placed when this transaction was made or entered into. Submission of this certification is a prerequisite for making or entering into this transaction imposed by 31 U.S.C. 1352. Any person who fails to file the required certification shall be subject to a civil penalty of not less than \$10,000 and not more than \$100,000 for each such failure.
- 3. The prospective participant also agrees by submitting its bid or proposal that the participant shall require that the language of this certification be included in all lower tier subcontracts, which exceed \$100,000 and that all such recipients shall certify and disclose accordingly.

XII. USE OF UNITED STATES-FLAG VESSELS:

This provision is applicable to all Federal-aid construction contracts, design-build contracts, subcontracts, lower-tier subcontracts, purchase orders, lease agreements, or any other covered transaction. 46 CFR Part 381.

This requirement applies to material or equipment that is acquired for a specific Federal-aid highway project. 46 CFR 381.7. It is not applicable to goods or materials that come into inventories independent of an FHWA funded-contract.

When oceanic shipments (or shipments across the Great Lakes) are necessary for materials or equipment acquired for a specific Federal-aid construction project, the bidder, proposer, contractor, subcontractor, or vendor agrees:

- 1. To utilize privately owned United States-flag commercial vessels to ship at least 50 percent of the gross tonnage (computed separately for dry bulk carriers, dry cargo liners, and tankers) involved, whenever shipping any equipment, material, or commodities pursuant to this contract, to the extent such vessels are available at fair and reasonable rates for United States-flag commercial vessels. 46 CFR 381.7.
- 2. To furnish within 20 days following the date of loading for shipments originating within the United States or within 30 working days following the date of loading for shipments originating outside the United States, a legible copy of a rated, 'on-board' commercial ocean bill-of-lading in English for each shipment of cargo described in paragraph (b)(1) of this section to both the Contracting Officer (through the prime contractor in the case of subcontractor bills-of-lading) and to the Office of Cargo and Commercial Sealift (MAR-620), Maritime Administration, Washington, DC 20590. (MARAD requires copies of the ocean carrier's (master) bills of lading, certified onboard, dated, with rates and charges. These bills of lading may contain business sensitive information and therefore may be submitted directly to MARAD by the Ocean Transportation Intermediary on behalf of the contractor). 46 CFR 381.7.

ATTACHMENT A - EMPLOYMENT AND MATERIALS PREFERENCE FOR APPALACHIAN DEVELOPMENT HIGHWAY SYSTEM OR APPALACHIAN LOCAL ACCESS ROAD CONTRACTS (23 CFR 633, Subpart B, Appendix B) This provision is applicable to all Federal-aid projects funded under the Appalachian Regional Development Act of 1965.

- 1. During the performance of this contract, the contractor undertaking to do work which is, or reasonably may be, done as on-site work, shall give preference to qualified persons who regularly reside in the labor area as designated by the DOL wherein the contract work is situated, or the subregion, or the Appalachian counties of the State wherein the contract work is situated, except:
- a. To the extent that qualified persons regularly residing in the area are not available.
- b. For the reasonable needs of the contractor to employ supervisory or specially experienced personnel necessary to assure an efficient execution of the contract work.
- c. For the obligation of the contractor to offer employment to present or former employees as the result of a lawful collective bargaining contract, provided that the number of nonresident persons employed under this subparagraph (1c) shall not exceed 20 percent of the total number of employees employed by the contractor on the contract work, except as provided in subparagraph (4) below.
- 2. The contractor shall place a job order with the State Employment Service indicating (a) the classifications of the laborers, mechanics and other employees required to perform the contract work, (b) the number of employees required in each classification, (c) the date on which the participant estimates such employees will be required, and (d) any other pertinent information required by the State Employment Service to complete the job order form. The job order may be placed with the State Employment Service in writing or by telephone. If during the course of the contract work, the information submitted by the contractor in the original job order is substantially modified, the participant shall promptly notify the State Employment Service.
- 3. The contractor shall give full consideration to all qualified job applicants referred to him by the State Employment Service. The contractor is not required to grant employment to any job applicants who, in his opinion, are not qualified to perform the classification of work required.
- 4. If, within one week following the placing of a job order by the contractor with the State Employment Service, the State Employment Service is unable to refer any qualified job applicants to the contractor, or less than the number requested, the State Employment Service will forward a certificate to the contractor indicating the unavailability of applicants. Such certificate shall be made a part of the contractor's permanent project records. Upon receipt of this certificate, the contractor may employ persons who do not normally reside in the labor area to fill positions covered by the certificate, notwithstanding the provisions of subparagraph (1c) above
- 5. The provisions of 23 CFR 633.207(e) allow the contracting agency to provide a contractual preference for the use of mineral resource materials native to the Appalachian region
- 6. The contractor shall include the provisions of Sections 1 through 4 of this Attachment A in every subcontract for work which is, or reasonably may be, done as on-site work.

NON-DISCRIMINATION PROVISIONS

During the performance of this contract, the contractor, for itself, its assignees, and successors in interest (hereinafter referred to as the "contractor") agrees as follows:

- **1. Compliance with Regulations:** The contractor (hereinafter includes consultants) will comply with the Acts and the Regulations relative to Non-discrimination in Federally-assisted programs of the U.S. Department of Transportation, Federal Highway Administration, as they may be amended from time to time, which are herein incorporated by reference and made a part of this contract.
- **2. Non-discrimination:** The contractor, with regard to the work performed by it during the contract, will not discriminate on the grounds of race, color, or national origin in the selection and retention of subcontractors, including procurements of materials and leases of equipment. The contractor will not participate directly or indirectly in the discrimination prohibited by the Acts and the Regulations, including employment practices when the contract covers any activity, project, or program set forth in Appendix B of 49 CFR Part 21.
- **3. Solicitations for Subcontracts, Including Procurements of Materials and Equipment:** In all solicitations, either by competitive bidding, or negotiation made by the contractor for work to be performed under a subcontract, including procurements of materials, or leases of equipment, each potential subcontractor or supplier will be notified by the contractor of the contractor's obligations under this contract and the Acts and the Regulations relative to Non-discrimination on the grounds of race, color, or national origin.
- **4. Information and Reports:** The contractor will provide all information and reports required by the Acts, the Regulations, and directives issued pursuant thereto and will permit access to its books, records, accounts, other sources of information, and its facilities as may be determined by the Recipient or the Federal Highway Administration to be pertinent to ascertain compliance with such Acts, Regulations, and instructions. Where any information required of a contractor is in the exclusive possession of another who fails or refuses to furnish the information, the contractor will so certify to the Recipient or the Federal Highway Administration, as appropriate, and will set forth what efforts it has made to obtain the information.
- **5. Sanctions for Noncompliance:** In the event of a contractor's noncompliance with the Non-discrimination provisions of this contract, the Recipient will impose such contract sanctions as it or the Federal Highway Administration may determine to be appropriate, including, but not limited to:
 - a. Withholding payments to the contractor under the contract until the contractor complies; and/or
 - b. Cancelling, terminating, or suspending a contract, in whole or in part.
- **6. Incorporation of Provisions:** The contractor will include the provisions of paragraphs one through six in every subcontract, including procurements of materials and leases of equipment, unless exempt by the Acts, the Regulations and directives issued pursuant thereto. The contractor will take action with respect to any subcontract or procurement as the Recipient or the Federal Highway Administration may direct as a means of enforcing such provisions including sanctions for noncompliance. Provided, that if the contractor becomes involved in, or is threatened with litigation by a subcontractor, or supplier because of such direction, the contractor may request the Recipient to enter into any litigation to protect the interests of the Recipient. In addition, the contractor may request the United States to enter into the litigation to protect the interests of the United States.

During the performance of this contract, the contractor, for itself, its assignees, and successors in interest (hereinafter referred to as the "contractor") agrees to comply with the following non-discrimination statutes and authorities; including but not limited to:

Pertinent Non-Discrimination Authorities:

- Title VI of the Civil Rights Act of 1964 (42 U.S.C. § 2000d et seq., 78 stat. 252), (prohibits discrimination on the basis of race, color, national origin); and 49 CFR Part 21.
- The Uniform Relocation Assistance and Real Property Acquisition Policies Act of 1970, (42 U.S.C. § 4601), (prohibits unfair treatment of persons displaced or whose property has been acquired because of Federal or Federal-aid programs and projects);
- Federal-Aid Highway Act of 1973, (23 U.S.C. § 324 et seq.), (prohibits discrimination on the basis of sex);
- Section 504 of the Rehabilitation Act of 1973, (29 U.S.C. § 794 et seq.), as amended, (prohibits discrimination on the basis of disability); and 49 CFR Part 27;
- The Age Discrimination Act of 1975, as amended, (42 U.S.C. § 6101 et seq.), (prohibits discrimination on the basis of age);
- Airport and Airway Improvement Act of 1982, (49 USC § 471, Section 47123), as amended, (prohibits discrimination based on race, creed, color, national origin, or sex);
- The Civil Rights Restoration Act of 1987, (PL 100-209), (Broadened the scope, coverage and applicability of Title VI of the Civil Rights Act of 1964, The Age Discrimination Act of 1975 and Section 504 of the Rehabilitation Act of 1973, by expanding the definition of the terms "programs or activities" to include all of the programs or activities of the Federal-aid recipients, subrecipients and contractors, whether such programs or activities are Federally funded or not);
- Titles II and III of the Americans with Disabilities Act, which prohibit discrimination on the basis of disability in the operation of public entities, public and private transportation systems, places of public accommodation, and certain testing entities (42 U.S.C. §§ 12131-12189) as implemented by Department of Transportation regulations at 49 C.F.R. parts 37 and 38;
- The Federal Aviation Administration's Non-discrimination statute (49 U.S.C. § 47123) (prohibits discrimination on the basis of race, color, national origin, and sex);
- Executive Order 12898, Federal Actions to Address Environmental Justice in Minority Populations and Low-Income Populations, which ensures Non-discrimination against minority populations by discouraging programs, policies, and activities with disproportionately high and adverse human health or environmental effects on minority and low-income populations;
- Executive Order 13166, Improving Access to Services for Persons with Limited English
 Proficiency, and resulting agency guidance, national origin discrimination includes discrimination
 because of Limited English proficiency (LEP). To ensure compliance with Title VI, you must take
 reasonable steps to ensure that LEP persons have meaningful access to your programs (70 Fed.
 Reg. at 74087 to 74100);
- Title IX of the Education Amendments of 1972, as amended, which prohibits you from discriminating because of sex in education programs or activities (20 U.S.C. 1681 et seq).

NOTICE OF REQUIREMENT FOR AFFIRMATIVE ACTION TO ENSURE EQUAL EMPLOYMENT OPPORTUNITY (EXECUTIVE ORDER 11246)

- 1. The Offeror's or Bidder's attention is called to the "Employment Practices" and "Equal Opportunity Clause" set forth in the Required Contract Provisions, FHWA 1273.
- 2. The goals and timetables for minority and female participation expressed in percentage terms for the contractor's aggregate work force in each trade, on all construction work in the covered area, are as follows:

Goals for Minority Participation for Each Trade:

| County | <u>%</u> | County | <u>%</u> | County | % |
|-------------|----------|-----------|----------|-------------|-----|
| Adams | 1.7 | Iowa | 1.7 | Polk | 2.2 |
| Ashland | 1.2 | Iron | 1.2 | Portage | 0.6 |
| Barron | 0.6 | Jackson | 0.6 | Price | 0.6 |
| Bayfield | 1.2 | Jefferson | 7.0 | Racine | 8.4 |
| Brown | 1.3 | Juneau | 0.6 | Richland | 1.7 |
| Buffalo | 0.6 | Kenosha | 3.0 | Rock | 3.1 |
| Burnett | 2.2 | Kewaunee | 1.0 | Rusk | 0.6 |
| Calumet | 0.9 | La Crosse | 0.9 | St. Croix | 2.9 |
| Chippewa | 0.5 | Lafayette | 0.5 | Sauk | 1.7 |
| Clark | 0.6 | Langlade | 0.6 | Sawyer | 0.6 |
| Columbia | 1.7 | Lincoln | 0.6 | Shawano | 1.0 |
| Crawford | 0.5 | Manitowoc | 1.0 | Sheboygan | 7.0 |
| Dane | 2.2 | Marathon | 0.6 | Taylor | 0.6 |
| Dodge | 7.0 | Marinette | 1.0 | Trempealeau | 0.6 |
| Door | 1.0 | Marquette | 1.7 | Vernon | 0.6 |
| Douglas | 1.0 | Menominee | 1.0 | Vilas | 0.6 |
| Dunn | 0.6 | Milwaukee | 8.0 | Walworth | 7.0 |
| Eau Claire | 0.5 | Monroe | 0.6 | Washburn | 0.6 |
| Florence | 1.0 | Oconto | 1.0 | Washington | 8.0 |
| Fond du Lac | 1.0 | Oneida | 0.6 | Waukesha | 8.0 |
| Forest | 1.0 | Outagamie | 0.9 | Waupaca | 1.0 |
| Grant | 0.5 | Ozaukee | 8.0 | Waushara | 1.0 |
| Green | 1.7 | Pepin | 0.6 | Winnebago | 0.9 |
| Green Lake | 1.0 | Pierce | 2.2 | Wood | 0.6 |

Goals for female participation for each trade: 6.9%

These goals are applicable to all the contractor's construction work, (whether or not it is federal or federally assisted), performed in the covered area. If the contractor performs construction work in the geographical area located outside of the covered area, it shall apply the goals established for such geographical area where the work is actually performed. With regard to this second area, the contractor also is subject to the goals for both its federally involved and nonfederally involved construction.

The contractor's compliance with the Executive Order and the Regulations in 41 CFR Part 60-4 shall be based on its implementation of the Equal Opportunity Clause, specific affirmative action obligations required by the specifications set forth in 41 CFR 60-4.3(a), and its efforts to meet the goals. The hours of minority and female employment and training must be substantially uniform throughout the length of the contract, and in each trade, and the contractor shall make a good faith effort to employ minorities and women evenly on each of its projects. The transfer of minority or female employees or trainees from contractor to contractor or from project to project for the sole purpose of meeting the contractor's goals shall be a violation of the contract, the Executive Order and the Regulations in 41 CFR Part 60-4. Compliance with the goals will be measured against the total work hours performed.

3. The contractor shall provide written notification to the Director of the Office of Federal Contract Compliance Programs within ten (10) working days of award of any construction subcontract in excess of \$10,000.00 at any tier for construction work under the contract resulting from this solicitation. The notification shall list the name, address and telephone number of the subcontractor, employer identification number of the subcontractor; estimated dollar amount of the subcontract; estimated starting and completion dates of the subcontract; and the geographical area in which the subcontract is to be performed.

As referred to in this section, the Director means:

Director
Office of Federal Contract Compliance Programs
Ruess Federal Plaza
310 W. Wisconsin Ave., Suite 1115
Milwaukee, WI 53202

The "Employer Identification Number" means the Federal Social Security number used on the Employer's Quarterly Federal Tax Return, U.S. Treasury Department Form 941.

4. As used in this notice, and in the contract resulting from solicitation, the "covered area" is the county(ies) in Wisconsin to which this proposal applies.

ADDITIONAL FEDERAL-AID PROVISIONS

NOTICE TO ALL BIDDERS

To report bid rigging activities call:

1-800-424-9071

The U.S. Department of Transportation (DOT) operates the above toll-free "hotline" Monday through Friday, 8:00 a.m. to 5:00 p.m., Eastern Time. Anyone with knowledge of possible bid rigging, bidding collusion, or other fraudulent activities should use the "hotline" to report such activities.

The "hotline" is part of the DOT's continuing effort to identify and investigate highway construction contract fraud and abuse and is operated under the direction of the DOT Inspector General. All information will be treated confidentially and caller anonymity will be respected.

BUY AMERICA PROVISION

Buy America (as documented in <u>88 FR 57750 (2 CFR part 184 and 200)</u> from the Office of Management and Budget: <u>Federal Register: Guidance for Grants and Agreements</u>) shall be domestic products and permanently incorporated in this project as classified in the following three categories, and as noted in the Construction and Materials Manual (CMM):

1. Iron and Steel

All iron and steel manufacturing and coating processes (from the initial melting stage through the application of coatings) must have occurred within the United States. Coating includes epoxy coating, galvanizing, painting and any other coating that protects or enhances the value of a material subject to the requirements of Buy America.

The exemption of the iron and steel manufacturing and coating processes Buy America requirement is the minimal use of foreign materials if the total cost of such material permanently incorporated in the product does not exceed one-tenth of one percent (1/10 of 1%) of the total contract cost or \$2,500.00, whichever is greater. For purposes of this paragraph, the cost is that shown to be the value of the subject products as they are delivered to the project.

2. Manufactured Product

All manufactured products (as defined in CMM 228.5) are covered under a previous waiver from 1983 and are currently exempt from Buy America.

3. Construction Material

All construction materials (as defined in <u>88 FR 57750 (2 CFR part 184 and 200)</u> and as referenced in CMM 228.5) must comply with Buy America. All manufacturing process of construction materials must occur in the United States.

<u>88 FR 55817 (DOT-OST-2022-0124)</u> allows a limited waiver of Buy America requirements for de minimis costs and small grants.

- The Total value of the non-compliant products is no more than the lesser of \$1,000,000 or 5% of total applicable costs for the project¹; or
- The total amount of Federal financial assistance applied to the project, through awards or subaward, is below \$500,000²

The contractor shall take actions and provide documentation conforming to CMM 228.5 to ensure compliance with this Buy America provision.

https://wisconsindot.gov/rdwy/cmm/cm-02-28.pdf

Upon completion of the project, certify to the engineer, in writing using department form DT4567 that all iron and steel, manufactured products, and construction materials conform to this Buy America provision.

Form DT4567 is available at: https://wisconsindot.gov/Documents/formdocs/dt4567.docx

Attach a list of iron or steel and construction material exemptions and their associated costs to the certification form.

¹ The de minimis public interest waiver does not apply to iron and steel subject to the requirements of 23 U.S.C. 313 on financial assistant administered by FHWA. The de minimis threshold in 23 CFR 635.410(b)(4) continues to apply for iron and steel. 2 The small grant portion of the waiver does not apply to iron, steel, and manufactured goods subject to the requirements of 49 U.S.C. 22905(a).

CARGO PREFERENCE ACT REQUIREMENT

All Federal-aid projects shall comply with 46 CFR 381.7 (a) – (b) as follows:

- (a) Agreement Clauses. "Use of United States-flag vessels:"
- (1) Pursuant to Pub. L. 664 (43 U.S.C. 1241(b)) at least 50 percent of any equipment, materials or commodities procured, contracted for or otherwise obtained with funds granted, guaranteed, loaned, or advanced by the U.S. Government under this agreement, and which may be transported by ocean vessel, shall be transported on privately owned United States-flag commercial vessels, if available.
- (2) Within 20 days following the date of loading for shipments originating within the United States or within 30 working days following the date of loading for shipments originating outside the United States, a legible copy of a rated, 'on-board' commercial ocean bill-of-lading in English for each shipment of cargo described in paragraph (a)(1) of this section shall be furnished to both the Contracting Officer (through the prime contractor in the case of subcontractor bills-of-lading) and to the Division of National Cargo, Office of Market Development, Maritime Administration, Washington, DC 20590."
- (b) Contractor and Subcontractor Clauses. "Use of United States-flag vessels: The contractor agrees—"
- (1) To utilize privately owned United States-flag commercial vessels to ship at least 50 percent of the gross tonnage (computed separately for dry bulk carriers, dry cargo liners, and tankers) involved, whenever shipping any equipment, material, or commodities pursuant to this contract, to the extent such vessels are available at fair and reasonable rates for United States-flag commercial vessels.
- (2) To furnish within 20 days following the date of loading for shipments originating within the United States or within 30 working days following the date of loading for shipments originating outside the United States, a legible copy of a rated, 'on-board' commercial ocean bill-of-lading in English for each shipment of cargo described in paragraph (b) (1) of this section to both the Contracting Officer (through the prime contractor in the case of subcontractor bills-of-lading) and to the Division of National Cargo, Office of Market Development, Maritime Administration, Washington, DC 20590.
- (3) To insert the substance of the provisions of this clause in all subcontracts issued pursuant to this contract.

WISCONSIN DEPARTMENT OF TRANSPORTATION DIVISION OF TRANSPORTATION AND SYSTEM DEVELOPMENT

SUPPLEMENTAL REQUIRED CONTRACT PROVISIONS FOR PROJECTS WITH FEDERAL AID

I. PREVAILING WAGE RATES

The attached U.S. Department of Labor (Davis-Bacon Minimum Wage Rates) furnishes the minimum prevailing wage rates pursuant to the Davis-Bacon and Related Acts. The wage rates shown are the minimum rates required by the contract to be paid during its life, however this is not a representation that labor can be obtained at these rates. It is the responsibility of bidders to inform themselves as to the local labor conditions and prospective changes or adjustments of wage rates. No increase in the contract price will be allowed or authorized on account of the payment of wage rates in excess of those listed herein.

II. COVERAGE OF TRUCK DRIVERS

Truck drivers are covered by Davis-Bacon Minimum Wage Rates in the following circumstances:

- Drivers of a contractor or subcontractor for time spent working on the site of the work.
- Drivers of a contractor or subcontractor for time spent loading and/or unloading materials and supplies on the site of the work, if such time is not de minimis. https://www.dol.gov/whd/FOH/FOH Ch15.pdf
- Truck drivers transporting materials or supplies between a facility that is deemed part of the site of the work and the actual construction site.
- Truck drivers transporting portions of the building or work between a site established specifically for the performance of the contract where a significant portion of such building or work is constructed and the physical place where the building or work called for in the contract will remain.

Truck drivers are not covered by Davis-Bacon Minimum Wage Rates in the following circumstances:

- Material delivery truck drivers while off the site of the work.
- Drivers of a contractor or subcontractor traveling between a Davis-Bacon job and a commercial supply facility while they are off the site of the work."
- Truck drivers whose time spent on the site of the work is de minimis, such as only a few
 minutes at a time merely to pick up or drop off materials or supplies.

Details are available online at:

https://www.dol.gov/whd/recovery/pwrb/Tab9.pdf

https://wisconsindot.gov/Pages/doing-bus/civil-rights/labornwage/trckng.aspx

III. POSTINGS AT THE SITE OF THE WORK

In addition to the required postings furnished by the department, the contractor shall post the following in at least one conspicuous and accessible place at the site of work:

a. A copy of the contractor's Equal Employment Opportunity Policy.

All required documents shall be posted by the first day of work and be accurate and complete. Postings must be readable, in an area where they will be noticed, and maintained until the last day of work.

IV. RESOURCES

Required information regarding compliance with federal provisions is found in the following resources:

- FHWA-1273 included in this contract
- U.S. Department of Labor Prevailing Wage Resource Book
- U.S. Department of Labor Field Operations Handbook
- U.S. Code of Federal Regulations
- Any applicable law, Act, or Executive Order enacted by the federal government at the time of the letting of this contract

"General Decision Number: WI20230010 10/13/2023

Superseded General Decision Number: WI20220010

State: Wisconsin

Construction Type: Highway

Counties: Wisconsin Statewide.

HIGHWAY, AIRPORT RUNWAY & TAXIWAY CONSTRUCTION PROJECTS (does not include bridges over navigable waters; tunnels; buildings in highway rest areas; and railroad construction)

Note: Contracts subject to the Davis-Bacon Act are generally required to pay at least the applicable minimum wage rate required under Executive Order 14026 or Executive Order 13658. Please note that these Executive Orders apply to covered contracts entered into by the federal government that are subject to the Davis-Bacon Act itself, but do not apply to contracts subject only to the Davis-Bacon Related Acts, including those set forth at 29 CFR 5.1(a)(2)-(60).

If the contract is entered into on or after January 30, 2022, or the contract is renewed or extended (e.g., an |. The contractor must pay option is exercised) on or after January 30, 2022:

- . Executive Order 14026 generally applies to the contract.
- all covered workers at least \$16.20 per hour (or the applicable wage rate listed on this wage determination, if it is higher) for all hours spent performing on the contract in 2023.

If the contract was awarded on . Executive Order 13658 or between January 1, 2015 and January 29, 2022, and the contract is not renewed or extended on or after January 30, 2022:

- generally applies to the contract.
- The contractor must pay all covered workers at least \$12.15 per hour (or the applicable wage rate listed on this wage determination, if it is higher) for all hours spent performing on that contract in 2023.

The applicable Executive Order minimum wage rate will be adjusted annually. If this contract is covered by one of the Executive Orders and a classification considered necessary for performance of work on the contract does not appear on this wage determination, the contractor must still submit a conformance request.

Additional information on contractor requirements and worker protections under the Executive Orders is available at http://www.dol.gov/whd/govcontracts.

| 1 | 01/13/2023 |
|----|------------|
| 2 | 01/20/2023 |
| 3 | 03/31/2023 |
| 4 | 04/07/2023 |
| 5 | 05/26/2023 |
| 6 | 06/02/2023 |
| 7 | 06/16/2023 |
| 8 | 06/23/2023 |
| 9 | 07/07/2023 |
| 10 | 07/14/2023 |
| 11 | 07/28/2023 |
| 12 | 08/18/2023 |
| 13 | 09/01/2023 |
| 14 | 09/08/2023 |
| 15 | 10/13/2023 |

^{*} BRWI0001-002 06/01/2023

CRAWFORD, JACKSON, JUNEAU, LA CROSSE, MONROE, TREMPEALEAU, AND VERNON COUNTIES

| | Rates | Fringes |
|---------------------------------|---------------|---------|
| BRICKLAYER | \$ 40.18 | 25.88 |
| * BRWI0002-002 06/01/2023 | | |
| ASHLAND, BAYFIELD, DOUGLAS, AND | IRON COUNTIES | |
| | Rates | Fringes |
| BRICKLAYER | \$ 47.10 | 25.16 |
| | | |

^{*} BRWI0002-005 06/01/2023

ADAMS, ASHLAND, BARRON, BROWN, BURNETT, CALUMET, CHIPPEWA, CLARK, COLUMBIA, DODGE, DOOR, DUNN, FLORENCE, FOND DU LAC, FOREST, GREEN LAKE, IRON, JEFFERSON, KEWAUNEE, LANGLADE, LINCOLN, MANITOWOC, MARATHON, MARINETTE, MARQUETTE, MENOMINEE, OCONTO, ONEIDA, OUTAGAMIE, POLK, PORTAGE, RUSK, ST CROIX, SAUK, SHAWANO, SHEBOYGAN, TAYLOR, VILAS, WALWORTH, WAUPACA, WAUSHARA, WINNEBAGO, AND WOOD COUNTIES

| | Rates | Fringes |
|----------------------------------|----------------|-------------------|
| CEMENT MASON/CONCRETE FINISHER | .\$ 39.97 | 25.02 |
| * BRWI0003-002 06/01/2023 | | |
| BROWN, DOOR, FLORENCE, KEWAUNEE, | MARINETTE, ANI | O OCONTO COUNTIES |
| | Rates | Fringes |
| BRICKLAYER | .\$ 40.00 | 26.06 |
| * BRWI0004-002 06/01/2023 | | |
| KENOSHA, RACINE, AND WALWORTH CO | UNTIES | |
| | Rates | Fringes |

26.96

BRICKLAYER.....\$ 44.50

* BRWI0006-002 06/01/2023

ADAMS, CLARK, FOREST, LANGLADE, LINCOLN, MARATHON, MENOMINEE, ONEIDA, PORTAGE, PRICE, TAYLOR, VILAS AND WOOD COUNTIES

| | Rates | Fringes |
|----------------------------------------------------------------------|------------------|----------|
| BRICKLAYER | .\$ 40.08 | 25.98 |
| * BRWI0007-002 06/01/2023 | | |
| GREEN, LAFAYETTE, AND ROCK COUNT | IES | |
| | Rates | Fringes |
| BRICKLAYER | .\$ 40.95 | 26.80 |
| * BRWI0008-002 06/05/2023 | | |
| MILWAUKEE, OZAUKEE, WASHINGTON, | AND WAUKESHA COL | JNTIES |
| | Rates | Fringes |
| BRICKLAYER | .\$ 44.96 | 25.67 |
| * BRWI0011-002 06/01/2023 | | |
| CALUMET, FOND DU LAC, MANITOWOC, | AND SHEBOYGAN (| COUNTIES |
| | Rates | Fringes |
| BRICKLAYER | .\$ 40.00 | 26.06 |
| * BRWI0019-002 06/01/2023 | | |
| BARRON, BUFFALO, BURNETT, CHIPPE PIERCE, POLK, RUSK, ST. CROIX, S | | |
| | Rates | Fringes |
| BRICKLAYER | • | 26.74 |
| * BRWI0034-002 06/01/2023 | | |
| COLUMBIA AND SAUK COUNTIES | | |
| | Rates | Fringes |
| BRICKLAYER | • | 26.19 |
| BURNETT (W. of Hwy 48), PIERCE (35, 48 & 65), AND ST. CROIX (W. | | |
| | Rates | Fringes |
| Carpenter & Piledrivermen | .\$ 41.19 | 27.05 |
| * CARP0264-003 06/05/2023 | | |

KENOSHA, MILWAUKEE, OZAUKEE, RACINE, WAUKESHA, AND WASHINGTON

| | Rates | Fringes |
|----------------------------------------------------------------------|------------------|----------------|
| CARPENTER | | 29.72 |
| * CARP0310-002 06/05/2023 | | |
| Ashland, Bayfield, Forest, Iron, Oneida, Shawano, Taylor and Vila | | ln, Marathon, |
| | Rates | Fringes |
| CARPENTERPiledriver | • | 27.06 27.02 |
| * CARP0314-001 06/05/2023 | | |
| Columbia, Dane, Dodge, Grant, Gr Lafayette, Richland, Rock, Sauk | | erson, |
| | Rates | Fringes |
| CARPENTERPiledriver | .\$ 39.43 | 27.06 27.02 |
| CARP0361-004 05/01/2018 | | |
| BAYFIELD (West of Hwy 63) AND DO | UGLAS COUNTIES | |
| | Rates | Fringes |
| CARPENTER | • | 20.43 |
| * CARP0731-002 06/05/2023 | | |
| Calumet (Eastern portion of the and Sheboygan | County), Fond Du | Lac, Manitowoc |
| | Rates | Fringes |
| CARPENTERPiledriver | | 27.06 27.02 |
| * CARP0804-001 06/05/2023 | | |
| Adams, Juneau, Portage and Wood | | |
| | Rates | Fringes |
| CARPENTERPiledriver | | 27.06 27.02 |
| * CARP0955-002 06/05/2023 | | |

Calumet (western portion of County), Fond Du Lac, Green Lake, Marquette, Outagamie and Winnebago

Rates Fringes

| CARPENTER | · | 27.06 |
|-------------------------------------------------------------------------------------------------------------------------------------------------------------------------------------------------------------------------------------------------------------------------------------------------------------------------|----------------|-------------------|
| PILEDRIVER | .\$ 39.43 | 27.02 |
| * CARP1056-002 06/01/2023 | | |
| | Rates | Fringes |
| MILLWRIGHT | | 27.77 |
| * CARP1074-002 06/05/2023 | | |
| Barron, Burnett, Chippewa, Clark Pierce, Polk, Rusk, Sawyer, St. (| | |
| | Rates | Fringes |
| CARPENTER | | 27.06 27.02 |
| * CARP1143-002 06/05/2023 | | |
| BUFFALO, CRAWFORD, JACKSON, LA CI VERNON COUNTIES | ROSSE, MONROE, | , TREMPEALEAU AND |
| | Rates | Fringes |
| CARPENTER | .\$ 39.43 | 27.06 27.02 |
| * CARP1146-002 06/05/2023 | | |
| Brown, Door, Florence, Kewaunee, Shawano | Marinette, Me | enominee and |
| | Rates | Fringes |
| CARPENTER | | 27.06 27.02 |
| * CARP2337-009 06/05/2023 | | |
| KENOSHA, MILWAUKEE, OZAUKEE, RAC | INE, WASHINGTO | DN, AND WAUKESHA |
| | Rates | Fringes |
| PILEDRIVERMAN | .\$ 39.22 | 34.01 |
| ELEC0014-002 12/25/2022 | | |
| ASHLAND, BARRON, BAYFIELD, BUFFALO, BURNETT, CHIPPEWA, CLARK (except Maryville, Colby, Unity, Sherman, Fremont, Lynn & Sherwood), CRAWFORD, DUNN, EAU CLAIRE, GRANT, IRON, JACKSON, LA CROSSE, MONROE, PEPIN, PIERCE, POLK, PRICE, RICHLAND, RUSK, ST CROIX, SAWYER, TAYLOR, TREMPEALEAU, VERNON, AND WASHBURN COUNTIES | | |
| | Rates | Fringes |
| Electricians: | .\$ 39.25 | 22.34 |
| ELEC0014-007 05/29/2022 | | |

| REMAINING COUNTIES | | |
|--------------------------------------------------------------------------------------------------------------------------------------------------------------------------------------------------------------------------------|--------------------------------------------------------------------------|------------------------------------------------------------------|
| | Rates | Fringes |
| Teledata System Installer Installer/Technician | .\$ 29.63 | 3%+16.18 |
| Low voltage construction, instance removal of teledata facilities including outside plant, telephinterconnect, terminal equipmentiber optic cable and equipment bypass, CATV, WAN (wide area nemetworks), and ISDN (integrated | (voice, data, and data in the contral office, micro waves, etworks), LAN | and video) nside wire, ices, PABX, V-SAT, local area |
| ELEC0127-002 06/01/2023 | | |
| KENOSHA COUNTY | | |
| | Rates | Fringes |
| Electricians: | .\$ 46.05 | 30%+13.15 |
| ELEC0158-002 05/30/2021 | | |
| BROWN, DOOR, KEWAUNEE, MANITOWOC MARINETTE(Wausuakee and area Sout (East of a ine 6 miles West of the County), SHAWANO (Except Area Nor Hutchins) COUNTIES | th thereof), OCC ne West boundary | ONTO, MENOMINEE y of Oconto |
| | Rates | Fringes |
| ELECTRICIAN | .\$ 36.14 29 | .75%+10.26 |
| ELEC0159-003 05/30/2021 | | |
| COLUMBIA, DANE, DODGE (Area West Emmet Townships), GREEN, LAKE (ex Seneca, and St. Marie), IOWA, MAR Neshkoka, Crystal Lake, Newton, a COUNTIES | ccept Townships RQUETTE (except | of Berlin, Townships of |
| | Rates | Fringes |
| ELECTRICIAN | | 23.13 |
| ELEC0219-004 06/01/2019 | | |
| FLORENCE COUNTY (Townships of Aur Florence and Homestead) AND MARIN Niagara) | | |
| | Rates | Fringes |
| Electricians: Electrical contracts over \$180,000 | | 21.80 |

Electrical contracts under

\$180,000.....\$ 31.75

21.73

ELEC0242-005 05/30/2021

DOUGLAS COUNTY

Rates Fringes

Electricians:......\$ 41.37 69.25%

* ELEC0388-002 06/01/2023

ADAMS, CLARK (Colby, Freemont, Lynn, Mayville, Sherman, Sherwood, Unity), FOREST, JUNEAU, LANGLADE, LINCOLN, MARATHON, MARINETTE (Beecher, Dunbar, Goodman & Pembine), MENOMINEE (Area West of a line 6 miles West of the West boundary of Oconto County), ONEIDA, PORTAGE, SHAWANO (Aniwa and Hutchins), VILAS AND WOOD COUNTIES

| | Datas | Fuinas |
|----------------------------------|-----------|-----------|
| | Rates | Fringes |
| Electricians: | .\$ 38.74 | 26%+11.76 |
| ELEC0430-002 06/01/2023 | | |
| RACINE COUNTY (Except Burlington | Township) | |
| | Rates | Fringes |
| Electricians: | .\$ 46.70 | 25.02 |

MILWAUKEE, OZAUKEE, WASHINGTON, AND WAUKESHA COUNTIES

ELEC0494-005 06/01/2022

| | Rates | Fringes |
|-------------------------|----------|---------|
| Electricians: | \$ 46.38 | 25.86 |
| ELEC0494-006 06/01/2021 | | |

CALUMET (Township of New Holstein), DODGE (East of Hwy 26 including Chester Township), FOND DU LAC, MANITOWOC (Schleswig), and SHEBOYGAN COUNTIES

| | Rates | Fringes | |
|-------------------------|----------|---------|---|
| Electricians: | \$ 37.91 | 22.74 | |
| ELEC0494-013 05/29/2022 | | | _ |

DODGE (East of Hwy 26 including Chester Twp, excluding Emmet Twp), FOND DU LAC (Except Waupuin), MILWAUKEE, OZAUKEE, MANITOWOC (Schleswig), WASHINGTON, AND WAUKESHA COUNTIES

| | Rates | Fringes |
|------------------------|-------|---------|
| | | |
| Sound & Communications | | |
| Installer\$ | 22.39 | 18.80 |
| Technician\$ | 33.19 | 21.12 |

Installation, testing, maintenance, operation and servicing of all sound, intercom, telephone interconnect, closed

circuit TV systems, radio systems, background music systems, language laboratories, electronic carillion, antenna distribution systems, clock and program systems and low-voltage systems such as visual nurse call, audio/visual nurse call systems, doctors entrance register systems. Includes all wire and cable carrying audio, visual, data, light and radio frequency signals. Includes the installation of conduit, wiremold, or raceways in existing structures that have been occupied for six months or more where required for the protection of the wire or cable, but does not mean a complete conduit or raceway system. work covered does not include the installation of conduit, wiremold or any raceways in any new construction, or the installation of power supply outlets by means of which external electric power is supplied to any of the foregoing equipment or products

ELEC0577-003 06/01/2022

CALUMET (except Township of New Holstein), GREEN LAKE (N. part including Townships of Berlin, St Marie, and Seneca), MARQUETTE (N. part including Townships of Crystal Lake, Neshkoro, Newton, and Springfield), OUTAGAMIE, WAUPACA, WAUSHARA, AND WINNEBAGO COUNTIES

| | Rates | Fringes |
|-------------------------|----------|--------------|
| Electricians: | \$ 37.41 | 29.50%+10.00 |
| ELEC0890-003 06/01/2022 | | |

DODGE (Emmet Township only), GREEN, JEFFERSON, LAFAYETTE, RACINE (Burlington Township), ROCK AND WALWORTH COUNTIES

| | Rates | Fringes | |
|---------------------------------|----------------------------------------------|----------------------------------------------------|----------|
| Electricians: | \$ 40.70 | 25.95%+11.26 | |
| ELEC0953-001 06/02/2019 | | | |
| | Rates | Fringes | |
| Line Construction: (1) Lineman | \$ 42.78 \$ 38.02 \$ 33.27 \$ 30.89 | 21.43 19.80 18.40 16.88 16.11 14.60 | |
| ENGT0139-005 06/01/2023 | | | - |

ENGI0139-005 06/01/2023

| | Rates | Fringes |
|--------------------------|----------|---------|
| Power Equipment Operator | | |
| Group 1 | \$ 43.77 | 27.40 |
| Group 2 | \$ 43.27 | 27.40 |
| Group 3 | \$ 42.77 | 27.40 |
| Group 4 | \$ 42.51 | 27.40 |
| Group 5 | \$ 42.22 | 27.40 |
| Group 6 | \$ 36.32 | 27.40 |

HAZARDOUS WASTE PREMIUMS:

EPA Level ""A"" protection - \$3.00 per hour

EPA Level ""B"" protection - \$2.00 per hour

EPA Level ""C"" protection - \$1.00 per hour

POWER EQUIPMENT OPERATORS CLASSIFICATIONS

GROUP 1: Cranes, tower cranes, and derricks with or without attachments with a lifting capacity of over 100 tons; or cranes, tower cranes, and derricks with boom, leads and/or jib lengths measuring 176 feet or longer.

GROUP 2: Cranes, tower cranes and derricks with or without attachments with a lifting capacity of 100 tons or less; or cranes, tower cranes, and derricks with boom, leads, and/or jibs lengths measuring 175 feet or under and Backhoes (excavators) weighing 130,000 lbs and over; caisson rigs; pile driver; dredge operator; dredge engineer; Boat Pilot.

GROUP 3: Mechanic or welder - Heavy duty equipment; cranes with a lifting capacity of 25 tons or under; concrete breaker (manual or remote); vibratory/sonic concrete breaker; concrete laser screed; concrete slipform paver; concrete batch plant operator; concrete pvt. spreader heavy duty (rubber tired); concrete spreader & distributor; automatic subgrader (concrete); concrete grinder & planing machine; concrete slipform curb & gutter machine; slipform concrete placer; tube finisher; hydro blaster (10,000 psi & over); bridge paver; concrete conveyor system; concrete pump; Rotec type Conveyor; stabilizing mixer (self-propelled); shoulder widener; asphalt plant engineer; bituminious paver; bump cutter & grooving machine; milling machine; screed (bituminous paver); asphalt heater, planer & scarifier; Backhoes (excavators) weighing under 130,000 lbs; grader or motor patrol; tractor (scraper, dozer, pusher, loader); scraper - rubber tired (single or twin engine); endloader; hydraulic backhoe (tractor type); trenching machine; skid rigs; tractor, side boom (heavy); drilling or boring machine (mechanical heavy); roller over 5 tons; percussion or rotary drilling machine; air track; blaster; loading machine (conveyor); tugger; boatmen; winches & A-frames; post driver; material hoist.

GROUP 4: Greaser, roller steel (5 tons or less); roller (pneumatic tired) - self propelled; tractor (mounted or towed compactors & light equipment); shouldering machine; self- propelled chip spreader; concrete spreader; finishing machine; mechanical float; curing machine; power subgrader; joint sawer (multiple blade) belting machine; burlap machine; texturing machine; tractor endloader (rubber tired) - light; jeep digger; forklift; mulcher; launch operator; fireman, environmental burner

GROUP 5: Air compressor; power pack; vibrator hammer and extractor; heavy equipment, leadman; tank car heaters; stump chipper; curb machine operator; Concrete proportioning plants; generators; mudjack operator; rock breaker; crusher or screening plant; screed (milling machine); automatic belt conveyor and surge bin; pug mill operator; Oiler, pump (over 3 inches); Drilling Machine Tender, day light machine

GROUP 6: Off-road material hauler with or without ejector.

IRON0008-002 06/01/2023

BROWN, CALUMET, DOOR, FOND DU LAC, KEWAUNEE, MANITOWOC, MARINETTE, OCONTO, OUTAGAMI, SHAWANO, SHEBOYGAN, AND WINNEBAGO COUNTIES:

Rates Fringes

IRONWORKER.....\$ 43.40 30.67

Paid Holidays: New Year's Day, Memorial Day, July 4th, Labor Day, Thanksgiving Day & Christmas Day.

IRON0008-003 06/01/2023

KENOSHA, MILWAUKEE, OZAUKEE, RACINE, WALWORTH (N.E. 2/3), WASHINGTON, AND WAUKESHA COUNTIES

Rates Fringes

IRONWORKER......\$ 41.73 30.67

Paid Holidays: New Year's Day, Memorial Day, July 4th, Labor Day, Thanksgiving Day & Christmas Day.

IRON0383-001 06/01/2023

ADAMS, COLUMBIA, CRAWFORD, DANE, DODGE, FLORENCE, FOREST, GRANT, GREENE, (Excluding S.E. tip), GREEN LAKE, IOWA, JEFFERSON, JUNEAU, LA CROSSE, LAFAYETTE, LANGLADE, MARATHON, MARQUETTE, MENOMINEE, MONROE, PORTAGE, RICHLAND, ROCK (Northern area, vicinity of Edgerton and Milton), SAUK, VERNON, WAUPACA, WAUSHARA, AND WOOD COUNTIES

Rates Fringes

IRONWORKER.....\$ 41.00 30.13

* IRON0498-005 06/01/2023

GREEN (S.E. 1/3), ROCK (South of Edgerton and Milton), and WALWORTH (S.W. 1/3) COUNTIES:

Rates Fringes

IRONWORKER.....\$ 45.18 47.08

* IRON0512-008 04/30/2023

BARRON, BUFFALO, CHIPPEWA, CLARK, DUNN, EAU CLAIRE, JACKSON, PEPIN, PIERCE, POLK, RUSK, ST CROIX, TAYLOR, AND TREMPEALEAU COUNTIES

Rates Fringes
IRONWORKER.....\$ 43.00 34.11

ASHLAND, BAYFIELD, BURNETT, DOUGLAS, IRON, LINCOLN, ONEIDA, PRICE, SAWYER, VILAS AND WASHBURN COUNTIES

| | Rates | Fringes |
|-------------------------|-----------|---------|
| IRONWORKER | .\$ 39.14 | 34.00 |
| LABO0113-002 06/01/2023 | | |

MILWAUKEE AND WAUKESHA COUNTIES

| | Rates | Fringes |
|---------|----------|---------|
| LABORER | | |
| Group 1 | \$ 33.56 | 23.86 |
| Group 2 | \$ 33.71 | 23.86 |
| Group 3 | \$ 33.91 | 23.86 |
| Group 4 | \$ 34.06 | 23.86 |
| Group 5 | | 23.86 |
| Group 6 | \$ 30.05 | 23.86 |

LABORERS CLASSIFICATIONS

GROUP 1: General Laborer; Tree Trimmer; Conduit Layer; Demolition and Wrecking Laborer; Guard Rail, Fence, and Bridge Builder; Landscaper; Multiplate Culvert Assembler; Stone Handler; Bituminous Worker (Shoveler, Loader, and Utility Man); Batch Truck Dumper or Cement Handler; Bituminous Worker (Dumper, Ironer, Smoother, and Tamper); Concrete Handler

GROUP 2: Air Tool Operator; Joint Sawer and Filler (Pavement); Vibrator or Tamper Operator (Mechanical Hand Operated); Chain Saw Operator; Demolition Burning Torch Laborer

GROUP 3: Bituminous Worker (Raker and Luteman); Formsetter (Curb, Sidewalk, and Pavement); Strike Off Man

GROUP 4: Line and Grade Specialist

GROUP 5: Blaster and Powderman

GROUP 6: Flagperson; traffic control person

LAB00113-003 06/01/2023

OZAUKEE AND WASHINGTON COUNTIES

| | F | Rates | Fringes |
|---------|-----|-------|---------|
| LABORER | | | |
| Group | 1\$ | 32.81 | 23.86 |
| Group | 2\$ | 32.91 | 23.86 |
| Group | 3\$ | 32.96 | 23.86 |
| Group | 4\$ | 33.16 | 23.86 |
| Group | 5\$ | 33.01 | 23.86 |
| Group | 6\$ | 29.90 | 23.86 |

GROUP 1: General Laborer; Tree Trimmer; Conduit Layer; Demolition and Wrecking Laborer; Guard Rail, Fence, and Bridge Builder; Landscaper; Multiplate Culvert Assembler; Stone Handler; Bituminous Worker (Shoveler, Loader, and Utility Man); Batch Truck Dumper or Cement Handler; Bituminous Worker (Dumper, Ironer, Smoother, and Tamper); Concrete Handler

GROUP 2: Air Tool Operator; Joint Sawer and Filler (Pavement); Vibrator or Tamper Operator (Mechanical Hand Operated);

GROUP 3: Bituminous Worker (Raker and Luteman); Formsetter (Curb, Sidewalk, and Pavement); Strike Off Man

GROUP 4: Line and Grade Specialist

GROUP 5: Blaster; powderman

GROUP 6: Flagperson and Traffic Control Person

.....

LABO0113-011 06/01/2023

KENOSHA AND RACINE COUNTIES

| | F | Rates | Fringes |
|---------|-----|-------|---------|
| LABORER | | | |
| Group | 1\$ | 32.62 | 23.86 |
| Group | 2\$ | 32.77 | 23.86 |
| Group | 3\$ | 32.97 | 23.86 |
| Group | 4\$ | 32.94 | 23.86 |
| Group | 5\$ | 33.27 | 23.86 |
| Group | 6\$ | 29.76 | 23.86 |

LABORERS CLASSIFICATIONS:

GROUP 1: General laborer; Tree Trimmer; Conduit Layer; Demolition and Wrecking Laborer; Guard Rail, Fence, and Bridge Builder; Landscaper; Multiplate Culvert Assembler; Stone Handler; Bituminous Worker (Shoveler, Loader, and Utility Man); Batch Truck Dumper or Cement Handler; Bituminous worker (Dumper, Ironer, Smoother, and Tamper); Concrete Handler

GROUP 2: Air Tool Operator; Joint Sawer and Filler (Pavement); Vibrator or Tamper Operator (Mechanical Hand Operated); Chain Saw Operator; Demolition Burning Torch Laborer

GROUP 3: Bituminous Worker (Raker and Luteman); Formsetter (Curb, Sidewalk, and Pavement); Strike Off Man

GROUP 4: Line and Grade Specialist

GROUP 5: Blaster and Powderman

GROUP 6: Flagman; traffic control person

LAB00140-002 06/01/2023

ADAMS, ASHLAND, BARRON, BAYFIELD, BROWN, BUFFALO, BURNETT, CALUMET, CHIPPEWA, CLARK, COLUMBIA, CRAWFORD, DODGE, DOOR,

DOUGLAS, DUNN, EAU CLAIRE, FLORENCE, FOND DU LAC, FOREST, GRANT, GREEN, GREEN LAKE, IRON, JACKSON, JUNEAU, IOWA, JEFFERSON, KEWAUNEE, LA CROSSE, LAFAYETTE, LANGLADE, LINCOLN, MANITOWOC, MARATHON, MARINETTE, MARQUETTE, MENOMINEE, MONROE, OCONTO, ONEIDA, OUTAGAMIE, PEPIN, PIERCE, POLK, PORTAGE, PRICE, RICHLAND, ROCK, RUSK, SAUK, SAWYER, SHAWANO, SHEBOYGAN, ST. CROIX, TAYLOR, TREMPEALEAU, VERNON, VILLAS, WALWORTH, WASHBURN, WAUPACA, WAUSHARA, WINNEBAGO, AND WOOD COUNTIES

| | Rates | Fringes |
|---------|----------|---------|
| LABORER | | |
| Group 1 | \$ 37.57 | 19.25 |
| Group 2 | \$ 37.67 | 19.25 |
| Group 3 | \$ 37.72 | 19.25 |
| Group 4 | \$ 37.92 | 19.25 |
| Group 5 | \$ 37.77 | 19.25 |
| Group 6 | | 19.25 |

LABORER CLASSIFICATIONS

GROUP 1: General Laborer; Tree Trimmer; Conduit Layer; Demolition and Wrecking Laborer; Guard Rail, Fence, and Bridge Builder; Landscaper; Multiplate Culvert Assembler; Stone Handler; Bitminous Worker (Shoveler, Loader, and Utility Man); Batch Truck Dumper or Cement Handler; Bituminous Worker (Dumper, Ironer, Smoother and Tamper); Concrete Handler

GROUP 2: Air Tool Operator; Joint Sawer and Filler (Pavement); Vibrator or Tamper Operator (Mechanical Hand Operated); Chain Saw Operator, Demolition Burning Torch Laborer

GROUP 3: Bituminous Worker (Raker and Luteman); Formsetter (Curb, Sidewalk and Pavement); Strike Off Man

GROUP 4: Line and Grade Secialist

GROUP 5: Blaster; powderman

GROUP 6: Flagperson; Traffic Control

LABO0464-003 06/01/2023

DANE COUNTY

| | F | Rates | Fringes |
|---------|-----|-------|---------|
| | | | |
| LABORER | | | |
| Group | 1\$ | 37.85 | 19.25 |
| | 2\$ | | 19.25 |
| Group | 3\$ | 38.00 | 19.25 |
| Group | 4\$ | 38.20 | 19.25 |
| Group | 5\$ | 38.05 | 19.25 |
| Group | 6\$ | 34.20 | 19.25 |

LABORERS CLASSIFICATIONS:

GROUP 1: General Laborer; Tree Trimmer; Conduit Layer; Demolition and Wrecking Laborer; Guard Rail, Fence, and Bridge Builder; Landscaper; Multiplate Culvert Assembler; Stone Handler; Bituminous Worker (Shoveler, Loader, and

Utility Man); Batch Truck Dumper or Cement Handler; Bituminious Worker (Dumper, Ironer, Smoother, and Tamper); Concrete Handler GROUP 2: Air Tool Operator; Joint Sawer and Filler (Pavement); Vibrator or Tamper Operator (Mechanical Hand Operated); Chain Saw Operator; Demolition Burning Torch Laborer GROUP 3: Bituminous Worker (Raker and Luteman); Formsetter (Curb, Sidewalk, and Pavement); Strike Off Man GROUP 4: Line and Grade Specialist GROUP 5: Blaster; Powderman GROUP 6: Flagperson and Traffic Control Person PAIN0106-008 05/01/2023 ASHLAND, BAYFIELD, BURNETT, AND DOUGLAS COUNTIES Rates Fringes Painters: New: Brush, Roller.....\$ 34.59 24.84 Spray, Sandblast, Steel....\$ 35.19 24.84 Repaint: Brush, Roller.....\$ 33.09 24.84 Spray, Sandblast, Steel....\$ 33.69 PAIN0108-002 06/01/2023 RACINE COUNTY Rates Fringes Painters: Brush, Roller.....\$ 41.04 21.95 Spray & Sandblast.....\$ 42.04 21.95 PAIN0259-002 05/01/2008 BARRON, CHIPPEWA, DUNN, EAU CLAIRE, PEPIN, PIERCE, POLK, RUSK, SAWYER, ST. CROIX, AND WASHBURN COUNTIES Rates Fringes PAINTER.....\$ 24.11 12.15 ______ PAIN0259-004 05/01/2015 BUFFALO, CRAWFORD, JACKSON, LA CROSSE, MONROE, TREMPEALEAU, AND **VERNON COUNTIES** Rates Fringes PAINTER....\$ 22.03

PAIN0781-002 06/01/2023

JEFFERSON, MILWAUKEE, OZAUKEE, WASHINGTON, AND WAUKESHA COUNTIES

| JETTERSON, MILWACKEE, OZACKEE, WA | SHINGTON, AND V | WAOKESHA COUNTIES |
|---------------------------------------------------------------------------------------------------------------------------------------------------------------------------------------|---------------------------------------------------|------------------------------|
| | Rates | Fringes |
| Painters: Bridge Brush Spray & Sandblast | \$ 39.09 \$ 39.84 | 24.86 24.86 24.86 |
| PAIN0802-002 06/01/2023 | | |
| COLUMBIA, DANE, DODGE, GRANT, GRE ROCK, AND SAUK COUNTIES | EN, IOWA, LAFA\ | YETTE, RICHLAND, |
| | Rates | Fringes |
| PAINTER Brush | \$ 35.00 | 20.62 |
| PREMIUM PAY: Structural Steel, Spray, Bridge hour. | | · |
| PAIN0802-003 06/01/2023 | | |
| ADAMS, BROWN, CALUMET, CLARK, DOO LAKE, IRON, JUNEAU, KEWAUNEE, LAN MARATHON, MARINETTE, MARQUETTE, M OUTAGAMIE, PORTAGE, PRICE, SHAWAN WAUSHARA, WAUPACA, WINNEBAGO, AND | GLADE, LINCOLN ENOMINEE, OCOM O, SHEBOYGAN, | , MANITOWOC, NTO, ONEIDA, |
| | Rates | Fringes |
| PAINTER | \$ 35.00 | 20.62 |
| PAIN0934-001 06/01/2022 | | |
| KENOSHA AND WALWORTH COUNTIES | | |
| | Rates | Fringes |
| Painters: Brush Spray Structural Steel | \$ 37.70 | 24.69 24.69 24.69 |
| PAIN1011-002 06/06/2021 | | |
| FLORENCE COUNTY | | |
| | Rates | Fringes |
| Painters: | • | 14.38 |
| PLAS0599-002 06/01/2023 | | |
| | Rates | Fringes |
| CEMENT MASON/CONCRETE FINISHER Area A | \$ 39.97 | 27.27 25.02 25.25 |

| Area D\$ 41.16 | 24.49 |
|----------------|-------|
| Area E\$ 40.50 | 25.14 |
| Area F\$ 36.98 | 28.67 |

AREA DESCRIPTIONS

AREA A: ASHLAND, BURNETT, BAYFIELD, DOUGLAS, IRON, PRICE, SAWYER, AND WASHBURN COUNTIES

AREA B: ADAMS, BARRON, BROWN, CALUMET, CHIPPEWA, CLARK, COLUMBIA, DODGE, DOOR, DUNN, FLORENCE, FOND DU LAC, FOREST, GREEN LAKE, JEFFERSON, KEWAUNEE, LANGLADE, LINCOLN, MANITOWOC, MARATHON, MARINETTE, MARQUETTE, MENOMINEE, OCONTO, ONEIDA, OUTAGAMIE, POLK, PORTAGE, RUSK, ST. CROIX, SAUK, SHAWANO, SHEBOYGAN, TAYLOR, VILAS, WALWORTH, WAUPACA, WAUSHARA, WINNEBAGO, AND WOOD COUNTIES

AREA C: BUFFALO, CRAWFORD, EAU CLAIRE, JACKSON, JUNEAU, LA CROSSE, MONROE, PEPIN, PIERCE, RICHLAND, TREMPEALEAU, AND VERNON COUNTIES

AREA D: MILWAUKEE, OZAUKEE, WASHINGTON, AND WAUKESHA COUNTIES

AREA E: DANE, GRANT, GREEN, IOWA, LAFAYETTE, AND ROCK COUNTIES

AREA F: KENOSHA AND RACINE COUNTIES

TEAM0039-001 06/01/2023

| | Rates | Fringes |
|------------------------------------------------------|----------|---------|
| TRUCK DRIVER 1 & 2 Axles 3 or more Axles; Euclids, | \$ 35.57 | 26.09 |
| Dumptor & Articulated, Truck Mechanic | \$ 35.72 | 26.09 |

WELDERS - Receive rate prescribed for craft performing operation to which welding is incidental.

Note: Executive Order (EO) 13706, Establishing Paid Sick Leave for Federal Contractors applies to all contracts subject to the Davis-Bacon Act for which the contract is awarded (and any solicitation was issued) on or after January 1, 2017. If this contract is covered by the EO, the contractor must provide employees with 1 hour of paid sick leave for every 30 hours they work, up to 56 hours of paid sick leave each year. Employees must be permitted to use paid sick leave for their own illness, injury or other health-related needs, including preventive care; to assist a family member (or person who is like family to the employee) who is ill, injured, or has other health-related needs, including preventive care; or for reasons resulting from, or to assist a family member (or person who is like family to the employee) who is a victim of, domestic violence, sexual assault, or stalking. Additional information on contractor requirements and worker protections under the EO is available at

https://www.dol.gov/agencies/whd/government-contracts.

Unlisted classifications needed for work not included within

the scope of the classifications listed may be added after award only as provided in the labor standards contract clauses (29CFR 5.5 (a) (1) (ii)).

The body of each wage determination lists the classification and wage rates that have been found to be prevailing for the cited type(s) of construction in the area covered by the wage determination. The classifications are listed in alphabetical order of ""identifiers" that indicate whether the particular rate is a union rate (current union negotiated rate for local), a survey rate (weighted average rate) or a union average rate (weighted union average rate).

Union Rate Identifiers

A four letter classification abbreviation identifier enclosed in dotted lines beginning with characters other than ""SU"" or ""UAVG"" denotes that the union classification and rate were prevailing for that classification in the survey. Example: PLUM0198-005 07/01/2014. PLUM is an abbreviation identifier of the union which prevailed in the survey for this classification, which in this example would be Plumbers. 0198 indicates the local union number or district council number where applicable, i.e., Plumbers Local 0198. The next number, 005 in the example, is an internal number used in processing the wage determination. 07/01/2014 is the effective date of the most current negotiated rate, which in this example is July 1, 2014.

Union prevailing wage rates are updated to reflect all rate changes in the collective bargaining agreement (CBA) governing this classification and rate.

Survey Rate Identifiers

Classifications listed under the ""SU"" identifier indicate that no one rate prevailed for this classification in the survey and the published rate is derived by computing a weighted average rate based on all the rates reported in the survey for that classification. As this weighted average rate includes all rates reported in the survey, it may include both union and non-union rates. Example: SULA2012-007 5/13/2014. SU indicates the rates are survey rates based on a weighted average calculation of rates and are not majority rates. LA indicates the State of Louisiana. 2012 is the year of survey on which these classifications and rates are based. The next number, 007 in the example, is an internal number used in producing the wage determination. 5/13/2014 indicates the survey completion date for the classifications and rates under that identifier.

Survey wage rates are not updated and remain in effect until a new survey is conducted.

Union Average Rate Identifiers

Classification(s) listed under the UAVG identifier indicate that no single majority rate prevailed for those classifications; however, 100% of the data reported for the classifications was union data. EXAMPLE: UAVG-OH-0010 08/29/2014. UAVG indicates that the rate is a weighted union average rate. OH indicates the state. The next number, 0010 in

the example, is an internal number used in producing the wage determination. 08/29/2014 indicates the survey completion date for the classifications and rates under that identifier.

A UAVG rate will be updated once a year, usually in January of each year, to reflect a weighted average of the current negotiated/CBA rate of the union locals from which the rate is based.

WAGE DETERMINATION APPEALS PROCESS

- 1.) Has there been an initial decision in the matter? This can be:
- * an existing published wage determination
- * a survey underlying a wage determination
- * a Wage and Hour Division letter setting forth a position on a wage determination matter
- * a conformance (additional classification and rate) ruling

On survey related matters, initial contact, including requests for summaries of surveys, should be with the Wage and Hour National Office because National Office has responsibility for the Davis-Bacon survey program. If the response from this initial contact is not satisfactory, then the process described in 2.) and 3.) should be followed.

With regard to any other matter not yet ripe for the formal process described here, initial contact should be with the Branch of Construction Wage Determinations. Write to:

Branch of Construction Wage Determinations Wage and Hour Division U.S. Department of Labor 200 Constitution Avenue, N.W. Washington, DC 20210

2.) If the answer to the question in 1.) is yes, then an interested party (those affected by the action) can request review and reconsideration from the Wage and Hour Administrator (See 29 CFR Part 1.8 and 29 CFR Part 7). Write to:

Wage and Hour Administrator U.S. Department of Labor 200 Constitution Avenue, N.W. Washington, DC 20210

The request should be accompanied by a full statement of the interested party's position and by any information (wage payment data, project description, area practice material, etc.) that the requestor considers relevant to the issue.

3.) If the decision of the Administrator is not favorable, an interested party may appeal directly to the Administrative Review Board (formerly the Wage Appeals Board). Write to:

Administrative Review Board U.S. Department of Labor 200 Constitution Avenue, N.W. Washington, DC 20210

| 4.) | A11 | decisions | by - | the | Administrative | Review | Board | are | final. |
|-----|-----|-----------|------|-----|----------------|--------|-------|-----|--------|
| | | | | | | | | | |
| | | | | | | | | | |
| | | END OF | GENE | RAL | DECISION | | | | |
| " | | | | | | | | | |

NOTICE TO BIDDERS WAGE RATE DECISION

The wage rate decision of the Department of Labor which has been incorporated in these advertised specifications is incomplete in that the classifications may be omitted from the Department of Labor's decision.

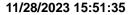
Since the bidder is responsible, independently, for ascertaining area practice with respect to the necessity, or lack of necessity, for the use of these classifications in the prosecution of the work contemplated by this project, no inference may be drawn from the omission of these classifications concerning prevailing area practices relative to their use. Further, this omission will not, <u>per se</u>, be construed as establishing any governmental liability for increased labor cost if it is subsequently determined that such classifications are required.

There may be omissions and/or errors in the federal wage rates. The bidder is responsible for evaluating and determining the correct applicable rate.

If a project includes multiple types of construction (highway, bridge over navigable water, sanitary sewer and water main, building) and there is not a separate wage determination for this type of work included in the proposal, use the wage determination that is in the proposal.

If a project includes multiple types of construction, different wage rate determinations may be inserted into the contract (WI10/Highway = in all WisDOT highway contracts, WI15/Heavy = bridge over navigable water per USDOL and US Coast Guard designation, WI8/Heavy (Sewer & Water Line & Tunnel) = sanitary sewer and water main if the cost is more than 20% of the contract and/or at least \$1,000,000, and Building). If multiple wage rate determinations are inserted into the contract, use the classification in the wage determination for the work being done. Use WI15 wage rates when working on the bridge and/or structure from bank to bank. Use WI8 wage rates when working on any sanitary sewer or water main work. Use Building wage rates for all work done within the footprint of the building. Use WI10 wage rates for all other highway work in the contract and approaches to structures. For example, if a laborer is working within the footprint of a building, use the Laborer rate in the Building wage determination inserted in the contract. If a laborer is working on a bridge/structure within the banks, use the Laborer rate in the WI15/Heavy wage determination if inserted in the contract. If the laborer is working on the highway, use the Laborer rate in the WI10/Highway wage determination.







Page 1 of 14

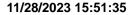
Proposal ID: 20240109015 **Project(s)**: 2455-07-70

Federal ID(s): WISC 2024121

SECTION: 0001 Contract Items

| Proposal Line Number | Item ID Description | Approximate Quantity and Units | Unit Price | Bid Amount |
|----------------------------|---------------------------------------------------------------------------|--------------------------------------|------------|------------|
| 0002 | 108.4400 CPM Progress Schedule | 1.000 EACH | | |
| 0004 | 201.0220 Grubbing | 500.000 ID | | |
| 0006 | 204.0100 Removing Concrete Pavement | 3,176.000 SY | | |
| 8000 | 204.0120 Removing Asphaltic Surface Milling | 30,189.000 SY | | |
| 0010 | 204.0150 Removing Curb & Gutter | 2,259.000 LF | <u> </u> | |
| 0012 | 204.0155 Removing Concrete Sidewalk | 3,207.000 SY | | |
| 0014 | 211.0101 Prepare Foundation for Asphaltic Paving (project) 01. 2455-07-70 | 1.000 EACH | | · |
| 0016 | 213.0100 Finishing Roadway (project) 01. 2455-07-70 | 1.000 EACH | | · |
| 0018 | 305.0120 Base Aggregate Dense 1 1/4-Inch | 1,637.000 TON | | |
| 0020 | 390.0100 Removing Pavement for Base Patching | 1,007.000 CY | | |
| 0022 | 390.0305 Base Patching Concrete HES | 1,007.000 CY | | |
| 0024 | 390.0405 Base Patching Concrete SHES | 33.000 CY | | |
| 0026 | 415.0075 Concrete Pavement 7 1/2-Inch | 970.000 SY | · | |
| 0028 | 416.0610 Drilled Tie Bars | 5,933.000 EACH | | |
| 0030 | 416.0620 Drilled Dowel Bars | 11,162.000 EACH | · | |
| 0032 | 455.0605 Tack Coat | 2,326.000 GAL | | |
| | | | | |







Page 2 of 14

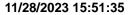
Proposal ID: 20240109015 **Project(s):** 2455-07-70

Federal ID(s): WISC 2024121

SECTION: 0001 Contract Items

| Proposal Line Number | Item ID Description | Approximate Quantity and Units | Unit Price | Bid Amount |
|----------------------------|-----------------------------------------------------------------|--------------------------------------|------------|------------|
| 0034 | 460.2000 Incentive Density HMA Pavement | 3,370.000 DOL | 1.00000 | 3,370.00 |
| 0036 | 460.6224 HMA Pavement 4 MT 58-28 S | 5,255.000 TON | | |
| 0038 | 465.0110 Asphaltic Surface Patching | 42.000 TON | | · |
| 0040 | 465.0125 Asphaltic Surface Temporary | 9.000 TON | | |
| 0042 | 601.0331 Concrete Curb & Gutter 31-Inch | 5,165.000 LF | | · |
| 0044 | 601.0600 Concrete Curb Pedestrian | 951.000 LF | · | · |
| 0046 | 602.0410 Concrete Sidewalk 5-Inch | 27,328.000 SF | | · |
| 0048 | 602.0505 Curb Ramp Detectable Warning Field Yellow | 843.000 SF | | |
| 0050 | 602.0605 Curb Ramp Detectable Warning Field Radial Yellow | 48.000 SF | · | · |
| 0052 | 602.0815 Concrete Driveway 7-Inch | 374.000 SY | · | · |
| 0054 | 602.2400 Concrete Safety Islands | 4,209.000 SF | | · |
| 0056 | 611.0410 Reconstructing Catch Basins | 6.000 EACH | | |
| 0058 | 611.8110 Adjusting Manhole Covers | 13.000 EACH | | · |
| 0060 | 611.8115 Adjusting Inlet Covers | 6.000 EACH | | |
| 0062 | 611.8120.S Cover Plates Temporary | 13.000 EACH | | |
| 0064 | 611.9705 Salvaged Manhole Covers | 6.000 EACH | | |
| | | | | |







Page 3 of 14

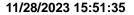
Proposal ID: 20240109015 **Project(s)**: 2455-07-70

Federal ID(s): WISC 2024121

SECTION: 0001 Contract Items

| Proposal Line Number | Item ID Description | Approximate Quantity and Units | Unit Price | Bid Amount |
|----------------------------|------------------------------------------------------------------------------|--------------------------------------|------------|------------|
| 0066 | 618.0100 Maintenance and Repair of Haul Roads (project) 01. 2455-07-70 | 1.000 EACH | <u></u> | |
| 0068 | 619.1000 Mobilization | 1.000 EACH | | |
| 0070 | 620.0300 Concrete Median Sloped Nose | 992.000 SF | | · |
| 0072 | 624.0100 Water | 13.700 MGAL | | |
| 0074 | 625.0100 Topsoil | 4,492.000 SY | | · |
| 0076 | 627.0200 Mulching | 4,492.000 SY | | |
| 0078 | 628.1905 Mobilizations Erosion Control | 4.000 EACH | <u>-</u> | |
| 0800 | 628.1910 Mobilizations Emergency Erosion Control | 6.000 EACH | · | |
| 0082 | 628.7020 Inlet Protection Type D | 117.000 EACH | · | · |
| 0084 | 629.0210 Fertilizer Type B | 2.600 CWT | · | |
| 0086 | 630.0200 Seeding Temporary | 121.000 LB | · | · |
| 0088 | 630.0500 Seed Water | 89.000 MGAL | | |
| 0090 | 631.0300 Sod Water | 89.000 MGAL | | · |
| 0092 | 631.1000 Sod Lawn | 4,492.000 SY | | |
| 0094 | 632.0101 Trees (species, root, size) 01. Dawn Redwood 4" B&B | 6.000 EACH | | |







Page 4 of 14

Proposal ID: 20240109015 **Project(s)**: 2455-07-70

Federal ID(s): WISC 2024121

SECTION: 0001 Contract Items

| Proposal Line Number | Item ID Description | Approximate Quantity and Units | Unit Price | Bid Amount |
|----------------------------|---------------------------------------------------------------------------|--------------------------------------|------------|------------|
| 0096 | 632.0101 Trees (species, root, size) 02. Sunburn Honeylocust 3" B&B | 3.000 EACH | · | · |
| 0098 | 632.0101 Trees (species, root, size) 03. Ruby Red Horsechestnut | 3.000 EACH | | · |
| 0100 | 632.0101 Trees (species, root, size) 04. Malus Species 3" B&B | 1.000 EACH | · | · |
| 0102 | 632.0101 Trees (species, root, size) 05. Autumn Blaze Maple 4" B&B | 5.000 EACH | | |
| 0104 | 632.0101 Trees (species, root, size) 06. Japanese Tree Lilac 3" B&B | 5.000 EACH | | |
| 0106 | 632.0101 Trees (species, root, size) 07. Upright English Oak 4" B&B | 5.000 EACH | · | |
| 0108 | 632.9101 Landscape Planting Surveillance and Care Cycles | 10.000 EACH | | |
| 0110 | 634.0618 Posts Wood 4x6-Inch X 18-FT | 19.000 EACH | | · |
| 0112 | 634.0810 Posts Tubular Steel 2x2-Inch X 10-FT | 31.000 EACH | | |
| 0114 | 637.2210 Signs Type II Reflective H | 213.000 SF | | |
| 0116 | 637.2230 Signs Type II Reflective F | 118.000 SF | | |
| 0118 | 638.2102 Moving Signs Type II | 2.000 EACH | | |
| 0120 | 638.2602 Removing Signs Type II | 75.000 EACH | | |
| 0122 | 638.3000 Removing Small Sign Supports | 21.000 EACH | | |







Page 5 of 14


Proposal ID: 20240109015 **Project(s):** 2455-07-70

Federal ID(s): WISC 2024121

SECTION: 0001 Contract Items

| Proposal Line Number | Item ID Description | Approximate Quantity and Units | Unit Price | Bid Amount |
|----------------------------|--------------------------------------------------------------|--------------------------------------|------------|------------|
| 0124 | 642.5201 Field Office Type C | 1.000 EACH | | |
| 0126 | 643.0300 Traffic Control Drums | 17,446.000 DAY | | |
| 0128 | 643.0420 Traffic Control Barricades Type III | 19,149.000 DAY | | |
| 0130 | 643.0500 Traffic Control Flexible Tubular Marker Posts | 167.000 EACH | | |
| 0132 | 643.0600 Traffic Control Flexible Tubular Marker Bases | 167.000 EACH | · | |
| 0134 | 643.0705 Traffic Control Warning Lights Type A | 38,298.000 DAY | | |
| 0136 | 643.0715 Traffic Control Warning Lights Type C | 3,911.000 DAY | | |
| 0138 | 643.0800 Traffic Control Arrow Boards | 87.000 DAY | | |
| 0140 | 643.0900 Traffic Control Signs | 22,240.000 DAY | | |
| 0142 | 643.0920 Traffic Control Covering Signs Type II | 13.000 EACH | | |
| 0144 | 643.1000 Traffic Control Signs Fixed Message | 72.000 SF | | |
| 0146 | 643.1050 Traffic Control Signs PCMS | 84.000 DAY | | |
| 0148 | 643.3150 Temporary Marking Line Removable Tape 4-Inch | 23,474.000 LF | · | |
| 0150 | 643.3250 Temporary Marking Line Removable Tape 8-Inch | 92.000 LF | · | <u></u> |
| 0152 | 643.3550 Temporary Marking Arrow Removable Tape | 6.000 EACH | | · |







Page 6 of 14


Proposal ID: 20240109015 **Project(s):** 2455-07-70

Federal ID(s): WISC 2024121

SECTION: 0001 Contract Items

| Proposal Line Number | Item ID Description | Approximate Quantity and Units | Unit Price | Bid Amount |
|----------------------------|-------------------------------------------------------------------|--------------------------------------|------------|------------|
| 0154 | 643.3850 Temporary Marking Stop Line Removable Tape 18-Inch | 184.000 LF | | |
| 0156 | 643.5000 Traffic Control | 1.000 EACH | | |
| 0158 | 644.1430 Temporary Pedestrian Surface Plate | 196.000 SF | | |
| 0160 | 644.1440 Temporary Pedestrian Surface Matting | 217.000 SF | | |
| 0162 | 644.1601 Temporary Pedestrian Curb Ramp | 238.000 DAY | | |
| 0164 | 644.1605 Temporary Pedestrian Detectable Warning Field | 45.000 SF | | |
| 0166 | 644.1810 Temporary Pedestrian Barricade | 447.000 LF | | |
| 0168 | 646.1020 Marking Line Epoxy 4-Inch | 6,344.000 LF | | |
| 0170 | 646.3020 Marking Line Epoxy 8-Inch | 1,255.000 LF | | |
| 0172 | 646.5020 Marking Arrow Epoxy | 26.000 EACH | | |
| 0174 | 646.5120 Marking Word Epoxy | 5.000 EACH | | |
| 0176 | 646.5220 Marking Symbol Epoxy | 2.000 EACH | | |
| 0178 | 646.6464 Cold Weather Marking Epoxy 4-Inch | 6,344.000 LF | | |
| 0180 | 646.6468 Cold Weather Marking Epoxy 8-Inch | 1,255.000 LF | | |
| 0182 | 646.8120 Marking Curb Epoxy | 2,901.000 LF | | |
| 0184 | 646.8220 Marking Island Nose Epoxy | 18.000 EACH | | |
| | | | | |







Page 7 of 14


Proposal ID: 20240109015 **Project(s):** 2455-07-70

Federal ID(s): WISC 2024121

SECTION: 0001 Contract Items

| Proposal Line Number | Item ID Description | Approximate Quantity and Units | Unit Price | Bid Amount |
|----------------------------|-----------------------------------------------------------------------------------|--------------------------------------|------------|------------|
| 0186 | 646.9000 Marking Removal Line 4-Inch | 2,727.000 LF | | |
| 0188 | 646.9200 Marking Removal Line Wide | 381.000 LF | | · |
| 0190 | 646.9300 Marking Removal Special Marking | 7.000 EACH | | |
| 0192 | 650.5500 Construction Staking Curb Gutter and Curb & Gutter | 4,264.000 LF | | |
| 0194 | 650.8000 Construction Staking Resurfacing Reference | 7,615.000 LF | | · |
| 0196 | 650.9000 Construction Staking Curb Ramps | 100.000 EACH | | · |
| 0198 | 650.9500 Construction Staking Sidewalk (project) 01. 2455-07-70 | 1.000 EACH | | |
| 0200 | 650.9911 Construction Staking Supplemental Control (project) 01. 2455-07-70 | 1.000 EACH | | |
| 0202 | 652.0225 Conduit Rigid Nonmetallic Schedule 40 2-Inch | 62.000 LF | | |
| 0204 | 652.0235 Conduit Rigid Nonmetallic Schedule 40 3-Inch | 2,082.000 LF | | |
| 0206 | 652.0240 Conduit Rigid Nonmetallic Schedule 40 4-Inch | 56.000 LF | | |
| 0208 | 653.0905 Removing Pull Boxes | 3.000 EACH | | |
| 0210 | 654.0101 Concrete Bases Type 1 | 8.000 EACH | · | |
| 0212 | 654.0105 Concrete Bases Type 5 | 39.000 EACH | | |







Page 8 of 14


Proposal ID: 20240109015 **Project(s)**: 2455-07-70

Federal ID(s): WISC 2024121

SECTION: 0001 Contract Items

| Proposal Line Number | Item ID Description | Approximate Quantity and Units | Unit Price | Bid Amount |
|----------------------------|-----------------------------------------------------|--------------------------------------|------------|------------|
| 0214 | 654.0110 Concrete Bases Type 10 | 4.000 EACH | <u>-</u> | |
| 0216 | 654.0120 Concrete Bases Type 10-Special | 4.000 EACH | <u></u> | |
| 0218 | 655.0210 Cable Traffic Signal 3-14 AWG | 1,445.000 LF | | · |
| 0220 | 655.0230 Cable Traffic Signal 5-14 AWG | 1,790.000 LF | · | · |
| 0222 | 655.0240 Cable Traffic Signal 7-14 AWG | 315.000 LF | · | · |
| 0224 | 655.0260 Cable Traffic Signal 12-14 AWG | 310.000 LF | | |
| 0226 | 655.0270 Cable Traffic Signal 15-14 AWG | 2,585.000 LF | | |
| 0228 | 655.0305 Cable Type UF 2-12 AWG Grounded | 1,034.000 LF | | |
| 0230 | 655.0510 Electrical Wire Traffic Signals 12 AWG | 350.000 LF | · | · |
| 0232 | 655.0515 Electrical Wire Traffic Signals 10 AWG | 1,645.000 LF | | · |
| 0234 | 655.0625 Electrical Wire Lighting 6 AWG | 189.000 LF | · | · |
| 0236 | 655.0900 Traffic Signal EVP Detector Cable | 1,445.000 LF | | |
| 0238 | 657.0100 Pedestal Bases | 8.000 EACH | | |
| 0240 | 657.0350 Poles Type 10 | 4.000 EACH | | |
| 0242 | 657.0352 Poles Type 10-Special | 4.000 EACH | | |
| 0244 | 657.0420 Traffic Signal Standards Aluminum 13-FT | 6.000 EACH | <u></u> | |







Page 9 of 14


Proposal ID: 20240109015 **Project(s)**: 2455-07-70

Federal ID(s): WISC 2024121

SECTION: 0001 Contract Items

| Proposal Line Number | Item ID Description | Approximate Quantity and Units | Unit Price | Bid Amount |
|----------------------------|--------------------------------------------------------------------------------------|--------------------------------------|------------|------------|
| 0246 | 657.0430 Traffic Signal Standards Aluminum 10-FT | 2.000 EACH | | • |
| 0248 | 657.0530 Monotube Arms 30-FT | 4.000 EACH | | |
| 0250 | 657.0536 Monotube Arms 35-FT-Special | 4.000 EACH | | • |
| 0252 | 658.0173 Traffic Signal Face 3S 12-Inch | 39.000 EACH | | |
| 0254 | 658.0412 Pedestrian Signal Face 12-Inch | 16.000 EACH | | <u></u> |
| 0256 | 658.5070 Signal Mounting Hardware (location) 01. Locust at MLK | 1.000 EACH | <u>-</u> | |
| 0258 | 658.5070 Signal Mounting Hardware (location) 02. Locust at Holton | 1.000 EACH | | |
| 0260 | 661.0201 Temporary Traffic Signals for Intersections (location) 01. Locust at MLK | 1.000 EACH | | |
| 0262 | 661.0201 Temporary Traffic Signals for Intersections (location) 02. Locust at Holton | 1.000 EACH | | |
| 0264 | 678.0200 Fiber Optic Splice Enclosure | 4.000 EACH | | |
| 0266 | 678.0300 Fiber Optic Splice | 16.000 EACH | | · |
| 0268 | 690.0150 Sawing Asphalt | 898.000 LF | | |
| 0270 | 690.0250 Sawing Concrete | 14,292.000 LF | | |
| 0272 | 715.0720 Incentive Compressive Strength Concrete Pavement | 500.000 DOL | 1.00000 | 500.00 |







Page 10 of 14


Proposal ID: 20240109015 **Project(s)**: 2455-07-70

Federal ID(s): WISC 2024121

SECTION: 0001 Contract Items

| Proposal Line Number | Item ID Description | Approximate Quantity and Units | Unit Price | Bid Amount |
|----------------------------|----------------------------------------------------------------------|--------------------------------------|-------------|------------|
| 0274 | 740.0440 Incentive IRI Ride | 6,000.000 DOL | 1.00000 | 6,000.00 |
| 0276 | ASP.1T0A On-the-Job Training Apprentice at \$5.00/HR | 2,400.000 HRS | 5.00000 | 12,000.00 |
| 0278 | ASP.1T0G On-the-Job Training Graduate at \$5.00/HR | 4,300.000 HRS | 5.00000 | 21,500.00 |
| 0280 | SPV.0060 Special 01. Utility Line Opening | 10.000 EACH | | |
| 0282 | SPV.0060 Special 02. Temporary No Parking Signs | 75.000 EACH | | |
| 0284 | SPV.0060 Special 03. Adjusting Water Boxes | 30.000 EACH | · | |
| 0286 | SPV.0060 Special 04. Inlet Cover Type MS 55 | 13.000 EACH | | |
| 0288 | SPV.0060 Special 05. Inlet Cover Type MS 57 | 47.000 EACH | | |
| 0290 | SPV.0060 Special 06. Catch Basin Type 44A | 18.000 EACH | | |
| 0292 | SPV.0060 Special 10. Ground Rods | 13.000 EACH | | |
| 0294 | SPV.0060 Special 11. Temporary Street Lighting Secondary Riser | 38.000 EACH | | · |
| 0296 | SPV.0060 Special 12. Permanent Street Lighting Secondary Riser | 1.000 EACH | | · |
| 0298 | SPV.0060 Special 13. Temporary Arm and Luminaire | 9.000 EACH | | · |
| 0300 | SPV.0060 Special 14. Removing Temporary Arm and Luminaire | 9.000 EACH | | · |







Page 11 of 14


Proposal ID: 20240109015 **Project(s)**: 2455-07-70

Federal ID(s): WISC 2024121

SECTION: 0001 Contract Items

| Proposal Line Number | Item ID Description | Approximate Quantity and Units | Unit Price | Bid Amount |
|----------------------------|-------------------------------------------------------------------|--------------------------------------|------------|------------|
| 0302 | SPV.0060 Special 15. Installed Salvaged Luminaire and Arm | 1.000 EACH | | |
| 0304 | SPV.0060 Special 16. Pull Boxes 13-Inch x 24-Inch x 24-Inch | 77.000 EACH | | |
| 0306 | SPV.0060 Special 17. Pull Boxes 17-Inch x 30-Inch x 24-Inch | 22.000 EACH | · | · |
| 0308 | SPV.0060 Special 18. Removing Pole Complete | 74.000 EACH | | |
| 0310 | SPV.0060 Special 19. Poles Type 26-AL | 3.000 EACH | | |
| 0312 | SPV.0060 Special 20. Poles Type 25-AL-BD | 37.000 EACH | | |
| 0314 | SPV.0060 Special 21. Poles Type 30-AL-BD | 2.000 EACH | <u>-</u> | <u>-</u> |
| 0316 | SPV.0060 Special 22. 35' Wood Pole | 8.000 EACH | | |
| 0318 | SPV.0060 Special 23. Luminaire Arms Single Member 6-FT | 85.000 EACH | | |
| 0320 | SPV.0060 Special 24. Temporary Lighting Unit Single | 16.000 EACH | | |
| 0322 | SPV.0060 Special 25. Temporary Lighting Unit Twin | 4.000 EACH | | |
| 0324 | SPV.0060 Special 26. Luminaire Architectural LED2 | 74.000 EACH | | |
| 0326 | SPV.0060 Special 27. Luminaire Architectural LED3 | 11.000 EACH | | |
| 0328 | SPV.0060 Special 28. Fiber Optic Patch Cords | 8.000 EACH | | |
| 0330 | SPV.0060 Special 29. Ethernet Switch | 2.000 EACH | | |







Proposal Schedule of Items

Page 12 of 14

Proposal ID: 20240109015 **Project(s)**: 2455-07-70


Federal ID(s): WISC 2024121

SECTION: 0001 Contract Items

Alt Set ID: Alt Mbr ID:

| Proposal Line Number | Item ID Description | Approximate Quantity and Units | Unit Price | Bid Amount |
|----------------------------|---------------------------------------------------------------------------------------------|--------------------------------------|------------|------------|
| 0332 | SPV.0060 Special 30. Fiber Optic Patch Panels | 2.000 EACH | | <u></u> |
| 0334 | SPV.0060 Special 31. Electrical Service Pedestal, Locust at MLK | 1.000 EACH | | |
| 0336 | SPV.0060 Special 32. Electrical Service Pedestal, Locust at Holton | 1.000 EACH | | · |
| 0338 | SPV.0060 Special 33. EVP 1 Direction Detector | 8.000 EACH | | |
| 0340 | SPV.0060 Special 34. EVP Phase Selector Card 4 Channel | 2.000 EACH | | |
| 0342 | SPV.0060 Special 35. EVP Confirmation Light | 8.000 EACH | · | |
| 0344 | SPV.0060 Special 36. Remove Pole and Wire | 8.000 EACH | | |
| 0346 | SPV.0060 Special 37. Remove Traffic Signal Face | 19.000 EACH | · | |
| 0348 | SPV.0060 Special 38. Adjusting CUC Manhole Cover | 9.000 EACH | · | |
| 0350 | SPV.0060 Special 39. 4' Diameter Manhole Type CUC | 4.000 EACH | | |
| 0352 | SPV.0060 Special 40. 4' Diameter Doghouse Manhole Type CUC, Installed over Conduit | 1.000 EACH | | · |
| 0354 | SPV.0060 Special 41. Installing Conduit into Existing Manhole | 2.000 EACH | · | |
| 0356 | SPV.0060 Special 42. Voice Instruction Audible Control Unit | 2.000 EACH | | · |
| 0358 | SPV.0060 Special 43. Voice Instruction Audible Pushbutton | 16.000 EACH | | · |







Proposal Schedule of Items

Page 13 of 14

Proposal ID: 20240109015 **Project(s)**: 2455-07-70

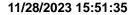
Federal ID(s): WISC 2024121

SECTION: 0001 Contract Items

Alt Set ID: Alt Mbr ID:

| Proposal Line Number | Item ID Description | Approximate Quantity and Units | Unit Price | Bid Amount |
|----------------------------|-----------------------------------------------------------------------------------------------------|--------------------------------------|------------|------------|
| 0360 | SPV.0060 Special 44. Install City of Milwaukee Furnished Street Name Sign on Existing Pole | 36.000 EACH | | · |
| 0362 | SPV.0060 Special 45. Manhole Cover Type MS 58-A | 39.000 EACH | | |
| 0364 | SPV.0060 Special 46. Temporary Bus Stop | 6.000 EACH | | |
| 0366 | SPV.0075 Special 01. Pavement Cleanup Project (2455-07-70) | 20.000 HRS | | |
| 0368 | SPV.0090 Special 02. Marking Crosswalk Epoxy Transverse Line 12-Inch | 2,672.000 LF | · | |
| 0370 | SPV.0090 Special 03. Marking Crosswalk Epoxy Block Style 12-Inch | 912.000 LF | · | |
| 0372 | SPV.0090 Special 04. Marking Stop Line Epoxy 24- Inch | 255.000 LF | · | |
| 0374 | SPV.0090 Special 05. Aerial Cable Aluminum Quadplex 4 AWG | 5,090.000 LF | | |
| 0376 | SPV.0090 Special 06. Removing Aerial Cable | 5,445.000 LF | | · |
| 0378 | SPV.0090 Special 07. Conduit Liquidtight Flexible Non-metallic 1 ½-Inch | 72.000 LF | · | · |
| 0380 | SPV.0090 Special 08. Cable 4#8/1#8 XLPE Type USE-2/RHH/RHW | 518.000 LF | | · |
| 0382 | SPV.0090 Special 09. Cable 4#2/1#8 XLPE Type USE-2/RHH/RHW | 7,815.000 LF | | · |
| 0384 | SPV.0090 Special 10. Conduit 3-Inch HDPE Schedule 40 | 6,409.000 LF | | |





Proposal Schedule of Items

Page 14 of 14

Proposal ID: 20240109015 **Project(s):** 2455-07-70

Federal ID(s): WISC 2024121

SECTION: 0001 Contract Items

Alt Set ID: Alt Mbr ID:

| Proposal Line Number | Item ID Description | Approximate Quantity and Units | Unit Price | Bid Amount |
|----------------------------|------------------------------------------------------------------------------------------|--------------------------------------|------------|------------|
| 0386 | SPV.0090 | 3,720.000 | | |
| | Special 11. Install Fiber Optic Cable Outdoor Plant 72-CT Contractor Supplied | LF | · | · |
| 0388 | SPV.0090 | 166.000 | | |
| | Special 12. 2-Duct Conduit, Cement Encased, 4-Inch Rigid Nonmetallic Conduit DB-60 | LF | | · |
| 0390 | SPV.0090 | 2,391.000 | | |
| | Special 13. 9-Duct Conduit, Cement Encased, 4-Inch Rigid Nonmetallic Conduit DB-60 | LF | | · |
| 0392 | SPV.0090 | 90.000 | | |
| | Special 14. Storm Pipe Corrugated PVC, 8-Inch | LF | | · |
| | Section: 000 | 1 | Total: | |

Total Bid:

PLEASE ATTACH ADDENDA HERE



Wisconsin Department of Transportation

January 2, 2024

Division of Transportation Systems Development

Bureau of Project Development 4822 Madison Yards Way, 4th Floor South Madison, WI 53705

Telephone: (608) 266-1631 Facsimile (FAX): (608) 266-8459

NOTICE TO ALL CONTRACTORS:

ASP-6 Addendum #01

Letting of January 9, 2024

Attached is a copy of the revised ASP-6. This ASP-6 replaces ASP-6 in all proposals in the January 9, 2024 Letting.

The responsibility for notifying potential subcontractors and suppliers of these changes remains with the prime contractors.

Sincerely,

Mike Coleman

Proposal Development Specialist Proposal Management Section

Additional Special Provision 6 (ASP-6) Modifications to the standard specifications

Make the following revisions to the standard specifications:

108 Prosecution and Progress

108.10.2 Excusable, Non-Compensable Delays

108.10.2.1 General

Replace entire section with the following effective with the January 2024 letting:

- (1) Non-compensable delays, 108.10.2.1(3), are excusable delays not the contractor's or the department's fault. The engineer will not pay for the delay costs listed in 109.4.7 for non-compensable delays.
- (2) For non-compensable delays under calendar day and completion date contracts, the engineer will extend contract time if the conditions specified in 108.10.1 are met. The department will relieve the contractor from associated liquidated damages, as specified in 108.11, if the engineer extends time under 108.10.1.
- (3) The following are non-compensable delays:
 - 1. Delays due to earthquakes, other cataclysmic phenomena of nature the contractor cannot foresee and avoid, severe weather or job conditions caused by recent weather as specified in 108.10.2.2.
 - 2. Extraordinary delays in material deliveries the contractor or their suppliers cannot foresee and forestall resulting from strikes, lockouts, freight embargoes, industry-wide shortages, governmental acts, or sudden disasters.
 - 3. Delays due to acts of the government, a political subdivision other than the department, or the public enemy.
 - 4. Delays from fires or epidemics.
 - 5. Delays from strikes beyond the contractor's power to settle not caused by improper acts or omissions of the contractor, their subcontractors, or their suppliers.
 - 6. Altered quantities as specified in 109.3.

108.10.3 Excusable Compensable Delays

Replace entire section with the following effective with the January 2024 letting:

- (1) Compensable delays are excusable delays due to the department's actions or lack of actions. The engineer will grant a time extension for a compensable delay if the conditions specified in 108.10.1 are met.
- (2) The following are compensable delays:
 - 1. A contract change for revised work as specified for extra work under 104.2.2.1, for a differing site condition under 104.2.2.2, or for significant changes in the character of the work under 104.2.2.4.
 - 2. A contract change for an engineer-ordered suspension under 104.2.2.3.
 - 3. The unexpected discovery of human remains, an archaeological find, or historical find consistent with 107.25.
 - 4. The unexpected discovery of a hazardous substance consistent with 107.24.
 - 5. The non-completion of work that utilities or other third parties perform, if that work is not completed as specified in the contract.
- (3) For a compensable delay or a time extension, the department will relieve the contractor from associated liquidated damages under 108.11, and will pay the contractor for delay costs determined as follows:
 - 1. Adjust the contract price as specified in 109.4.2 through 109.4.5 for delays under item 1 of 108.10.3(2).
 - 2. Adjust the contract price as specified in 109.4.7 for delays under items 2 through 5 of 108.10.3(2).

108 Prosecution and Progress

Add subsection 108.9.4.1 effective with the November 2023 letting:

108.9.4.1 Winter Suspension for Completion Date Contracts

- (1) The contractor may request a winter suspension for a completion date contract. If the department determines weather conditions do not allow for the completion of the remaining work, the department may approve the contractor's request and determine the start date of the winter suspension. The end date of the winter suspension is March 31 or a date mutually agreed upon by both parties. For multi-year contracts, the department will only consider winter suspension for the final year of the contract.
- (2) During winter suspension, store all materials in a manner that does not obstruct vehicular and pedestrian traffic and protect the materials from damage. Install traffic control and other safety devices necessary to protect the traveling public and pedestrians. Provide suitable drainage and install temporary erosion control where necessary. If the winter suspension begins when liquidated damages are being assessed, or when the work has not progressed as scheduled and would not have been completed prior to the completion date, the cost of necessary pre-suspension work is incidental. If the winter suspension begins prior to the contract

- completion date, and the work has progressed as scheduled and would have been completed prior to the completion date, the cost of pre-suspension work will be paid as specified under 109.4.
- (3) For a winter suspension that begins prior to the contract completion date and the work has progressed as scheduled and would have been completed prior to the completion date, the engineer will extend contract time to correspond with the end of the winter suspension and liquidated damages will not be assessed during the winter suspension.
- (4) For a winter suspension that begins when liquidated damages are being assessed or when the work has not progressed as scheduled and would not have been completed prior to the completion date, the engineer will not extend contract time. Time will be suspended until the end of the winter suspension. Liquidated damages will not be assessed during the winter suspension and liquidated damages will resume at the end of the winter suspension.

310 Open Graded Base

310.2 Materials

Replace paragraph two with the following effective with the November 2023 letting:

(2) The contractor may substitute material conforming to the gradation requirements for crushed aggregate specified in Table 310-01 if that material conforms to the fracture requirements for open-graded crushed gravel specified in 301.2.4.5.

TABLE 310-01 COARSE AGGREGATE (% passing by weight)

AASHTO No. 67^[1]

| | COARSE AGGREGATE (% PASSING by WEIGHT) |
|------------|----------------------------------------|
| SEIVE | AASHTO No. 67 |
| 2-inch | - |
| 1 1/2-inch | - |
| 1-inch | 100 |
| 3/4-inch | 90 – 100 |
| 1/2-inch | - |
| 3/8-inch | 20 – 55 |
| No. 4 | 0 – 10 |
| No. 8 | 0 – 5 |
| No. 16 | - |
| No. 30 | - |
| No. 50 | - |
| No. 100 | - |
| No. 200 | <=1.5 |
| | |

^[1] Size according to AASHTO M43.

390 Base Patching

390.4 Measurement

Replace entire section with the following effective with the November 2023 letting:

- (1) The department will measure Removing Pavement for Base Patching by the cubic yard acceptably completed. Measure the depth from the bottom of the adjacent pavement to the top of the patch.
- (2) The department will measure Base Patching Asphaltic by the ton acceptably completed as specified for asphaltic pavement in 450.4.
- (3) The department will measure Base Patching Concrete HES and Base Patching Concrete SHES by the cubic yard acceptably completed. Measure the depth from the bottom of the adjacent pavement to the top of the patch.

390.5 Payment

Replace entire section with the following effective with the November 2023 letting:

(1) The department will pay for measured quantities at the contract unit price under the following bid items:

| ITEM NUMBER | <u>DESCRIPTION</u> | <u>UNIT</u> |
|-------------|-------------------------------------|-------------|
| 390.0100 | Removing Pavement for Base Patching | CY |
| 390.0201 | Base Patching Asphaltic | TON |
| 390.0305 | Base Patching Concrete HES | CY |
| 390.0405 | Base Patching Concrete SHES | CY |

- (2) Payment for Removing Pavement for Base Patching is full compensation for removing old pavement; for preparing the foundation and bringing up to grade. If the engineer orders the contractor to excavate yielding or unstable subgrade materials and backfill with suitable materials, the department will pay for that work with contract bid items or as agreed upon using 109.4.
- (3) Payment for Base Patching Asphaltic is full compensation for providing and compacting asphaltic mixture including asphaltic binder.
- (4) Payment for Base Patching Concrete HES and Base Patching Concrete SHES is full compensation for providing, curing, and protecting concrete. Payment also includes providing tie bars and dowel bars in unhardened concrete and steel within the patch. For tie bars and dowel bars provided in concrete not placed under the contract, the department will pay separately under the Drilled Tie Bars and Drilled Dowel Bars bid items as specified in 416.5.
- (5) Payment for Base Patching SHES also includes providing test data to the engineer as specified in 416.2.4.
- (6) The department will pay for sawing existing concrete pavement for removal under the Sawing Concrete bid item as specified in 690.5.

460 Hot Mix Asphalt Pavement

460.2.8.2.1.3.1 Contracts with 5000 Tons of Mixture or Greater

Replace paragraph four with the following effective with the November 2023 letting:

(4) Use the test methods identified below, or other methods the engineer approves, to perform the following tests at the frequency indicated:

Blended aggregate gradations:

Drum plants:

- Field extraction by ignition oven according to WTM T308, chemical extraction according to AASHTO T-164 method A or B; or automated extraction according to WTM D8159. Gradation of resulting aggregate sample determined according to WTM T30.
- Belt samples, optional for virgin mixtures, obtained from stopped belt or from the belt discharge using an engineer-approved sampling device and performed according to WTM T11 and T27.

Batch plants:

 Field extraction by ignition oven according to WTM T308, chemical extraction according to AASHTO T-164 method A or B; or automated extraction according to WTM D8159. Gradation of resulting aggregate sample determined according to WTM T30.

Asphalt content (AC) in percent:

Determine AC using one of the following methods:

- AC by ignition oven according to WTM T308.
- AC by chemical extraction according to AASHTO T-164 method A or B.
- AC by automated extraction according to WTM D8159.
- If the department is using an ignition oven to determine AC, conform to WTP H003.
- If the department is not using an ignition oven to determine AC, ignition oven correction factor (IOCF) must still be reverified for any of the reasons listed in WTP H003 Table 2 and conform to WTP H-003 sections 3 through 6.
- Gradation of resulting aggregate sample determined according to WTM T30.

Bulk specific gravity of the compacted mixture:

According to WTM T166.

Theoretical maximum specific gravity:

According to WTM T209.

Air voids (Va) by calculation according to WTM T269.

VMA by calculation according to WTM R35.

460.2.8.3.1.4 Department Verification Testing Requirements

Replace paragraph three with the following effective with the November 2023 letting:

(3) The department will perform testing conforming to the following standards:

Bulk specific gravity (G_{mb}) of the compacted mixture according to WTM T166.

Maximum specific gravity (Gmm) according to WTM T209.

Air voids (Va) by calculation according to WTM T269.

VMA by calculation according to WTM R35.

Asphalt content by ignition oven according to WTM T308, chemical extraction according to AASHTO T-164 method A or B, or automated extraction according to WTM D8159. If using an ignition oven to determine AC, conform to WTP H-003.

503 Prestressed Concrete Members

503.2.2 Concrete

Replace paragraph five with the following effective with the November 2023 letting:

(5) Furnish prestressed concrete members cast from air-entrained concrete, except I-type girders may use non-air-entrained concrete. Use type I, IL, IS, IP, IT, II, or III cement. The contractor may replace up to 30 percent of type I, IL, II, or III cement with an equal weight of fly ash, slag, or a combination of fly ash and slag. Ensure that fly ash conforms to 501.2.4.2.2 and slag conforms to 501.2.4.2.3. Use only one source and replacement rate for work under a single bid item. Use a department-approved air-entraining admixture conforming to 501.2.5.2 for air-entrained concrete. Use only coarse aggregate conforming to 310.2(2).

604 Slope Paving

604.2 Materials

Replace paragraph three with the following effective with the November 2023 letting:

(3) Under the Slope Paving Crushed Aggregate bid item, furnish crushed stone or crushed gravel conforming to the gradation in Table 604-01, but with the additional requirements that at least 75 percent of the particles, by count, have at least one fractured face. Determine fracture according to WTM D5821.

TABLE 604-01 COARSE AGGREGATE (% passing by weight)

AASHTO No. 4^[1]

| SEIVE | COARSE AGGREGATE (% PASSING by WEIGHT) AASHTO No. 4 |
|------------|--------------------------------------------------------|
| 2-inch | 100 |
| 1 1/2-inch | 90 - 100 |
| 1-inch | 20 - 55 |
| 3/4-inch | 0 - 15 |
| 1/2-inch | - |
| 3/8-inch | 0 - 5 |
| No. 4 | - |
| No. 8 | - |
| No. 16 | - |
| No. 30 | - |
| No. 50 | - |
| No. 100 | - |
| No. 200 | <=1.5 |

[1] Size according to AASHTO M43.

612 Underdrains

612.3.9 Trench Underdrains

Replace paragraph one with the following effective with the November 2023 letting:

(1) Under the Underdrain Trench bid item, excavate and backfill underdrain trenches. Backfill with coarse aggregate gradation conforming to 604.2(3). Before backfilling place geotextile as the plans show.

614 Semi-rigid Barrier Systems and End Treatments

614.2.6 Sand Barrel Arrays

Replace paragraph one with the following effective with the November 2023 letting:

(1) Furnish sand barrels from the APL. Use fine aggregate conforming to gradation shown in Table 614-2 mixed with sodium chloride conforming to AASHTO M143. Apply an object marker to front-most barrel in the array.

| TABLE 014-2 TIME AGGREGATE GRADATION | | |
|--------------------------------------|-----------------------------------------|--|
| SEIVE | FINE AGGREGATE (% PASSING by WEIGHT) | |
| 3/8-inch | 100 | |
| No. 4 | 90 - 100 | |
| No. 8 | - | |
| No. 16 | 45 - 85 | |
| No. 30 | - | |
| No. 50 | 5 - 30 | |
| No. 100 | 0 - 10 | |
| No. 200 | <=3.5 | |

TABLE 614-2 FINE AGGREGATE GRADATION

628 Erosion Control

628.2.13 Rock Bags

Replace paragraph two with the following effective with the November 2023 letting:

(2) Fill the bags with a clean, sound, hard, durable, engineer-approved coarse aggregate conforming by visual inspection to the gradation specified for coarse aggregate gradation in 604.2(3).

639 Drilling Wells

639.2.1 General

Replace paragraph two with the following effective with the November 2023 letting:

(2) For grout use fine aggregate conforming to 501.2.7.2; and gradation conforming to 614.2.6(1); and type I, IL, IS, IP, or IT cement.

652 Electrical Conduit

652.3.1.2 Installing Underground

Replace paragraph two with the following effective with the November 2023 letting:

(2) Excavate trenches true to line and grade to provide the conduit uniform bearing throughout its length. Do not backfill the trench before inspecting the conduit. Carefully tamp the backfill in place as specified for placing backfill in layers in 651.3. Place at least 0.7 cubic feet of coarse aggregate gradation conforming to 604.2(3) directly under each drainage hole.

ERRATA

390.3.4 Special High Early Strength Concrete Patching

Correct errata link in paragraph (1) by changing from 416.3.8 to 416.3.7.

- (1) Construct as specified for special high early strength repairs under 416.3.7 except as follows:
 - The contractor may delay removal for up to 14 calendar days after cutting the existing pavement.
 - Open to traffic as specified for concrete base in 320.3.



Wisconsin Department of Transportation

January 2, 2024

Division of Transportation Systems Development

Bureau of Project Development 4822 Madison Yards Way, 4th Floor South Madison, WI 53705

Telephone: (608) 266-1631 Facsimile (FAX): (608) 266-8459

NOTICE TO ALL CONTRACTORS:

Federal Wage Rate Addendum #01

Letting of January 9, 2024

Attached is a copy of the revised WI 10 Highway Davis Bacon Prevailing Wage Rates that are included in proposals 01 – 020 and 22 – 28; and WI 15 Heavy Davis Bacon Prevailing Wage Rates that are included in proposal 27. These wage rates are effective for all proposals they are included in in the January 9, 2024 letting. The updated wage rates are dated December 22, 2023 and are effective on or after January 1, 2024.

The responsibility for notifying potential subcontractors and suppliers of these changes remains with the prime contractors.

Sincerely,

Mike Coleman

Proposal Development Specialist Proposal Management Section

"General Decision Number: WI20230010 12/22/2023

Superseded General Decision Number: WI20220010

State: Wisconsin

Construction Type: Highway

Counties: Wisconsin Statewide.

HIGHWAY, AIRPORT RUNWAY & TAXIWAY CONSTRUCTION PROJECTS (does not include bridges over navigable waters; tunnels; buildings in highway rest areas; and railroad construction)

Note: Contracts subject to the Davis-Bacon Act are generally required to pay at least the applicable minimum wage rate required under Executive Order 14026 or Executive Order 13658. Please note that these Executive Orders apply to covered contracts entered into by the federal government that are subject to the Davis-Bacon Act itself, but do not apply to contracts subject only to the Davis-Bacon Related Acts, including those set forth at 29 CFR 5.1(a)(2)-(60).

If the contract is entered into on or after January 30, 2022, or the contract is renewed or extended (e.g., an option is exercised) on or after January 30, 2022:

- l. Executive Order 14026 generally applies to the contract.
- 1. The contractor must pay all covered workers at least \$16.20 per hour (or the applicable wage rate listed on this wage determination, if it is higher) for all hours spent performing on the contract in 2023.

If the contract was awarded on |. Executive Order 13658 or between January 1, 2015 and January 29, 2022, and the contract is not renewed or extended on or after January 30, 2022:

- generally applies to the contract.
- |. The contractor must pay all covered workers at least \$12.15 per hour (or the applicable wage rate listed on this wage determination, if it is higher) for all hours spent performing on that contract in 2023.

The applicable Executive Order minimum wage rate will be adjusted annually. If this contract is covered by one of the Executive Orders and a classification considered necessary for performance of work on the contract does not appear on this wage determination, the contractor must still submit a conformance request.

Additional information on contractor requirements and worker protections under the Executive Orders is available at http://www.dol.gov/whd/govcontracts.

Modification Number

Publication Date 01/06/2023

| 1 | 01/13/2023 |
|----|------------|
| _ | |
| 2 | 01/20/2023 |
| 3 | 03/31/2023 |
| 4 | 04/07/2023 |
| 5 | 05/26/2023 |
| 6 | 06/02/2023 |
| 7 | 06/16/2023 |
| 8 | 06/23/2023 |
| 9 | 07/07/2023 |
| 10 | 07/14/2023 |
| 11 | 07/28/2023 |
| 12 | 08/18/2023 |
| 13 | 09/01/2023 |
| 14 | 09/08/2023 |
| 15 | 10/13/2023 |
| 16 | 12/15/2023 |
| 17 | 12/22/2023 |

BRWI0001-002 06/01/2023

CRAWFORD, JACKSON, JUNEAU, LA CROSSE, MONROE, TREMPEALEAU, AND VERNON COUNTIES

| | Rates | Fringes |
|-------------------------|----------|---------|
| BRICKLAYER | \$ 40.18 | 25.88 |
| BRWI0002-002 06/01/2023 | | |

ASHLAND, BAYFIELD, DOUGLAS, AND IRON COUNTIES

| | Rates | Fringes | |
|-------------------------|----------|---------|---|
| BRICKLAYER | \$ 47.10 | 25.16 | |
| BRWI0002-005 06/01/2023 | | | _ |

ADAMS, ASHLAND, BARRON, BROWN, BURNETT, CALUMET, CHIPPEWA, CLARK, COLUMBIA, DODGE, DOOR, DUNN, FLORENCE, FOND DU LAC, FOREST, GREEN LAKE, IRON, JEFFERSON, KEWAUNEE, LANGLADE, LINCOLN, MANITOWOC, MARATHON, MARINETTE, MARQUETTE, MENOMINEE, OCONTO, ONEIDA, OUTAGAMIE, POLK, PORTAGE, RUSK, ST CROIX, SAUK, SHAWANO, SHEBOYGAN, TAYLOR, VILAS, WALWORTH, WAUPACA, WAUSHARA, WINNEBAGO, AND WOOD COUNTIES

| | Rates | Fringes |
|----------------------------------|----------------|-----------------|
| CEMENT MASON/CONCRETE FINISHER | .\$ 39.97 | 25.02 |
| BRWI0003-002 06/01/2023 | | |
| BROWN, DOOR, FLORENCE, KEWAUNEE, | MARINETTE, AND | OCONTO COUNTIES |
| | Rates | Fringes |
| BRICKLAYER | .\$ 40.00 | 26.06 |
| BRWI0004-002 06/01/2023 | | |

KENOSHA, RACINE, AND WALWORTH COUNTIES

Rates Fringes

BRICKLAYER.....\$ 44.50 26.96

BRWI0006-002 06/01/2023

ADAMS, CLARK, FOREST, LANGLADE, LINCOLN, MARATHON, MENOMINEE, ONEIDA, PORTAGE, PRICE, TAYLOR, VILAS AND WOOD COUNTIES

Rates Fringes

BRICKLAYER.....\$ 40.08 25.98

BRWI0007-002 06/01/2023

GREEN, LAFAYETTE, AND ROCK COUNTIES

Rates Fringes

BRICKLAYER.....\$ 40.95 26.80

.....

BRWI0008-002 06/05/2023

MILWAUKEE, OZAUKEE, WASHINGTON, AND WAUKESHA COUNTIES

Rates Fringes

BRICKLAYER.....\$ 44.96 25.67

DDUTO044 002 05 (04 (002)

BRWI0011-002 06/01/2023

CALUMET, FOND DU LAC, MANITOWOC, AND SHEBOYGAN COUNTIES

Rates Fringes

BRICKLAYER.....\$ 40.00 26.06

BRWI0019-002 06/01/2023

BARRON, BUFFALO, BURNETT, CHIPPEWA, DUNN, EAU CLAIRE, PEPIN, PIERCE, POLK, RUSK, ST. CROIX, SAWYER AND WASHBURN COUNTIES

Rates Fringes

BRICKLAYER.....\$ 39.32 26.74

BRWI0034-002 06/01/2023

COLUMBIA AND SAUK COUNTIES

Rates Fringes

BRICKLAYER...... \$ 41.56 26.19

CARP0068-011 05/02/2022

BURNETT (W. of Hwy 48), PIERCE (W. of Hwy 29), POLK (W. of Hwys 35, 48 & 65), AND ST. CROIX (W. of Hwy 65) COUNTIES

Rates Fringes

Carpenter & Piledrivermen......\$ 41.19 27.05

CARP0264-003 06/05/2023

KENOSHA, MILWAUKEE, OZAUKEE, RACINE, WAUKESHA, AND WASHINGTON COUNTIES

Ashland, Bayfield, Forest, Iron, Langlade, Lincoln, Marathon, Oneida, Shawano, Taylor and Vilas

Rates Fringes

CARPENTER.....\$ 38.86 27.06

Piledriver.....\$ 39.43 27.02

CARP0314-001 06/05/2023

Columbia, Dane, Dodge, Grant, Green, Iowa, Jefferson, Lafayette, Richland, Rock, Sauk and Walworth

Rates Fringes

CARPENTER......\$ 38.86 27.06
Piledriver.....\$ 39.43 27.02

CARP0361-004 05/01/2018

BAYFIELD (West of Hwy 63) AND DOUGLAS COUNTIES

Rates Fringes

CARPENTER.....\$ 36.15 20.43

CARP0731-002 06/05/2023

Calumet (Eastern portion of the County), Fond Du Lac, Manitowoc and Sheboygan

Rates Fringes

CARPENTER.....\$ 38.86 27.06

Piledriver.....\$ 39.43 27.02

CARP0804-001 06/05/2023

Adams, Juneau, Portage and Wood

CARP0955-002 06/05/2023

Calumet (western portion of County), Fond Du Lac, Green Lake, Marquette, Outagamie and Winnebago

| 1/2/24, 7:44 AM | | SAM.gov |
|--------------------------------------------------------------------------------------------------------------------------------------------------------------------------------------|-------------------------------------------------------|------------------------------------------------|
| | Rates | Fringes |
| CARPENTER | · | 27.06 27.02 |
| CARP1056-002 06/01/2023 | | |
| | Rates | Fringes |
| MILLWRIGHT | \$ 40.00 | 27.77 |
| CARP1074-002 06/05/2023 | | |
| Barron, Burnett, Chippewa, Clark, Pierce, Polk, Rusk, Sawyer, St. C | | |
| | Rates | Fringes |
| CARPENTER | | 27.06 27.02 |
| CARP1143-002 06/05/2023 | | |
| BUFFALO, CRAWFORD, JACKSON, LA CR VERNON COUNTIES | OSSE, MONROE, T | REMPEALEAU AND |
| | Rates | Fringes |
| CARPENTERPILEDRIVER | | 27.06 27.02 |
| CARP1146-002 06/05/2023 | | |
| Brown, Door, Florence, Kewaunee, Shawano | Marinette, Meno | minee and |
| | Rates | Fringes |
| CARPENTER | \$ 39.43 | |
| CARP2337-009 06/05/2023 | | |
| KENOSHA, MILWAUKEE, OZAUKEE, RACI | NE, WASHINGTON, | AND WAUKESHA |
| | Rates | Fringes |
| PILEDRIVERMAN | | 34.01 |
| ELEC0014-002 12/25/2022 | | |
| ASHLAND, BARRON, BAYFIELD, BUFFAL (except Maryville, Colby, Unity, Sherwood), CRAWFORD, DUNN, EAU CL CROSSE, MONROE, PEPIN, PIERCE, PO CROIX, SAWYER, TAYLOR, TREMPEALEA | Sherman, Fremon AIRE, GRANT, IR LK, PRICE, RICH | t, Lynn & ON, JACKSON, LA LAND, RUSK, ST |

CROIX, SAWYER, TAYLOR, TREMPEALEAU, VERNON, AND WASHBURN COUNTIES

Rates Fringes Electricians:.....\$ 39.25 22.34

ELEC0014-007 05/29/2022

REMAINING COUNTIES

Rates Fringes

Teledata System Installer

Installer/Technician......\$ 29.63 3%+16.18

Low voltage construction, installation, maintenance and removal of teledata facilities (voice, data, and video) including outside plant, telephone and data inside wire, interconnect, terminal equipment, central offices, PABX, fiber optic cable and equipment, micro waves, V-SAT, bypass, CATV, WAN (wide area networks), LAN (local area networks), and ISDN (integrated systems digital network).

ELEC0127-002 06/01/2023

KENOSHA COUNTY

Rates Fringes

Electricians:.....\$ 46.05 30%+13.15

.----

ELEC0158-002 05/30/2021

BROWN, DOOR, KEWAUNEE, MANITOWOC (except Schleswig), MARINETTE(Wausuakee and area South thereof), OCONTO, MENOMINEE (East of a ine 6 miles West of the West boundary of Oconto County), SHAWANO (Except Area North of Townships of Aniwa and Hutchins) COUNTIES

Rates Fringes

ELECTRICIAN.....\$ 36.14 29.75%+10.26

ELEC0159-003 05/30/2021

COLUMBIA, DANE, DODGE (Area West of Hwy 26, except Chester and Emmet Townships), GREEN, LAKE (except Townships of Berlin, Seneca, and St. Marie), IOWA, MARQUETTE (except Townships of Neshkoka, Crystal Lake, Newton, and Springfield), and SAUK COUNTIES

Rates Fringes

ELECTRICIAN.....\$ 43.38 23.13

ELEC0219-004 06/01/2019

FLORENCE COUNTY (Townships of Aurora, Commonwealth, Fern, Florence and Homestead) AND MARINETTE COUNTY (Township of Niagara)

Rates Fringes

Electricians:

Electrical contracts over

\$180,000.....\$ 33.94 21.80

1/2/24, 7:44 AM SAM.gov Electrical contracts under \$180,000.....\$ 31.75 21.73 ELEC0242-005 05/30/2021 DOUGLAS COUNTY Rates Fringes Electricians:.....\$ 41.37 69.25% ______ ELEC0388-002 06/01/2023 ADAMS, CLARK (Colby, Freemont, Lynn, Mayville, Sherman, Sherwood, Unity), FOREST, JUNEAU, LANGLADE, LINCOLN, MARATHON, MARINETTE (Beecher, Dunbar, Goodman & Pembine), MENOMINEE (Area West of a line 6 miles West of the West boundary of Oconto County), ONEIDA, PORTAGE, SHAWANO (Aniwa and Hutchins), VILAS AND WOOD COUNTIES Rates Fringes Electricians:.....\$ 38.74 26%+11.76 ELEC0430-002 06/01/2023 RACINE COUNTY (Except Burlington Township) Rates Fringes Electricians:.....\$ 46.70 * ELEC0494-005 05/28/2023 MILWAUKEE, OZAUKEE, WASHINGTON, AND WAUKESHA COUNTIES Rates Fringes Electricians:.....\$ 47.75 26.72 -----ELEC0494-006 06/01/2021 CALUMET (Township of New Holstein), DODGE (East of Hwy 26 including Chester Township), FOND DU LAC, MANITOWOC (Schleswig), and SHEBOYGAN COUNTIES Rates Fringes Electricians:.....\$ 37.91 * ELEC0494-013 05/28/2023 DODGE (East of Hwy 26 including Chester Twp, excluding Emmet Twp), FOND DU LAC (Except Waupuin), MILWAUKEE, OZAUKEE, MANITOWOC (Schleswig), WASHINGTON, AND WAUKESHA COUNTIES Rates **Fringes** Sound & Communications Installer.....\$ 34.65 18.36

Technician.....\$ 34.65

18.36

Installation, testing, maintenance, operation and servicing of all sound, intercom, telephone interconnect, closed circuit TV systems, radio systems, background music systems, language laboratories, electronic carillion, antenna distribution systems, clock and program systems and low-voltage systems such as visual nurse call, audio/visual nurse call systems, doctors entrance register systems. Includes all wire and cable carrying audio, visual, data, light and radio frequency signals. Includes the installation of conduit, wiremold, or raceways in existing structures that have been occupied for six months or more where required for the protection of the wire or cable, but does not mean a complete conduit or raceway system. work covered does not include the installation of conduit, wiremold or any raceways in any new construction, or the installation of power supply outlets by means of which external electric power is supplied to any of the foregoing equipment or products

.....

ELEC0577-003 06/01/2022

CALUMET (except Township of New Holstein), GREEN LAKE (N. part including Townships of Berlin, St Marie, and Seneca), MARQUETTE (N. part including Townships of Crystal Lake, Neshkoro, Newton, and Springfield), OUTAGAMIE, WAUPACA, WAUSHARA, AND WINNEBAGO COUNTIES

| | Rates | Fringes |
|-------------------------|----------|--------------|
| Electricians: | \$ 37.41 | 29.50%+10.00 |
| ELEC0890-003 06/01/2022 | | |

DODGE (Emmet Township only), GREEN, JEFFERSON, LAFAYETTE, RACINE (Burlington Township), ROCK AND WALWORTH COUNTIES

| | Rates | Fringes |
|-------------------------|----------|--------------|
| Electricians: | \$ 40.70 | 25.95%+11.26 |
| ELEC0953-001 06/02/2019 | | |

| | Rates | Fringes |
|--------------------------------|----------|---------|
| Line Construction: (1) Lineman | \$ 47.53 | 21.43 |
| Operator | \$ 42.78 | 19.80 |
| (3) Equipment Operator | \$ 38.02 | 18.40 |
| (4) Heavy Groundman Driver | \$ 33.27 | 16.88 |
| (5) Light Groundman Driver | | 16.11 |
| (6) Groundsman | \$ 26.14 | 14.60 |

ENGI0139-005 06/01/2023

| | Rates | Fringes |
|--------------------------|----------|---------|
| Power Equipment Operator | | |
| Group 1 | \$ 43.77 | 27.40 |
| Group 2 | \$ 43.27 | 27.40 |
| Group 3 | \$ 42.77 | 27.40 |
| Group 4 | \$ 42.51 | 27.40 |

Group 5......\$ 42.22 27.40 Group 6......\$ 36.32 27.40

HAZARDOUS WASTE PREMIUMS:

EPA Level ""A"" protection - \$3.00 per hour EPA Level ""B"" protection - \$2.00 per hour EPA Level ""C"" protection - \$1.00 per hour

POWER EQUIPMENT OPERATORS CLASSIFICATIONS

GROUP 1: Cranes, tower cranes, and derricks with or without attachments with a lifting capacity of over 100 tons; or cranes, tower cranes, and derricks with boom, leads and/or jib lengths measuring 176 feet or longer.

GROUP 2: Cranes, tower cranes and derricks with or without attachments with a lifting capacity of 100 tons or less; or cranes, tower cranes, and derricks with boom, leads, and/or jibs lengths measuring 175 feet or under and Backhoes (excavators) weighing 130,000 lbs and over; caisson rigs; pile driver; dredge operator; dredge engineer; Boat Pilot.

GROUP 3: Mechanic or welder - Heavy duty equipment; cranes with a lifting capacity of 25 tons or under; concrete breaker (manual or remote); vibratory/sonic concrete breaker; concrete laser screed; concrete slipform paver; concrete batch plant operator; concrete pvt. spreader heavy duty (rubber tired); concrete spreader & distributor; automatic subgrader (concrete); concrete grinder & planing machine; concrete slipform curb & gutter machine; slipform concrete placer; tube finisher; hydro blaster (10,000 psi & over); bridge paver; concrete conveyor system; concrete pump; Rotec type Conveyor; stabilizing mixer (self-propelled); shoulder widener; asphalt plant engineer; bituminious paver; bump cutter & grooving machine; milling machine; screed (bituminous paver); asphalt heater, planer & scarifier; Backhoes (excavators) weighing under 130,000 lbs; grader or motor patrol; tractor (scraper, dozer, pusher, loader); scraper - rubber tired (single or twin engine); endloader; hydraulic backhoe (tractor type); trenching machine; skid rigs; tractor, side boom (heavy); drilling or boring machine (mechanical heavy); roller over 5 tons; percussion or rotary drilling machine; air track; blaster; loading machine (conveyor); tugger; boatmen; winches & A-frames; post driver; material hoist.

GROUP 4: Greaser, roller steel (5 tons or less); roller (pneumatic tired) - self propelled; tractor (mounted or towed compactors & light equipment); shouldering machine; self- propelled chip spreader; concrete spreader; finishing machine; mechanical float; curing machine; power subgrader; joint sawer (multiple blade) belting machine; burlap machine; texturing machine; tractor endloader (rubber tired) - light; jeep digger; forklift; mulcher; launch operator; fireman, environmental burner

GROUP 5: Air compressor; power pack; vibrator hammer and extractor; heavy equipment, leadman; tank car heaters; stump chipper; curb machine operator; Concrete proportioning plants; generators; mudjack operator; rock breaker; crusher or screening plant; screed (milling machine); automatic belt conveyor and surge bin; pug mill operator; Oiler, pump (over 3 inches); Drilling Machine Tender, day light machine

GROUP 6: Off-road material hauler with or without ejector.

IRON0008-002 06/01/2023

BROWN, CALUMET, DOOR, FOND DU LAC, KEWAUNEE, MANITOWOC, MARINETTE, OCONTO, OUTAGAMI, SHAWANO, SHEBOYGAN, AND WINNEBAGO COUNTIES:

Rates Fringes

IRONWORKER.....\$ 43.40 30.67

Paid Holidays: New Year's Day, Memorial Day, July 4th, Labor Day, Thanksgiving Day & Christmas Day.

IRON0008-003 06/01/2023

KENOSHA, MILWAUKEE, OZAUKEE, RACINE, WALWORTH (N.E. 2/3), WASHINGTON, AND WAUKESHA COUNTIES

Rates Fringes

IRONWORKER.....\$ 41.73 30.67

Paid Holidays: New Year's Day, Memorial Day, July 4th, Labor Day, Thanksgiving Day & Christmas Day.

IRON0383-001 06/01/2023

ADAMS, COLUMBIA, CRAWFORD, DANE, DODGE, FLORENCE, FOREST, GRANT, GREENE, (Excluding S.E. tip), GREEN LAKE, IOWA, JEFFERSON, JUNEAU, LA CROSSE, LAFAYETTE, LANGLADE, MARATHON, MARQUETTE, MENOMINEE, MONROE, PORTAGE, RICHLAND, ROCK (Northern area, vicinity of Edgerton and Milton), SAUK, VERNON, WAUPACA, WAUSHARA, AND WOOD COUNTIES

Rates Fringes

IRONWORKER.....\$ 41.00 30.13

IRON0498-005 06/01/2023

GREEN (S.E. 1/3), ROCK (South of Edgerton and Milton), and WALWORTH (S.W. 1/3) COUNTIES:

Rates Fringes

IRONWORKER.....\$ 45.18 47.08

IRON0512-008 04/30/2023

BARRON, BUFFALO, CHIPPEWA, CLARK, DUNN, EAU CLAIRE, JACKSON, PEPIN, PIERCE, POLK, RUSK, ST CROIX, TAYLOR, AND TREMPEALEAU COUNTIES

Rates Fringes

IRONWORKER.....\$ 43.00 34.11

IRON0512-021 04/30/2023

ASHLAND, BAYFIELD, BURNETT, DOUGLAS, IRON, LINCOLN, ONEIDA, PRICE, SAWYER, VILAS AND WASHBURN COUNTIES

| | Rates | Fringes | |
|------------|----------|---------|---|
| IRONWORKER | \$ 39.14 | 34.00 | |
| | | | - |

LAB00113-002 06/01/2023

MILWAUKEE AND WAUKESHA COUNTIES

| | Ra | tes F | ringes |
|---------|-------|-------|--------|
| LABORER | | | |
| Group | 1\$ 3 | 3.56 | 23.86 |
| Group | 2\$ 3 | 3.71 | 23.86 |
| Group | 3\$ 3 | 3.91 | 23.86 |
| Group | 4\$ 3 | 4.06 | 23.86 |
| Group | 5\$ 3 | 4.21 | 23.86 |
| Group | 6\$ 3 | 0.05 | 23.86 |

LABORERS CLASSIFICATIONS

GROUP 1: General Laborer; Tree Trimmer; Conduit Layer; Demolition and Wrecking Laborer; Guard Rail, Fence, and Bridge Builder; Landscaper; Multiplate Culvert Assembler; Stone Handler; Bituminous Worker (Shoveler, Loader, and Utility Man); Batch Truck Dumper or Cement Handler; Bituminous Worker (Dumper, Ironer, Smoother, and Tamper); Concrete Handler

GROUP 2: Air Tool Operator; Joint Sawer and Filler (Pavement); Vibrator or Tamper Operator (Mechanical Hand Operated); Chain Saw Operator; Demolition Burning Torch Laborer

GROUP 3: Bituminous Worker (Raker and Luteman); Formsetter (Curb, Sidewalk, and Pavement); Strike Off Man

GROUP 4: Line and Grade Specialist

GROUP 5: Blaster and Powderman

GROUP 6: Flagperson; traffic control person

LAB00113-003 06/01/2023

OZAUKEE AND WASHINGTON COUNTIES

| | | Rates | Fringes |
|---------|---|----------|---------|
| LABORER | | | |
| Group | 1 | \$ 32.81 | 23.86 |
| Group | 2 | \$ 32.91 | 23.86 |
| Group | 3 | \$ 32.96 | 23.86 |
| Group | 4 | \$ 33.16 | 23.86 |
| Group | 5 | \$ 33.01 | 23.86 |
| Group | 6 | \$ 29.90 | 23.86 |

LABORERS CLASSIFICATIONS

GROUP 1: General Laborer; Tree Trimmer; Conduit Layer; Demolition and Wrecking Laborer; Guard Rail, Fence, and Bridge Builder; Landscaper; Multiplate Culvert Assembler; Stone Handler; Bituminous Worker (Shoveler, Loader, and Utility Man); Batch Truck Dumper or Cement Handler; Bituminous Worker (Dumper, Ironer, Smoother, and Tamper); Concrete Handler

GROUP 2: Air Tool Operator; Joint Sawer and Filler (Pavement); Vibrator or Tamper Operator (Mechanical Hand Operated);

GROUP 3: Bituminous Worker (Raker and Luteman); Formsetter (Curb, Sidewalk, and Pavement); Strike Off Man

GROUP 4: Line and Grade Specialist

GROUP 5: Blaster; powderman

GROUP 6: Flagperson and Traffic Control Person

LABO0113-011 06/01/2023

KENOSHA AND RACINE COUNTIES

| | Rates | Fringes |
|---------|----------|---------|
| LABORER | | |
| Group 1 | \$ 32.62 | 23.86 |
| Group 2 | \$ 32.77 | 23.86 |
| Group 3 | \$ 32.97 | 23.86 |
| Group 4 | \$ 32.94 | 23.86 |
| Group 5 | \$ 33.27 | 23.86 |
| Group 6 | \$ 29.76 | 23.86 |

LABORERS CLASSIFICATIONS:

GROUP 1: General laborer; Tree Trimmer; Conduit Layer; Demolition and Wrecking Laborer; Guard Rail, Fence, and Bridge Builder; Landscaper; Multiplate Culvert Assembler; Stone Handler; Bituminous Worker (Shoveler, Loader, and Utility Man); Batch Truck Dumper or Cement Handler; Bituminous worker (Dumper, Ironer, Smoother, and Tamper); Concrete Handler

GROUP 2: Air Tool Operator; Joint Sawer and Filler (Pavement); Vibrator or Tamper Operator (Mechanical Hand Operated); Chain Saw Operator; Demolition Burning Torch Laborer

GROUP 3: Bituminous Worker (Raker and Luteman); Formsetter (Curb, Sidewalk, and Pavement); Strike Off Man

GROUP 4: Line and Grade Specialist

GROUP 5: Blaster and Powderman

GROUP 6: Flagman; traffic control person

LABO0140-002 06/01/2023

ADAMS, ASHLAND, BARRON, BAYFIELD, BROWN, BUFFALO, BURNETT, CALUMET, CHIPPEWA, CLARK, COLUMBIA, CRAWFORD, DODGE, DOOR, DOUGLAS, DUNN, EAU CLAIRE, FLORENCE, FOND DU LAC, FOREST, GRANT, GREEN, GREEN LAKE, IRON, JACKSON, JUNEAU, IOWA, JEFFERSON, KEWAUNEE, LA CROSSE, LAFAYETTE, LANGLADE, LINCOLN, MANITOWOC, MARATHON, MARINETTE, MARQUETTE, MENOMINEE, MONROE, OCONTO, ONEIDA, OUTAGAMIE, PEPIN, PIERCE, POLK, PORTAGE, PRICE, RICHLAND, ROCK, RUSK, SAUK, SAWYER, SHAWANO, SHEBOYGAN, ST. CROIX, TAYLOR, TREMPEALEAU, VERNON, VILLAS, WALWORTH, WASHBURN, WAUPACA, WAUSHARA, WINNEBAGO, AND WOOD COUNTIES

| | | Rates | Fringes |
|---------|---|----------|---------|
| LABORER | | | |
| Group | 1 | \$ 37.57 | 19.25 |
| Group | 2 | \$ 37.67 | 19.25 |
| Group | 3 | \$ 37.72 | 19.25 |
| Group | 4 | \$ 37.92 | 19.25 |
| Group | 5 | \$ 37.77 | 19.25 |
| Group | 6 | \$ 34.20 | 19.25 |

LABORER CLASSIFICATIONS

GROUP 1: General Laborer; Tree Trimmer; Conduit Layer; Demolition and Wrecking Laborer; Guard Rail, Fence, and Bridge Builder; Landscaper; Multiplate Culvert Assembler; Stone Handler; Bitminous Worker (Shoveler, Loader, and Utility Man); Batch Truck Dumper or Cement Handler; Bituminous Worker (Dumper, Ironer, Smoother and Tamper); Concrete Handler

GROUP 2: Air Tool Operator; Joint Sawer and Filler (Pavement); Vibrator or Tamper Operator (Mechanical Hand Operated); Chain Saw Operator, Demolition Burning Torch Laborer

GROUP 3: Bituminous Worker (Raker and Luteman); Formsetter (Curb, Sidewalk and Pavement); Strike Off Man

GROUP 4: Line and Grade Secialist

GROUP 5: Blaster; powderman

GROUP 6: Flagperson; Traffic Control

LAB00464-003 06/01/2023

DANE COUNTY

| | Rates | Fringes |
|---------|----------|---------|
| LABORER | | |
| Group 1 | \$ 37.85 | 19.25 |
| Group 2 | \$ 37.95 | 19.25 |
| Group 3 | \$ 38.00 | 19.25 |
| Group 4 | \$ 38.20 | 19.25 |
| Group 5 | \$ 38.05 | 19.25 |
| Group 6 | \$ 34.20 | 19.25 |

LABORERS CLASSIFICATIONS:

GROUP 1: General Laborer; Tree Trimmer; Conduit Layer; Demolition and Wrecking Laborer; Guard Rail, Fence, and

Bridge Builder; Landscaper; Multiplate Culvert Assembler; Stone Handler; Bituminous Worker (Shoveler, Loader, and Utility Man); Batch Truck Dumper or Cement Handler; Bituminious Worker (Dumper, Ironer, Smoother, and Tamper); Concrete Handler

GROUP 2: Air Tool Operator; Joint Sawer and Filler (Pavement); Vibrator or Tamper Operator (Mechanical Hand Operated); Chain Saw Operator; Demolition Burning Torch Laborer

GROUP 3: Bituminous Worker (Raker and Luteman); Formsetter (Curb, Sidewalk, and Pavement); Strike Off Man

GROUP 4: Line and Grade Specialist

GROUP 5: Blaster; Powderman

GROUP 6: Flagperson and Traffic Control Person

PAIN0106-008 05/01/2023

ASHLAND, BAYFIELD, BURNETT, AND DOUGLAS COUNTIES

| | i | Rates | Fringes |
|-----------|--------------------|-------|---------|
| Painters: | | | |
| New: | | | |
| Brush, | Roller\$ | 34.59 | 24.84 |
| Spray, | Sandblast, Steel\$ | 35.19 | 24.84 |
| Repaint | • | | |
| Brush, | Roller\$ | 33.09 | 24.84 |
| Spray, | Sandblast, Steel\$ | 33.69 | 24.84 |
| | | | |

PAIN0108-002 06/01/2023

RACINE COUNTY

| | Rates | Fringes | |
|-------------------------------------------|-------|----------------|--|
| Painters: Brush, Roller Spray & Sandblast | • | 21.95 21.95 | |
| | | | |

PAIN0259-002 05/01/2008

BARRON, CHIPPEWA, DUNN, EAU CLAIRE, PEPIN, PIERCE, POLK, RUSK, SAWYER, ST. CROIX, AND WASHBURN COUNTIES

| | Rates | Fringes |
|-------------------------|----------|---------|
| PAINTER | \$ 24.11 | 12.15 |
| PATN0259-004 05/01/2015 | | |

BUFFALO, CRAWFORD, JACKSON, LA CROSSE, MONROE, TREMPEALEAU, AND **VERNON COUNTIES**

| | Rates | Fringes |
|---------|----------|---------|
| PAINTER | \$ 22.03 | 12.45 |
| | | |

PAIN0781-002 06/01/2023

JEFFERSON, MILWAUKEE, OZAUKEE, WASHINGTON, AND WAUKESHA COUNTIES

| JEFFERSON, MILWAUKEE, OZAUKEE, WA | ASHINGTON, AND W | IAUKESHA COUNTIES | |
|-----------------------------------------------------------------------------------------------------------------------------------------------------------------------------------------------------------------------------------------------------------------------------------------------------|----------------------|-------------------------|--|
| | Rates | Fringes | |
| Painters: BridgeBrushSpray & Sandblast | \$ 39.09 \$ 39.84 | 24.86 24.86 24.86 | |
| PAIN0802-002 06/01/2023 | | | |
| COLUMBIA, DANE, DODGE, GRANT, GRE ROCK, AND SAUK COUNTIES | EN, IOWA, LAFAY | ETTE, RICHLAND, | |
| | Rates | Fringes | |
| PAINTER Brush | \$ 35.00 | 20.62 | |
| PREMIUM PAY: Structural Steel, Spray, Bridge hour. | | · | |
| PAIN0802-003 06/01/2023 | | | |
| ADAMS, BROWN, CALUMET, CLARK, DOOR, FOND DU LAC, FOREST, GREEN LAKE, IRON, JUNEAU, KEWAUNEE, LANGLADE, LINCOLN, MANITOWOC, MARATHON, MARINETTE, MARQUETTE, MENOMINEE, OCONTO, ONEIDA, OUTAGAMIE, PORTAGE, PRICE, SHAWANO, SHEBOYGAN, TAYLOR, VILAS, WAUSHARA, WAUPACA, WINNEBAGO, AND WOOD COUNTIES | | | |
| | Rates | Fringes | |
| PAINTER | • | 20.62 | |
| PAIN0934-001 06/01/2022 | | | |
| KENOSHA AND WALWORTH COUNTIES | | | |
| | Rates | Fringes | |
| Painters: BrushSprayStructural Steel | \$ 37.70 \$ 36.85 | 24.69 24.69 24.69 | |
| PAIN1011-002 06/06/2021 | | | |
| FLORENCE COUNTY | | | |
| | Rates | Fringes | |
| Painters: | • | 14.38 | |
| PLAS0599-002 06/01/2023 | | | |
| | Rates | Fringes | |
| CEMENT MASON/CONCRETE FINISHER Area A | \$ 45.17 | 27.27 | |

| Area | B\$ | 39.97 | 25.02 |
|------|-----|-------|-------|
| Area | C\$ | 40.40 | 25.25 |
| Area | D\$ | 41.16 | 24.49 |
| Area | E\$ | 40.50 | 25.14 |
| Area | F\$ | 36.98 | 28.67 |

AREA DESCRIPTIONS

AREA A: ASHLAND, BURNETT, BAYFIELD, DOUGLAS, IRON, PRICE, SAWYER, AND WASHBURN COUNTIES

AREA B: ADAMS, BARRON, BROWN, CALUMET, CHIPPEWA, CLARK, COLUMBIA, DODGE, DOOR, DUNN, FLORENCE, FOND DU LAC, FOREST, GREEN LAKE, JEFFERSON, KEWAUNEE, LANGLADE, LINCOLN, MANITOWOC, MARATHON, MARINETTE, MARQUETTE, MENOMINEE, OCONTO, ONEIDA, OUTAGAMIE, POLK, PORTAGE, RUSK, ST. CROIX, SAUK, SHAWANO, SHEBOYGAN, TAYLOR, VILAS, WALWORTH, WAUPACA, WAUSHARA, WINNEBAGO, AND WOOD COUNTIES

AREA C: BUFFALO, CRAWFORD, EAU CLAIRE, JACKSON, JUNEAU, LA CROSSE, MONROE, PEPIN, PIERCE, RICHLAND, TREMPEALEAU, AND VERNON COUNTIES

AREA D: MILWAUKEE, OZAUKEE, WASHINGTON, AND WAUKESHA COUNTIES

AREA E: DANE, GRANT, GREEN, IOWA, LAFAYETTE, AND ROCK COUNTIES

AREA F: KENOSHA AND RACINE COUNTIES

TEAM0039-001 06/01/2023

| | Rates | Fringes |
|---------------------------------------|----------|---------|
| TRUCK DRIVER 1 & 2 Axles | \$ 35.57 | 26.09 |
| 3 or more Axles; Euclids, | | |
| Dumptor & Articulated, Truck Mechanic | \$ 35.72 | 26.09 |
| | | |

WELDERS - Receive rate prescribed for craft performing

operation to which welding is incidental.

Note: Executive Order (EO) 13706, Establishing Paid Sick Leave for Federal Contractors applies to all contracts subject to the Davis-Bacon Act for which the contract is awarded (and any solicitation was issued) on or after January 1, 2017. If this contract is covered by the EO, the contractor must provide employees with 1 hour of paid sick leave for every 30 hours they work, up to 56 hours of paid sick leave each year. Employees must be permitted to use paid sick leave for their own illness, injury or other health-related needs, including preventive care; to assist a family member (or person who is like family to the employee) who is ill, injured, or has other health-related needs, including preventive care; or for reasons resulting from, or to assist a family member (or person who is like family to the employee) who is a victim of, domestic violence, sexual assault, or stalking. Additional information on contractor requirements and worker protections under the EO is available at

https://www.dol.gov/agencies/whd/government-contracts.

Unlisted classifications needed for work not included within the scope of the classifications listed may be added after award only as provided in the labor standards contract clauses (29CFR 5.5 (a) (1) (ii)).

The body of each wage determination lists the classification and wage rates that have been found to be prevailing for the cited type(s) of construction in the area covered by the wage determination. The classifications are listed in alphabetical order of ""identifiers" that indicate whether the particular rate is a union rate (current union negotiated rate for local), a survey rate (weighted average rate) or a union average rate (weighted union average rate).

Union Rate Identifiers

A four letter classification abbreviation identifier enclosed in dotted lines beginning with characters other than ""SU"" or ""UAVG"" denotes that the union classification and rate were prevailing for that classification in the survey. Example: PLUM0198-005 07/01/2014. PLUM is an abbreviation identifier of the union which prevailed in the survey for this classification, which in this example would be Plumbers. 0198 indicates the local union number or district council number where applicable, i.e., Plumbers Local 0198. The next number, 005 in the example, is an internal number used in processing the wage determination. 07/01/2014 is the effective date of the most current negotiated rate, which in this example is July 1, 2014.

Union prevailing wage rates are updated to reflect all rate changes in the collective bargaining agreement (CBA) governing this classification and rate.

Survey Rate Identifiers

Classifications listed under the ""SU"" identifier indicate that no one rate prevailed for this classification in the survey and the published rate is derived by computing a weighted average rate based on all the rates reported in the survey for that classification. As this weighted average rate includes all rates reported in the survey, it may include both union and non-union rates. Example: SULA2012-007 5/13/2014. SU indicates the rates are survey rates based on a weighted average calculation of rates and are not majority rates. LA indicates the State of Louisiana. 2012 is the year of survey on which these classifications and rates are based. The next number, 007 in the example, is an internal number used in producing the wage determination. 5/13/2014 indicates the survey completion date for the classifications and rates under that identifier.

Survey wage rates are not updated and remain in effect until a new survey is conducted.

Union Average Rate Identifiers

Classification(s) listed under the UAVG identifier indicate that no single majority rate prevailed for those classifications; however, 100% of the data reported for the classifications was union data. EXAMPLE: UAVG-OH-0010

08/29/2014. UAVG indicates that the rate is a weighted union average rate. OH indicates the state. The next number, 0010 in the example, is an internal number used in producing the wage determination. 08/29/2014 indicates the survey completion date for the classifications and rates under that identifier.

A UAVG rate will be updated once a year, usually in January of each year, to reflect a weighted average of the current negotiated/CBA rate of the union locals from which the rate is based.

WAGE DETERMINATION APPEALS PROCESS

- 1.) Has there been an initial decision in the matter? This can be:
- * an existing published wage determination
- * a survey underlying a wage determination
- * a Wage and Hour Division letter setting forth a position on a wage determination matter
- * a conformance (additional classification and rate) ruling

On survey related matters, initial contact, including requests for summaries of surveys, should be with the Wage and Hour National Office because National Office has responsibility for the Davis-Bacon survey program. If the response from this initial contact is not satisfactory, then the process described in 2.) and 3.) should be followed.

With regard to any other matter not yet ripe for the formal process described here, initial contact should be with the Branch of Construction Wage Determinations. Write to:

Branch of Construction Wage Determinations Wage and Hour Division U.S. Department of Labor 200 Constitution Avenue, N.W. Washington, DC 20210

2.) If the answer to the question in 1.) is yes, then an interested party (those affected by the action) can request review and reconsideration from the Wage and Hour Administrator (See 29 CFR Part 1.8 and 29 CFR Part 7). Write to:

Wage and Hour Administrator U.S. Department of Labor 200 Constitution Avenue, N.W. Washington, DC 20210

The request should be accompanied by a full statement of the interested party's position and by any information (wage payment data, project description, area practice material, etc.) that the requestor considers relevant to the issue.

3.) If the decision of the Administrator is not favorable, an interested party may appeal directly to the Administrative Review Board (formerly the Wage Appeals Board). Write to:

Administrative Review Board U.S. Department of Labor 200 Constitution Avenue, N.W.

Washington, DC 20210

4.) All decisions by the Administrative Review Board are final.

END OF GENERAL DECISION

"General Decision Number: WI20230015 12/22/2023

Superseded General Decision Number: WI20220015

State: Wisconsin

Construction Type: Heavy

Counties: Wisconsin Statewide.

HEAVY CONSTRUCTION PROJECTS (Excluding Tunnel, Sewer, and Water

Lines).

Note: Contracts subject to the Davis-Bacon Act are generally required to pay at least the applicable minimum wage rate required under Executive Order 14026 or Executive Order 13658. Please note that these Executive Orders apply to covered contracts entered into by the federal government that are subject to the Davis-Bacon Act itself, but do not apply to contracts subject only to the Davis-Bacon Related Acts, including those set forth at 29 CFR 5.1(a)(2)-(60).

If the contract is entered into on or after January 30, 2022, or the contract is renewed or extended (e.g., an option is exercised) on or after January 30, 2022:

- l. Executive Order 14026 generally applies to the contract.
- 1. The contractor must pay all covered workers at least \$16.20 per hour (or the applicable wage rate listed on this wage determination, if it is higher) for all hours spent performing on the contract in 2023.

If the contract was awarded on |. Executive Order 13658 or between January 1, 2015 and January 29, 2022, and the contract is not renewed or extended on or after January 30, 2022:

- generally applies to the contract.
- |. The contractor must pay all covered workers at least \$12.15 per hour (or the applicable wage rate listed on this wage determination, if it is higher) for all hours spent performing on that contract in 2023.

The applicable Executive Order minimum wage rate will be adjusted annually. If this contract is covered by one of the Executive Orders and a classification considered necessary for performance of work on the contract does not appear on this wage determination, the contractor must still submit a conformance request.

Additional information on contractor requirements and worker protections under the Executive Orders is available at http://www.dol.gov/whd/govcontracts.

Modification Number

Publication Date

1

01/06/2023 01/13/2023

https://sam.gov/wage-determination/WI20230015/20

| 2 | 01/20/2023 |
|----|------------|
| 3 | 03/31/2023 |
| 4 | 04/07/2023 |
| 5 | 05/26/2023 |
| 6 | 06/02/2023 |
| 7 | 06/09/2023 |
| 8 | 06/16/2023 |
| 9 | 06/23/2023 |
| 10 | 06/30/2023 |
| 11 | 07/07/2023 |
| 12 | 07/14/2023 |
| 13 | 07/28/2023 |
| 14 | 08/04/2023 |
| 15 | 08/18/2023 |
| 16 | 09/01/2023 |
| 17 | 09/08/2023 |
| 18 | 10/13/2023 |
| 19 | 12/15/2023 |
| 20 | 12/22/2023 |

BOIL0107-001 01/01/2021

| | Rates | Fringes | |
|----------------------------|----------|---------|--|
| BOILERMAKER | | | |
| Boilermaker | \$ 39.52 | 31.50 | |
| Small Boiler Repair (under | | | |
| 25,000 lbs/hr) | \$ 26.91 | 16.00 | |
| DDUTO004 000 05/04/0000 | | | |
| BRWI0001-002 06/01/2023 | | | |

CRAWFORD, JACKSON, JUNEAU, LA CROSSE, MONROE, TREMPEALEAU, AND VERNON COUNTIES

| | Rates | Fringes |
|------------|----------|---------|
| BRICKLAYER | \$ 40.18 | 25.88 |
| | | |

BRWI0002-002 06/01/2023

ASHLAND, BAYFIELD, DOUGLAS, AND IRON COUNTIES

| | Rates | Fringes |
|------------|-----------|---------|
| BRICKLAYER | .\$ 47.10 | 25.16 |
| | | |

BRWI0002-005 06/01/2023

ADAMS, ASHLAND, BARRON, BROWN, BURNETT, CALUMET, CHIPPEWA, CLARK, COLUMBIA, DODGE, DOOR, DUNN, FLORENCE, FOND DU LAC, FOREST, GREEN LAKE, IRON, JEFFERSON, KEWAUNEE, LANGLADE, LINCOLN, MANITOWOC, MARATHON, MARINETTE, MARQUETTE, MENOMINEE, OCONTO, ONEIDA, OUTAGAMIE, POLK, PORTAGE, RUSK, ST CROIX, SAUK, SHAWANO, SHEBOYGAN, TAYLOR, VILAS, WALWORTH, WAUPACA, WAUSHARA, WINNEBAGO, AND WOOD COUNTIES

| | Rates | Fringes | |
|---------------------------------|----------|---------|--|
| CEMENT MASON/CONCRETE FINISHER. | \$ 39.97 | 25.02 | |
| BRWI0003-002 06/01/2023 | | | |

BROWN, DOOR, FLORENCE, KEWAUNEE, MARINETTE, AND OCONTO COUNTIES

| | Rates | Fringes |
|-----------------------------------------------------------------------------------------------------------------------------------------------------------------------------------------------------------------------------------------|-------------------------------------------------------------|--------------------------------------------------------------------------|
| BRICKLAYER | | 26.06 |
| BRWI0004-002 06/01/2023 | | |
| KENOSHA, RACINE, AND WALWORTH CO | OUNTIES | |
| | Rates | Fringes |
| BRICKLAYER | | 26.96 |
| BRWI0006-002 06/01/2023 | | |
| ADAMS, CLARK, FOREST, LANGLADE, ONEIDA, PORTAGE, PRICE, TAYLOR, | | |
| | Rates | Fringes |
| BRICKLAYER | \$ 40.08 | 25.98 |
| BRWI0007-002 06/01/2023 | | |
| GREEN, LAFAYETTE, AND ROCK COUN | TIES | |
| | Rates | Fringes |
| BRICKLAYER | | 26.80 |
| BRWI0008-002 06/05/2023 | | |
| , , | | |
| MILWAUKEE, OZAUKEE, WASHINGTON, | AND WAUKESHA | A COUNTIES |
| | AND WAUKESHA | A COUNTIES Fringes |
| | Rates | |
| MILWAUKEE, OZAUKEE, WASHINGTON, | Rates | Fringes |
| MILWAUKEE, OZAUKEE, WASHINGTON, BRICKLAYER | Rates \$ 44.96 | Fringes 25.67 |
| MILWAUKEE, OZAUKEE, WASHINGTON, BRICKLAYER BRWI0009-001 06/01/2023 GREEN LAKE, MARQUETTE, OUTAGAMI | Rates \$ 44.96 | Fringes 25.67 |
| MILWAUKEE, OZAUKEE, WASHINGTON, BRICKLAYER BRWI0009-001 06/01/2023 GREEN LAKE, MARQUETTE, OUTAGAMI AND WINNEBAGO COUNTIES BRICKLAYER | Rates\$ 44.96\$ SHAWANO, WARATES\$ 40.00 | Fringes 25.67 |
| MILWAUKEE, OZAUKEE, WASHINGTON, BRICKLAYER BRWI0009-001 06/01/2023 GREEN LAKE, MARQUETTE, OUTAGAMI AND WINNEBAGO COUNTIES | Rates\$ 44.96\$ SHAWANO, WARATES\$ 40.00 | Fringes 25.67 NAUPACA, WASHARA, Fringes |
| MILWAUKEE, OZAUKEE, WASHINGTON, BRICKLAYER BRWI0009-001 06/01/2023 GREEN LAKE, MARQUETTE, OUTAGAMI AND WINNEBAGO COUNTIES BRICKLAYER | Rates\$ 44.96 E, SHAWANO, W Rates\$ 40.00 | Fringes 25.67 NAUPACA, WASHARA, Fringes 26.06 |
| MILWAUKEE, OZAUKEE, WASHINGTON, BRICKLAYER BRWI0009-001 06/01/2023 GREEN LAKE, MARQUETTE, OUTAGAMI AND WINNEBAGO COUNTIES BRICKLAYER BRWI0011-002 06/01/2023 | Rates\$ 44.96 E, SHAWANO, W Rates\$ 40.00 | Fringes 25.67 NAUPACA, WASHARA, Fringes 26.06 SAN COUNTIES |
| MILWAUKEE, OZAUKEE, WASHINGTON, BRICKLAYER BRWI0009-001 06/01/2023 GREEN LAKE, MARQUETTE, OUTAGAMI AND WINNEBAGO COUNTIES BRICKLAYER BRWI0011-002 06/01/2023 | Rates \$ 44.96 E, SHAWANO, W Rates \$ 40.00 AND SHEBOYO | Fringes 25.67 NAUPACA, WASHARA, Fringes 26.06 GAN COUNTIES |
| MILWAUKEE, OZAUKEE, WASHINGTON, BRICKLAYER BRWI0009-001 06/01/2023 GREEN LAKE, MARQUETTE, OUTAGAMI AND WINNEBAGO COUNTIES BRICKLAYER BRWI0011-002 06/01/2023 CALUMET, FOND DU LAC, MANITOWOC | Rates \$ 44.96 E, SHAWANO, W Rates \$ 40.00 AND SHEBOYO | Fringes 25.67 NAUPACA, WASHARA, Fringes 26.06 SAN COUNTIES Fringes |
| MILWAUKEE, OZAUKEE, WASHINGTON, BRICKLAYER BRWI0009-001 06/01/2023 GREEN LAKE, MARQUETTE, OUTAGAMI AND WINNEBAGO COUNTIES BRICKLAYER BRWI0011-002 06/01/2023 CALUMET, FOND DU LAC, MANITOWOC BRICKLAYER | Rates\$ 44.96 E, SHAWANO, W Rates\$ 40.00 Rates\$ 40.00 | Fringes 25.67 NAUPACA, WASHARA, Fringes 26.06 SAN COUNTIES Fringes |
| MILWAUKEE, OZAUKEE, WASHINGTON, BRICKLAYER BRWI0009-001 06/01/2023 GREEN LAKE, MARQUETTE, OUTAGAMI AND WINNEBAGO COUNTIES BRICKLAYER BRWI0011-002 06/01/2023 CALUMET, FOND DU LAC, MANITOWOC BRICKLAYER BRWI0013-002 06/01/2023 | Rates\$ 44.96 E, SHAWANO, W Rates\$ 40.00 Rates\$ 40.00 | Fringes 25.67 NAUPACA, WASHARA, Fringes 26.06 SAN COUNTIES Fringes |

BRWI0019-002 06/01/2023

BARRON, BUFFALO, BURNETT, CHIPPEWA, DUNN, EAU CLAIRE, PEPIN, PIERCE, POLK, RUSK, ST. CROIX, SAWYER AND WASHBURN COUNTIES

Rates **Fringes** BRICKLAYER.....\$ 39.32 26.74 -----BRWI0021-002 06/01/2023 DODGE AND JEFFERSON COUNTIES Rates Fringes BRICKLAYER.....\$ 40.49 BRWI0034-002 06/01/2023 COLUMBIA AND SAUK COUNTIES Rates Fringes BRICKLAYER.....\$ 41.56 26.19 CARP0068-011 05/02/2022 BURNETT (W. of Hwy 48), PIERCE (W. of Hwy 29), POLK (W. of Hwys 35, 48 & 65), AND ST. CROIX (W. of Hwy 65) COUNTIES

KENOSHA, MILWAUKEE, OZAUKEE, RACINE, WAUKESHA, AND WASHINGTON COUNTIES

Ashland, Bayfield, Forest, Iron, Langlade, Lincoln, Marathon, Oneida, Shawano, Taylor and Vilas

Rates Fringes

CARPENTER......\$ 38.86 27.06
Piledriver......\$ 39.43 27.02

CARP0314-001 06/05/2023

Columbia, Dane, Dodge, Grant, Green, Iowa, Jefferson, Lafayette, Richland, Rock, Sauk and Walworth

Rates Fringes

CARPENTER.....\$ 38.86 27.06 Piledriver.....\$ 39.43

CARP0361-004 05/01/2018

BAYFIELD (West of Hwy 63) AND DOUGLAS COUNTIES

Rates Fringes CARPENTER.....\$ 36.15 20.43 -----

CARP0731-002 06/05/2023

Calumet (Eastern portion of the County), Fond Du Lac, Manitowoc and Sheboygan

Rates Fringes CARPENTER.....\$ 38.86 27.06 Piledriver.....\$ 39.43

CARP0804-001 06/05/2023

Adams, Juneau, Portage and Wood

Fringes Rates 27.06 CARPENTER.....\$ 38.86 Piledriver.....\$ 39.43 27.02

CARP0955-002 06/05/2023

Calumet (western portion of County), Fond Du Lac, Green Lake, Marquette, Outagamie and Winnebago

Fringes CARPENTER.....\$ 38.86 27.06 PILEDRIVER.....\$ 39.43 27.02

Rates

CARP1056-002 06/01/2023

Rates Fringes MILLWRIGHT.....\$ 40.00 27.77

CARP1074-002 06/05/2023

Barron, Burnett, Chippewa, Clark, Dunn, Eau Claire, Pepin, Pierce, Polk, Rusk, Sawyer, St. Croix and Washburn

Rates Fringes CARPENTER.....\$ 38.86 27.06 PILEDRIVER.....\$ 39.43 27.02

CARP1143-002 06/05/2023

BUFFALO, CRAWFORD, JACKSON, LA CROSSE, MONROE, TREMPEALEAU AND **VERNON COUNTIES**

CARP1146-002 06/05/2023

Brown, Door, Florence, Kewaunee, Marinette, Menominee and Shawano

| | Rates | Fringes | |
|-------------------------|----------|---------|--|
| CARPENTER | \$ 38.86 | 27.06 | |
| PILEDRIVER | \$ 39.43 | 27.02 | |
| CARRA337 000 06/05/3033 | | | |

CARP2337-009 06/05/2023

KENOSHA, MILWAUKEE, OZAUKEE, RACINE, WASHINGTON, AND WAUKESHA

Rates Fringes
PILEDRIVERMAN.....\$ 39.22 34.01

CARP2337-010 06/01/2023

KENOSHA, MILWAUKEE, OZAUKEE, RACINE, WASHINGTON, AND WAUKESHA

ELEC0014-002 12/25/2022

ASHLAND, BARRON, BAYFIELD, BUFFALO, BURNETT, CHIPPEWA, CLARK (except Maryville, Colby, Unity, Sherman, Fremont, Lynn & Sherwood), CRAWFORD, DUNN, EAU CLAIRE, GRANT, IRON, JACKSON, LA CROSSE, MONROE, PEPIN, PIERCE, POLK, PRICE, RICHLAND, RUSK, ST CROIX, SAWYER, TAYLOR, TREMPEALEAU, VERNON, AND WASHBURN COUNTIES

Rates

Fringes

REMAINING COUNTIES

Teledata System Installer
Installer/Technician......\$ 29.63 3%+16.18

Low voltage construction, installation, maintenance and removal of teledata facilities (voice, data, and video) including outside plant, telephone and data inside wire, interconnect, terminal equipment, central offices, PABX, fiber optic cable and equipment, micro waves, V-SAT, bypass, CATV, WAN (wide area networks), LAN (local area networks), and ISDN (integrated systems digital network).

KENOSHA COUNTY

Rates Fringes

Electricians:.....\$ 46.05 30%+13.15

ELEC0158-002 05/30/2021

BROWN, DOOR, KEWAUNEE, MANITOWOC (except Schleswig), MARINETTE(Wausuakee and area South thereof), OCONTO, MENOMINEE (East of a ine 6 miles West of the West boundary of Oconto County), SHAWANO (Except Area North of Townships of Aniwa and Hutchins) COUNTIES

COLUMBIA, DANE, DODGE (Area West of Hwy 26, except Chester and Emmet Townships), GREEN, LAKE (except Townships of Berlin, Seneca, and St. Marie), IOWA, MARQUETTE (except Townships of Neshkoka, Crystal Lake, Newton, and Springfield), and SAUK COUNTIES

FLORENCE COUNTY (Townships of Aurora, Commonwealth, Fern, Florence and Homestead) AND MARINETTE COUNTY (Township of Niagara)

Rates Fringes

Electricians:
 Electrical contracts over
 \$180,000......\$ 33.94 21.80
 Electrical contracts under
 \$180,000......\$ 31.75 21.73

ELEC0242-005 05/30/2021

DOUGLAS COUNTY

ADAMS, CLARK (Colby, Freemont, Lynn, Mayville, Sherman, Sherwood, Unity), FOREST, JUNEAU, LANGLADE, LINCOLN, MARATHON, MARINETTE (Beecher, Dunbar, Goodman & Pembine), MENOMINEE (Area West of a line 6 miles West of the West boundary of Oconto County), ONEIDA, PORTAGE, SHAWANO (Aniwa and Hutchins), VILAS AND WOOD COUNTIES

Rates **Fringes** Electricians:.....\$ 38.74 26%+11.76 ELEC0430-002 06/01/2023 RACINE COUNTY (Except Burlington Township) Rates Fringes Electricians:.....\$ 46.70 25.02 -----* ELEC0494-005 05/28/2023 MILWAUKEE, OZAUKEE, WASHINGTON, AND WAUKESHA COUNTIES Rates **Fringes** Electricians:.....\$ 47.75 26.72 ELEC0494-006 06/01/2021

CALUMET (Township of New Holstein), DODGE (East of Hwy 26 including Chester Township), FOND DU LAC, MANITOWOC (Schleswig), and SHEBOYGAN COUNTIES

Rates Fringes

Electricians:.....\$ 37.91 22.74

DODGE (East of Hwy 26 including Chester Twp, excluding Emmet Twp), FOND DU LAC (Except Waupuin), MILWAUKEE, OZAUKEE, MANITOWOC (Schleswig), WASHINGTON, AND WAUKESHA COUNTIES

| | Rates | Fringes |
|------------------------|----------|---------|
| Sound & Communications | | |
| Installer | \$ 34.65 | 18.36 |
| Technician | \$ 34.65 | 18.36 |

Installation, testing, maintenance, operation and servicing of all sound, intercom, telephone interconnect, closed circuit TV systems, radio systems, background music systems, language laboratories, electronic carillion, antenna distribution systems, clock and program systems and low-voltage systems such as visual nurse call, audio/visual nurse call systems, doctors entrance register systems. Includes all wire and cable carrying audio, visual, data, light and radio frequency signals. Includes the installation of conduit, wiremold, or raceways in existing structures that have been occupied for six months or more where required for the protection of the wire or cable, but does not mean a complete conduit or raceway system. work covered does not include the installation of conduit, wiremold or any raceways in any new construction, or the installation of power supply outlets by means of which external electric power is supplied to any of the foregoing equipment or products

^{*} ELEC0494-013 05/28/2023

ELEC0577-003 06/01/2022

CALUMET (except Township of New Holstein), GREEN LAKE (N. part including Townships of Berlin, St Marie, and Seneca), MARQUETTE (N. part including Townships of Crystal Lake, Neshkoro, Newton, and Springfield), OUTAGAMIE, WAUPACA, WAUSHARA, AND WINNEBAGO COUNTIES

| | Rates | Fringes | |
|-------------------------|----------|--------------|--|
| Electricians: | \$ 37.41 | 29.50%+10.00 | |
| ELEC0890-003 06/01/2022 | | | |

DODGE (Emmet Township only), GREEN, JEFFERSON, LAFAYETTE, RACINE (Burlington Township), ROCK AND WALWORTH COUNTIES

| | Rates | Fringes | |
|---------------|----------|--------------|--|
| Electricians: | \$ 40.70 | 25.95%+11.26 | |
| | | | |

ELEC0953-001 06/02/2019

| | Rates | Fringes |
|--------------------------------|----------------------------------|----------------------------------------------------|
| Line Construction: (1) Lineman | 42.78 38.02 33.27 30.89 | 21.43 19.80 18.40 16.88 16.11 14.60 |
| | | |

ENGI0139-001 06/01/2023

KENOSHA, MILWAUKEE, OZAUKEE, RACINE, WASHINGTON, AND WAUKESHA COUNTIES

| | Rates | Fringes |
|--------------------------|----------|---------|
| Power Equipment Operator | | |
| Group 1 | \$ 50.21 | 24.05 |
| Group 2 | \$ 49.71 | 24.05 |
| Group 3 | \$ 49.21 | 24.05 |
| Group 4 | \$ 48.37 | 24.05 |
| Group 5 | \$ 44.39 | 24.05 |
| Group 6 | \$ 39.24 | 24.05 |

HAZARDOUS WASTE PREMIUMS:

EPA Level ""A"" Protection: \$3.00 per hour EPA Level ""B"" Protection: \$2.00 per hour EPA Level ""C"" Protection: \$1.00 per hour

POWER EQUIPMENT OPERATORS CLASSIFICATIONS

GROUP 1: Cranes, Tower Cranes, Pedestal Tower Cranes and Derricks with or w/o attachments with a lifting capacity of over 100 tons; or Cranes, Tower Cranes, Pedestal Tower Cranes and Derricks with boom, leads, and/or jib lengths measuring 176 feet or longer; Self-Erecting Tower Cranes over 4000 lbs lifting capacity; All Cranes with Boom

Dollies; Boring Machines (directional); Master Mechanic. \$0.50 additional per hour per 100 tons or 100 ft of boom over 200 ft or lifting capacity of crane over 200 tons to a maximum of 300 tons or 300 ft. Thereafter an increase of \$0.01 per ft or ton, whichever is greater.

- GROUP 2: Cranes, Tower Cranes, Pedestal Tower Cranes and Derricks with or without attachments with a lifting capacity of 100 tons or less; or Cranes, Tower Cranes Portable Tower Cranes, Pedestal Tower Cranes and Derricks with boom, leadsand/or jib lengths measuring 175 feet or less; Backhoes (excavators) 130,000 lbs and over; Caisson Rigs; Pile Drivers; Boring Machines (vertical or horizontal), Versi-Lift, Tri-Lift, Gantry 20,000 lbs & over.
- GROUP 3: Backhoe (excavator) under 130,000 lbs;Self-erecting Tower Crane 4000 lbs & under lifting capacity;Traveling Crane (bridge type); Skid Rigs; Dredge Operator; Mechanic; Concrete Paver (over 27E); Concrete Spreader and Distributor; Forklift/ Telehandler (machinery- moving / steel erection); Hydro Blaster, 10,000 psi and over
- GROUP 4: Material Hoists; Stack Hoists; Hydraulic Backhoe (tractor or truck mounted); Hydraulic Crane, 5 tons or under (tractor or truck mounted); Hoist (tuggers 5 tons & over); Hydro-Excavators/Daylighters; Concrete Pumps Rotec type Conveyors; Tractor/Bulldozer/End Loader (over 40 hp); Motor Patrol; Scraper Operator; Sideboom; Straddle Carrier; Welder; Bituminous Plant and Paver Operator; Roller over 5 tons; Rail Leveling Machine (Railroad); Tie Placer; Tie Extractor; Tie Tamper; Stone Leveler; Rotary Drill Operator and Blaster; Percussion Drill Operator; Air Track Drill and/or Hammers; Gantrys (under 20,000 lbs); Tencher (wheel type or chain type having 8 inch or larger bucket); Milling Machine; Off-Road Material Haulers.
- GROUP 5: Backfiller; Concrete Auto Breaker (large); Concrete Finishing Machines (road type); Rubber Tired Roller; Concrete Batch Hopper; Concrete Conveyor Systems; Grout Pumps; Concrete Mixers (14S or over); Screw Type Pumps and Gypsum Pumps; Tractor, Bulldozer, End Loader (under 40 hp); Trencher (chain type, bucket under 8 inch); Industrial Locomotives; Rollers under 5 tons; Stump Grinder/Chipper (Large); Timber Equipment; Firemen (pile drivers and derricks); Personnel Hoist, Telehandler over 8000 lbs; Robotic Tool Carrier with or without attachments
- GROUP 6: Tampers Compactors (riding type); Assistant Engineer; A-Frames and Winch Trucks; Concrete Auto Breaker; Hydrohammers (small); Brooms and Sweepers; Hoist (tuggers under 5 tons); Boats (Tug, Safety, Work Barges, Launch); Shouldering Machine Operator; Prestress Machines; Screed Operator; Stone Crushers and Screening Plants; Screed Operators (milling machine), Farm or Industrial Tractor Mounted Equipment; Post Hole Digger; Fireman (asphalt plants); Air Compressors over 400 CFM; Generators, over 150 KW; Augers (vertical and horizontal); Air, Electric, Hydraulic Jacks (slipform); Skid Steer Loaders (with or without attachments); Boiler Operators (temporary heat); Refrigeration Plant/Freeze Machines; Power Pack Vibratory/Ultra Sound Drivers and Extractors; Welding Machines; Heaters (mechanical); Pumps; Winches (small electric); Oiler and Greaser; Rotary Drill Tender; Conveyor; Forklifts/Telehandler 8000 lbs & under; Elevators: Automatic Hoists; Pumps (well points);

ENGI0139-003 06/05/2023

REMAINING COUNTIES

1/2/24, 7:45 AM

| | Rates | Fringes |
|--------------------------|-----------|---------|
| Power Equipment Operator | | |
| Group 1 | .\$ 47.53 | 25.89 |
| Group 2 | .\$ 46.28 | 25.89 |
| Group 3 | .\$ 43.23 | 25.89 |
| Group 4 | .\$ 42.70 | 25.89 |
| Group 5 | .\$ 40.63 | 25.89 |
| Group 6 | .\$ 39.10 | 25.89 |

HAZARDOUS WASTE PREMIUMS:

EPA Level ""A"" Protection: \$3.00 per hour EPA Level ""B"" Protection: \$2.00 per hour EPA Level ""C"" Protection: \$1.00 per hour

POWER EQUIPMENT OPERATORS CLASSIFICATIONS

GROUP 1: Cranes, Tower Cranes and Derricks with or without attachments with a lifting capacity of over 100 tons; Cranes, Tower Cranes, and Derricks with boom, leads and/or jib lengths 176 ft or longer.

GROUP 2: Backhoes (Excavators) weighing 130,00 lbs and over; Cranes, Tower Cranes and Derricks with or without attachments with a lifting capacity of 100 tons or less; Cranes, Tower Cranes, and Derricks with boom, leads, and/or jib lengths 175 ft or less; Caisson Rigs; Pile Driver

GROUP 3: Backhoes (Excavators) weighing under 130,000 lbs; Travelling Crane (bridge type); Milling Machine; Concrete Paver over 27 E; Concrete Spreader and Distributor; Concrete Laser Screed; Concrete Grinder and Planing Machine; Slipform Curb and Gutter Machine; Boring Machine (Directional); Dredge Operator; Skid Rigs; over 46 meter Concrete Pump.

GROUP 4: Hydraulic Backhoe (tractor or truck mounted); Hydraulic Crane, 10 tons or less; Tractor, Bulldozer, or End Loader (over 40 hp); Motor Patrol; Scraper Operator; Bituminous Plant and Paver Operator; Screed-Milling Machine; Roller over 5 tons; Concrete pumps 46 meter and under; Grout Pumps; Rotec type machine; Hydro Blaster, 10,000 psi and over; Rotary Drill Operator; Percussion Drilling Machine; Air Track Drill with or without integral hammer; Blaster; Boring Machine (vertical or horizontal); Side Boom; Trencher, wheel type or chain type having 8 inch or larger bucket; Rail Leveling Machine (Railroad); Tie Placer; Tie Extractor; Tie Tamper; Stone Leveler; Straddle Carrier; Material Hoists; Stack Hoist; Man Hoists; Mechanic and Welder; Off Road Material Haulers.

GROUP 5: Tractor, Bulldozer, or Endloader (under 40 hp); Tampers -Compactors, riding type; Stump Chipper, large; Roller, Rubber Tire; Backfiller; Trencher, chain type (bucket under 8 inch); Concrete Auto Breaker, large; Concrete Finishing Machine (road type); Concrete Batch Hopper; Concrete Conveyor Systems; Concrete Mixers, 14S or over; Pumps, Screw Type and Gypsum); Hydrohammers, small;

Brooms and Sweeeprs; Lift Slab Machine; Roller under 5 tons; Industrial Locomotives; Fireman (Pile Drivers and Derricks); Pumps (well points); Hoists, automatic; A-Frames and Winch Trucks; Hoists (tuggers); Boats (Tug, Safety, Work Barges and Launches); Assistant Engineer

GROUP 6: Shouldering Machine Operator; Farm or Industrial Tractor mounted equipment; Post Hole Digger; Auger (vertical and horizontal); Skid Steer Loader with or without attachments; Robotic Tool Carrier with or without attachments; Power Pack Vibratory/Ultra Sound Driver and Extractor; Fireman (Asphalt Plants); Screed Operator; Stone Crushers and Screening Plants; Air, Electric, Hydraulic Jacks (Slip Form); Prestress Machines; Air Compressor, 400 CFM or over; Refrigeration Plant/Freese Machine; Boiler Operators (temporary heat); Forklifts; Welding Machines; Generators; Pumps over 3""; Heaters, Mechanical; Combination small equipment operator; Winches, small electric; Oiler; Greaser; Rotary Drill Tender; Conveyor; Elevator Operator

.----

IRON0008-002 06/01/2023

BROWN, CALUMET, DOOR, FOND DU LAC, KEWAUNEE, MANITOWOC, MARINETTE, OCONTO, OUTAGAMI, SHAWANO, SHEBOYGAN, AND WINNEBAGO COUNTIES:

Rates Fringes

IRONWORKER.....\$ 43.40 30.67

Paid Holidays: New Year's Day, Memorial Day, July 4th, Labor Day, Thanksgiving Day & Christmas Day.

IRON0008-003 06/01/2023

KENOSHA, MILWAUKEE, OZAUKEE, RACINE, WALWORTH (N.E. 2/3), WASHINGTON, AND WAUKESHA COUNTIES

Rates Fringes

IRONWORKER.....\$ 41.73 30.67

Paid Holidays: New Year's Day, Memorial Day, July 4th, Labor Day, Thanksgiving Day & Christmas Day.

IRON0383-001 06/01/2023

ADAMS, COLUMBIA, CRAWFORD, DANE, DODGE, FLORENCE, FOREST, GRANT, GREENE, (Excluding S.E. tip), GREEN LAKE, IOWA, JEFFERSON, JUNEAU, LA CROSSE, LAFAYETTE, LANGLADE, MARATHON, MARQUETTE, MENOMINEE, MONROE, PORTAGE, RICHLAND, ROCK (Northern area, vicinity of Edgerton and Milton), SAUK, VERNON, WAUPACA, WAUSHARA, AND WOOD COUNTIES

Rates Fringes

IRONWORKER.....\$ 41.00 30.13

IRON0512-008 04/30/2023

BARRON, BUFFALO, CHIPPEWA, CLARK, DUNN, EAU CLAIRE, JACKSON, PEPIN, PIERCE, POLK, RUSK, ST CROIX, TAYLOR, AND TREMPEALEAU COUNTIES

| | Rates | Fringes | |
|-------------------------|----------|---------|--|
| IRONWORKER | \$ 43.00 | 34.11 | |
| IRON0512-021 04/30/2023 | | | |

ASHLAND, BAYFIELD, BURNETT, DOUGLAS, IRON, LINCOLN, ONEIDA, PRICE, SAWYER, VILAS AND WASHBURN COUNTIES

| | Rates | Fringes | |
|------------|----------|---------|---|
| IRONWORKER | \$ 39.14 | 34.00 | |
| | | | - |

LAB00113-002 06/01/2023

MILWAUKEE AND WAUKESHA COUNTIES

| | Rates | Fringes |
|---------|----------|---------|
| LABORER | | |
| Group 1 | \$ 33.56 | 23.86 |
| Group 2 | \$ 33.71 | 23.86 |
| Group 3 | \$ 33.91 | 23.86 |
| Group 4 | \$ 34.06 | 23.86 |
| Group 5 | \$ 34.21 | 23.86 |
| Group 6 | \$ 30.05 | 23.86 |

LABORERS CLASSIFICATIONS

GROUP 1: General Laborer; Tree Trimmer; Conduit Layer; Demolition and Wrecking Laborer; Guard Rail, Fence, and Bridge Builder; Landscaper; Multiplate Culvert Assembler; Stone Handler; Bituminous Worker (Shoveler, Loader, and Utility Man); Batch Truck Dumper or Cement Handler; Bituminous Worker (Dumper, Ironer, Smoother, and Tamper); Concrete Handler

GROUP 2: Air Tool Operator; Joint Sawer and Filler (Pavement); Vibrator or Tamper Operator (Mechanical Hand Operated); Chain Saw Operator; Demolition Burning Torch Laborer

GROUP 3: Bituminous Worker (Raker and Luteman); Formsetter (Curb, Sidewalk, and Pavement); Strike Off Man

GROUP 4: Line and Grade Specialist

GROUP 5: Blaster and Powderman

GROUP 6: Flagperson; traffic control person

LAB00113-003 06/01/2023

OZAUKEE AND WASHINGTON COUNTIES

Rates Fringes

LABORER

| Group | 1\$ | 32.81 | 23.86 |
|-------|-----|-------|-------|
| - | 2\$ | | 23.86 |
| • | 3\$ | | 23.86 |
| • | 4\$ | | 23.86 |
| | 5\$ | | 23.86 |
| • | 6\$ | | 23.86 |

LABORERS CLASSIFICATIONS

GROUP 1: General Laborer; Tree Trimmer; Conduit Layer; Demolition and Wrecking Laborer; Guard Rail, Fence, and Bridge Builder; Landscaper; Multiplate Culvert Assembler; Stone Handler; Bituminous Worker (Shoveler, Loader, and Utility Man); Batch Truck Dumper or Cement Handler; Bituminous Worker (Dumper, Ironer, Smoother, and Tamper); Concrete Handler

GROUP 2: Air Tool Operator; Joint Sawer and Filler (Pavement); Vibrator or Tamper Operator (Mechanical Hand Operated);

GROUP 3: Bituminous Worker (Raker and Luteman); Formsetter (Curb, Sidewalk, and Pavement); Strike Off Man

GROUP 4: Line and Grade Specialist

GROUP 5: Blaster; powderman

GROUP 6: Flagperson and Traffic Control Person

LAB00113-011 06/01/2023

KENOSHA AND RACINE COUNTIES

| | F | Rates | Fringes |
|---------|-----|-------|---------|
| | | | Ü |
| LABORER | | | |
| Group | 1\$ | 32.62 | 23.86 |
| Group | 2\$ | 32.77 | 23.86 |
| Group | 3\$ | 32.97 | 23.86 |
| Group | 4\$ | 32.94 | 23.86 |
| Group | 5\$ | 33.27 | 23.86 |
| Group | 6\$ | 29.76 | 23.86 |

LABORERS CLASSIFICATIONS:

GROUP 1: General laborer; Tree Trimmer; Conduit Layer; Demolition and Wrecking Laborer; Guard Rail, Fence, and Bridge Builder; Landscaper; Multiplate Culvert Assembler; Stone Handler; Bituminous Worker (Shoveler, Loader, and Utility Man); Batch Truck Dumper or Cement Handler; Bituminous worker (Dumper, Ironer, Smoother, and Tamper); Concrete Handler

GROUP 2: Air Tool Operator; Joint Sawer and Filler (Pavement); Vibrator or Tamper Operator (Mechanical Hand Operated); Chain Saw Operator; Demolition Burning Torch Laborer

GROUP 3: Bituminous Worker (Raker and Luteman); Formsetter (Curb, Sidewalk, and Pavement); Strike Off Man

GROUP 4: Line and Grade Specialist

GROUP 5: Blaster and Powderman

GROUP 6: Flagman; traffic control person

LAB00140-002 06/01/2023

ADAMS, ASHLAND, BARRON, BAYFIELD, BROWN, BUFFALO, BURNETT, CALUMET, CHIPPEWA, CLARK, COLUMBIA, CRAWFORD, DODGE, DOOR, DOUGLAS, DUNN, EAU CLAIRE, FLORENCE, FOND DU LAC, FOREST, GRANT, GREEN, GREEN LAKE, IRON, JACKSON, JUNEAU, IOWA, JEFFERSON, KEWAUNEE, LA CROSSE, LAFAYETTE, LANGLADE, LINCOLN, MANITOWOC, MARATHON, MARINETTE, MARQUETTE, MENOMINEE, MONROE, OCONTO, ONEIDA, OUTAGAMIE, PEPIN, PIERCE, POLK, PORTAGE, PRICE, RICHLAND, ROCK, RUSK, SAUK, SAWYER, SHAWANO, SHEBOYGAN, ST. CROIX, TAYLOR, TREMPEALEAU, VERNON, VILLAS, WALWORTH, WASHBURN, WAUPACA, WAUSHARA, WINNEBAGO, AND WOOD COUNTIES

| | Ra | tes Fr | inges |
|---------|-------|--------|-------|
| LABORER | | | |
| Group | 1\$ 3 | 7.57 | 19.25 |
| Group | 2\$ 3 | 7.67 | 19.25 |
| Group | 3\$ 3 | 7.72 | 19.25 |
| Group | 4\$ 3 | 7.92 | 19.25 |
| Group | 5\$ 3 | 7.77 | 19.25 |
| Group | 6\$ 3 | 4.20 | 19.25 |

LABORER CLASSIFICATIONS

GROUP 1: General Laborer; Tree Trimmer; Conduit Layer; Demolition and Wrecking Laborer; Guard Rail, Fence, and Bridge Builder; Landscaper; Multiplate Culvert Assembler; Stone Handler; Bitminous Worker (Shoveler, Loader, and Utility Man); Batch Truck Dumper or Cement Handler; Bituminous Worker (Dumper, Ironer, Smoother and Tamper); Concrete Handler

GROUP 2: Air Tool Operator; Joint Sawer and Filler (Pavement); Vibrator or Tamper Operator (Mechanical Hand Operated); Chain Saw Operator, Demolition Burning Torch Laborer

GROUP 3: Bituminous Worker (Raker and Luteman); Formsetter (Curb, Sidewalk and Pavement); Strike Off Man

GROUP 4: Line and Grade Secialist

GROUP 5: Blaster; powderman

GROUP 6: Flagperson; Traffic Control

LAB00464-003 06/01/2023

DANE COUNTY

| | | Rates | Fringes |
|---------|---|-----------|---------|
| LABORER | | | |
| Group | 1 | .\$ 37.85 | 19.25 |
| Group | 2 | .\$ 37.95 | 19.25 |
| Group | 3 | .\$ 38.00 | 19.25 |

| Group 4\$ | 38.20 | 19.25 |
|-----------|-------|-------|
| Group 5\$ | 38.05 | 19.25 |
| Group 6\$ | 34.20 | 19.25 |

LABORERS CLASSIFICATIONS:

GROUP 1: General Laborer; Tree Trimmer; Conduit Layer; Demolition and Wrecking Laborer; Guard Rail, Fence, and Bridge Builder; Landscaper; Multiplate Culvert Assembler; Stone Handler; Bituminous Worker (Shoveler, Loader, and Utility Man); Batch Truck Dumper or Cement Handler; Bituminious Worker (Dumper, Ironer, Smoother, and Tamper); Concrete Handler

GROUP 2: Air Tool Operator; Joint Sawer and Filler (Pavement); Vibrator or Tamper Operator (Mechanical Hand Operated); Chain Saw Operator; Demolition Burning Torch Laborer

GROUP 3: Bituminous Worker (Raker and Luteman); Formsetter (Curb, Sidewalk, and Pavement); Strike Off Man

GROUP 4: Line and Grade Specialist

GROUP 5: Blaster; Powderman

GROUP 6: Flagperson and Traffic Control Person

PAIN0106-008 05/01/2023

ASHLAND, BAYFIELD, BURNETT, AND DOUGLAS COUNTIES

Rates Fringes

Painters:

New:

Brush, Roller............\$ 34.59 24.84

Spray, Sandblast, Steel....\$ 35.19 24.84

Repaint:

Brush, Roller............\$ 33.09 24.84

Spray, Sandblast, Steel....\$ 33.69 24.84

PAIN0108-002 06/01/2023

RACINE COUNTY

| | Rates | Fringes | |
|-------------------|----------|---------|--|
| Painters: | | | |
| Brush, Roller | \$ 41.04 | 21.95 | |
| Spray & Sandblast | \$ 42.04 | 21.95 | |
| | | | |

PAIN0259-002 05/01/2008

BARRON, CHIPPEWA, DUNN, EAU CLAIRE, PEPIN, PIERCE, POLK, RUSK, SAWYER, ST. CROIX, AND WASHBURN COUNTIES

| | Rates | Fringes | |
|-------------------------|----------|---------|---|
| PAINTER | \$ 24.11 | 12.15 | |
| PAIN0259-004 05/01/2015 | | | _ |

BUFFALO, CRAWFORD, JACKSON, LA CROSSE, MONROE, TREMPEALEAU, AND VERNON COUNTIES

| | Rates | Fringes |
|-------------------------|-----------|---------|
| PAINTER | .\$ 22.03 | 12.45 |
| PAIN0781-002 06/01/2023 | | |

JEFFERSON, MILWAUKEE, OZAUKEE, WASHINGTON, AND WAUKESHA COUNTIES

| r | races | Fringes |
|---------------------|-------|---------|
| Painters: | | |
| Bridge\$ | 39.84 | 24.86 |
| Brush\$ | 39.09 | 24.86 |
| Spray & Sandblast\$ | 39.84 | 24.86 |
| | | |

PAIN0802-002 06/01/2023

COLUMBIA, DANE, DODGE, GRANT, GREEN, IOWA, LAFAYETTE, RICHLAND, ROCK, AND SAUK COUNTIES

| | Rates | Fringes |
|-----------------------------------------------------|-----------------|-------------|
| PAINTER Brush | 35.00 | 20.62 |
| PREMIUM PAY: Structural Steel, Spray, Bridges hour. | s = \$1.00 add: | itional per |
| | | |

PAIN0802-003 06/01/2023

ADAMS, BROWN, CALUMET, CLARK, DOOR, FOND DU LAC, FOREST, GREEN LAKE, IRON, JUNEAU, KEWAUNEE, LANGLADE, LINCOLN, MANITOWOC, MARATHON, MARINETTE, MARQUETTE, MENOMINEE, OCONTO, ONEIDA, OUTAGAMIE, PORTAGE, PRICE, SHAWANO, SHEBOYGAN, TAYLOR, VILAS, WAUSHARA, WAUPACA, WINNEBAGO, AND WOOD COUNTIES

| | Rates | Fringes |
|-------------------------|-----------|---------|
| PAINTER | .\$ 35.00 | 20.62 |
| PAIN0934-001 06/01/2022 | | |

KENOSHA AND WALWORTH COUNTIES

| | Rates | Fringes |
|------------------|----------|---------|
| Painters: | | |
| Brush | \$ 36.70 | 24.69 |
| Spray | \$ 37.70 | 24.69 |
| Structural Steel | \$ 36.85 | 24.69 |
| | | |

PAIN1011-002 06/06/2021

FLORENCE COUNTY

Rates Fringes

Painters:.....\$ 26.71 14.38

PLAS0599-002 06/01/2023

AREA DESCRIPTIONS

AREA A: ASHLAND, BURNETT, BAYFIELD, DOUGLAS, IRON, PRICE, SAWYER, AND WASHBURN COUNTIES

AREA B: ADAMS, BARRON, BROWN, CALUMET, CHIPPEWA, CLARK, COLUMBIA, DODGE, DOOR, DUNN, FLORENCE, FOND DU LAC, FOREST, GREEN LAKE, JEFFERSON, KEWAUNEE, LANGLADE, LINCOLN, MANITOWOC, MARATHON, MARINETTE, MARQUETTE, MENOMINEE, OCONTO, ONEIDA, OUTAGAMIE, POLK, PORTAGE, RUSK, ST. CROIX, SAUK, SHAWANO, SHEBOYGAN, TAYLOR, VILAS, WALWORTH, WAUPACA, WAUSHARA, WINNEBAGO, AND WOOD COUNTIES

AREA C: BUFFALO, CRAWFORD, EAU CLAIRE, JACKSON, JUNEAU, LA CROSSE, MONROE, PEPIN, PIERCE, RICHLAND, TREMPEALEAU, AND VERNON COUNTIES

AREA D: MILWAUKEE, OZAUKEE, WASHINGTON, AND WAUKESHA COUNTIES

AREA E: DANE, GRANT, GREEN, IOWA, LAFAYETTE, AND ROCK COUNTIES

AREA F: KENOSHA AND RACINE COUNTIES

PLUM0011-003 05/01/2023

ASHLAND, BAYFIELD, BURNETT, DOUGLAS, IRON, SAWYER, AND WASHBURN COUNTIES

PLUM0075-002 06/01/2016

MILWAUKEE, OZAUKEE, WASHINGTON, AND WAUKESHA COUNTIES

PLUM0075-004 06/01/2016

DODGE (Watertown), GREEN, JEFFERSON, LAFAYETTE, AND ROCK COUNTIES

Rates Fringes
PLUMBER...... \$ 40.52 21.47

PLUM0075-009 06/01/2016

COLUMBIA, DANE, IOWA, MARQUETTE, RICHLAND AND SAUK COUNTIES

Rates Fringes

PLUMBER.....\$ 38.82 20.12

PLUM0111-007 05/28/2018

MARINETTE COUNTY (Niagara only)

Rates Fringes

PLUMBER/PIPEFITTER.....\$ 33.33 24.48

PLUM0118-002 06/01/2023

KENOSHA, RACINE, AND WALWORTH COUNTIES

Rates Fringes

Plumber and Steamfitter..... \$ 50.50 25.47

PLUM0400-003 05/29/2023

ADAMS, BROWN, CALUMET, DODGE (except Watertown), DOOR, FOND DU LAC, GREEN LAKE, KEWAUNEE, MANITOWOC, MARINETTE (except Niagara), MENOMINEE, OCONTO, OUTAGAMIE, SHAWANO, SHEBOYGAN, WAUPACA, WAUSHARA, AND WINNEBAGO COUNTIES

Rates Fringes

PLUMBER/PIPEFITTER.....\$ 49.85 20.94

PLUM0434-002 05/28/2023

BARON, BUFFALO, CHIPPEWA, CLARK, CRAWFORD, DUNN, EAU CLAIRE, FLORENCE, FOREST, GRANT, JACKSON, JUNEAU, LA CROSSE, LANGLADE, LINCOLN, MARATHON, MONROE, ONEIDA, PEPIN, PIERCE, POLK, PORTAGE, PRICE, RUSK, ST. CROIX, TAYLOR, TREMPEALEAU, VERNON, VILAS, AND WOOD COUNTIES

Rates Fringes

PIPEFITTER......\$ 46.89 22.73

PLUM0601-003 06/01/2022

DODGE (Watertown), GREEN, JEFFERSON, LAFAYETTE, MILWAUKEE, OZAUKEE, ROCK, WASHINGTON AND WAUKESHA COUNTIES

Rates Fringes

PIPEFITTER......\$ 50.00 28.93

PLUM0601-009 06/01/2022

COLUMBIA, DANE, IOWA, MARQUETTE, RICHLAND AND SAUK COUNTIES

Rates Fringes

PIPEFITTER..... \$ 52.06 TEAM0039-002 06/01/2023

| | Rates | Fringes | |
|--------------------------------------------------|----------|---------|--|
| TRUCK DRIVER 1 & 2 Axle Trucks | \$ 35.57 | 26.09 | |
| 3 or more axles; Euclids or Dumptor, Articulated | 33.37 | 20.03 | |
| Truck, Mechanic | \$ 35.72 | 26.09 | |
| | | | |

SUWI2011-001 11/16/2011

| | Rates | Fringes |
|--------------|----------|---------|
| WELL DRILLER | \$ 16.52 | |

WELDERS - Receive rate prescribed for craft performing operation to which welding is incidental.

Note: Executive Order (EO) 13706, Establishing Paid Sick Leave for Federal Contractors applies to all contracts subject to the Davis-Bacon Act for which the contract is awarded (and any solicitation was issued) on or after January 1, 2017. If this contract is covered by the EO, the contractor must provide employees with 1 hour of paid sick leave for every 30 hours they work, up to 56 hours of paid sick leave each year. Employees must be permitted to use paid sick leave for their own illness, injury or other health-related needs, including preventive care; to assist a family member (or person who is like family to the employee) who is ill, injured, or has other health-related needs, including preventive care; or for reasons resulting from, or to assist a family member (or person who is like family to the employee) who is a victim of, domestic violence, sexual assault, or stalking. Additional information on contractor requirements and worker protections under the EO is available at

https://www.dol.gov/agencies/whd/government-contracts.

Unlisted classifications needed for work not included within the scope of the classifications listed may be added after award only as provided in the labor standards contract clauses (29CFR 5.5 (a) (1) (ii)).

The body of each wage determination lists the classification and wage rates that have been found to be prevailing for the cited type(s) of construction in the area covered by the wage determination. The classifications are listed in alphabetical order of ""identifiers"" that indicate whether the particular rate is a union rate (current union negotiated rate for local), a survey rate (weighted average rate) or a union average rate (weighted union average rate).

Union Rate Identifiers

A four letter classification abbreviation identifier enclosed

in dotted lines beginning with characters other than ""SU"" or ""UAVG"" denotes that the union classification and rate were prevailing for that classification in the survey. Example: PLUM0198-005 07/01/2014. PLUM is an abbreviation identifier of the union which prevailed in the survey for this classification, which in this example would be Plumbers. 0198 indicates the local union number or district council number where applicable, i.e., Plumbers Local 0198. The next number, 005 in the example, is an internal number used in processing the wage determination. 07/01/2014 is the effective date of the most current negotiated rate, which in this example is July 1, 2014.

Union prevailing wage rates are updated to reflect all rate changes in the collective bargaining agreement (CBA) governing this classification and rate.

Survey Rate Identifiers

Classifications listed under the ""SU"" identifier indicate that no one rate prevailed for this classification in the survey and the published rate is derived by computing a weighted average rate based on all the rates reported in the survey for that classification. As this weighted average rate includes all rates reported in the survey, it may include both union and non-union rates. Example: SULA2012-007 5/13/2014. SU indicates the rates are survey rates based on a weighted average calculation of rates and are not majority rates. LA indicates the State of Louisiana. 2012 is the year of survey on which these classifications and rates are based. The next number, 007 in the example, is an internal number used in producing the wage determination. 5/13/2014 indicates the survey completion date for the classifications and rates under that identifier.

Survey wage rates are not updated and remain in effect until a new survey is conducted.

Union Average Rate Identifiers

Classification(s) listed under the UAVG identifier indicate that no single majority rate prevailed for those classifications; however, 100% of the data reported for the classifications was union data. EXAMPLE: UAVG-OH-0010 08/29/2014. UAVG indicates that the rate is a weighted union average rate. OH indicates the state. The next number, 0010 in the example, is an internal number used in producing the wage determination. 08/29/2014 indicates the survey completion date for the classifications and rates under that identifier.

A UAVG rate will be updated once a year, usually in January of each year, to reflect a weighted average of the current negotiated/CBA rate of the union locals from which the rate is based.

WAGE DETERMINATION APPEALS PROCESS

- 1.) Has there been an initial decision in the matter? This can be:
- * an existing published wage determination
- * a survey underlying a wage determination

* a Wage and Hour Division letter setting forth a position on a wage determination matter

* a conformance (additional classification and rate) ruling

On survey related matters, initial contact, including requests for summaries of surveys, should be with the Wage and Hour National Office because National Office has responsibility for the Davis-Bacon survey program. If the response from this initial contact is not satisfactory, then the process described in 2.) and 3.) should be followed.

With regard to any other matter not yet ripe for the formal process described here, initial contact should be with the Branch of Construction Wage Determinations. Write to:

Branch of Construction Wage Determinations Wage and Hour Division U.S. Department of Labor 200 Constitution Avenue, N.W. Washington, DC 20210

2.) If the answer to the question in 1.) is yes, then an interested party (those affected by the action) can request review and reconsideration from the Wage and Hour Administrator (See 29 CFR Part 1.8 and 29 CFR Part 7). Write to:

Wage and Hour Administrator U.S. Department of Labor 200 Constitution Avenue, N.W. Washington, DC 20210

The request should be accompanied by a full statement of the interested party's position and by any information (wage payment data, project description, area practice material, etc.) that the requestor considers relevant to the issue.

3.) If the decision of the Administrator is not favorable, an interested party may appeal directly to the Administrative Review Board (formerly the Wage Appeals Board). Write to:

Administrative Review Board U.S. Department of Labor 200 Constitution Avenue, N.W. Washington, DC 20210

4.) All decisions by the Administrative Review Board are final.

END OF GENERAL DECISION