

PERMANENT PAVEMENT MARKING

GENERAL NOTES

DETAILS OF CONSTRUCTION NOT SHOWN ON THIS DRAWING SHALL CONFORM TO STANDARD SPECIFICATIONS AND SPECIAL PROVISIONS.

- 1) LOCATE THE NO PASSING ZONE W14-3 SIGN WITHIN 50 FEET OF THE "T" MARKING
- (2) MEASURE FROM EDGE OF MARKING TO JOINT LINE. THIS DOES NOT INCLUDE SPACE NEEDED FOR GROOVING OPERATIONS.

LEGEND

"T" MARKING

SIGN ON PERMANENT SUPPORT

DIRECTION OF TRAFFIC

PERMANENT LONGITUDINAL

STATE OF WISCONSIN
DEPARTMENT OF TRANSPORTATION

PAVEMENT MARKINGS

APPROVED

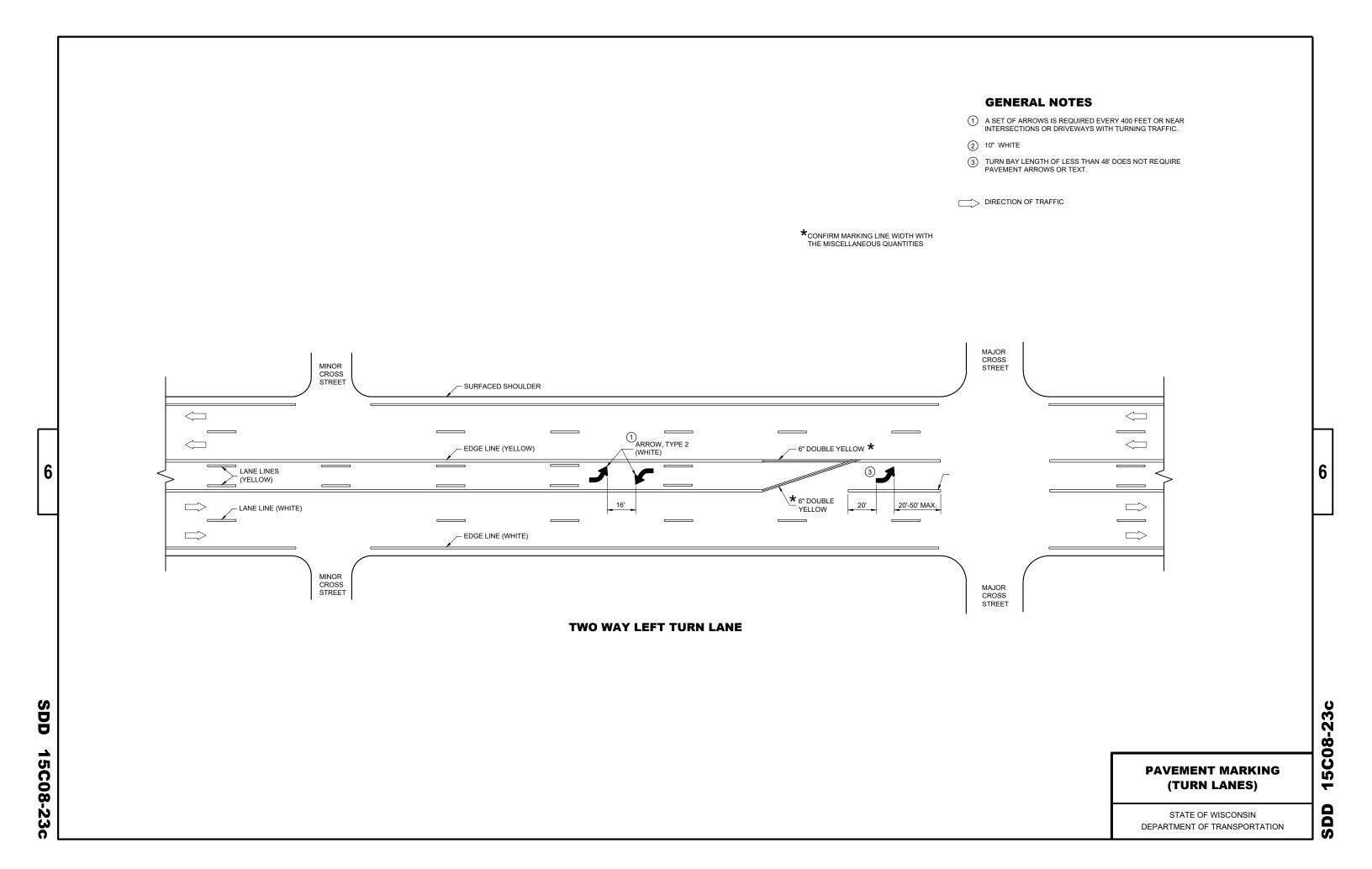
May 2023 /S/ Jeannie Silver
DATE ROADWAY STANDARDS DEVELOPMENT
UNIT SUPERVISOR

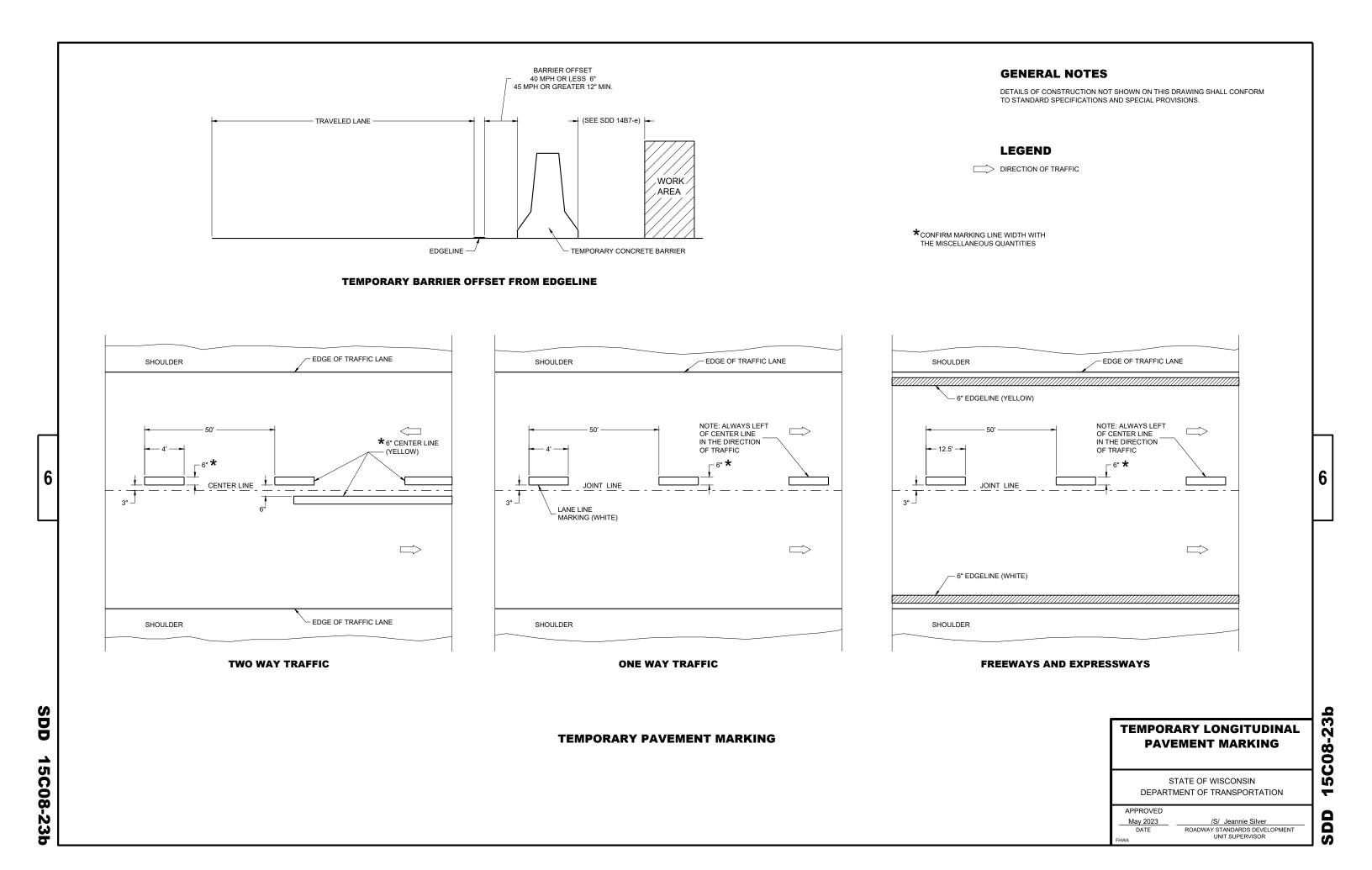
U

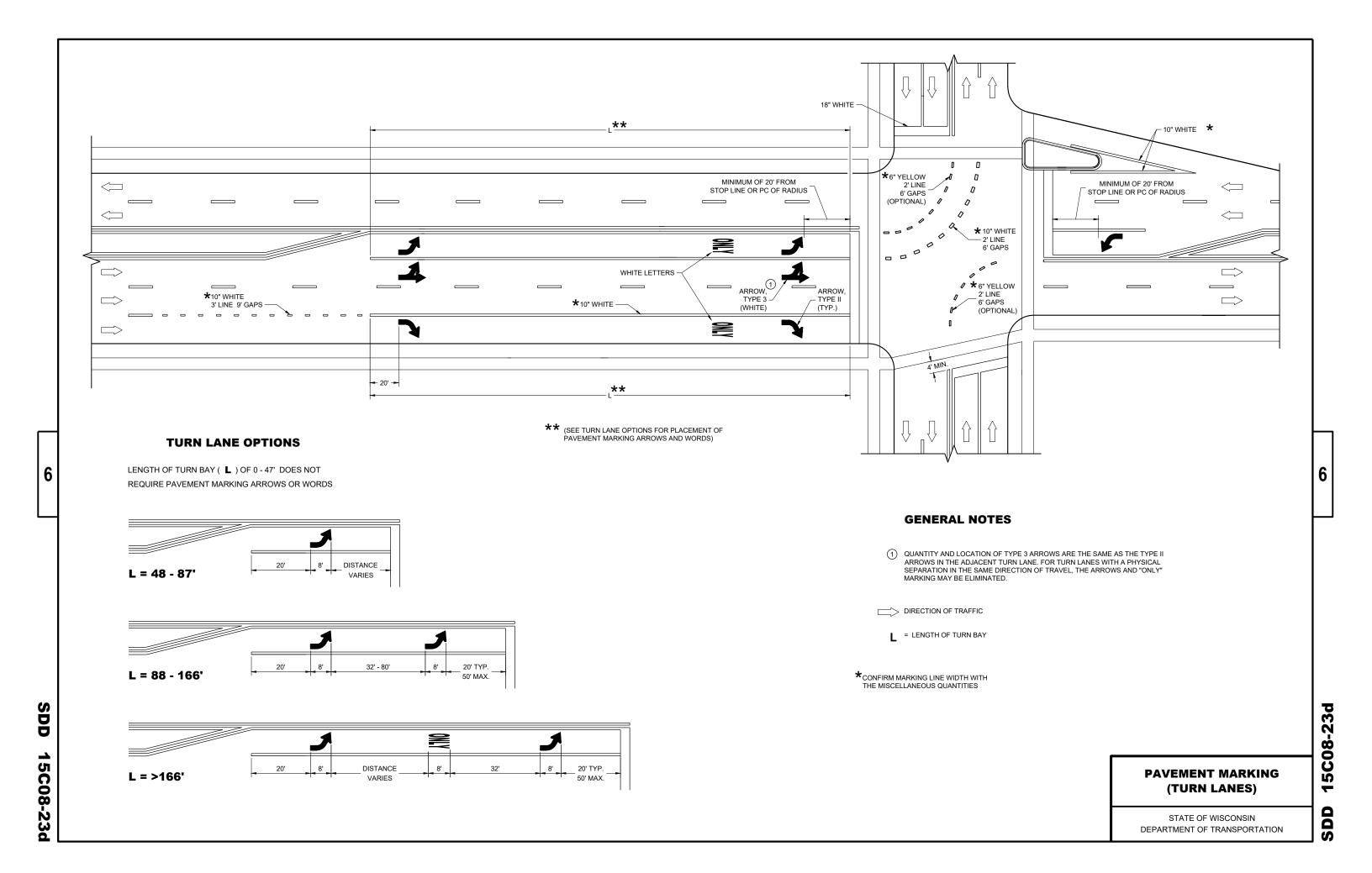
SDD 15C08-23a

SDD 15C08-23a

6







References:

Traffic Engineering, Operations and Safety Manual Chapter 3, (TEOpS Chapter 3) Manual on Uniform Traffic Control Devices, Section 3B.

Bid items associated with this drawing:

<u>ITEM</u> <u>NUMBER</u>	<u>DESCRIPTION</u>	<u>UNIT</u>
643.3200-3299	Temporary Marking Line (Material) 6-Inch	LF
646.1000-4999	Marking Line (Material) (width)	LF
646-9000-9999	Marking Removing (Type)	LF
648.0100	Locating No Passing Zones	MI

Standardized Special Provisions associated with this drawing:

STSP#	TITLE

NONE

Other SDDs associated with this drawing:

SDD 15C8 Pavement Marking sheet "a" (mainline) is required.

Design Notes:

Same day permanent pavement marking quantity includes only centerline and No Passing marking. All other markings are measured and paid for under the appropriate standard permanent pavement marking items.

Add 6" epoxy quantity equal to 4 times the minimum distance between zones based on posted speed limit. This will allow for payment of Locating No Passing Zone marking beyond project limits.

Contact Person:

Jeannie Silver (608) 246-5408

Version 23	Standard Detail Drawing 15C8 (sheet b)	November 2023
	Temporary Longitudinal Pavement Marking	

References:

Traffic Engineering, Operations and Safety Manual Chapter 3, (TEOpS Chapter 3-15-5) Manual on Uniform Traffic Control Devices Part 3B and Part 6

Bid items associated with this drawing:

<u>ITEM NUMBER</u>	<u>TITLE</u>	<u>UNIT</u>
643.3200-3299	Temporary Marking Line (Material) 6-Inch	LF
648.0100	Locating No Passing Zones	MI

Standardized Special Provisions associated with this drawing:

STSP NUMBER TITLE

NONE

Other SDDs associated with this drawing:

SDD14B-7 Concrete Barrier Temporary Precast

Design Notes:

Contact Person:

Jeannie Silver (608) 246-5408 Andrew Heidtke (414) 220-6802

Standard Detail Drawing 15C8 (sheet c)

November 2023

Pavement Marking (Turn Lanes)

References:

Traffic Engineering, Operations and Safety Manual Chapter 3, (TEOpS Chapter 3) Manual on Uniform Traffic Control Devices Part 3B

Bid items associated with this drawing:

ITEM NUMBER	<u>TITLE</u>	<u>UNIT</u>
643.3200-3299	Temporary Marking Line (Material) 6-Inch	LF
646.1000-4999	Marking Line (Material) (width)	LF
646.5000-5099	Marking Arrow (Material)	
646.5100-5199	Marking Words (Material)	
646.6000-6199	Marking Stop Line (Material) (Size)	LF
646.9000-9999	Marking Removing (Type)	LF
648.0100	Locating No Passing Zones	MI

Standardized Special Provisions associated with this drawing:

STSP NUMBER	TITLE
NONE	

NONE

Other SDDs associated with this drawing:

<u>SDD 15C8</u> Longitudinal Marking sheet "a" (mainline) is required.

Design Notes:

The word "ONLY" can be eliminated if the turn lane is not long enough to accommodate both the Type 2 Arrow and "ONLY." The word "ONLY" is recommended where through lane becomes mandatory turn lane.

Contact Person:

Jeannie Silver (608) 246-5408

Standard Detail Drawing 15C8 (sheet d)

November 2023

Pavement Marking (Turn Lanes)

References:

Traffic Engineering, Operations and Safety Manual Chapter 3, (TEOpS Chapter 3) Manual on Uniform Traffic Control Devices Part 3B

Bid items associated with this drawing:

ITEM NUMBER	<u>TITLE</u>	<u>UNIT</u>
643.3200-3299	Temporary Marking Line (Material) 6-Inch	LF
646.1000-4999	Marking Line (Material) (width)	LF
646.5000-5099	Marking Arrow (Material)	
646.5100-5199	Marking Words (Material)	
646.6000-6199	Marking Stop Line (Material) (Size)	LF
646.9000-9999	Marking Removing (Type)	LF
648.0100	Locating No Passing Zones	

Standardized Special Provisions associated with this drawing:

STSP NUMBER	<u>TITLE</u>
NONE	

Other SDDs associated with this drawing:

<u>SDD 15C8</u> Longitudinal Marking sheet "a" (mainline) is required.

Design Notes:

The word "ONLY" can be eliminated if the turn lane is not long enough to accommodate both the Type 2 Arrow and "ONLY." The word "ONLY" is recommended where through lane becomes mandatory turn lane.

Contact Person:

Jeannie Silver (608) 246-5408