Wisconsin Division of Motor Vehicles

Facts & Figures 2019



A Reference Guide

Contents

Accidents	1
2018 Safety Responsibility Program Results *	2
Dealers	3
Buyer Identification Card	3
Buyer Licenses Issued	3
Consumer Complaints	4
Dealer Inspections Completed	4
Dealer Licenses Issued	5
Salesperson Licenses Issued	6
Drivers	7
Abstracts	7
Citations and Convictions	8
Traffic Convictions Entered	9
Driver License	13
Commercial Driver License (CDL)	14
Class A, B, & C Drivers Licensed by County	15
Commercial Driver License Statistics Endorsements	17
S (School Bus) & P (Passenger Vehicle)	17
Commercial Driver License Statistics Endorsements	19
H (Hazardous Materials), N (Tank Vehicle) & T (Double/Triple Trailers)	19
Instruction Permit Statistics	22
Commercial Driving School	25
Motorcycle License	25
Motorcycle License Class M Statistics	26
Occupational License	29
School Bus (S) endorsement	30
Driver License/ID Cards Issued	31
Drivers Licensed by County	34
Drivers Licensed – Probationary	36
Drivers Licensed – Probationary and Regular	38
Total Licensed Drivers by Year	41
Employer Notification Program	42

	Medical Evaluation for Drivers	43
	Organ Donor	44
	Photo Identification Card (ID)	45
	2019 Counts for Photo Identification Card (ID) Holders	46
	Valid ID Cards by County	49
	Points	51
	Administrative Suspension: Alcohol Concentration	52
	Alcohol/Drug Review	53
	Disqualification	54
	Habitual Traffic Offender	55
	Revocation and Suspension	56
	Revocations or Suspensions by Reason of Conviction	57
	Revocation Suspension Reinstatement	60
	Traffic Safety Programs	62
	Driving Skills Test	63
	Driver License Knowledge Exam	64
	Third Party Testing	66
	Administrative Rules in Calendar 2019	67
	New Laws in Calendar Year 2019	68
	Transportation Fund Revenue	69
٧	Notor Carriers	70
	Heavy Vehicle Use Tax (HVUT)	70
	International Registration Plan (IRP)	71
	Motor Carrier Audit	73
	Motor Carrier Fuel Tax	74
	Motor Carrier Insurance	75
	Motor Carrier Unified Carrier Registration	76
	Telephone Authorization	77
/	ehicles	78
	Certificate of Title	78
	Disabled Parking Identification Card	79
	Electronic Title and Registration	80
	Heavy Vehicle Registration & Titling	81
	Involuntary Transfer	81

License Plates Issued	82
License Plates & Renewal Stickers	84
Online Registration Renewal	85
Personalized License Plate	86
Traffic Violation & Registration Program (TV&RP)	88
Vehicle Emission Inspection Program (I/M)	89
Plate/Registration/Vehicle Type Abbreviations	90
Vehicles Registered by County	93
Vehicles Registered by Year	95

Accidents

Generally, law enforcement agencies investigate and file the written reports with the DOT. In those reportable accidents/crashes where an enforcement agency does not investigate and/or file a report, the people involved are required to file one. Go to this site to complete your report: Crash Reporting

The Division of Motor Vehicles (DMV) no longer manages traffic accident/crash reporting.

Please contact:

Crash Records Unit Phone (608) 266-8753

Email: <u>DSPTrafficCrashes@dot.wi.gov</u>

2018 Safety Responsibility Program Results *

The Wisconsin Safety Responsibility Law requires all motorists involved in reportable crashes to submit evidence to the DMV of their financial ability to pay for damages they caused in the crash. A crash is reportable if there is injury or death, if there is \$200 or more damage to government property (except a government owned vehicle), or if there is \$1,000 or more in damages to any one person's property (including government owned vehicles). In 2018 there were 3,740 claims made against 5,584 uninsured drivers and/or owners exceeding \$20.0 million in damages.

2018 - Safety Responsibility (SR) Claims by Type of Claim and Amounts

Claim	Total	Total
Type	Claims	Amount
Fatalities	2	\$34,270
Personal Injuries	18	\$216,565
Property Damage	372	\$1,535,791
Vehicle Damage	3,348	\$18,255,041
Total	3,740	\$20,041,667

A claim is verification of damages or injuries filed against an uninsured negligent driver and/or vehicle owner resulting from a crash. The claim amount includes estimated court costs.

2018 - Motorists Subject to SR Law

5,584	Notices of Suspension were sent to the drivers and owners of vehicles in 2018. In many crashes, the drivers and owners were different persons.
1,328	(24%) Responded to the Notice of Suspension by settling the claims prior to suspension.
87	Posted the required security deposit.
3,018	Drivers and owners failed to comply with the requirements given on the Notice of Suspension and their operating and registration privileges were suspended.
1,251	Suspended motorists complied with the Safety Responsibility requirements after the Suspension Orders were entered.
1,295	Motorists accepted the one-year suspension of privileges.
1,710	Drivers and owners were still withdrawn as of January 21, 2019.

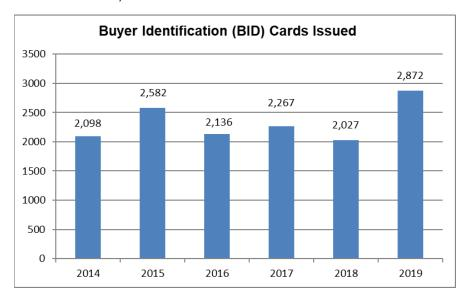
Out of 240,780 vehicles involved in reportable crashes in 2018, only 0.6% were uninsured, failed to pay for the damages and accepted a one-year suspension of privileges.

^{*}Insured parties have up to one year after the crash to file under the SR law, therefore 2018 is the latest year for which full SR program results are available.

Dealers

Buyer Identification Card

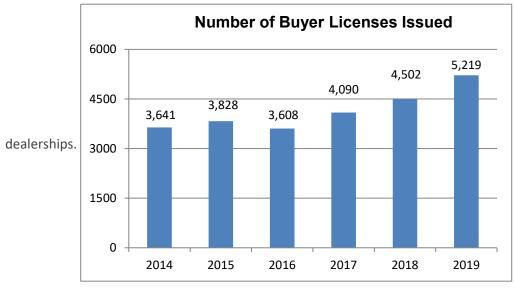
A Salvage Buyer Identification (BID) card permits the holder to attend salvage auction pools. DMV licenses persons who want to purchase damaged motor vehicles from motor vehicle salvage pools. The BID card holder must be an employee of a licensed dealer and may hold BID cards for more than one dealer at a time.



Source: Bureau of Vehicle Services\Dealer and Agent\Business and Customer Services Unit Work Statistics

Buyer Licenses Issued

A buyer's license allows the holder to bid on and purchase vehicles at wholesale motor vehicle auctions or

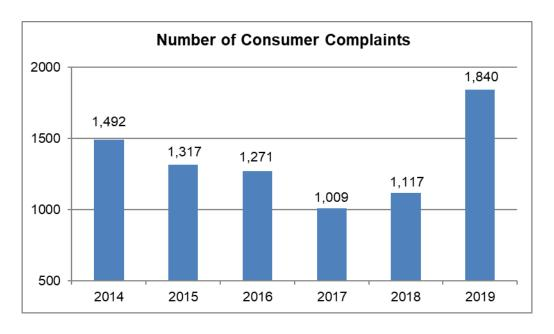


Source: Bureau of Vehicle Services\Dealer and Agent\Business and Customer Services Unit Work Statistics

Buyer's License Implemented in 2004

Consumer Complaints

If a consumer has a problem with a vehicle purchased or leased from a Wisconsin dealer, DMV staff may be able to help.



Source: BVS\DA\Field Investigation Unit Work Statistics

Dealer Inspections Completed

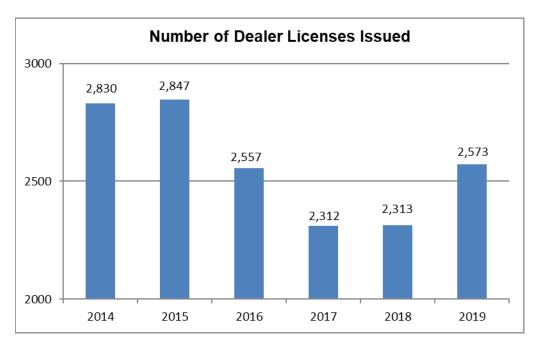
DMV staff perform on-site dealership inspections to provide education; evaluate compliance with trade practices, record-keeping and business facility laws; and to resolve consumer complaints.



Source: BVS\DA\Field Investigation Unit Work Statistics

Dealer Licenses Issued

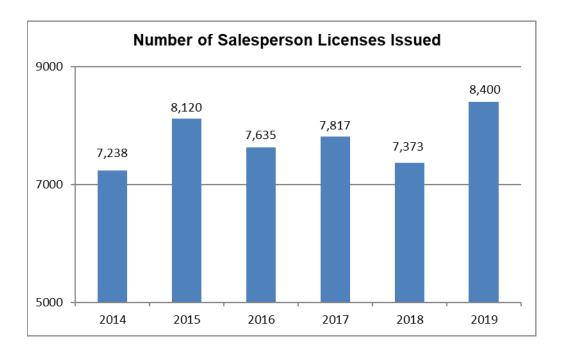
A retail dealer license is required to sell or lease vehicles to the general public.



Source: BVS\DA\Business and Customer Services Unit Work Statistics

Salesperson Licenses Issued

A salesperson license is required to sell vehicles to the public as an employee of a retail dealer or recreational vehicle dealer.



Source: BVS\DA\Business and Customer Services Unit Work Statistics

Bureau of Vehicle Services

Dealer and Agent Section

Dealer Licensing Unit

(608) 266-1425

Email: dealerlicensingunit@dot.wi.gov

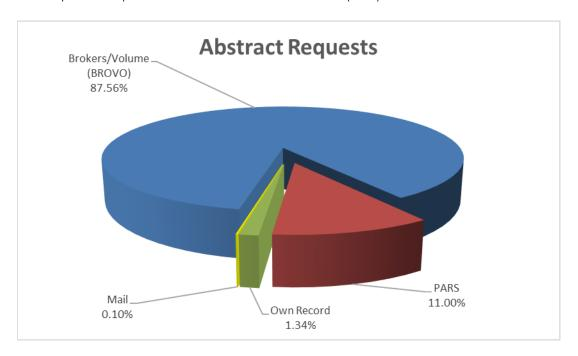
Drivers

Abstracts

Driver record abstracts are computer-generated copies of DMV's driver records. Most driver record entries are retained for the preceding five years; however, certain convictions can result in a driver record being retained indefinitely.

Driver records can be requested in any of several different ways:

- Public Abstract Request System (PARS)
- Purchase Your Own Record Online or by Mail
- Brokers/Volume (BROVO) account holders are authorized under contract to receive driver record
 information and provide it to eligible recipients, as required for their specific business needs and according
 to DPPA guidelines. BROVO account holders are required to maintain a con-tract, updated DPPA form and
 comply with background check requirements at specific intervals. The BROVO service is provided by
 WisDOT in partnership with Wisconsin Interactive Network (WIN).



Source: BDS\DMVCC Work Statistics

Bureau of Driver Services – DMV Communication Center (608) 266-2353

Email: Wisconsin DMV email service

Citations and Convictions

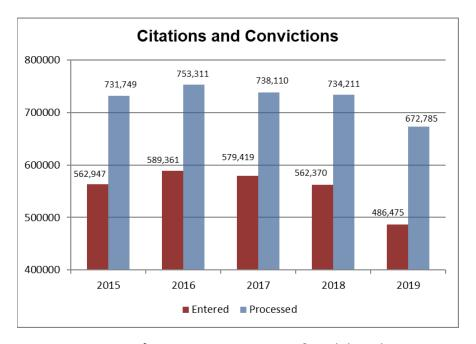
Citations: Enforcement officers issue traffic citations (tickets) to drivers for violations of traffic laws. Most citations are written on the Wisconsin Uniform Traffic Citation (UTC) form. Each citation must be resolved by a court action.

Convictions: Convictions result from a guilty plea or court finding of guilty when a person is cited for a traffic violation. When a court finds a driver guilty of a charge, the person usually pays a fine or forfeiture and is assessed demerit points on point assessable offenses.

The courts forward all citations to the DMV. The DMV is required to record convictions to establish a person's driving history. The DMV maintains this history of Wisconsin drivers to determine when license withdrawal is necessary. Some single convictions require that DMV withdraw a license. Other times a driver's accumulation of demerit points triggers an action.

Bureau of Driver Services DMV Communication Center (608) 266-2261

Email: Wisconsin DMV email service



Source: Bureau of Driver Services, Citations & Withdrawals Section

'Entered' means convictions were posted to the Driver Record.

'Processed' includes convictions posted to the Driver Record and those that do not post to the Driver Record. For example, tickets that are written to out-of-state drivers and to companies, or tickets that are dismissed or the driver was found not guilty, etc., still need to be sorted, stored electronically and processed because of UTC accountability issues.

Traffic Convictions Entered

Traffic Convictions Entered on Driver Record File January - December 2019

Rank		Charge	Quantity YTD	% of Total
		<u> </u>	,	
1	SI	Speeding Intermediate (11-19 over limit)	79,858	11.87%
2	OWS	Operating While Suspended	70,122	10.42%
3	CNI	Compulsory Insurance - No Insurance	58,517	8.70%
4	FFS	Failure to Fasten Seat Belt	41,654	6.19%
5	CNP	Compulsory Insurance - No Proof	41,244	6.13%
6	S	Speeding (1-10 over speed limit)	38,716	5.75%
7	UV	Unregistered Vehicle	35,714	5.31%
8	OWL	Operating w/o Driver License	29,034	4.32%
9	SE	Speeding Excess (20 or more over limit)	28,063	4.17%
10	FOS	Failure to Obey Traffic Sign or Signal	24,387	3.62%
11	OWI	Operating under influence intoxicant/controlled substance	23,803	3.54%
12	BAC	Blood Alcohol Concentration (prohibited)	16,599	2.47%
13	ORS	Operating while Registration Suspended (209)	15,095	2.24%
14	OAR	Operating After Revocation	14,333	2.13%
15	DS	Defective Speedometer	13,097	1.95%
16	FYR	Failure to Yield Right of Way	10,689	1.59%
17	LNP	License not on person	10,585	1.57%
18	ID	Inattentive Driving	7,768	1.15%
19	OT	Obstructing Traffic	7,573	1.13%
20	FTC	Following too Closely	6,864	1.02%
21	SVL	Signal Violation	6,611	0.98%
22	UAL	Underage Alcohol (207)	6,461	0.96%
23	IS	Imprudent Speed	6,324	0.94%
24	IP	Improper Plates	5,673	0.84%
25	FVC	Failure to Keep Vehicle Under Control	5,175	0.77%
26	DLT	Deviating from Lane of Traffic	4,710	0.70%
27	IL	No or improper lights	4,225	0.63%
28	IC	Implied Consent	3,419	0.51%
29	PAC	Prohibited Alcohol Concentration (212)	3,211	0.48%
30	VOR	Violation of Restriction	3,120	0.46%
31	PI	Passing Illegally	3,023	0.45%
32	IVO	Intoxicant in Vehicle - Operator	2,919	0.43%
33	TFC	Too Fast for Conditions	2,740	0.41%
34	ΙΤ	Illegal Turn	2,664	0.40%
35	DOF	Deface or Obstruct Official Sign	2,554	0.38%
36	FPS	Failure to Pay Support (205)	2,533	0.38%
37	CSR	Child Safety Restraint	2,436	0.36%

Traffic Convictions Entered on Driver Record File January - December 2019

R	ank	Charge	Quantity YTD	% of Total
38	FRA	Failure to Report Accident	2,349	0.35%
39	OV	Obstructed View or Control	2,238	0.33%
40	DWS	Driving on Wrong Side of Highway	1,898	0.28%
41	RPS	Restrictions on Parking and Stopping	1,891	0.28%
42	RD	Reckless Driving	1,832	0.27%
43	Т	Truancy	1,647	0.24%
44	ВІ	Backing Illegally	1,457	0.22%
45	DSP	Duty Upon Striking property	1,373	0.20%
46	AEO	Attempt to Elude Officer	1,330	0.20%
47	IM	Improper Muffler	1,239	0.18%
48	FSU	Failure to Stop After Accident unattended vehicle	1,227	0.18%
49	FSB	Failure to Stop for School Bus	1,203	0.18%
50	JA	Juvenile Alcohol*	1,031	0.15%
51	POH	Parking on Highway	663	0.10%
52	FSA	Failure to Stop After Accident	619	0.09%
53	FNC	Failure to Notify of Address or Name Change	608	0.09%
54	IVP	Intoxicant in Vehicle - Passenger	513	0.08%
55	ΙE	Improper Equipment	503	0.07%
56	DOW	Driving over Walk	494	0.07%
57	PUP	Permitting Unauthorized Person to Operate	471	0.07%
58	D	Drug Conviction	423	0.06%
59	VUF	Vehicle Used in Commission of Felony	363	0.05%
60	IDT	Ignition/Immobilization Device Tampering	350	0.05%
61	TWD	Texting While Driving	330	0.05%
62	FTT	Failure to Transfer Title	322	0.05%
63	UAO	Underage Alcohol Operation**	303	0.05%
64	CDL	Commercial Deviating from Lane of Traffic	301	0.04%
65	IB	Improper Brakes	284	0.04%
66	CSI	Commercial Speeding Intermediate (15-19 over)	267	0.04%
67	FGS	Failure to Give Signal	254	0.04%
68	OII	Operating while Intoxicated Causing Injury	244	0.04%
69	SLL	Special Limitations on Load	237	0.04%
70	IIV	Intoxicant in Vehicle - Underage Person	212	0.03%
71	UID	Underage ID (208)	200	0.03%
72	CFC	Commercial Following too Closely	196	0.03%
73	CUL	Commercial Unlawful License	189	0.03%
74	DAT	Driving Against Traffic	172	0.03%
75	JCS	Juvenile Controlled Substances (under 17)	162	0.02%
76	IPW	Improper Use Phone While Driving in Work Zone	145	0.02%
77	FDL	Failure to Dim Lights	141	0.02%

Traffic Convictions Entered on Driver Record File January - December 2019

R	ank	Charge	Quantity YTD	% of Total
78	CFA	Commercial Failure to Appear (out-of-state only)	124	0.02%
79	CTU	Commercial Telephone Use While Driving	124	0.02%
80	R	Racing	111	0.02%
81	UA	Unnecessary Acceleration	106	0.02%
82	CFP	Commercial Failure to Pay (out-of-state only)	88	0.01%
83	DDH	Driving on Divided Highway	78	0.01%
84	CTF	Commercial Too Fast for Conditions	65	0.01%
85	MDO	Miscellaneous Driving Offenses (204)	65	0.01%
86	CPI	Commercial Passing Illegally	61	0.01%
87	CIS	Commercial Imprudent Speed	54	0.01%
88	FYL	Flashing Yellow Violation	53	0.01%
89	UN	Unnecessary noise	51	0.01%
90	CWI	Commercial Operating while Intoxicated	49	0.01%
91	LH	Littering highway	49	0.01%
92	NH	Negligent Homicide	45	0.01%
93	CSE	Commercial Speeding Excess (20 or more over)	44	0.01%
94	GBH	Great Bodily Harm	41	0.01%
95	TPV	Transporting Person or Vehicle Illegally	38	0.01%
96	FA	Falsified Application	33	0.00%
97	NHI	Negligent Homicide Intoxicated	33	0.00%
98	CD	Careless Driving (out-of-state only)	30	0.00%
99	CDS	Comm. Duty upon Striking Property	29	0.00%
100	UTD	Use Telephone While Driving with Probationary/Instructional Permit	26	0.00%
101	CCD	Commercial Careless Driving (out-of-state only)	20	0.00%
102	OSO	Operating while Out of Service	15	0.00%
103	FAR	Falsified Accident Report	13	0.00%
104	MSC	Miscellaneous	12	0.00%
105	FEM	Following Emergency Vehicle	11	0.00%
106	CRD	Commercial Reckless Driving	10	0.00%
107	CFR	Commercial Failure to Report Accident	9	0.00%
108	CFU	Comm. Failure to Stop after Accident (unattended Veh)	9	0.00%
109	CAC	Commercial Admin. Suspension	8	0.00%
110	TCC	Transporting Children in Cargo Area of Motor Vehicle	8	0.00%
111	COO	Commercial 0.0 -Not-a-Drop	7	0.00%
112	PLS	Projecting Loads on Side of Vehicle	7	0.00%
113	RVL	Roadway Violation	7	0.00%
114	SOL	Surrender of License upon Cancellation Revocation or Suspension	7	0.00%
115	CIC	Commercial Implied Consent	6	0.00%
116	CNC	Commercial Failure to Comply (out-of-state only)	6	0.00%
117	OCS	Operating while Intoxicated-Controlled Substance	6	0.00%

Traffic Convictions Entered on Driver Record File January - December 2019

R	Rank Charge		Quantity YTD	% of Total
118	RRP	Reproducing Evidence of Registration Prohibited	5	0.00%
119	CPB	Commercial Possession of Intoxicant Beverage	4	0.00%
120	FD	Found Delinquent	3	0.00%
121	OML	Operating with Multiple Licenses	3	0.00%
122	CIN	Commercial Implied Consent-not-a-drop	2	0.00%
123	JID	Juvenile ID	2	0.00%
124	OWD	Operating while Disqualified	2	0.00%
125	RRF	Railroad Failure to Stop	2	0.00%
126	RRG	Railroad Grade Violation	2	0.00%
127	CFH	Crossing Fire Hose	1	0.00%
128	HFR	Hazardous Commercial Failure to Report Accident	1	0.00%
129	HWI	Hazardous Commercial Operating while Intoxicated	1	0.00%
130	ICU	Implied Consent Underage	1	0.00%
131	IR	Illegal Riding	1	0.00%
132	IUC	Insufficient Undercarriage Clearance	1	0.00%
133	IUL	Illegal use of Operator's License	1	0.00%
134	RRS	Railroad Sign Violation	1	0.00%
		672,785		

^{*} Under the legal drinking age (under 21); violation under Chapter 48 & 125

Source: TSO Job -- CVCNTMTH

^{**} Under 21 years of age; not-a-drop, Statute 346.63(2m)

^{***} Note: This report only includes convictions entered on the driving record

Driver License

A driver license is evidence of authority to operate a motor vehicle. The two types of driver licenses are probationary or regular.

Bureau of Driver Services

(608) 266-2353

Email: <u>Wisconsin DMV email service</u> Internet: Driver License ID Card Guide

License fees in 2019 are: \$35 Non-Commercial Driver License Instruction permit \$32 Motorcycle instruction permit Driving skills exam Auto (Class D) \$15 Motorcycle (Class M) \$15 Original Probationary or Regular License \$28 Auto (Class D) Motorcycle (Class M) \$22 Renewal License –8 year \$34 Auto (Class D) Motorcycle (Class M) \$18 \$42 Auto and Motorcycle (Class D/M) **Commercial Driver License** Instruction permit \$30 Driving skills exam - Class A, B, C (except school bus) \$20 School bus skills exam - Class B, C, D \$15 Original or Renewal License (Classes A, B and/or C with or without endorsements \$74 \$5 Add Class(es) to existing license (cost is for each class added, with an additional \$10 Federal Verification fee) HME-TSA Assessment Fee \$34 (this is in addition to the Regular Renewal fee, Duplicate fee, etc. which would include the \$10. The only time it would be \$44 would be for a HazMat renewal application) \$5 Add Endorsements (each) to existing license Lift (No CMV operation in interstate commerce) restriction \$14 Lift (No CMV operation with air brakes) restriction \$14

Commercial Driver License (CDL)

A commercial driver license (CDL) is required for anyone operating a vehicle that:

- Weighs over 26,000 pounds. To determine the weight of the vehicle, use the highest of the following weights:
 - o manufacturer's gross vehicle weight rating (GVWR)
 - o manufacturer's gross combination weight rating (GCWR)
 - actual weight
 - registered weight
- Carries hazardous materials that require placarding under federal law. (Placarding requirements are found in <u>Title 49</u>, <u>Code of Federal Motor Carrier Safety Regulations</u>, part 397.)
- Is designed or used to carry 16 or more persons including the driver.

Class A, B, & C Drivers Licensed by County

	Valid (1)	Withdrawn (2)	Total (1) and (2)	Expired (3)
ADAMS	1,332	680	2,012	92
ASHLAND	851	390	1,241	37
BARRON	2,838	1,219	4,057	185
BAYFIELD	805	396	1,201	61
BROWN	7,754	4,169	11,923	555
BUFFALO	1,040	367	1,407	56
BURNETT	930	448	1,378	59
CALUMET	1,945	791	2,736	61
CHIPPEWA	3,794	1,553	5,347	155
CLARK	2,266	812	3,078	82
COLUMBIA	2,936	1,391	4,327	137
CRAWFORD	825	358	1,183	45
DANE	9,572	5,377	14,949	1,177
DODGE	4,527	1,804	6,331	210
DOOR	1,175	558	1,733	44
DOUGLAS	1,937	1,078	3,015	247
DUNN	2,382	907	3,289	122
EAU CLAIRE	3,287	1,677	4,964	214
FLORENCE	, 326	160	486	28
FOND DU LAC	4,465	1,914	6,379	227
FOREST	639	344	983	37
GRANT	2,629	1,092	3,721	141
GREEN	2,091	812	2,903	78
GREEN LAKE	1,174	475	1,649	47
IOWA	1,410	559	1,969	52
IRON	402	176	578	32
JACKSON	1,259	580	1,839	79
JEFFERSON	3,589	1,632	5,221	170
JUNEAU	1,563	731	2,294	103
KENOSHA	5,058	2,296	7,354	605
KEWAUNEE	1,331	396	1,727	24
LA CROSSE	3,479	1,856	5,335	220
LAFAYETTE	1,183	423	1,606	55
LANGLADE	1,277	602	1,879	63
LINCOLN	1,580	773	2,353	71
MANITOWOC	3,430	1,490	4,920	148
MARATHON	5,632	2,629	8,261	273
MARINETTE	2,033	1,190	3,223	135
MARQUETTE	932	477	1,409	49
MENOMINEE	121	90	211	18
MILWAUKEE	20,017	11,354	31,371	3,808
MONROE	2,540	1,082	3,622	131
OCONTO	2,452	1,086	3,538	97
ONEIDA	1,746	1,019	2,765	94
OUTAGAMIE	6,352	3,230	9,582	345
	,	•	•	

	Valid (1)	Withdrawn (2)	Total (1) and (2)	Expired (3)
OZAUKEE	1,915	968	2,883	101
PEPIN	553	210	763	28
PIERCE	2,063	750	2,813	150
POLK	2,376	1,063	3,439	162
PORTAGE	3,006	1,312	4,318	165
PRICE	930	444	1,374	32
RACINE	6,267	3,159	9,426	605
RICHLAND	895	401	1,296	37
ROCK	5,490	3,049	8,539	529
RUSK	1,024	440	1,464	55
SAUK	2,981	1,505	4,486	158
SAWYER	747	480	1,227	77
SHAWANO	2,450	1,093	3,543	100
SHEBOYGAN	3,510	1,599	5,109	209
ST. CROIX	3,684	1,466	5,150	249
TAYLOR	1,678	504	2,182	48
TREMPEALEAU	1,879	735	2,614	75
UNKNOWN	3,865	2,150	6,015	187
VERNON	1,773	763	2,536	68
VILAS	1,023	610	1,633	45
WALWORTH	3,846	1,764	5,610	314
WASHBURN	990	505	1,495	74
WASHINGTON	4,900	2,227	7,127	222
WAUKESHA	8,559	5,134	13,693	590
WAUPACA	2,619	1,227	3,846	141
WAUSHARA	1,547	675	2,222	71
WINNEBAGO	4,776	2,913	7,689	313
WOOD	3,452	1,674	5,126	190
Total	207,704	101,263	308,967	15,664

(1) Valid

Number of Valid D and Probationary License Holders by County Excludes Revoked/Suspended/Canceled/Surrendered/Disqualified and Expired

(2) Withdrawn

Number of Revoked/Suspended/Canceled/Surrendered/Disqualified by County Excludes Expired Licenses

(3) Expired

Number of Expired Licenses That Are Less Than One Year Expired, by County

Source: Bureau of Drivers Services, Report YRENDDL

Commercial Driver License Statistics --- Endorsements

S (School Bus) & P (Passenger Vehicle)

J	3 (School Bus) & Fig. assenger vehicle)									
Birth		PΕ	Indorseme		S Endorsements			S & P Endorsements		
Year	Age	Male	Female	Total	Male	Female	Total	Male	Female	Total
2001	18	11	6	17	7	3	10	7	3	10
2000	19	24	4	28	11	3	14	11	3	14
1999	20	45	12	57	23	6	29	23	6	29
1998	21	52	24	76	28	19	47	28	19	47
1997	22	76	37	113	34	28	62	34	28	62
1996	23	85	46	131	50	36	86	50	36	86
1995	24	112	78	190	58	59	117	58	59	117
1994	25	116	95	211	57	76	133	57	76	133
1993	26	138	114	252	65	79	144	65	79	144
1992	27	154	121	275	81	89	170	81	89	170
1991	28	196	148	344	73	108	181	73	108	181
1990	29	171	144	315	66	108	174	66	108	174
1989	30	198	178	376	85	125	210	85	125	210
1988	31	220	173	393	78	117	195	78	117	195
1987	32	215	171	386	71	108	179	71	107	178
1986	33	217	183	400	77	118	195	76	118	194
1985	34	242	196	438	90	137	227	90	136	226
1984	35	256	182	438	89	121	210	89	121	210
1983	36	250	193	443	98	137	235	98	137	235
1982	37	262	184	446	92	117	209	91	117	208
1981	38	278	223	501	85	139	224	85	139	224
1980	39	299	210	509	99	127	226	99	127	226
1979	40	335	231	566	118	138	256	117	137	254
1978	41	316	219	535	98	133	231	98	132	230
1977	42	376	204	580	135	121	256	134	121	255
1976	43	380	215	595	133	126	259	133	126	259
1975	44	361	231	592	104	139	243	104	139	243
1974	45	421	231	652	114	110	224	114	110	224
1973	46	408	265	673	123	159	282	123	157	280
1972	47	502	262	764	139	126	265	139	126	265
1971	48	532	273	805	151	130	281	150	130	280
1970	49	538	299	837	149	160	309	149	159	308
1969	50	534	263	797	164	149	313	164	149	313
1968	51	531	264	795	141	142	283	141	142	283
1967	52	631	284	915	184	146	330	184	146	330
1966	53	584	310	894	149	158	307	149	155	304
1965	54	586	250	836	180	138	318	180	138	318
1964	55	649	271	920	215	144	359	215	144	359
1963	56	717	324	1,041	243	179	422	243	178	421

2019 Facts and Figures

Birth		PΕ	indorseme	nts	SE	ndorseme	nts	S & F	P Endorsem	ents
Year	Age	Male	Female	Total	Male	Female	Total	Male	Female	Total
1962	57	755	318	1,073	241	174	415	241	174	415
1961	58	763	318	1,081	266	177	443	265	176	441
1960	59	743	286	1,029	257	163	420	257	163	420
1959	60	766	243	1,009	278	144	422	278	144	422
1958	61	745	232	977	294	134	428	294	133	427
1957	62	755	250	1,005	291	151	442	291	151	442
1956	63	787	219	1,006	301	133	434	301	133	434
1955	64	775	195	970	306	112	418	306	112	418
1954	65	703	157	860	301	88	389	301	88	389
1953	66	692	159	851	270	96	366	270	95	365
1952	67	717	131	848	297	65	362	296	65	361
1951	68	645	105	750	287	64	351	287	64	351
1950	69	520	102	622	230	63	293	230	63	293
1949	70	458	67	525	197	36	233	197	36	233
1948	71	425	61	486	171	35	206	171	35	206
1947	72	366	56	422	144	30	174	144	30	174
1946	73	303	41	344	112	20	132	112	20	132
1945	74	235	40	275	88	19	107	88	19	107
1944	75	227	29	256	84	15	99	84	15	99
1943	76	222	27	249	85	14	99	85	14	99
1942	77	195	24	219	77	12	89	77	12	89
1941	78	151	17	168	57	11	68	57	11	68
1940	79	107	14	121	36	7	43	36	7	43
1939	80	98	7	105	42	0	42	42	1	43
1938	81	76	6	82	21	3	24	21	3	24
1937	82	56	10	66	20	4	24	20	4	24
1936	83	47	4	51	18	2	20	18	2	20
1935	84	33	5	38	14	2	16	14	2	16
1934	85	29	0	29	10	0	10	10	0	10
1933	86	19	0	19	7	0	7	7	0	7
1932	87	10	0	10	0	0	0	1	0	1
1931	88	7	0	7	3	0	3	3	0	3
1930	89	6	0	6	0	0	0	1	0	1
1929	90	4	0	4	0	0	0	1	0	1
Total		24,458	10,241	34,699	8,762	6,032	14,794	8,758	6,019	14,777

Data shown reflects counts for the number of Valid and unexpired endorsements as of 12/01/19.

This data reflects the number of endorsements and not the number of drivers who hold these endorsements since drivers can hold multiple endorsements.

Source: Bureau of Drivers Services

Report: YRNDORS

CDL Instructions Permits are excluded.

Commercial Driver License Statistics --- Endorsements H (Hazardous Materials), N (Tank Vehicle) & T (Double/Triple Trailers)

Birth		НЕ	indorseme	nts	N E	ndorsemei			Endorseme	
Year	Age	Male	Female	Total	Male	Female	Total	Male	Female	Total
2001	18	0	0	0	59	0	59	9	0	9
2000	19	7	0	7	134	7	141	29	0	29
1999	20	12	0	12	247	7	254	50	2	52
1998	21	31	0	31	326	6	332	60	0	60
1997	22	55	4	59	384	9	393	71	4	75
1996	23	54	5	59	504	18	522	95	7	102
1995	24	100	4	104	532	18	550	130	3	133
1994	25	135	4	139	661	23	684	145	4	149
1993	26	148	4	152	731	22	753	177	6	183
1992	27	150	2	152	814	24	838	209	8	217
1991	28	197	6	203	901	21	922	236	8	244
1990	29	183	10	193	890	30	920	231	9	240
1989	30	216	8	224	964	23	987	276	10	286
1988	31	216	8	224	1,050	27	1,077	324	13	337
1987	32	177	5	182	1,045	25	1,070	262	10	272
1986	33	232	6	238	1,160	27	1,187	317	13	330
1985	34	257	11	268	1,275	27	1,302	378	5	383
1984	35	228	5	233	1,354	30	1,384	400	6	406
1983	36	282	6	288	1,333	38	1,371	388	10	398
1982	37	245	7	252	1,374	29	1,403	399	10	409
1981	38	286	9	295	1,476	47	1,523	430	13	443
1980	39	289	8	297	1,522	38	1,560	511	16	527
1979	40	298	14	312	1,601	52	1,653	483	21	504
1978	41	301	8	309	1,565	54	1,619	482	17	499
1977	42	341	9	350	1,648	52	1,700	554	17	571
1976	43	312	13	325	1,601	50	1,651	578	19	597
1975	44	317	14	331	1,673	61	1,734	597	27	624
1974	45	338	15	353	1,796	58	1,854	665	25	690
1973	46	348	13	361	1,757	59	1,816	615	29	644
1972	47	362	6	368	2,031	51	2,082	742	29	771
1971	48	458	10	468	2,175	71	2,246	817	34	851
1970	49	460	13	473	2,401	86	2,487	931	23	954

Birth		H F	ndorseme	nts	N F	ndorseme	nts	ТБ	ndorseme	ents	
Year	Age	Male	Female	Total	Male	Female	Total	Male	Female	Total	
1969	50	441	15	456	2,288	89	2,377	890	44	934	
1968	51	468	25	493	2,316	95	2,411	933	41	974	
1967	52	460	14	474	2,511	86	2,597	1,099	37	1,136	
1966	53	509	16	525	2,680	79	2,759	1,137	42	1,179	
1965	54	524	23	547	2,689	84	2,773	1,140	41	1,181	
1964	55	544	14	558	2,928	101	3,029	1,248	42	1,290	
1963	56	555	24	579	3,025	97	3,122	1,305	38	1,343	
1962	57	629	17	646	3,158	95	3,253	1,383	49	1,432	
1961	58	571	16	587	3,101	91	3,192	1,320	43	1,363	
1960	59	535	12	547	3,153	75	3,228	1,396	26	1,422	
1959	60	537	16	553	3,027	69	3,096	1,318	29	1,347	
1958	61	509	9	518	2,834	67	2,901	1,239	28	1,267	
1957	62	494	11	505	2,802	76	2,878	1,294	37	1,331	
1956	63	402	3	405	2,688	64	2,752	1,245	30	1,275	
1955	64	354	6	360	2,526	54	2,580	1,205	34	1,239	
1954	65	303	4	307	2,304	45	2,349	1,081	28	1,109	
1953	66	275	6	281	2,095	42	2,137	1,029	30	1,059	
1952	67	182	4	186	2,023	32	2,055	936	18	954	
1951	68	124	0	124	1,704	35	1,739	860	22	882	
1950	69	105	3	108	1,392	24	1,416	685	17	702	
1949	70	94	0	94	1,231	18	1,249	630	10	640	
1948	71	66	0	66	1,054	18	1,072	516	11	527	
1947	72	47	0	47	1,006	17	1,023	507	11	518	
1946	73	37	2	39	786	11	797	390	8	398	
1945	74	35	0	35	645	12	657	329	9	338	
1944	75	16	0	16	571	10	581	302	7	309	
1943	76	25	0	25	593	12	605	314	8	322	
1942	77	16	0	16	486	6	492	266	6	272	
1941	78	10	0	10	395	6	401	226	5	231	
1940	79	5	0	5	303	3	306	160	2	162	
1939	80	4	0	4	246	2	248	123	3	126	
1938	81	4	0	4	187	2	189	101	0	101	
1937	82	5	0	5	141	2	143	74	0	74	
1936	83	2	0	2	111	0	111	49	0	49	
1935	84	0	0	0	81	2	83	33	0	33	

Birth		H E	ndorseme	nts	N E	ndorseme	nts	T E	Endorseme	ents
Year	Age	Male	Female	Total	Male	Female	Total	Male	Female	Total
1934	85	3	0	3	72	0	72	39	0	39
1933	86	0	0	0	34	0	34	11	0	11
1932	87	0	0	0	30	0	30	11	0	11
1931	88	0	0	0	21	0	21	8	0	8
1930	89	0	0	0	15	0	15	6	0	6
1929	90	0	0	0	12	0	12	5		5
1928	91	0	0	0	10	0	10	4	0	4
1927	92	0	0	0	4	0	4	0	0	0
Total		15,925	467	16,392	96,262	2,611	98,873	38,438	1,154	39,592

Footnote: Data shown reflects counts for the number of Valid and unexpired endorsements as of 12/01/19. CDL Instructions Permits are excluded.

This data reflects the number of endorsements and not the number of drivers who hold these endorsements since drivers can hold multiple endorsements.

Source: Bureau of Drivers Services

Report: YRNDORS

Instructio	n Per	mit Sta	tistics							
			Commerci	al		Regular			Motorcyc	le
			CDLI			REGI			CYCI	
Birth	۸	N 4 - 1 -	F	Tatal	N 4 - 1 -	Famala.	Tatal	N 4 - 1 -	F	Tatal
Year	Age	Male	Female	Total	Male	Female	Total	Male	Female	Total
2003	16	0	0	0	25,836	26,299	52,135	20	2	22
2002	17	0	0	0	5,029	4,687	9,716	84	2	86
2001	18	155	7	162	4,228	3,639	7,867	253	11	264
2000	19	226	11	237	3,085	2,882	5,967	516	42	558
1999	20	205	8	213	2,015	2,115	4,130	568	40	608
1998	21	241	18	259	1,602	1,820	3,422	532	45 25	577
1997	22	237	22	259	1,357	1,498	2,855	445	35	480
1996	23	242	17	259	1,101	1,312	2,413	482	38	520
1995	24	233	24	257	943	1,123	2,066	395	46	441
1994	25	219	39	258	873	1,052	1,925	402	38	440
1993	26	241	39	280	783	981	1,764	380	44	424
1992	27	216	24	240	707	882	1,589	354	33	387
1991	28	210	36	246	661	794	1,455	299	31	330
1990	29	176	32	208	631	784	1,415	254	41	295
1989	30	166	56	222	508	676	1,184	249	31	280
1988	31	161	31	192	479	634	1,113	229	36	265
1987	32	160	30	190	399	547	946	201	28	229
1986	33	151	27	178	393	498	891	198	23	221
1985	34	140	31	171	368	449	817	192	32	224
1984	35	142	27	169	359	391	750 705	195	17	212
1983	36	166	32	198	317	388	705	150	21	171
1982	37	137	33	170	254	315	569	172	21	193
1981	38	121	27	148	256	319	575 527	142	20	162
1980	39	126	22	148	237	300	537	149	28	177
1979	40	131	31	162	246	284	530	144	17 10	161
1978 1977	41 42	114 112	33 18	147	207	236 212	443	115 123	19 21	134
1976	43	94	23	130 117	202 154	196	414 350	104	20	144 124
1975	43 44	95	23	117	154	184	343	99	30	124
1973	45	84	23		158	160				
	46	79	20	107 99			318	110	32	142
1973					118	142	260	114	23	137
1972	47	98	27	125	140	152	292	100	18	118
1971	48	89	21	110	125	150	275	116	33	149
1970	49	98	16	114	140	145	285	137	25	162
1969	50 51	98	21	119	111	147	258	119	33	152
1968	51 52	81	25	106	103	128	231	107	36 35	143
1967	52 52	77 72	26	103	97	111	208	111	25	136
1966	53	73	20	93	89	91	180	111	27	138
1965	54	61	16	77	115	124	239	88	26	114

			Commerci	al		Regular			Motorcyc	 le
			CDLI	a.		REGI			CYCI	
Birth										
Year	Age	Male	Female	Total	Male	Female	Total	Male	Female	Total
1964	55	75	21	96	85	134	219	110	22	132
1963	56	67	20	87	105	124	229	83	25	108
1962	57	73	26	99	104	104	208	71	25	96
1961	58	71	14	85	69	104	173	70	20	90
1960	59	64	14	78	90	89	179	70	7	77
1959	60	49	13	62	48	67	115	56	9	65
1958	61	61	9	70	63	86	149	36	9	45
1957	62	44	6	50	49	57	106	45	8	53
1956	63	49	12	61	47	58	105	35	11	46
1955	64	31	4	35	58	43	101	34	10	44
1954	65	31	6	37	30	40	70	25	7	32
1953	66	33	7	40	30	45	75	37	5	42
1952	67	25	7	32	29	32	61	25	1	26
1951	68	25	3	28	31	39	70	16	2	18
1950	69	19	4	23	24	22	46	18	5	23
1949	70	13	1	14	20	15	35	6	2	8
1948	71	24	3	27	26	20	46	7	1	8
1947	72	11	2	13	17	16	33	7	1	8
1946	73	9	1	10	13	14	27	10	0	10
1945	74	4	0	4	14	10	24	7	1	8
1944	75	3	0	3	10	13	23	2	0	2
1943	76	7	0	7	9	14	23	2	0	2
1942	77	4	1	5	6	7	13	2	1	3
1941	78	3	1	4	6	11	17	3	1	4
1940	79	1	0	1	8	11	19	2	0	2
1939	80	4	0	4	7	11	18	4	1	5
1938	81	2	1	3	12	9	21	1	0	1
1937	82	0	0	0	8	9	17	1	0	1
1936	83	1	0	1	5	8	13	0	0	0
1935	84	0	0	0	6	3	9	0	0	0
1934	85	0	0	0	10	6	16	0	0	0
1933	86	0	0	0	4	6	10	1	0	1
1932	87	0	0	0	10	4	14	0	0	0
1931	88	0	0	0	4	5	9	0	0	0
1930	89	0	0	0	11	8	19	0	0	0
1929	90	0	0	0	3	0	3	1	0	1
1928	91	0	0	0	7	6	13	0	0	0
1927	92	0	0	0	1	2	3	0	0	0
1926	93	0	0	0	5	1	6	0	0	0
1925	94	0	0	0	1	1	2	0	0	0

			Commercia CDLI	al		Regular REGI			Motorcyc CYCI	le
Birth										
Year	Age	Male	Female	Total	Male	Female	Total	Male	Female	Total
1924	95	0	0	0	2	0	2	0	0	0
1923	96	0	0	0	0	1	1	0	0	0
Total		6,258	1,111	7,369	55,672	58,102	113,774	9,346	1,264	10,610

Footnote: Commercial and Regular instruction permit statistics include all types of status except those which expired prior to 12/01/19.

Motorcycle instruction permit statistics include all types of status except those which expired prior to 06/01/19 (due to seasonal nature of this license type)

Source: Bureau of Drivers Services

Report: YRIPRMIT

Commercial Driving School

A driver training school teaches students to operate a motor vehicle. DMV licenses schools and instructors and inspects them to ensure they continue to meet licensing requirements. There are 177 licensed driving schools employing 846 instructors.

Bureaus of Driver Services Qualifications and Issuance Section (608) 264-7495

Email: dotdrvrtrnschool@dot.wi.gov

Motorcycle License

A motorcycle is a motor vehicle designed and built to have no more than three wheels. It must have its own power source capable of speeds more than 30 mph with a 150-pound rider, under ideal road conditions.

For questions, contact: Bureau of Driver Services Driver Information Section (608) 266-2261

Email: Wisconsin DMV email service

Motorcycle License Class M Statistics

		Pr	obationary	1		Regular	
Birth Year	Age	Male	Female	Total	Male	Female	Total
2003	16	80	7	87	0	0	0
2003	17	331	36	367	0	0	0
2002	18	604	64	668	8	1	9
2000	19	102	21	123	771	98	869
1999	20	48	7	55	1,246	178	1,424
1998	21	29	7	36	1,528	215	1,743
1997	22	21	5	26	1,883	285	2,168
1996	23	8	0	8	2,299	386	2,685
1995	24	8	0	8	2,645	450	3,095
1994	25	5	2	7	3,026	526	3,552
1993	26	5	0	5	3,352	612	3,964
1992	27	5	2	7	3,462	609	4,071
1991	28	5	1	6	3,902	762	4,664
1990	29	4	0	4	4,226	797	5,023
1989	30	2	1	3	4,686	874	5,560
1988	31	4	0	4	4,787	944	5,731
1987	32	2	2	4	5,006	1,028	6,034
1986	33	4	1	5	5,215	1,026	6,241
1985	34	3	0	3	5,265	1,020	6,285
1984	35	1	0	1	5,246	1,030	6,276
1983	36	3	0	3	5,368	1,090	6,458
1982	37	5	0	5	5,655	1,162	6,817
1981	38	7	1	8	5,654	1,333	6,987
1980	39	3	0	3	5,980	1,293	7,273
1979	40	0	1	1	6,178	1,391	7,569
1978	41	3	0	3	5,967	1,380	7,347
1977	42	4	0	4	6,148	1,476	7,624
1976	43	2	0	2	6,168	1,478	7,646
1975	44	1	0	1	6,592	1,569	8,161
1974	45	1	0	1	6,915	1,586	8,501
1973	46	3	0	3	6,704	1,648	8,352
1972	47	4	0	4	7,446	1,726	9,172
1971	48	1	0	1	8,364	1,994	10,358
1970	49	0	0	0	9,362	2,213	11,575
1969	50	0	0	0	9,098	2,137	11,235
1968	51	1	0	1	9,594	2,151	11,745
1967	52	0	0	0	10,210	2,311	12,521
1966	53	2	0	2	10,993	2,407	13,400
1965	54	2	0	2	11,346	2,442	13,788
1964	55	2	0	2	12,731	2,749	15,480

D: wth		Pr	obationary			Regular	
Birth Year	Age	Male	Female	Total	Male	Female	Total
1963	56	1	0	1	13,121	2,701	15,822
1962	57	1	0	1	13,543	2,813	16,356
1961	58	0	0	0	13,994	2,696	16,690
1960	59	1	0	1	14,114	2,590	16,704
1959	60	0	0	0	14,170	2,440	16,610
1958	61	1	0	1	14,015	2,342	16,357
1957	62	2	0	2	14,071	2,264	16,335
1956	63	0	0	0	13,654	2,060	15,714
1955	64	0	0	0	13,126	1,951	15,077
1954	65	0	0	0	13,007	1,873	14,880
1953	66	2	0	2	11,883	1,633	13,516
1952	67	0	0	0	11,301	1,477	12,778
1951	68	0	0	0	10,845	1,264	12,109
1950	69	0	0	0	9,691	1,110	10,801
1949	70	0	0	0	8,972	1,077	10,049
1948	71	0	0	0	8,174	933	9,107
1947	72	0	0	0	7,672	803	8,475
1946	73	0	0	0	6,128	695	6,823
1945	74	0	0	0	4,799	531	5,330
1944	75	0	0	0	4,454	506	4,960
1943	76	0	0	0	4,248	422	4,670
1942	77	0	0	0	3,679	419	4,098
1941	78	0	0	0	3,039	266	3,305
1940	79	0	0	0	2,560	273	2,833
1939	80	0	0	0	2,169	186	2,355
1938	81	0	0	0	1,992	217	2,209
1937	82	0	0	0	1,709	141	1,850
1936	83	0	0	0	1,483	117	1,600
1935	84	0	0	0	1,283	108	1,391
1934	85	0	0	0	1,023	73	1,096
1933	86	0	0	0	866	69	935
1932	87	0	0	0	700	60	760
1931	88	0	0	0	602	44	646
1930	89	0	0	0	431	26	457
1929	90	0	0	0	338	15	353
1928	91	0	0	0	306	14	320
1927	92	0	0	0	229	20	249
1926	93	0	0	0	172	12	184
1925	94	0	0	0	100	5	105
1924	95	0	0	0	83	5	88
1923	96	0	0	0	58	1	59

		Pr	obationar	γ		Regular	
Birth							
Year	Age	Male	Female	Total	Male	Female	Total
1922	97	0	0	0	28	3	31
1921	98	0	0	0	14	0	14
1920	99	0	0	0	15	0	15
1919	100	0	0	0	6	0	6
1918	101	0	0	0	2	0	0
1915	104	0	0	0	1	0	1
Total		1,323	158	1,481	462,896	82,632	545,526

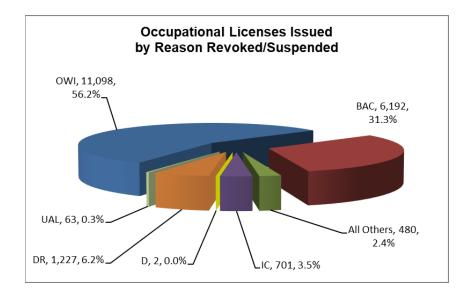
Footnote: Data shown reflects counts for the number Class M license holders and includes those drivers who were Revoked, Suspended, Canceled, Surrendered or Disqualified. Licenses which expired prior to 12/01/19 are not included.

Source: Bureau of Drivers Services

Report: YRMOTOR

Occupational License

An occupational license is a restricted license that allows a person to drive to and from work, school, church, and to meet the requirements of a driver safety plan.



BAC - Administrative Suspension

D - Drug Conviction, 17 years old or older on date of conviction

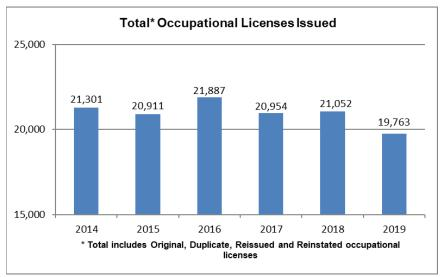
DR - Driver Record, Accumulation of Points

IC - Implied Consent

OWI - Operating under the influence of Intoxicant or Controlled Substance

UAL - Underage Alcohol

Source: Bureau of Driver Services, TSO Report OCCUPTNL



Source: Bureau of Driver Services, TSO Report OCCUPTNL

School Bus (S) endorsement

A School Bus Endorsement (S) is required for anyone operating a school bus to transport:

- Pupils to/from public and private schools (and in some instances vocational, technical and adult education programs)
- Pupils to/from curricular or extra-curricular school activities
- Pupils to/from religious instruction when school is in session
- Children (under 21) with exceptional needs to/from approved educational programs

Bureau of Driver Services

(608) 264-7447

Email: Wisconsin DMV email service

Driver License/ID Cards Issued

ID/Licenses Issued in 2019													
Туре	Jan	Feb	Mar	Apr	May	Jun	Jul	Aug	Sep	Oct	Nov	Dec	Year to Date
Photo Identification Card													
Original	2,922	3,069	4,212	4,001	3,969	4,618	4,580	4,539	3,378	3,790	2,995	2,994	44,997
Renewal	3,505	3,852	4,347	4,226	3,793	3,535	3,967	4,137	3,739	3,913	3,082	3,097	45,193
Duplicate	5,639	5,574	6,348	6,126	5,780	5,531	6,397	6,672	6,209	6,941	5,538	5,669	72,424
Regular Instruction Permit (Class D)													
Original	5,079	5,466	7,162	6,220	5,876	6,601	8,080	7,219	5,418	6,366	5,749	5,586	74,822
Renewal	1,542	1,784	2,698	2,428	2,407	2,860	3,023	3,002	2,165	2,138	1,608	1,505	27,160
Duplicate	295	292	328	342	302	328	382	365	320	347	273	315	3,889
Motorcycle Instruction Permit (Class M)													
Original	22	54	544	1,093	1,279	1,010	929	697	292	103	16	15	6,054
Renewal	37	82	779	1,227	902	677	440	282	141	53	11	17	4,648
Duplicate	0	0	0	0	3	4	5	6	4	2	0	1	25
Commercial Instruction Permit (Class ABC)													
Original	639	573	824	793	699	605	711	929	714	821	618	613	8,539
Renewal	358	335	453	445	337	339	334	438	380	451	349	325	4,544
Duplicate	22	26	38	33	35	35	29	35	29	43	31	31	387
Change of Authority	41	22	33	52	45	34	32	52	55	51	38	38	493
Probationary (Class DM)													
Original	5,689	4,907	6,162	6,410	7,062	6,344	7,890	7,770	6,855	6,940	5,769	6,121	77,919
Duplicate	1,171	1,090	1,273	1,196	1,075	1,297	1,434	1,493	1,171	1,268	1,107	1,233	14,808
Change of Authority	3	4	15	67	114	157	158	141	62	56	8	8	793

ID/Licenses Issued in 2019													
Туре	Jan	Feb	Mar	Apr	May	Jun	Jul	Aug	Sep	Oct	Nov	Dec	Year to Date
Regular (Class ABCDM)													
Original	10,273	7,140	10,206	8,339	9,874	9,734	10,695	13,241	8,446	8,914	7,838	8,800	113,500
Renewal	38,259	37,445	42,758	39,549	39,393	39,030	41,258	43,395	38,580	42,287	34,614	36,335	472,903
Duplicate	16,611	15,315	18,789	18,367	17,761	17,503	21,279	23,555	22,399	29,606	24,109	24,713	250,007
Change of Authority	778	686	996	1,767	2,404	2,084	1,868	1,909	1,590	1,450	929	914	17,375
Occupational (Class DM)													
Original	1,087	962	1,215	1,170	1,153	960	920	993	1,001	998	998	979	12,436
Duplicate	22	23	26	24	20	13	25	52	25	35	21	29	315
Moped Instruction Permit (Class D)													
Original	0	0	0	1	2	1	1	1	1	0	0	0	7
Renewal	0	0	0	1	0	1	0	0	0	0	0	0	2
Juvenile Instruction Permit (Class D)													
Original	0	0	0	0	0	0	0	0	0	0	0	0	0
Renewal	0	0	0	0	0	0	0	0	0	0	0	0	0
Duplicate	0	0	0	0	0	0	0	0	0	0	0	0	0
Juvenile Probationary (Class D)													
Original	0	0	0	0	0	0	0	0	0	0	0	0	0
Duplicate	0	0	0	0	0	0	0	0	0	0	0	0	0
Special Restricted Instruction Permit (Class D)													
Original	0	1	0	0	1	0	0	0	0	0	0	0	2
Renewal	0	0	0	0	0	0	0	1	0	0	0	0	1

ID/Licenses Issued in 2019													
Туре	Jan	Feb	Mar	Apr	May	Jun	Jul	Aug	Sep	Oct	Nov	Dec	Year to Date
Special Restricted (Class D)													
Original	1	0	0	0	0	0	0	1	0	0	0	0	2
Renewal	0	0	0	0	0	1	0	0	0	0	0	0	1
Duplicate	0	0	0	0	0	0	0	0	0	0	0	0	0
Totals													
Originals	25,712	22,172	30,325	28,027	29,915	29,873	33,806	35,390	26,105	27,932	23,983	25,038	338,278
Renewals	43,701	43,498	51,035	47,876	46,832	46,443	49,022	51,255	45,005	48,842	39,664	41,279	554,452
Duplicates	23,760	22,320	26,802	26,088	24,976	24,711	29,551	32,178	30,157	38,242	31,079	31,991	341,855
Change of Authority	822	712	1,044	1,886	2,563	2,275	2,058	2,102	1,707	1,557	975	960	18,661
*Original means first time issued: does not include reissued or issued after reinstatement													

Source: WISDOT/DMV-Bureau of Driver Services-Report No. P7913205

Drivers Licensed by County

a by county	Valid (1)	Withdrawn (2)	Total	Expired (3)
A D A A A G	45.622	444	(1) and (2)	274
ADAMS	15,632	444	16,076	374
ASHLAND	11,440	254	11,694	326
BARRON	35,681	759	36,440	808
BAYFIELD	12,210	245	12,455	268
BROWN	184,792	3,776	188,568	3,988
BUFFALO	10,326	127	10,453	224
BURNETT	13,402	222	13,624	342
CALUMET	34,464	394	34,858	522
CHIPPEWA	46,771	1,026	47,797	870
CLARK	21,633	325	21,958	355
COLUMBIA	43,048	998	44,046	723
CRAWFORD	11,691	220	11,911	226
DANE	382,999	6,391	389,390	11,823
DODGE	63,445	1,382	64,827	1,248
DOOR	24,020	315	24,335	489
DOUGLAS	32,147	835	32,982	1,055
DUNN	30,172	597	30,769	707
EAU CLAIRE	71,564	1,609	73,173	1,804
FLORENCE	3,799	58	3,857	87
FOND DU LAC	73,276	1,706	74,982	1,473
FOREST	6,842	210	7,052	191
GRANT	33,734	564	34,298	640
GREEN	27,754	426	28,180	510
GREEN LAKE	13,840	304	14,144	288
IOWA	18,024	295	18,319	291
IRON	4,942	60	5,002	104
JACKSON	13,900	406	14,306	305
JEFFERSON	60,278	1,261	61,539	1,130
JUNEAU	18,891	541	19,432	445
KENOSHA	118,494	2,926	121,420	3,069
KEWAUNEE	15,490	220	15,710	207
LA CROSSE	82,277	1,792	84,069	2,064
LAFAYETTE	11,746	189	11,935	212
LANGLADE	15,016	301	15,317	295
LINCOLN	22,001	407	22,408	422
MANITOWOC	59,522	1,074	60,596	1,180
MARATHON	100,892	1,839	102,731	1,917
MARINETTE	31,706	564	32,270	718
MARQUETTE	11,802	282	12,084	234
MENOMINEE	2,376	146	2,522	129
MILWAUKEE	552,538	23,140	575,678	20,802
MONROE	31,022	716	31,738	719
OCONTO	29,436	456	29,892	446
ONEIDA	30,054	430 487	30,541	621
ONLIDA	30,034	407	30,341	UZI

	Valid (1)	Withdrawn (2)	Total (1) and (2)	Expired (3)
OUTAGAMIE	142,106	2,314	144,420	2,517
OZAUKEE	70,962	801	71,763	1,358
PEPIN	5,380	88	5,468	96
PIERCE	30,996	384	31,380	754
POLK	35,459	537	35,996	802
PORTAGE	50,664	940	51,604	965
PRICE	11,154	186	11,340	205
RACINE	135,448	4,259	139,707	3,478
RICHLAND	11,510	265	11,775	235
ROCK	115,328	3,126	118,454	3,062
RUSK	10,778	215	10,993	201
SAUK	47,601	1,239	48,840	997
SAWYER	12,923	342	13,265	361
SHAWANO	29,864	649	30,513	574
SHEBOYGAN	83,607	1,762	85,369	1,677
ST. CROIX	70,656	820	71,476	1,537
TAYLOR	14,276	204	14,480	237
TREMPEALEAU	21,214	385	21,599	396
UNKNOWN	84,318	711	85,029	1,588
VERNON	20,973	346	21,319	371
VILAS	18,831	381	19,212	453
WALWORTH	76,113	1,476	77,589	1,824
WASHBURN	13,318	199	13,517	300
WASHINGTON	104,735	1,609	106,344	1,691
WAUKESHA	315,136	4,193	319,329	6,196
WAUPACA	39,246	772	40,018	772
WAUSHARA	17,798	390	18,188	332
WINNEBAGO	122,781	2,671	125,452	2,659
WOOD	55,733	1,096	56,829	1,071
Total	4,203,997	92,649	4,296,646	101,360

⁽¹⁾ Valid -- Number of Valid D and Probationary License Holders by County Excludes Revoked/Suspended/Canceled/Surrendered/Disqualified and Expired

(3) Expired -- Number of Expired Licenses That Are Less Than One Year Expired by County

Source: Bureau of Drivers Services, Report YRENDDL

⁽²⁾ Withdrawn -- Number of Revoked/Suspended/Canceled/Surrendered/Disqualified by County Excludes Expired Licenses

Drivers Licensed – Probationary

Birth			Valid (1)		W	/ithdrawn (2))	(Valid and Withdrawn)		
Year	Age	Male	Female	Total	Male	Female	Total	Male	Female	Total
2003	16	16,311	17,025	33,336	67	29	96	16,378	17,054	33,432
2002	17	23,313	23,340	46,653	284	162	446	23,597	23,502	47,099
2001	18	25,756	25,658	51,414	763	370	1,133	26,519	26,028	52,547
2000	19	7,754	6,889	14,643	541	305	846	8,295	7,194	15,489
1999	20	5,273	4,684	9,957	569	271	840	5,842	4,955	10,797
1998	21	3,060	3,097	6,157	380	206	586	3,440	3,303	6,743
1997	22	2,155	2,200	4,355	248	146	394	2,403	2,346	4,749
1996	23	1,466	1,514	2,980	201	144	345	1,667	1,658	3,325
1995	24	1,280	1,280	2,560	168	113	281	1,448	1,393	2,841
1994	25	1,186	1,139	2,325	162	91	253	1,348	1,230	2,578
1993	26	983	1,061	2,044	149	72	221	1,132	1,133	2,265
1992	27	965	942	1,907	125	105	230	1,090	1,047	2,137
1991	28	828	888	1,716	120	70	190	948	958	1,906
1990	29	818	786	1,604	103	62	165	921	848	1,769
1989	30	711	703	1,414	93	54	147	804	757	1,561
1988	31	690	646	1,336	83	50	133	773	696	1,469
1987	32	610	574	1,184	66	34	100	676	608	1,284
1986	33	539	555	1,094	70	37	107	609	592	1,201
1985	34	502	435	937	56	42	98	558	477	1,035
1984	35	448	371	819	44	17	61	492	388	880
1983	36	440	401	841	40	17	57	480	418	898
1982	37	365	315	680	29	12	41	394	327	721
1981	38	366	323	689	28	11	39	394	334	728
1980	39	366	250	616	34	10	44	400	260	660
1979	40	292	238	530	27	15	42	319	253	572
1978	41	264	235	499	17	11	28	281	246	527
1977	42	245	208	453	23	8	31	268	216	484
1976	43	174	184	358	14	4	18	188	188	376
1975	44	188	168	356	18	0	18	206	168	374
1974	45	204	131	335	13	5	18	217	136	353
1973	46	150	119	269	6	3	9	156	122	278
1972	47	159	129	288	9	1	10	168	130	298
1971	48	137	108	245	8	3	11	145	111	256
1970	49	141	101	242	12	6	18	153	107	260
1969	50	95	89	184	6	3	9	101	92	193
1968	51	98	71	169	12	2	14	110	73	183
1967	52	88	61	149	3	0	3	91	61	152
1966	53	91	52	143	5	3	8	96	55	151
1965	54	92	70	162	10	2	12	102	72	174
1964	55	81	65	146	4	2	6	85	67	152
1963	56	73	47	120	7	1	8	80	48	128
1962	57	66	56	122	4	1	5	70	57	127
1961	58	79	37	116	3	1	4	82	38	120
1960	59	78	44	122	6	2	8	84	46	130
1959	60	52	28	80	5	1	6	57	29	86
1958	61	54	25	79	0	0	0	54	25	79
1957	62	48	18	66	1	1	2	49	19	68

	Valid (1)				W	/ithdrawn (2)		(Valid and Withdrawn)		
Birth										
Year	Age	Male	Female	Total	Male	Female	Total	Male	Female	Total
1956	63	45	16	61	3	0	3	48	16	64
1955	64	38	18	56	1	0	1	39	18	57
1954	65	34	16	50	1	0	1	35	16	51
1953	66	29	7	36	0	0	0	29	7	36
1952	67	21	10	31	0	0	0	21	10	31
1951	68	24	4	28	2	1	3	26	5	31
1950	69	14	6	20	0	0	0	14	6	20
1949	70	10	2	12	0	0	0	10	2	12
1948	71	10	5	15	0	0	0	10	5	15
1947	72	9	2	11	0	0	0	9	2	11
1946	73	6	1	7	1	0	1	7	1	8
1945	74	11	3	14	0	0	0	11	3	14
1944	75	5	3	8	0	0	0	5	3	8
1943	76	2	1	3	0	1	1	2	2	4
1942	77	2	2	4	0	0	0	2	2	4
1941	78	1	0	1	0	0	0	1	0	1
1940	79	3	0	3	0	0	0	3	0	3
1939	80	1	0	1	0	0	0	1	0	1
1938	81	3	2	5	0	0	0	3	2	5
1937	82	0	0	0	0	0	0	0	0	0
1936	83	1	1	2	0	0	0	1	1	2
1928	91	0	0	0	0	0	0	0	0	0
1922	97	0	0	0	0	0	0	0	0	0
Total		99,403	97,459	196,862	4,644	2,507	7,151	104,047	99,966	204,013

(1) Valid

Number of Valid Probationary License Holders by Age and Sex Excludes Revoked/Suspended/Canceled/Surrendered/Disqualified and Expired

(2) Withdrawn

Number of Revoked/Suspended/Canceled/Surrendered/Disqualified by Age and Sex Excludes Expired Licenses

Source: Bureau of Drivers Services, Report YRNDPROB

Drivers Licensed – Probationary and Regular

Birth			Valid (1)		W	ithdrawn ((2)	(Valid	and Withdr	awn)
Year	Age	Male	Female	Total	Male	Female	Total	Male	Female	Total
2003	16	16,311	17,026	33,337	67	29	96	16,378	17,055	33,433
2002	17	23,313	23,340	46,653	285	162	447	23,598	23,502	47,100
2001	18	26,371	26,160	52,531	763	371	1,134	27,134	26,531	53,665
2000	19	27,934	27,295	55,229	730	415	1,145	28,664	27,710	56,374
1999	20	29,302	28,389	57,691	1,060	550	1,610	30,362	28,939	59,301
1998	21	29,722	29,340	59,062	1,230	718	1,948	30,952	30,058	61,010
1997	22	30,375	29,834	60,209	1,336	857	2,193	31,711	30,691	62,402
1996	23	31,262	30,509	61,771	1,705	983	2,688	32,967	31,492	64,459
1995	24	31,866	31,371	63,237	1,735	1,040	2,775	33,601	32,411	66,012
1994	25	32,811	32,593	65,404	1,913	1,104	3,017	34,724	33,697	68,421
1993	26	33,952	33,535	67,487	2,131	1,278	3,409	36,083	34,813	70,896
1992	27	32,547	31,671	64,218	1,790	1,091	2,881	34,337	32,762	67,099
1991	28	33,587	33,235	66,822	1,814	1,081	2,895	35,401	34,316	69,717
1990	29	34,227	34,053	68,280	1,808	1,109	2,917	36,035	35,162	71,197
1989	30	34,173	34,000	68,173	1,855	1,073	2,928	36,028	35,073	71,101
1988	31	33,911	33,979	67,890	1,810	1,089	2,899	35,721	35,068	70,789
1987	32	34,264	34,374	68,638	1,726	1,085	2,811	35,990	35,459	71,449
1986	33	34,798	34,716	69,514	1,789	1,014	2,803	36,587	35,730	72,317
1985	34	35,481	35,619	71,100	1,772	1,062	2,834	37,253	36,681	73,934
1984	35	34,256	34,067	68,323	1,533	889	2,422	35,789	34,956	70,745
1983	36	33,675	34,145	67,820	1,398	857	2,255	35,073	35,002	70,075
1982	37	34,667	34,595	69,262	1,400	838	2,238	36,067	35,433	71,500
1981	38	34,417	34,336	68,753	1,362	808	2,170	35,779	35,144	70,923
1980	39	34,756	34,340	69,096	1,364	821	2,185	36,120	35,161	71,281
1979	40	34,306	33,617	67,923	1,272	749	2,021	35,578	34,366	69,944
1978	41	32,479	32,103	64,582	1,082	607	1,689	33,561	32,710	66,271
1977	42	32,112	31,879	63,991	1,062	589	1,651	33,174	32,468	65,642
1976	43	30,583	30,172	60,755	935	533	1,468	31,518	30,705	62,223
1975	44	30,765	30,212	60,977	903	488	1,391	31,668	30,700	62,368
1974	45	30,894	30,032	60,926	822	496	1,318	31,716	30,528	62,244
1973	46	29,378	29,587	58,965	774	435	1,209	30,152	30,022	60,174
1972	47	30,492	30,255	60,747	805	439	1,244	31,297	30,694	61,991
1971	48	33,352	33,006	66,358	757	485	1,242	34,109	33,491	67,600
1970	49	35,370	35,124	70,494	886	457	1,343	36,256	35,581	71,837
1969	50	33,928	33,514	67,442	741	420	1,161	34,669	33,934	68,603
1968	51	33,810	33,547	67,357	699	368	1,067	34,509	33,915	68,424
1967	52	34,233	34,134	68,367	671	326	997	34,904	34,460	69,364
1966	53	35,373	35,624	70,997	668	346	1,014	36,041	35,970	72,011
1965	54	36,357	36,764	73,121	683	337	1,020	37,040	37,101	74,141
1964	55	38,472	39,001	77,473	670	355	1,025	39,142	39,356	78,498

Birth			Valid (1)		W	ithdrawn ((2)	(Valid	and Withdr	awn)
Year	Age	Male	Female	Total	Male	Female	Total	Male	Female	Total
1963	56	38,962	39,470	78,432	621	317	938	39,583	39,787	79,370
1962	57	39,644	40,312	79,956	620	292	912	40,264	40,604	80,868
1961	58	40,476	41,247	81,723	600	256	856	41,076	41,503	82,579
1960	59	39,961	41,267	81,228	551	262	813	40,512	41,529	82,041
1959	60	39,699	40,566	80,265	515	221	736	40,214	40,787	81,001
1958	61	38,726	39,060	77,786	477	182	659	39,203	39,242	78,445
1957	62	38,439	39,326	77,765	448	173	621	38,887	39,499	78,386
1956	63	37,443	37,323	74,766	384	159	543	37,827	37,482	75,309
1955	64	36,095	36,497	72,592	331	157	488	36,426	36,654	73,080
1954	65	35,530	36,206	71,736	291	139	430	35,821	36,345	72,166
1953	66	33,468	34,062	67,530	280	124	404	33,748	34,186	67,934
1952	67	32,645	33,393	66,038	258	129	387	32,903	33,522	66,425
1951	68	31,640	31,987	63,627	230	121	351	31,870	32,108	63,978
1950	69	28,924	29,590	58,514	207	117	324	29,131	29,707	58,838
1949	70	27,958	28,937	56,895	201	130	331	28,159	29,067	57,226
1948	71	26,584	27,671	54,255	187	134	321	26,771	27,805	54,576
1947	72	26,550	27,449	53,999	195	136	331	26,745	27,585	54,330
1946	73	22,528	23,859	46,387	170	135	305	22,698	23,994	46,692
1945	74	18,259	19,249	37,508	163	108	271	18,422	19,357	37,779
1944	75	17,545	18,911	36,456	157	133	290	17,702	19,044	36,746
1943	76	17,578	19,223	36,801	179	168	347	17,757	19,391	37,148
1942	77	16,414	18,434	34,848	150	179	329	16,564	18,613	35,177
1941	78	13,935	15,586	29,521	158	141	299	14,093	15,727	29,820
1940	79	12,401	14,270	26,671	156	176	332	12,557	14,446	27,003
1939	80	11,280	12,882	24,162	168	176	344	11,448	13,058	24,506
1938	81	10,763	12,358	23,121	169	197	366	10,932	12,555	23,487
1937	82	9,528	11,370	20,898	164	197	361	9,692	11,567	21,259
1936	83	8,692	10,152	18,844	178	216	394	8,870	10,368	19,238
1935	84	7,720	9,179	16,899	194	222	416	7,914	9,401	17,315
1934	85	6,736	8,124	14,860	182	216	398	6,918	8,340	15,258
1933	86	5,666	7,005	12,671	171	196	367	5,837	7,201	13,038
1932	87	5,010	6,447	11,457	187	257	444	5,197	6,704	11,901
1931	88	4,322	5,319	9,641	168	210	378	4,490	5,529	10,019
1930	89	3,562	4,311	7,873	149	160	309	3,711	4,471	8,182
1929	90	2,882	3,849	6,731	131	182	313	3,013	4,031	7,044
1928	91	2,532	3,426	5,958	158	189	347	2,690	3,615	6,305
1927	92	1,924	2,644	4,568	133	137	270	2,057	2,781	4,838
1926	93	1,395	1,912	3,307	98	112	210	1,493	2,024	3,517
1925	94	994	1,399	2,393	89	78	167	1,083	1,477	2,560
1924	95	672	980	1,652	70	67	137	742	1,047	1,789
1923	96	442	607	1,049	50	42	92	492	649	1,141
1922	97	298	429	727	28	39	67	326	468	794

Birth			Valid (1)		W	ithdrawn ((2)	(Valid	and Withdr	rawn)
Year	Age	Male	Female	Total	Male	Female	Total	Male	Female	Total
1921	98	158	276	434	24	12	36	182	288	470
1920	99	87	137	224	13	7	20	100	144	244
1919	100	43	79	122	4	7	11	47	86	133
1918	101	35	37	72	9	3	12	44	40	84
1917	102	13	18	31	8	0	8	21	18	39
1916	103	4	15	19	2	0	2	6	15	21
1915	104	3	4	7	1	1	2	4	5	9
1914	105	0	1	1	0	0	0	0	1	1
1912	107	2	0	2	0	0	0	2	0	2
Total		2,086,049	2,117,948	4,203,997	57,883	34,766	92,649	2,143,932	2,152,714	4,296,646

(1) Valid

Number of Valid D and Probationary License Holders Excludes Revoked/Suspended/Canceled/Surrendered/Disqualified and Expired

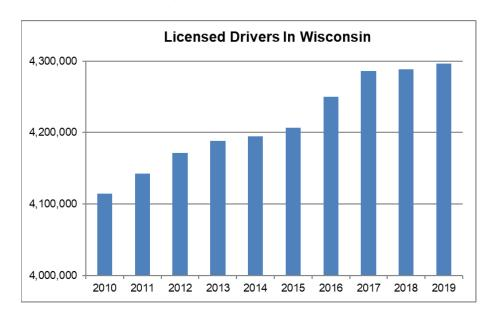
(2) Withdrawn

Number of Revoked/Suspended/Canceled/Surrendered/Disqualified Excludes Expired Licenses

Source: Bureau of Drivers Services, Report YRENDDL

Total Licensed Drivers by Year

Year	Count	Year	Count	Year	Count	Year	Count
1928	893,450	1961	2,069,750	1984	3,192,135	2007	4,075,764
1930	995,000	1962	2,048,300	1985	3,265,322	2008	4,079,562
1940	1,230,000	1963	2,076,500	1986	3,288,517	2009	4,085,833
1941	1,246,600	1964	2,089,700	1987	3,308,903	2010	4,114,622
1942	1,309,475	1965	2,155,007	1988	3,329,557	2011	4,142,823
1943	1,369,750	1966	2,197,038	1989	3,357,339	2012	4,171,428
1944	1,422,050	1967	2,280,544	1990	3,394,203	2013	4,188,194
1945	1,505,700	1968	2,360,815	1991	3,473,236	2014	4,194,760
1946	1,547,100	1969	2,458,037	1992	3,481,421	2015	4,206,700
1947	1,553,500	1970	2,459,539	1993	3,502,347	2016	4,250,018
1948	1,575,500	1971	2,465,315	1994	3,554,003	2017	4,286,263
1949	1,613,800	1972	2,527,731	1995	3,601,619	2018	4,288,173
1950	1,661,700	1973	2,593,838	1996	3,723,685	2019	4,296,646
1951	1,721,700	1974	2,663,796	1997	3,672,469		
1952	1,750,100	1975	2,721,284	1998	3,709,957		
1953	1,804,300	1976	2,792,905	1999	3,733,077		
1954	1,817,700	1977	2,864,689	2000	3,801,798		
1955	1,848,700	1978	2,927,546	2001	3,835,549		
1956	1,879,750	1979	2,964,404	2002	3,839,930		
1957	1,910,500	1980	3,014,715	2003	3,933,924		
1958	1,930,500	1981	3,059,428	2004	3,993,348		
1959	1,936,600	1982	3,070,956	2005	4,049,450		
1960	2,002,900	1983	3,123,649	2006	4,066,273		



Source: Bureau of Drivers Services, Report YRENDDL

Employer Notification Program

The Employer Notification program is part of the Public Abstract Request System (PARS), a secure Webbased system that allows participating account holders to have instant access to driver and vehicle record abstracts via Portable Document Format (PDF) images. The Employer Notification program will identify any enrolled employee with recent activity on their driving record and allow the account holder immediate access to the current driver record abstract.

Wisconsin Interactive Network (WIN) (608) 250-4606

Email: mnrandol@egov.com

Internet: Wisconsin Interactive Network

Medical Evaluation for Drivers

DMV evaluates whether each applicant for a license can exercise reasonable control over a vehicle. To carry out this responsibility, the DMV conducts written exams, road tests, sign identification tests, and vision screenings. Some persons have medical conditions or disabilities which the DMV cannot adequately assess using these tests. These individuals are required to submit medical information to aid the division in making licensing decisions.

The Medical Review and Fitness Unit reviewed over 22,360 medical reports in 2019, a 9% increase from 2018. In addition, staff updated over 19,000 Federal Medical Cards for Commercial Drivers. 1,769 reports reviewed resulted in the cancellation or denial of driving privileges due to a medical condition. 353 drivers were cancelled for not taking the re-examination tests when requested by DMV. Out of 2,125 special examinations conducted in 2019, only 54 drivers were cancelled for not being able to pass a portion of the required tests.

827 drivers voluntarily surrendered their license when asked for a medical report or to take the knowledge, sign and highway tests.

DMV Examiners conducted 2,125* driving skills test re-examinations:

- 1,573 successful tests were conducted (74.02%)
- 552 unsuccessful tests were conducted (25.98%)

*NOTE: Applicants may take the driving skills test up to five times in a one-year period. This number does not reflect the number of applicants re-tested during 2019, merely the number of re-exams conducted by DMV Examiners. The total conducted shows a 7.2 % increase from 2018.

DMV attempts to allow each person to drive under conditions which are safe for them. For example, some drivers will be restricted to an area within 15 miles of their home if they can demonstrate good driving skills in that limited area. Physicians often recommend restrictions such as daytime driving only, no driving on freeways, or driving with an automatic transmission. Using restrictions, driving tests and medical reports the DMV ensures that people with conditions limiting their functional ability can maintain a safe level of driving.

Medical Review & Fitness Unit P.O. Box 7918, Madison WI 53707-7918

Email: Wisconsin DMV email service

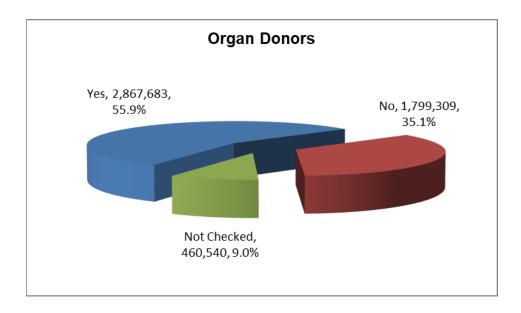
Phone: (608) 266-2327, Fax: (608) 267-0518

Organ Donor

Anyone can be an organ donor. The anatomical Gift Act in $\underline{s.157.06(2)}$ requires persons 15 and one-half years of age or older to indicate if they wish to be a donor.

Bureau of Driver Services (608) 266-2353

Email: <u>Wisconsin DMV email service</u> Or visit: <u>donatelifewisconsin.org/</u>



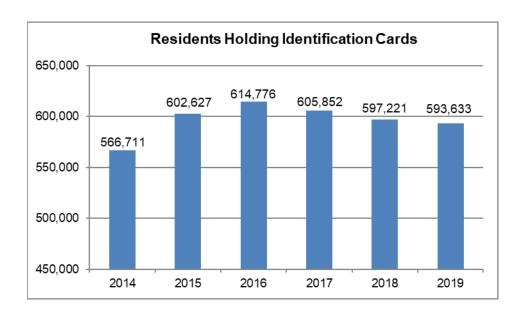
NOTE: Does not include under 18-years old or "NON" records Source: Bureau of Driver Services, YRDONOR Report

Photo Identification Card (ID)

Any Wisconsin resident who does not presently hold a valid driver license (from Wisconsin or another jurisdiction) may apply for an ID card. You may not hold a valid driver license and an ID card at the same time. If you hold a valid driver license and wish to obtain an ID card, you will be required to surrender your driver license and driving privilege. There is no age limit to apply for an ID card.

For more information: Obtaining an identification (ID) card

Bureau of Field Services
Technical and Training Services Section
(608) 266-8686
or any local DMV Customer Service Center



Source: Bureau of Driver Services, Photo Identification Card Statistics

2019 Counts for Photo Identification Card (ID) Holders

Birth Year	Age	Male	Female	Total
2019	0	20	14	34
2018	1	39	46	85
2017	2	67	69	136
2016	3	84	115	199
2015	4	137	133	270
2014	5	194	188	382
2013	6	239	228	467
2012	7	283	253	536
2011	8	368	327	695
2010	9	397	367	764
2009	10	478	486	964
2008	11	549	546	1,095
2007	12	657	671	1,328
2006	13	773	864	1,637
2005	14	1,244	1,298	2,542
2004	15	1,883	2,062	3,945
2003	16	3,010	3,223	6,233
2002	17	4,444	4,481	8,925
2001	18	7,917	7,550	15,467
2000	19	9,215	8,758	17,973
1999	20	9,812	8,894	18,706
1998	21	10,286	9,510	19,796
1997	22	10,353	9,475	19,828
1996	23	10,458	9,400	19,858
1995	24	10,468	9,184	19,652
1994	25	10,728	9,031	19,759
1993	26	9,885	8,184	18,069
1992	27	8,096	6,563	14,659
1991	28	8,001	6,462	14,463
1990	29	8,029	6,390	14,419
1989	30	7,633	6,038	13,671
1988	31	6,999	5,216	12,215
1987	32	6,578	4,924	11,502
1986	33	6,340	4,576	10,916
1985	34	6,104	4,414	10,518
1984	35	5,804	4,110	9,914
1983	36	5,307	3,859	9,166
1982	37	5,087	3,778	8,865
1981	38	4,853	3,382	8,235
1980	39	4,791	3,323	8,114
1979	40	4,427	3,178	7,605

Birth Year	Age	Male	Female	Total
1978	41	3,847	2,833	6,680
1977	42	3,750	2,721	6,471
1976	43	3,311	2,479	5,790
1975	44	3,329	2,453	5,782
1974	45	3,111	2,385	5,496
1973	46	2,983	2,348	5,331
1972	47	3,058	2,319	5,377
1971	48	3,080	2,510	5,590
1970	49	3,227	2,533	5,760
1969	50	3,023	2,413	5,436
1968	51	2,938	2,430	5,368
1967	52	2,956	2,356	5,312
1966	53	2,949	2,530	5,479
1965	54	3,065	2,621	5,686
1964	55	3,230	2,676	5,906
1963	56	3,222	2,744	5,966
1962	57	3,095	2,827	5,922
1961	58	3,207	2,778	5,985
1960	59	3,047	2,890	5,937
1959	60	2,901	2,779	5,680
1958	61	2,698	2,697	5,395
1957	62	2,522	2,652	5,174
1956	63	2,373	2,524	4,897
1955	64	2,161	2,503	4,664
1954	65	2,108	2,368	4,476
1953	66	1,915	2,340	4,255
1952	67	1,828	2,223	4,051
1951	68	1,670	2,218	3,888
1950	69	1,448	2,074	3,522
1949	70	1,423	2,109	3,532
1948	71	1,294	2,036	3,330
1947	72	1,250	2,119	3,369
1946	73	1,098	1,979	3,077
1945	74	990	1,677	2,667
1944	75	898	1,768	2,666
1943	76	912	1,800	2,712
1942	77	871	1,928	2,799
1941	78	863	1,842	2,705
1940	79	864	1,789	2,653
1939	80	783	1,802	2,585
1938	81	855	1,853	2,708
1937	82	826	1,895	2,721
1936	83	867	2,079	2,946

Birth Year	Age	Male	Female	Total
1935	84	838	2,154	2,992
1934	85	828	2,216	3,044
1933	86	774	2,156	2,930
1932	87	894	2,418	3,312
1931	88	849	2,477	3,326
1930	89	955	2,797	3,752
1929	90	850	2,501	3,351
1928	91	810	2,454	3,264
1927	92	765	2,346	3,111
1926	93	683	2,183	2,866
1925	94	605	1,957	2,562
1924	95	576	1,705	2,281
1923	96	494	1,464	1,958
1922	97	390	1,141	1,531
1921	98	286	955	1,241
1920	99	211	676	887
1919	100	119	456	575
1918	101	116	382	498
1917	102	78	232	310
1916	103	35	160	195
1915	104	18	119	137
1914	105	10	64	74
1913	106	6	21	27
1912	107	7	20	27
1911	108	4	9	13
1910	109	3	6	9
1909	110	1	3	4
1908	111	0	2	2
1907	112	0	1	1
		299,088	294,545	593,633

Includes all types of status except those which expired prior to 12/01/19 Source: Bureau of Driver Services, TSO Report YRIDCARD

Valid ID Cards by County

ADAMS 944 908 ASHLAND 662 694 BARRON 1964 1771 BAYFIELD 439 413 BROWN 13038 12628 BUFFALO 339 337 BURNETT 651 568 CALUMET 1074 1164 CHIPPEWA 2545 1896 CLARK 1215 1059 COLUMBIA 2211 1867 CRAWFORD 672 548 DANE 23542 22710 DODGE 3536 3187 DOOR 895 842 DOUGLAS 2677 2491 DUNN 1497 1364 EAU CLAIRE 4329 3945 FLORENCE 132 111 FOND DU LAC 4461 4312 FOREST 476 380 GRANT 1349 1352 GREEN 1213 1145 GREEN LAKE 717 735 IOWA 626 603 IRON 212 213 JACKSON 1052 837 JEFFERSON 3099 2824 JUNEAU 1387 1181 KENOSHA 10542 10126 KEWAUNEE 468 451 LA CROSSE 4950 4569 LAFAYETTE 473 386 LANGLADE 749 814 LINCOLN 1123 988 MANITOWOC 3505 3476 MARATHON 5049 4727 MARINETTE 1876 1580 MENOMINEE 602 566 MILWAUKEE 96584 101795 MONROE 2079 1803 OCONTO 1050 944 ONEIDA 1135 1122	County	Male	Female
BARRON 1964 1771 BAYFIELD 439 413 BROWN 13038 12628 BUFFALO 339 337 BURNETT 651 568 CALUMET 1074 1164 CHIPPEWA 2545 1896 CLARK 1215 1059 COLUMBIA 2211 1867 CRAWFORD 672 548 DANE 23542 22710 DODGE 3536 3187 DOOR 895 842 DOUGLAS 2677 2491 DUNN 1497 1364 EAU CLAIRE 4329 3945 FLORENCE 132 111 FOND DU LAC 4461 4312 FOREST 476 380 GRANT 1349 1352 GREEN 1213 1145 GREEN LAKE 717 735 IOWA 626 603 IRON 212 213 JACKSON 1052 837 JEFFERSON 3099 2824 JUNEAU 1387 1181 KENOSHA 10542 10126 KEWAUNEE 468 451 LA CROSSE 4950 4569 LAFAYETTE 473 386 LANGLADE 749 814 LINCOLN 1123 988 MANITOWOC 3505 3476 MARATHON 5049 4727 MARINETTE 1876 1580 MENOMINEE 602 566 MILWAUKEE 96584 101795 MONROE 2079 1803 OCONTO 1050 944	ADAMS	944	908
BAYFIELD 439 413 BROWN 13038 12628 BUFFALO 339 337 BURNETT 651 568 CALUMET 1074 1164 CHIPPEWA 2545 1896 CLARK 1215 1059 COLUMBIA 2211 1867 CRAWFORD 672 548 DANE 23542 22710 DODGE 3536 3187 DOOR 895 842 DOUGLAS 2677 2491 DUNN 1497 1364 EAU CLAIRE 4329 3945 FLORENCE 132 111 FOND DU LAC 4461 4312 FOREST 476 380 GRANT 1349 1352 GREEN 1213 1145 GREEN LAKE 717 735 IOWA 626 603 IRON 212 213 JACKSON 1052 837 JEFFERSON 3099 2824 JUNEAU 1387 1181 KENOSHA 10542 10126 KEWAUNEE 468 451 LA CROSSE 4950 4569 LAFAYETTE 473 386 LANGLADE 749 814 LINCOLN 1123 988 MANITOWOC 3505 3476 MARATHON 5049 4727 MARINETTE 1876 1580 MARQUETTE 634 630 MENOMICE 96584 101795 MONROE 2079 1803 OCONTO 1050 944	ASHLAND	662	694
BROWN 13038 12628 BUFFALO 339 337 BURNETT 651 568 CALUMET 1074 1164 CHIPPEWA 2545 1896 CLARK 1215 1059 COLUMBIA 2211 1867 CRAWFORD 672 548 DANE 23542 22710 DODGE 3536 3187 DOOR 895 842 DOUGLAS 2677 2491 DUNN 1497 1364 EAU CLAIRE 4329 3945 FLORENCE 132 111 FOND DU LAC 4461 4312 FOREST 476 380 GRANT 1349 1352 GREEN 1213 1145 GREEN LAKE 717 735 IOWA 626 603 IRON 212 213 JACKSON 1052 837 JEFFERSON 3099 2824 JUNEAU 1387 1181 KENOSHA 10542 10126 KEWAUNEE 468 451 LA CROSSE 4950 4569 LAFAYETTE 473 386 LANGLADE 749 814 LINCOLN 1123 988 MANITOWOC 3505 3476 MARATHON 5049 4727 MARINETTE 1876 1580 MARQUETTE 634 630 MENOMINEE 602 566 MILWAUKEE 96584 101795 MONROE 2079 1803 OCONTO 1050 944	BARRON	1964	1771
BUFFALO 339 337 BURNETT 651 568 CALUMET 1074 1164 CHIPPEWA 2545 1896 CLARK 1215 1059 COLUMBIA 2211 1867 CRAWFORD 672 548 DANE 23542 22710 DODGE 3536 3187 DOOR 895 842 DOUGLAS 2677 2491 DUNN 1497 1364 EAU CLAIRE 4329 3945 FLORENCE 132 111 FOND DU LAC 4461 4312 FOREST 476 380 GRANT 1349 1352 GREEN 1213 1145 GREEN 1213 1145 GREEN LAKE 717 735 IOWA 626 603 IRON 212 213 JACKSON 1052 837 JEFFERSON 3099 2824 JUNEAU 1387 1181 KENOSHA 10542 10126 KEWAUNEE 468 451 LA CROSSE 4950 4569 LAFAYETTE 473 386 LANGLADE 749 814 LINCOLN 1123 988 MANITOWOC 3505 3476 MARATHON 5049 4727 MARINETTE 1876 1580 MARQUETTE 634 630 MENOMINEE 602 566 MILWAUKE 96584 101795 MONROE 2079 1803 OCONTO 1050 944	BAYFIELD	439	413
BURNETT 651 568 CALUMET 1074 1164 CHIPPEWA 2545 1896 CLARK 1215 1059 COLUMBIA 2211 1867 CRAWFORD 672 548 DANE 23542 22710 DODGE 3536 3187 DOOR 895 842 DOUGLAS 2677 2491 DUNN 1497 1364 EAU CLAIRE 4329 3945 FLORENCE 132 111 FOND DU LAC 4461 4312 FOREST 476 380 GRANT 1349 1352 GREEN 1213 1145 GREEN LAKE 717 735 IOWA 626 603 IRON 212 213 JACKSON 1052 837 JEFFERSON 3099 2824 JUNEAU 1387 1181 KENOSHA 10542 10126 KEWAUNEE 468 451 LA CROSSE 4950 4569 LAFAYETTE 473 386 LANGLADE 749 814 LINCOLN 1123 988 MANITOWOC 3505 3476 MARATHON 5049 4727 MARINETTE 1876 1580 MARQUETTE 634 630 MENOMINEE 602 566 MILWAUKEE 96584 101795 MONROE 2079 1803 OCONTO 1050 944	BROWN	13038	12628
CALUMET CHIPPEWA CHIPPEWA CLARK 1215 COLUMBIA CCRAWFORD 672 DANE DANE DODGE 3536 3187 DOOR 895 B42 DOUGLAS DUNN 1497 DUNN 1497 1364 EAU CLAIRE FOND DU LAC FOREST GREN GREN 1213 GREEN LAKE 1213 1145 GREEN LAKE 1717 GREEN LAKE 1717 T35 IOWA 626 603 IRON 212 213 JACKSON 1052 387 JEFFERSON 3099 2824 JUNEAU 1387 LA CROSSE LAFAYETTE 473 386 LANGLADE MARNITOWOC MARATHON 5049 MARNITOWOC MARATHON 5049 MARQUETTE 634 MARQUETTE 634 MANICOMO CONTO 1050 944 INSON 1050 1050 1050 1050 1050 1050 1050 105	BUFFALO	339	337
CHIPPEWA CLARK CLARK CLARK 1215 COLUMBIA COLUMBIA COLUMBIA COLUMBIA CORAWFORD 672 DANE DANE 23542 DANE DODGE 3536 3187 DOOR 895 B42 DOUGLAS DOUGLAS DUNN 1497 DUNN 1497 DUNN 1497 FLORENCE 132 FLORENCE 132 FLOREST 476 GRANT 1349 GREEN GREEN 1213 GREEN 1213 GREEN 1213 JACKSON 1052 JACKSON 1052 JACKSON 1052 JACKSON 1052 JACKSON 1052 JACKSON 1052 JUNEAU 1387 JEFFERSON JUNEAU 1387 JEFFERSON JUNEAU 1387 LA CROSSE LAFAYETTE 473 386 LANGLADE LANGLADE LANGLADE LANGLADE LANGLADE LANGLADE LANGLADE MANITOWOC MARATHON 5049 4727 MARINETTE 1876 MARQUETTE 634 630 MENOMINEE 602 566 MILWAUKEE 96584 101795 MONROE 2079 1803 OCONTO 1050 944	BURNETT	651	568
CLARK COLUMBIA COLUMBIA COLUMBIA CRAWFORD CRAWFORD COR DANE DANE DODGE DODGE DODGE DODGE DOUGLAS DOUGLAS DOUGLAS DUNN DUNN DUNN DUNN DUNC EAU CLAIRE FOND DU LAC FOREST FOND DU LAC GREEN GREEN GREEN DOWA GREEN LAKE JIT JACKSON JEFFERSON JUNEAU JUNEAU JUNEAU LACROSSE LAFAYETTE LA CROSSE LAFAYETTE LANGLADE MARATHON MARATHON MARATHON MARATHON MARATHON MARATHON MARATHON MARATHON MENOMINEE MONE MONOME MENOMINEE MONE MONOME MARATHON MAROME MENOMINEE MONOME MONO	CALUMET	1074	1164
COLUMBIA CRAWFORD CRA	CHIPPEWA	2545	1896
CRAWFORD 672 548 DANE 23542 22710 DODGE 3536 3187 DOOR 895 842 DOUGLAS 2677 2491 DUNN 1497 1364 EAU CLAIRE 4329 3945 FLORENCE 132 111 FOND DU LAC 4461 4312 FOREST 476 380 GRANT 1349 1352 GREEN 1213 1145 GREEN LAKE 717 735 IOWA 626 603 IRON 212 213 JACKSON 1052 837 JEFFERSON 3099 2824 JUNEAU 1387 1181 KENOSHA 10542 10126 KEWAUNEE 468 451 LA CROSSE 4950 4569 LAFAYETTE 473 386 LANGLADE 749 814 LINCOLN	CLARK	1215	1059
DANE DODGE B95 B42 DOUGLAS DOUGLAS DOUNN DUNN DUNN DUNN DUNN DUNN DULAC FORENCE DODDULAC FOND DULAC FOREST DODGE BEEN DODGE BEEN DODGE BEEN DOGGE BEEN DOGGE BEEN DOGGE BEEN DOGGE BOGGE B	COLUMBIA	2211	1867
DODGE 3536 3187 DOOR 895 842 DOUGLAS 2677 2491 DUNN 1497 1364 EAU CLAIRE 4329 3945 FLORENCE 132 111 FOND DU LAC 4461 4312 FOREST 476 380 GRANT 1349 1352 GREEN 1213 1145 GREEN LAKE 717 735 IOWA 626 603 IRON 212 213 JACKSON 1052 837 JEFFERSON 3099 2824 JUNEAU 1387 1181 KENOSHA 10542 10126 KEWAUNEE 468 451 LA CROSSE 4950 4569 LAFAYETTE 473 386 LANGLADE 749 814 LINCOLN 1123 988 MANITOWOC 3505 3476 MARATHON	CRAWFORD	672	548
DOOR 895 842 DOUGLAS 2677 2491 DUNN 1497 1364 EAU CLAIRE 4329 3945 FLORENCE 132 111 FOND DU LAC 4461 4312 FOREST 476 380 GRANT 1349 1352 GREEN 1213 1145 GREEN LAKE 717 735 IOWA 626 603 IRON 212 213 JACKSON 1052 837 JEFFERSON 3099 2824 JUNEAU 1387 1181 KENOSHA 10542 10126 KEWAUNEE 468 451 LA CROSSE 4950 4569 LAFAYETTE 473 386 LANGLADE 749 814 LINCOLN 1123 988 MANITOWOC 3505 3476 MARATHON 5049 4727 MARINETTE <td>DANE</td> <td>23542</td> <td>22710</td>	DANE	23542	22710
DOUGLAS 2677 2491 DUNN 1497 1364 EAU CLAIRE 4329 3945 FLORENCE 132 111 FOND DU LAC 4461 4312 FOREST 476 380 GRANT 1349 1352 GREEN 1213 1145 GREEN LAKE 717 735 IOWA 626 603 IRON 212 213 JACKSON 1052 837 JEFFERSON 3099 2824 JUNEAU 1387 1181 KENOSHA 10542 10126 KEWAUNEE 468 451 LA CROSSE 4950 4569 LAFAYETTE 473 386 LANGLADE 749 814 LINCOLN 1123 988 MANITOWOC 3505 3476 MARATHON 5049 4727 MARINETTE 1876 1580 MARQUETTE 634 630 MENOMINEE 602 566	DODGE	3536	3187
DUNN 1497 1364 EAU CLAIRE 4329 3945 FLORENCE 132 111 FOND DU LAC 4461 4312 FOREST 476 380 GRANT 1349 1352 GREEN 1213 1145 GREEN LAKE 717 735 IOWA 626 603 IRON 212 213 JACKSON 1052 837 JEFFERSON 3099 2824 JUNEAU 1387 1181 KENOSHA 10542 10126 KEWAUNEE 468 451 LA CROSSE 4950 4569 LAFAYETTE 473 386 LANGLADE 749 814 LINCOLN 1123 988 MANITOWOC 3505 3476 MARATHON 5049 4727 MARINETTE 1876 1580 MARQUETTE 634 630 MENOMINEE 602 566 MILWAUKEE 96584 101795 </td <td>DOOR</td> <td>895</td> <td>842</td>	DOOR	895	842
EAU CLAIRE FLORENCE FLORENCE FLORENCE FOND DU LAC FOREST F	DOUGLAS	2677	2491
FLORENCE 132 111 FOND DU LAC 4461 4312 FOREST 476 380 GRANT 1349 1352 GREEN 1213 1145 GREEN LAKE 717 735 IOWA 626 603 IRON 212 213 JACKSON 1052 837 JEFFERSON 3099 2824 JUNEAU 1387 1181 KENOSHA 10542 10126 KEWAUNEE 468 451 LA CROSSE 4950 4569 LAFAYETTE 473 386 LANGLADE 749 814 LINCOLN 1123 988 MANITOWOC 3505 3476 MARATHON 5049 4727 MARINETTE 1876 1580 MARQUETTE 634 630 MENOMINEE 602 566 MILWAUKEE 96584 101795 MONROE 2079 1803 OCONTO 1050 944	DUNN	1497	1364
FOND DU LAC FOREST 476 380 GRANT 1349 1352 GREEN 1213 1145 GREEN LAKE 717 735 IOWA 626 603 IRON 212 213 JACKSON 1052 837 JEFFERSON 3099 2824 JUNEAU 1387 1181 KENOSHA 10542 10126 KEWAUNEE 468 451 LA CROSSE 4950 4569 LAFAYETTE 473 386 LANGLADE 749 814 LINCOLN 1123 988 MANITOWOC 3505 3476 MARATHON 5049 4727 MARINETTE 1876 1580 MARQUETTE 634 630 MENOMINEE 602 566 MILWAUKEE 96584 101795 MONROE 2079 1803 OCONTO 1050 944	EAU CLAIRE	4329	3945
FOREST 476 380 GRANT 1349 1352 GREEN 1213 1145 GREEN LAKE 717 735 IOWA 626 603 IRON 212 213 JACKSON 1052 837 JEFFERSON 3099 2824 JUNEAU 1387 1181 KENOSHA 10542 10126 KEWAUNEE 468 451 LA CROSSE 4950 4569 LAFAYETTE 473 386 LANGLADE 749 814 LINCOLN 1123 988 MANITOWOC 3505 3476 MARATHON 5049 4727 MARINETTE 1876 1580 MARQUETTE 634 630 MENOMINEE 602 566 MILWAUKEE 96584 101795 MONROE 2079 1803 OCONTO 1050 944	FLORENCE	132	111
GRANT 1349 1352 GREEN 1213 1145 GREEN LAKE 717 735 IOWA 626 603 IRON 212 213 JACKSON 1052 837 JEFFERSON 3099 2824 JUNEAU 1387 1181 KENOSHA 10542 10126 KEWAUNEE 468 451 LA CROSSE 4950 4569 LAFAYETTE 473 386 LANGLADE 749 814 LINCOLN 1123 988 MANITOWOC 3505 3476 MARATHON 5049 4727 MARINETTE 1876 1580 MARQUETTE 634 630 MENOMINEE 602 566 MILWAUKEE 96584 101795 MONROE 2079 1803 OCONTO 1050 944	FOND DU LAC	4461	4312
GREEN 1213 1145 GREEN LAKE 717 735 IOWA 626 603 IRON 212 213 JACKSON 1052 837 JEFFERSON 3099 2824 JUNEAU 1387 1181 KENOSHA 10542 10126 KEWAUNEE 468 451 LA CROSSE 4950 4569 LAFAYETTE 473 386 LANGLADE 749 814 LINCOLN 1123 988 MANITOWOC 3505 3476 MARATHON 5049 4727 MARINETTE 1876 1580 MARQUETTE 634 630 MENOMINEE 602 566 MILWAUKEE 96584 101795 MONROE 2079 1803 OCONTO 1050 944	FOREST	476	380
GREEN LAKE 717 735 IOWA 626 603 IRON 212 213 JACKSON 1052 837 JEFFERSON 3099 2824 JUNEAU 1387 1181 KENOSHA 10542 10126 KEWAUNEE 468 451 LA CROSSE 4950 4569 LAFAYETTE 473 386 LANGLADE 749 814 LINCOLN 1123 988 MANITOWOC 3505 3476 MARATHON 5049 4727 MARINETTE 1876 1580 MARQUETTE 634 630 MENOMINEE 602 566 MILWAUKEE 96584 101795 MONROE 2079 1803 OCONTO 1050 944	GRANT	1349	1352
IOWA 626 603 IRON 212 213 JACKSON 1052 837 JEFFERSON 3099 2824 JUNEAU 1387 1181 KENOSHA 10542 10126 KEWAUNEE 468 451 LA CROSSE 4950 4569 LAFAYETTE 473 386 LANGLADE 749 814 LINCOLN 1123 988 MANITOWOC 3505 3476 MARATHON 5049 4727 MARINETTE 1876 1580 MARQUETTE 634 630 MENOMINEE 602 566 MILWAUKEE 96584 101795 MONROE 2079 1803 OCONTO 1050 944	GREEN	1213	1145
IRON 212 213 JACKSON 1052 837 JEFFERSON 3099 2824 JUNEAU 1387 1181 KENOSHA 10542 10126 KEWAUNEE 468 451 LA CROSSE 4950 4569 LAFAYETTE 473 386 LANGLADE 749 814 LINCOLN 1123 988 MANITOWOC 3505 3476 MARATHON 5049 4727 MARINETTE 1876 1580 MARQUETTE 634 630 MENOMINEE 602 566 MILWAUKEE 96584 101795 MONROE 2079 1803 OCONTO 1050 944	GREEN LAKE	717	735
JACKSON 1052 837 JEFFERSON 3099 2824 JUNEAU 1387 1181 KENOSHA 10542 10126 KEWAUNEE 468 451 LA CROSSE 4950 4569 LAFAYETTE 473 386 LANGLADE 749 814 LINCOLN 1123 988 MANITOWOC 3505 3476 MARATHON 5049 4727 MARINETTE 1876 1580 MARQUETTE 634 630 MENOMINEE 602 566 MILWAUKEE 96584 101795 MONROE 2079 1803 OCONTO 1050 944	IOWA	626	603
JEFFERSON 3099 2824 JUNEAU 1387 1181 KENOSHA 10542 10126 KEWAUNEE 468 451 LA CROSSE 4950 4569 LAFAYETTE 473 386 LANGLADE 749 814 LINCOLN 1123 988 MANITOWOC 3505 3476 MARATHON 5049 4727 MARINETTE 1876 1580 MARQUETTE 634 630 MENOMINEE 602 566 MILWAUKEE 96584 101795 MONROE 2079 1803 OCONTO 1050 944	IRON	212	213
JUNEAU 1387 1181 KENOSHA 10542 10126 KEWAUNEE 468 451 LA CROSSE 4950 4569 LAFAYETTE 473 386 LANGLADE 749 814 LINCOLN 1123 988 MANITOWOC 3505 3476 MARATHON 5049 4727 MARINETTE 1876 1580 MARQUETTE 634 630 MENOMINEE 602 566 MILWAUKEE 96584 101795 MONROE 2079 1803 OCONTO 1050 944	JACKSON	1052	837
KENOSHA 10542 10126 KEWAUNEE 468 451 LA CROSSE 4950 4569 LAFAYETTE 473 386 LANGLADE 749 814 LINCOLN 1123 988 MANITOWOC 3505 3476 MARATHON 5049 4727 MARINETTE 1876 1580 MARQUETTE 634 630 MENOMINEE 602 566 MILWAUKEE 96584 101795 MONROE 2079 1803 OCONTO 1050 944	JEFFERSON	3099	2824
KEWAUNEE 468 451 LA CROSSE 4950 4569 LAFAYETTE 473 386 LANGLADE 749 814 LINCOLN 1123 988 MANITOWOC 3505 3476 MARATHON 5049 4727 MARINETTE 1876 1580 MARQUETTE 634 630 MENOMINEE 602 566 MILWAUKEE 96584 101795 MONROE 2079 1803 OCONTO 1050 944	JUNEAU	1387	1181
LA CROSSE 4950 4569 LAFAYETTE 473 386 LANGLADE 749 814 LINCOLN 1123 988 MANITOWOC 3505 3476 MARATHON 5049 4727 MARINETTE 1876 1580 MARQUETTE 634 630 MENOMINEE 602 566 MILWAUKEE 96584 101795 MONROE 2079 1803 OCONTO 1050 944	KENOSHA	10542	10126
LAFAYETTE 473 386 LANGLADE 749 814 LINCOLN 1123 988 MANITOWOC 3505 3476 MARATHON 5049 4727 MARINETTE 1876 1580 MARQUETTE 634 630 MENOMINEE 602 566 MILWAUKEE 96584 101795 MONROE 2079 1803 OCONTO 1050 944	KEWAUNEE	468	451
LANGLADE 749 814 LINCOLN 1123 988 MANITOWOC 3505 3476 MARATHON 5049 4727 MARINETTE 1876 1580 MARQUETTE 634 630 MENOMINEE 602 566 MILWAUKEE 96584 101795 MONROE 2079 1803 OCONTO 1050 944	LA CROSSE	4950	4569
LINCOLN 1123 988 MANITOWOC 3505 3476 MARATHON 5049 4727 MARINETTE 1876 1580 MARQUETTE 634 630 MENOMINEE 602 566 MILWAUKEE 96584 101795 MONROE 2079 1803 OCONTO 1050 944	LAFAYETTE	473	386
MANITOWOC 3505 3476 MARATHON 5049 4727 MARINETTE 1876 1580 MARQUETTE 634 630 MENOMINEE 602 566 MILWAUKEE 96584 101795 MONROE 2079 1803 OCONTO 1050 944	LANGLADE	749	814
MARATHON 5049 4727 MARINETTE 1876 1580 MARQUETTE 634 630 MENOMINEE 602 566 MILWAUKEE 96584 101795 MONROE 2079 1803 OCONTO 1050 944	LINCOLN	1123	988
MARINETTE 1876 1580 MARQUETTE 634 630 MENOMINEE 602 566 MILWAUKEE 96584 101795 MONROE 2079 1803 OCONTO 1050 944	MANITOWOC	3505	3476
MARQUETTE 634 630 MENOMINEE 602 566 MILWAUKEE 96584 101795 MONROE 2079 1803 OCONTO 1050 944	MARATHON	5049	4727
MENOMINEE 602 566 MILWAUKEE 96584 101795 MONROE 2079 1803 OCONTO 1050 944	MARINETTE	1876	1580
MILWAUKEE 96584 101795 MONROE 2079 1803 OCONTO 1050 944	MARQUETTE	634	630
MONROE 2079 1803 OCONTO 1050 944	MENOMINEE	602	566
OCONTO 1050 944	MILWAUKEE	96584	101795
	MONROE	2079	1803
ONEIDA 1135 1122	OCONTO	1050	944
	ONEIDA	1135	1122

County	Male	Female
OUTAGAMIE	6447	5951
OZAUKEE	1840	2161
PEPIN	196	175
PIERCE	1039	943
POLK	1286	1203
PORTAGE	2217	2087
PRICE	420	441
RACINE	12972	13149
RICHLAND	616	629
ROCK	10528	9422
RUSK	583	566
SAUK	2789	2492
SAWYER	804	713
SHAWANO	1517	1439
SHEBOYGAN	5261	5077
ST. CROIX	2130	1981
TAYLOR	488	467
TREMPEALEAU	1486	1249
UNKNOWN	1179	1281
VERNON	784	816
VILAS	763	697
WALWORTH	4284	4058
WASHBURN	628	576
WASHINGTON	3527	3744
WAUKESHA	9695	11031
WAUPACA	2014	1705
WAUSHARA	1077	928
WINNEBAGO	8114	6945
WOOD	2892	2954
Total	295349	290942

Includes all types of status except those which expired prior to 12/01/19 Source: Bureau of Driver Services, TSO Report YRIDCARD

Points

Persons who accumulate 12 or more points in any one-year period may be subject to a driver license suspension. The points are counted by date of violation. Offenses include:

- Speeding
- Failure to obey a sign
- Failure to yield right of way
- Other moving traffic violations

Bureau of Driver Services DMV Communication Center Section (608) 266-2261

Email: Wisconsin DMV email service

Administrative Suspension: Alcohol Concentration

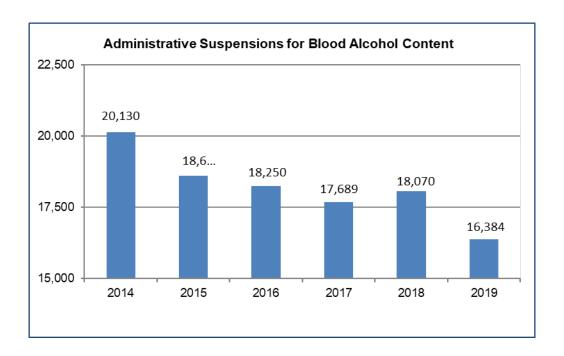
The administrative suspension law provides for the withdrawal of a person's operating privilege if he or she is arrested for operating a motor vehicle with a prohibited alcohol concentration, submits to chemical testing and fails the test.

The arresting officer issues a notice of intent to suspend.

The driver has 10 days to request a review of the suspension. If no review is requested, or if a review is held and the outcome goes against the person, the suspension will take effect 30 days after the notice date on the Notice of Intent to Suspend form.

Bureau of Driver Services Citations and Withdrawals Section (608) 261-0127

Email: AdminSuspensions.dmv@dot.wi.gov



Source: Bureau of Driver Services

Alcohol/Drug Review

An alcohol or drug assessment is an interview between a driver and an alcohol and other drug abuse (AODA) assessor. The assessor identifies the driver's alcohol/drug use. As part of the assessment, the assessor develops a driver safety plan for the driver. There were 27,544 assessments and 21,492 completions in 2019.

Bureau of Driver Services Citations and Withdrawals Section (608) 261-8202

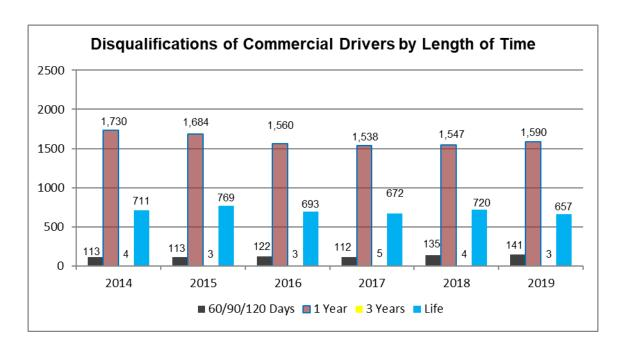
Email: dotdmvadru@dot.wi.gov

Disqualification

Disqualification means the withdrawal of a person's privilege to operate a commercial motor vehicle because of certain offenses committed by the person. Effective September 30, 2005, disqualifications apply to Commercial Motor Vehicle privileges for offenses committed in a Commercial Motor Vehicle or a Non-Commercial Motor Vehicle when the violation is classified as a major or serious traffic violation.

Bureau of Driver Services DMV Communication Center Section (608) 266-2261

Email: Wisconsin DMV email service



Source: Bureau of Driver Services, Citations and Withdrawals Section TSO Report: WDRLWEEK

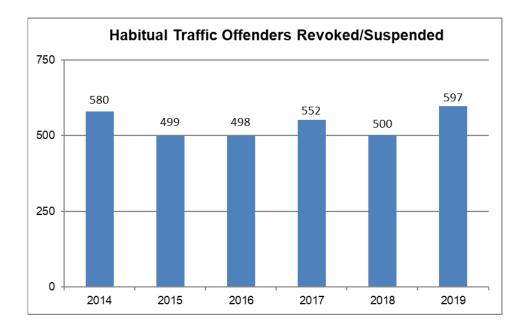
Habitual Traffic Offender

Persons who accumulate four major traffic convictions, (including those from other jurisdictions) or a combination of 12 minor and major convictions, in a five-year period are identified as habitual traffic offenders. Major offenses include:

- Operating while under the influence
- Eluding an officer
- Reckless driving

Bureau of Driver Services DMV Communication Center (608) 266-2261

Email: Wisconsin DMV email service



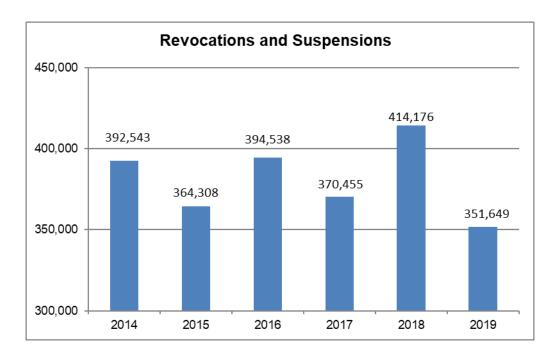
Source: Bureau of Driver Services, Report #P7011924-2

Revocation and Suspension

Revocations and suspensions are the two most common actions taken to withdraw a driver's operating privilege. Suspension is the more lenient action and means the privilege is put on hold for a given time. Revocation means complete termination of the driving privilege.

Bureau of Driver Services DMV Communication Center (608) 266-2261

Email: Wisconsin DMV email service



Source: Bureau of Driver Services, Citations and Withdrawals Section

Revocations or Suspensions by Reason of Conviction from January to December 2019

Rank		Charge	Quantity YTD	% of Total
1	FPF	Failure to pay forfeiture	188,867	53.71%
2	DR	Driver record	51,260	14.58%
3	OWI	Operating under influence of intoxicant or con. sub.	24,843	7.06%
4	BAC	Blood alcohol concentration	16,384	4.66%
5	NCI	Noncompliance with Assessment Interview	11,051	3.14%
6	FPJ	Failure to pay forfeiture-juvenile	8,319	2.37%
7	INC	Insurance Cancelled	7,019	2.00%
8	FCC	Failure to complete course	6,757	1.92%
9	NCP	Noncompliance with Driver Safety Plan	4,639	1.32%
10	IC	Implied consent	3,402	0.97%
11	FPS	Failure to pay support	3,173	0.90%
12	OWS	Operating while suspended	3,118	0.89%
13	SE	Speeding excess	3,070	0.87%
14	DQF	Disqualification	2,817	0.80%
15	DJN	Damage judgment accruing from negligent operation	2,432	0.69%
16	PAC	Prohibited Alcohol Concentration	2,053	0.58%
		Safety Responsibility suspension of registration and operating		
17	SRR	privilege	2,034	0.58%
18	UAL	Underage alcohol	1,388	0.39%
19	SR	Safety Responsibility - suspension	1,308	0.37%
20	LR1	Lifetime revocation 1	1,103	0.31%
21	AEO	Attempt to elude officer	918	0.26%
22	OAR	Operating after revocation	721	0.21%
23	INF	Insurance Filed	694	0.20%
24	Т	Truancy	665	0.19%
25	НТО	Habitual traffic offender	597	0.17%
26	DPI	DJN default on PIAG	390	0.11%
27	VUF	Vehicle used in commission of felony	372	0.11%
28	JA	Juvenile alcohol	262	0.07%
29	OII	Operating while intoxicated causing injury	248	0.07%
30	SVO	Serious violation-occupational license	239	0.07%
31	NCA	Noncompliance Arrest while in Plan	225	0.06%
32	FSA	Failure to stop after accident	173	0.05%
33	UAO	Underage alcohol operation	162	0.05%
34	NCT	Noncompliance Pay Treatment Fee	152	0.04%
35	SDD	SRR default on installment	150	0.04%
36	SRD	SR default on installment	70	0.02%
37	CWI	Commercial operating while intoxicated	52	0.01%
38	NCF	Noncompliance with Assessment Fee	48	0.01%
39	D	Drug convictions	47	0.01%

Rank		Charge	Quantity YTD	% of Total
40	DCI	DJN default on CIAG	45	0.01%
41	OCS	Operating while intoxicated-controlled substance	41	0.01%
42	NH	Negligent homicide	38	0.01%
43	GBH	Great bodily harm	37	0.01%
44	FYR	Failure to yield right of way	34	0.01%
45	NHI	Negligent homicide intoxicated	31	0.01%
46	OWL	Operating without driver license	23	0.01%
47	JCS	Juvenile controlled substances	22	0.01%
48	RD	Reckless driving	20	0.01%
49	S	Speeding	17	0.00%
50	DWS	Driving on wrong side of highway	14	0.00%
51	RHT	Repeat HTO	14	0.00%
52	FA	Falsified application	9	0.00%
53	OSJ	Out of state judgment certified by state	9	0.00%
54	FOS	Failure to obey traffic sign or signal	7	0.00%
55	CAC	Commercial administrative suspension	6	0.00%
56	SI	Speeding intermediate	5	0.00%
57	CIC	Commercial implied consent	4	0.00%
58	IVO	Intoxicant in vehicle-operator	4	0.00%
59	LR2	Lifetime revocation 2	4	0.00%
60	ORS	Operating while Registration Suspended	4	0.00%
61	CNI	Compulsory insurance - no insurance	3	0.00%
62	CSE	Commercial speeding excess (20 or more over)	3	0.00%
63	FSU	Failure to stop after accident-unattended vehicle	3	0.00%
64	IS	Imprudent speed	3	0.00%
65	UID	Underage ID	3	0.00%
66	ВІ	Backing illegally	2	0.00%
67	DSP	Duty upon striking property	2	0.00%
68	ICU	Implied consent underage	2	0.00%
69	ID	Inattentive driving	2	0.00%
70	IDT	Ignition/immobilization device	2	0.00%
71	CIN	Commercial implied consent-not a drop	1	0.00%
72	CNP	Compulsory insurance - no proof	1	0.00%
73	CSR	Child safety restraint	1	0.00%
74	DLT	Deviating from lane of traffic	1	0.00%
75	FVC	Failure to keep vehicle under control	1	0.00%
76	GCV	GDL Curfew Violation	1	0.00%
77	HWI	Hazardous commercial operating while intoxicated	1	0.00%
78	IIV	Intoxicant in vehicle carrying underage person	1	0.00%
79	JID	Juvenile ID	1	0.00%
80	LNP	License not on person	1	0.00%
81	Р	Perjury	1	0.00%

Rank		Charge	Quantity YTD	% of Total
82	PI	Passing illegally	1	0.00%
83	TFC	Too fast for conditions	1	0.00%
84	UV	Unregistered vehicle	11	0.00%

Total: **414,176**

Source: WISDOT/DMV - Bureau of Driver Services - Report No. WDRLSUM

^{*}The total includes all revocations and suspensions for both in-state and out-of-state residents.

Revocation Suspension Reinstatement

In most cases, after the period of suspension or revocation expires, and all other eligibility requirements have been met, a person may either pay the \$60 or \$200 reinstatement fee online by visiting https://wisconsindot.gov/Pages/online-srvcs/check-elig/eligibility.aspx, mail the reinstatement fee to the DMV or go to a DMV Customer Service Center to pay the reinstatement fee. DMV will replace the license, if necessary.

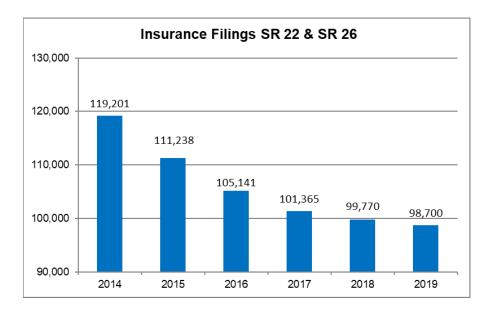
A person whose license was suspended must also pay the appropriate renewal fee if their license has expired.

A person whose license was revoked must complete an application for reinstatement and take any required tests.

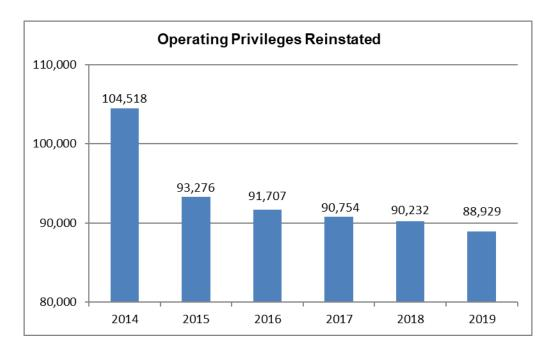
Except for a person revoked for a first offense of OWI and non-compliance with alcohol assessment or driver safety plan, a person whose driving privilege is revoked must file proof of financial responsibility with the division continuously for three years following the end of the withdrawal period.

Proof of financial responsibility is usually a certificate (SR-22) issued by an insurance company licensed to do business in Wisconsin. The SR-22 must certify that the person has liability insurance in the amounts of at least \$25,000 and \$50,000, for personal injury or death and \$10,000 for property damage. A person can also post a bond or make a cash deposit for these amounts with DMV.

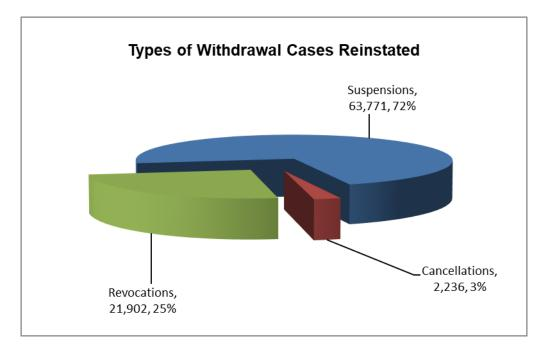
The SR26 is the Notice of Cancellation of the SR22



Source: Bureau of Driver Services, Weekly Workload Report



Source: Bureau of Driver Services, Weekly Workload Report



Source: Bureau of Driver Services, Weekly Workload Report

Traffic Safety Programs

The DMV, along with the Wisconsin Technical College System (WTCS), administers traffic safety courses to assist individuals in modifying their driving behavior. The courses include:

- Traffic Safety School (TSS) course which reviews basic safe driving concepts
- Group Dynamics course designed for drivers who have been convicted of operating while intoxicated (OWI), and are assessed to demonstrate irresponsible use
- Multiple Offender Program (MOP) course for drivers who have been convicted of OWI more than once and are assessed to demonstrate irresponsible use
- Basic Rider & Experienced Rider courses (see "Motorcycle License-Class M")

Bureau of Driver Services (608) 266-7386

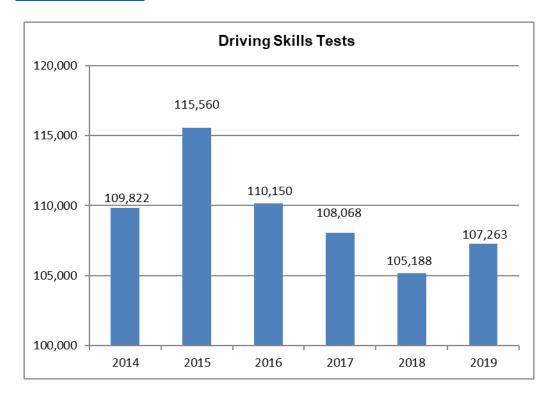
Driving Skills Test

Anyone applying for the following licenses are required to take a driving skills test:

- an original Class D operator's license (auto and small trucks)
- an original Class A, B, or C commercial operator's license
- an original P (passenger) endorsement to operate large motor buses
- an original or renewal S (school bus) endorsement to operate any school bus
- renewal or reinstatement of a license not valid more than eight years
- a restricted juvenile license
- a special restricted license
- an original Class M (motorcycle) license (unless they complete a Basic Motorcycle Rider course)

Tests may be waived for drivers with a valid out-of-state license and for drivers who have had a valid license within the last eight years. DMV may require a driving skills test whenever it has good cause to question a person's ability to operate a motor vehicle safely due to a physical or medical disability. DMV Customer Service Centers do not conduct any CDL skills tests.

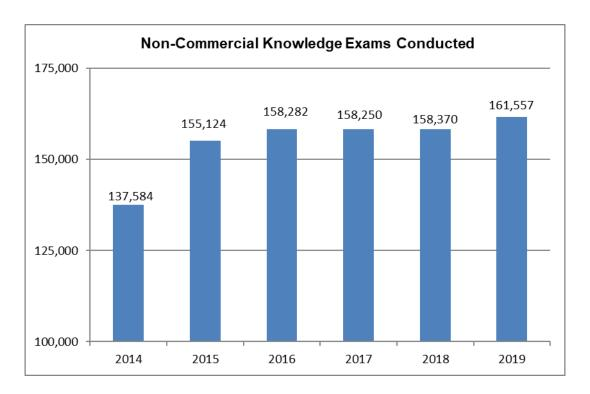
Bureau of Field Services
Technical and Training Services Section
(608) 266-8686
or any local DMV Service Center



Source: Bureau of Field Services, 3089 Annual Report

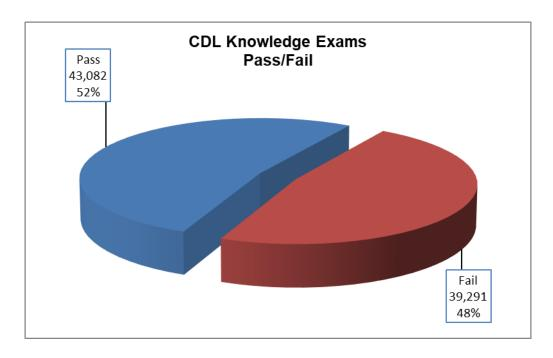
Driver License Knowledge Exam

DMV uses knowledge exams to test applicants' ability to recognize highway signs and knowledge of traffic laws and safe-driving practices.

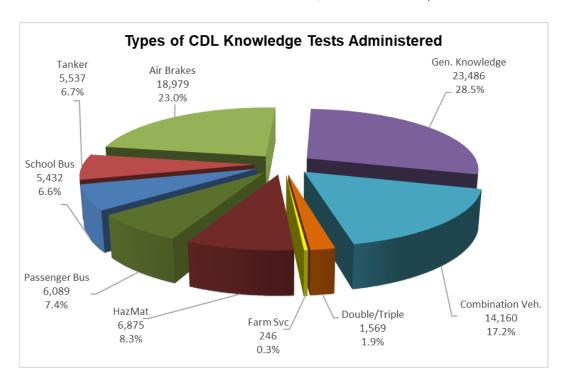


Source: Bureau of Field Services, 3089 Annual Report

Commercial Driver License Tests



Source: Bureau of Field Services, 3089 Annual Report



Source: Bureau of Field Services, 3089 Annual Report

Third Party Testing

State law allows authorized persons other than employees of the department to administer CDL skills tests to applicants for a commercial driver's license (CDL).

Bureau of Driver Services CDL Third Party Audit Program dotdmvcdlunit@dot.wi.gov

Administrative Rules in Calendar 2019

No Administrative Rule updates for 2019

Rob Combs (Driver related Rules) -- (608) 266-1449

Reed McGinn (Vehicle related Rules) -- (608) 266-7857

New Laws in Calendar Year 2019

Act 4 - relating to: denial, suspension, and revocation of certain licenses related to motor vehicle dealers.

Act 11 - relating to: the operation of electric scooters on highways, granting rule-making authority, and providing a penalty.

Act 27 - relating to: driver education instruction on human trafficking.

Act 34 - relating to: electric bicycles and providing a penalty.

Act 50 - relating to: registration and operation of vehicles defined as autocycles.

Act 53 - relating to: evidence of ownership for purposes of obtaining certain motor vehicle certificates of title.

Act 67 - relating to: prohibited practices of motor vehicle manufacturers, importers, and distributors and providing a penalty.

Rob Combs - (608) 266-1449 Reed McGinn - (608) 266-7857

Transportation Fund Revenue

Acct Code	Obj. Code	<u>ITEM</u>	FY 2016	FY 2017	FY 2018	FY 2019
4652000	7209	Counter Service Fees	2,896,235	3,021,829	3,242,667	3,070,593
4655000	7210	Registration Fees (1)	384,279,901	370,066,236	399,078,289	392,571,864
4668000	7228	Permit Fees - Heavy Trucks	82,028	82,006	84,688	85,591
4656000	7239	Dealers - Electronic filing fee	54,598	61,272	55,712	55,443
4656000	7249	Dealers - Surcharge fee	29,033	39,973	48,918	63,050
4656000	7211	Dealer License Fees	278,084	408,330	728,014	764,870
4670000	7235	Federal Security Verification Fee	11,086,644	11,124,849	11,377,845	11,880,662
4658000	7212	Fast Service Fees	77,650	69,142	75,626	85,599
4660000	7213	Domestic IRP	28,526,638	33,106,280	31,406,239	33,355,268
4662000	7214	Foreign IRP (2)	38,376,527	38,765,938	39,001,160	44,432,605
4668000	7220	Permit Fees	0	0	0	0
4685000	9308	Motor Carrier Filing Fee	254,150	220,200	260,050	251,950
4668000	7225	United Carrier Registration Fee-max floor to hold	2,196,680	2,196,680	2,093,461	2,138,295
4729000	7218	Supplemental Title Fees	6,646,801	6,905,254	7,135,915	7,045,593
4665000	7215	Traffic Violation & Reg. Fees	327,240	361,690	392,305	280,690
4655000	7229	Telephone Access Fees	17,917	17,472	19,076	16,570
4670000	7230	Driver License Fees	28,337,890	28,253,448	28,507,326	28,683,758
4675000	7008	Occupational License Fees	687,656	672,763	670,288	649,200
4655000	7231	Handicapped Cards	253,189	257,989	265,941	281,994
4670000	7232	Financial Reinstatement	3	119	0	0
4655000	9065	Registration Reinstatement Fee	161,104	157,684	164,663	162,520
5080000	9309	Driver Abstract Fees	15,879,965	15,236,869	17,140,914	16,241,657
5080000	9310	Registration Abstract Fees	209,842	191,414	226,943	266,946
5000000	9400	Sales to Others	232,540	3,533	4,977	2,300
4690000	9690	Oversize/Overweight Fees	6,452,093	6,168,448	6,691,064	6,849,053
5240000	9060	Salvage Vehicle Inspection Fee	266,125	308,471	379,747	414,092
		Total	527,610,533	517,697,890	549,051,827	549,650,163

⁽¹⁾ Registration Fees include registration, hybrid, electric, title, lien and late fees

⁽³⁾ Revenues reported are excluding any refunds issued

	Obj. Code	<u>ITEM</u>	<u>FY 2016</u>	FY 2017	FY 2018	FY 2019
4652000	7209	Counter Service Fees	1,716,929	1,754,424	1,627,991	1,617,744
4655000	7210	Registration Fees	196,999,231	204,056,540	186,817,224	190,292,130
4656000	7211	Dealer License Fees	244,128	197,562	183,747	223,480
4658000	7212	Fast Service Fees	43,160	36,192	37,571	43,066
4660000	7213	Domestic IRP	22,943,364	16,155,501	20,760,533	15,016,782
4662000	7214	Foreign IRP	358,740	1,038,763	155,803	12,383
4729000	7218	Supplemental Title Fee	3,817,076	3,859,604	3,591,804	3,638,281
4655000	7229	Telephone Access Fees	27,031	24,983	18,413	19,520
4670000	7232	Financial Reinstatement	-3	3	0	0
4655000	9065	Registration Reinstatement Fees	82,962	80,114	68,593	72,528
5080000	9310	Registration Abstract Fees	81,349	112,422	112,585	135,181
		Total	226,313,967	227,316,107	213,374,264	211,071,096
		Grand Total	753,924,500	745,013,996	762,426,091	760,721,259

⁽²⁾ IRP Foreign Fees are overstated by \$38,550,348 because of a transfer of funds from the IRP clearing account The Bonding Program was expanded in October 2003 to include additional revenue sources. The following amounts were retained by the Trustee for the Bonding Program

Motor Carriers

Heavy Vehicle Use Tax (HVUT)

Heavy Vehicle Use Tax (HVUT) is an annual tax assessed by the Federal Internal Revenue Service (IRS) on vehicles operating on public highways at a gross weight of 55,000 lbs. and greater.

Although the tax has been in effect since 1954, the federal government held the states responsible for enforcement beginning in October 1985. The federal government distributes revenues back to states for highway construction and maintenance.

Bureau of Vehicle Services Interstate -- (608) 266-9900 Intrastate -- (608) 264-8735

International Registration Plan (IRP)

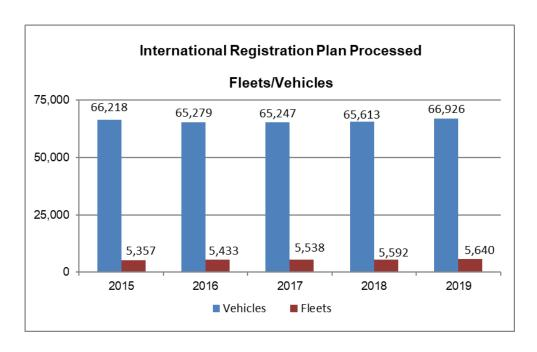
The International Registration Plan (IRP) is a vehicle registration system which registers interstate motor carrier vehicles for all participating jurisdictions in by filing one application with their 'base' or home state. Registration fees are calculated on the percentage of miles a carrier travels in each jurisdiction. The base jurisdiction collects the fees for all jurisdictions where the carrier operates and forwards the fees to those jurisdictions. The carrier is issued one license plate and cab card for each vehicle. The cab card lists all jurisdictions and the registered weight. IRP registration is valid for both interstate and intrastate operations.

Bureau of Vehicle Services Motor Carrier Services Section Motor Carrier Registration Unit

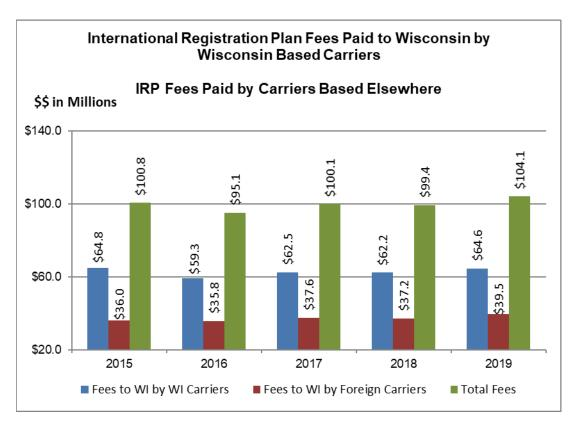
Hotline: (608) 266-9900 Email: <u>irp-ifta@dot.wi.gov</u>

Ehren Bittorf (608) 261-2573

Email: ehren.bittorf@dot.wi.gov



Source: WISCRS database



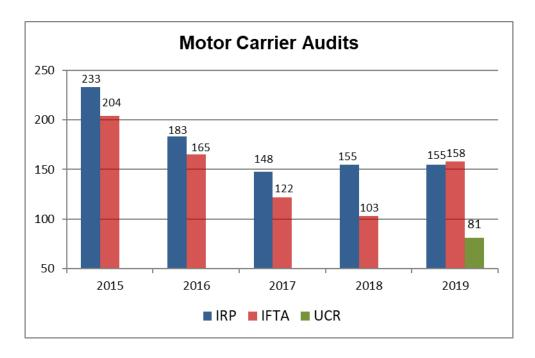
Source: WISCRS Database

Motor Carrier Audit

Wisconsin based motor carriers licensing their vehicles under the International Registration Plan (IRP), International Fuel Tax Agreement (IFTA) and Unified Carrier Registration (UCR).

Bureau of Vehicle Services Motor Carrier Services Section Fuel Tax and Registration Audit Unit Kurt Grajkowski (608) 264-7239

Email: kurt.grajkowski@dot.wi.gov



Source: Work Unit Statistics

NOTE: No UCR Audits were performed before 2019 as it was a new requirement and we did not have the authority to perform them until 2019.

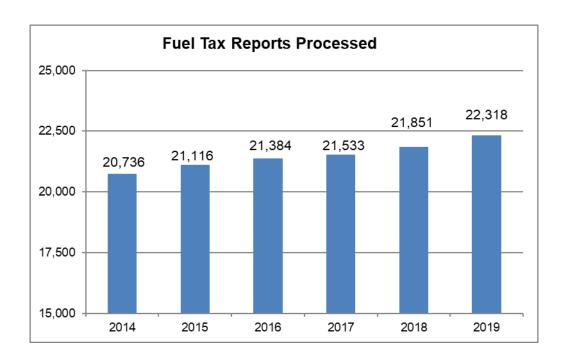
Motor Carrier Fuel Tax

Fuel tax is collected at the pump (retail sales), through payments made to the Wisconsin Department of Revenue as bulk fuel is used, or when the motor carrier files quarterly fuel tax reports with the Department of Transportation.

Bureau of Vehicle Services Motor Carrier Services Section Motor Carrier Registration Unit

Hotline: (608) 266-9900 Email: irp-ifta@dot.wi.gov

Ehren Bittorf, (608) 261-2573 Email: ehren.bittorf@dot.wi.gov



Source: WISCRS Database

Motor Carrier Insurance

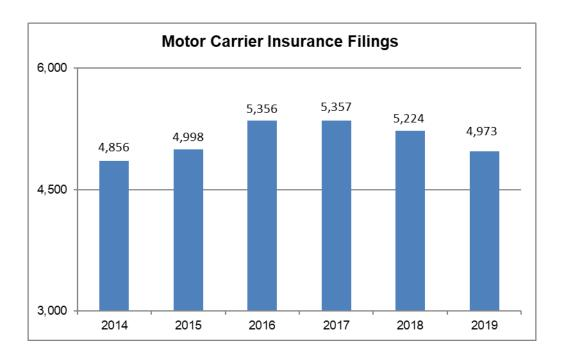
All intrastate carriers of passengers or property for-hire rental companies, owners of all buses, human service vehicles, driver education vehicles, and dealer demo vehicles (demonstrated with a load) are required to file proof of insurance before operating in Wisconsin.

Bureau of Vehicle Services Motor Carrier Services Section Motor Carrier Registration Unit

Hotline: (608) 266-9900, Email: irp-ifta@dot.wi.gov

Ehren Bittorf, Supervisor

Email: ehren.bittorf@dot.wi.gov



Source: CATS Database

Motor Carrier Unified Carrier Registration

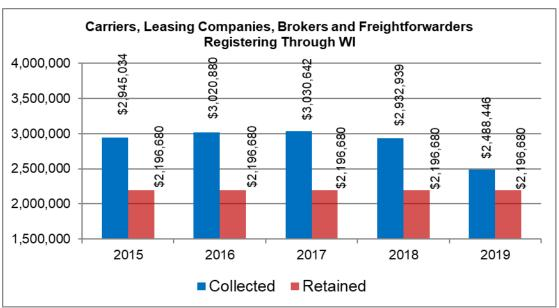
The Unified Carrier Registration (UCR) collects fee to be used to be for motor carrier safety and enforcement program. The UCR applies to more business operations. Fees are lower and vary by the number of vehicles operated intrastate by the covered businesses.

Motor Carrier Insurance

Bureau of Vehicle Services Motor Carrier Services Section Motor Carrier Registration Unit

Hotline: (608) 266-9900 Email: <u>irp-ifta@dot.wi.gov</u>

Ehren Bittorf: (608) 261-2573 Email: ehren.bittorf@dot.wi.gov



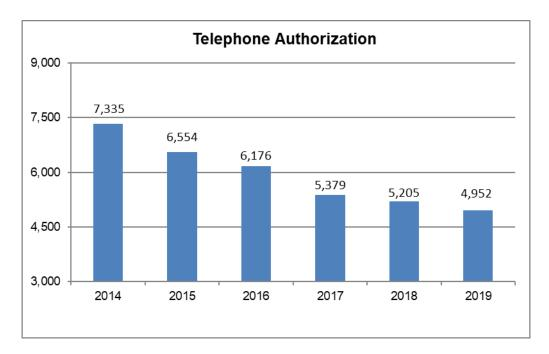
Note: UCR fees collected continue to accrue for 2 years after registration year. Numbers subject to change. Fees collected reflect amount collected up to report generation.

Source: Bureau of Vehicles Services, Motor Carrier Services Section

Telephone Authorization

Telephone Authorization (TA) is a call-in procedure that allows registrants to operate on Wisconsin highways without displaying evidence of registration. The program meets a registrant's immediate need to place an unregistered or newly-acquired vehicle into service in an emergency.

Bureau of Vehicle Services Title and Registration Processing Section Vehicle Registration and Titling Unit (608) 267-5103



Represents the number of vehicles with Telephone authorization calls; a vehicle may receive several Telephone authorizations in a year.

Source: Business Objects Report - TA Authorization Processor Activity (RPT49_TA)

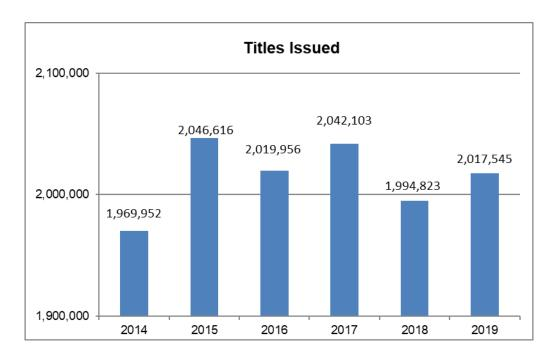
Vehicles

Certificate of Title

A Certificate of Title is evidence of vehicle ownership.

DMV Communications Center (608) 264-7447

Wisconsin Dept of Transportation P.O. Box 7949 Madison, WI 53707-7949



Source: BVS Title Statistics by Month (From T&R Report)

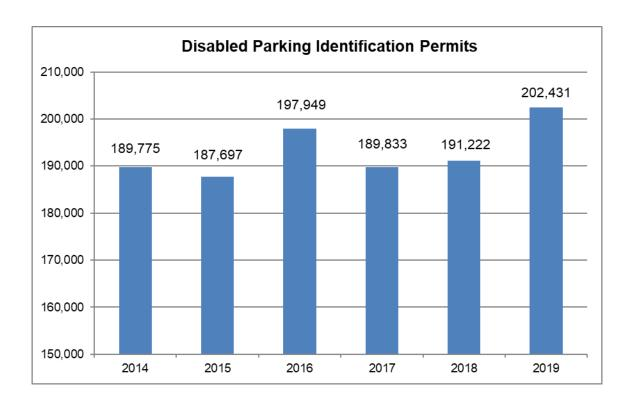
Disabled Parking Identification Card

DMV issues Disabled Parking Identification Permits (DIS IDs) to any person certified by an authorized health care specialist as having a disability.

Bureau of Vehicle Services Special Plates Unit (608) 264-7169

Email: special-plates.dmv@dot.wi.gov

Note: DIS ID permits are available for individuals at all DMV Service Centers. A comprehensive list of those issuing DIS ID permits may be obtained online at https://wisconsindot.gov/Pages/dmv/vehicles/dsbld-prkg/discards.aspx or by calling (608) 264-7169.

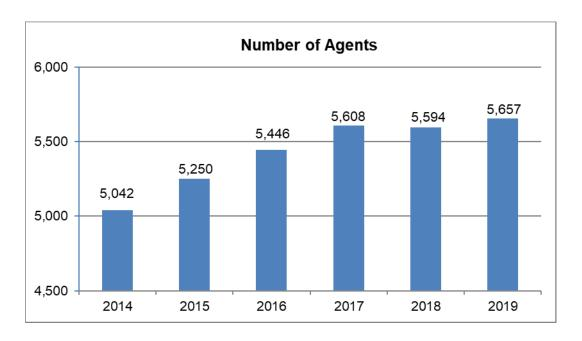


Source: Analysis of disabled ID permits issued (Business Objects Report 51)

Electronic Title and Registration

The electronic title and registration program allows dealers, financial institutions, fleets, and other approved businesses as DMV agents to complete title and registration transactions for themselves or their customers electronically. The funds for the registration and title are also submitted electronically. The electronic data updates the DMV database directly and eliminates the need for DMV to re-key the application. The paper applications and source documents continue to be submitted to DMV separately for audit and imaging purposes.

Bureau of Vehicle Services Dealer and Agent Section Dianne Parish (608) 267-5253



Source: Dealer and Agent Section

Heavy Vehicle Registration & Titling

It is the titling and registration of non-autos: trucks (10,000 lbs. and over), tractors, buses, motor homes and trailers, except for those vehicles apportioned under the International Registration Plan (IRP).

DMV Communication Center

Email: Wisconsin DMV email service

(608) 266-7447

Involuntary Transfer

An involuntary transfer of a motor vehicle is a transfer of ownership due to legal action or something other than a voluntary transfer.

DMV Communication Center

Email: Wisconsin DMV email service

(608) 267-7447

License Plates Issued

4H Foundation NA NA NA 36 77 Amateur Radio 119 138 123 120 120 Antique 103 85 117 119 103 Apportioned Power 15,300 16,071 14,053 14,987 15,467 Auto 553,204 569,490 586,041 581,705 585,433 Boy Scouts NA NA 176 97 93 Bus 1,177 925 1,045 1,560 1,521 Celebrate Children 107 125 117 125 57 Children's Hospital of Wisconsin NA NA NA NA 282 186 Choose Life NA NA NA 256 839 435 Civilian Group* 61 50 59 58 75 Collector 8,847 11,299 11,594 13,109 13,715 Collector Special 126 178 164
Antique 103 85 117 119 103 Apportioned Power 15,300 16,071 14,053 14,987 15,467 Auto 553,204 569,490 586,041 581,705 585,433 Boy Scouts NA NA 176 97 93 Bus 1,177 925 1,045 1,560 1,521 Celebrate Children 107 125 117 125 57 Children's Hospital of Wisconsin NA NA NA 282 186 Choose Life NA NA 256 839 435 Civilian Group* 61 50 59 58 75 Collector 8,847 11,299 11,594 13,109 13,715 Collector Special 126 178 164 191 170
Apportioned Power15,30016,07114,05314,98715,467Auto553,204569,490586,041581,705585,433Boy ScoutsNANA1769793Bus1,1779251,0451,5601,521Celebrate Children10712511712557Children's Hospital of WisconsinNANANA282186Choose LifeNANA256839435Civilian Group*6150595875Collector8,84711,29911,59413,10913,715Collector Special126178164191170
Auto 553,204 569,490 586,041 581,705 585,433 Boy Scouts NA NA 176 97 93 Bus 1,177 925 1,045 1,560 1,521 Celebrate Children 107 125 117 125 57 Children's Hospital of Wisconsin NA NA NA 282 186 Choose Life NA NA 256 839 435 Civilian Group* 61 50 59 58 75 Collector 8,847 11,299 11,594 13,109 13,715 Collector Special 126 178 164 191 170
Boy Scouts NA NA 176 97 93 Bus 1,177 925 1,045 1,560 1,521 Celebrate Children 107 125 117 125 57 Children's Hospital of Wisconsin NA NA NA 282 186 Choose Life NA NA 256 839 435 Civilian Group* 61 50 59 58 75 Collector 8,847 11,299 11,594 13,109 13,715 Collector Special 126 178 164 191 170
Bus 1,177 925 1,045 1,560 1,521 Celebrate Children 107 125 117 125 57 Children's Hospital of Wisconsin NA NA NA 282 186 Choose Life NA NA 256 839 435 Civilian Group* 61 50 59 58 75 Collector 8,847 11,299 11,594 13,109 13,715 Collector Special 126 178 164 191 170
Celebrate Children 107 125 117 125 57 Children's Hospital of Wisconsin NA NA NA 282 186 Choose Life NA NA 256 839 435 Civilian Group* 61 50 59 58 75 Collector 8,847 11,299 11,594 13,109 13,715 Collector Special 126 178 164 191 170
Children's Hospital of Wisconsin NA NA NA 282 186 Choose Life NA NA 256 839 435 Civilian Group* 61 50 59 58 75 Collector 8,847 11,299 11,594 13,109 13,715 Collector Special 126 178 164 191 170
Choose Life NA NA 256 839 435 Civilian Group* 61 50 59 58 75 Collector 8,847 11,299 11,594 13,109 13,715 Collector Special 126 178 164 191 170
Civilian Group* 61 50 59 58 75 Collector 8,847 11,299 11,594 13,109 13,715 Collector Special 126 178 164 191 170
Collector 8,847 11,299 11,594 13,109 13,715 Collector Special 126 178 164 191 170
Collector Special 126 178 164 191 170
Cure Childhood Cancer NA NA 227 157 129
Dealer 4,453 5,186 6,882 10,463 8,582
Dealer Annual and Transporter*** 10,885 6,130 10,631 7,978 7,762
Disabled 5,641 6,179 6,382 6,214 6,489
Disabled Veteran 409 367 451 493 513
Donate Life 101 125 115 132 163
Ducks Unlimited 103 108 127 125 107
ELK NA NA 170 144 79
EMT (red design) 167 187 167 206 170
Endangered Resources (Badger/Eagle
design) 1,586 1,615 1,418 1,130 1,100
Endangered Resources (Wolf design) 349 346 422 469 486
Ex-POW 9 1 6 0 2
Farm Trailer 2,053 1,981 2,118 1,924 1,904
Farm Truck 5,033 5,019 5,030 5,141 4,995
Firefighter (red design) 648 642 690 691 679
Firefighter (white design) 412 465 473 337 299
Gold Star Family 29 32 31 37 37
Green Bay Packers 1,565 1,466 1,523 1,311 1,212
Harley-Davidson share the road 652 687 719 672 648
Heavy Farm Truck 962 837 899 824 794
Heavy Trailer 20,843 22,199 24,671 25,069 25,709
Heavy Truck 21,794 22,617 24,874 25,408 26,281
Historic Military Vehicle 65 68 82 65 46
Hobbyist 1,155 1,262 1,355 1,588 1,932
Human Service Vehicle 135 107 72 120 98
In God We Trust 920 687 680 680 726
Junior Golf 42 57 67 62 62
Law Enforcement Memorial 581 450 452 420 327

Plate Type	2015	2016	2017	2018	2019
Light Trailer	517	556	1,322	765	812
Light Truck	140,016	148,645	152,984	153,531	158,172
Lions Foundation	0	13	20	11	20
Low Speed Vehicle	91	42	44	50	71
Marquette University	163	149	182	171	153
Military Group	2,137	2,181	2,533	2,535	2,588
Medical College of Wisconsin	NA	NA	NA	NA	77
Milwaukee Brewers (Ball & Glove Logo)	588	474	537	697	859
Milwaukee Brewers ('M' Logo)	566	465	468	671	747
Milwaukee Bucks	NA	196	581	505	771
Moped	4,093	4,047	3,807	3,451	2,971
Motorcycle	102,419	39,588	35,411	37,915	33,685
Motor home	10,905	4,256	4,379	4,215	4,019
Municipal	2,441	2,856	3,116	2,929	2,986
Municipal Cycle	6	8	2	4	8
Musky Clubs Alliance	NA	NA	NA	189	232
National Guard	24	22	21	15	13
Nurses	NA	NA	428	316	219
Official	534	579	619	716	678
RV Trailer	47,699	16,333	16,945	16,849	16,918
Semi-Trailer	20,478	19,257	17,630	19,770	18,545
Special "X"	92	143	96	100	119
Special Recognition Group**	48	32	36	36	35
State Owned	176	401	151	217	226
Tractor	2,504	2,364	2,576	2,475	2,475
Trout	243	125	80	101	62
University Group	883	869	994	990	860
Veteran's Motorcycle	163	292	158	290	184
Whitetail Unlimited	NA	NA	267	317	252
Wisconsin Salutes Veterans	190	192	210	225	270
Wisconsin Women's Health Foundation	26	25	38	29	34
Duplicate Plates	2,385	2,802	2,943	3,163	4,033
Total Metal Plates	999,023	924,093	953,057	957,470	961,877
Temporary Plates	225,528	182,917	223,475	256,317	270,849
Total All Plates	1,224,551	1,107,010	1,176,532	1,213,787	1,232,726

^{*} Civilian Group includes: EMT (white design), Civil Air Patrol and Rescue squad member

Source: File analysis Report 62 and License Plate Issuance Unit's System Issuance Report. Includes license plates issued for first time registrations, base plate renewals, duplicates and replacements for calendar years 2015 through 2019.

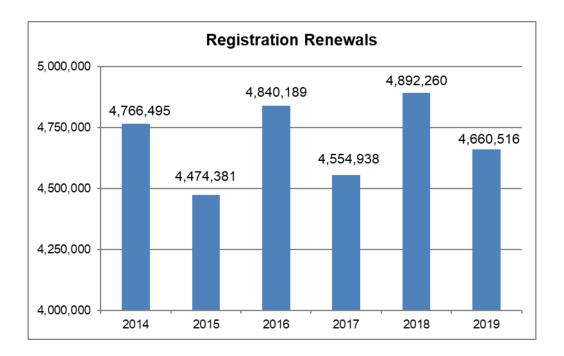
^{**}Special Recognition Group includes: Freemasons and Lao Veterans

^{***}Only Transporter plates were counted until 2018

License Plates & Renewal Stickers

License plates are evidence that registration fees have been paid and are a means of identifying a vehicle and tracing ownership.

DMV Communication Center (608) 267-7447

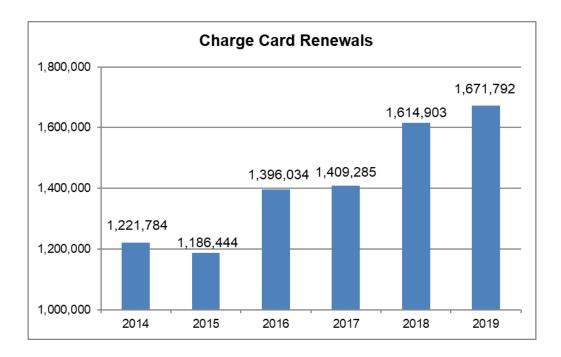


Source: BVS Title Renewal (Monthly T&R) Report

Online Registration Renewal

Online registration renewal is an option available in addition to the traditional mail-in and walk-in methods. Online renewals are available for many license plate types.

DMV Communications Center (608) 264-7447 vehiclequestions@dot.wi.gov



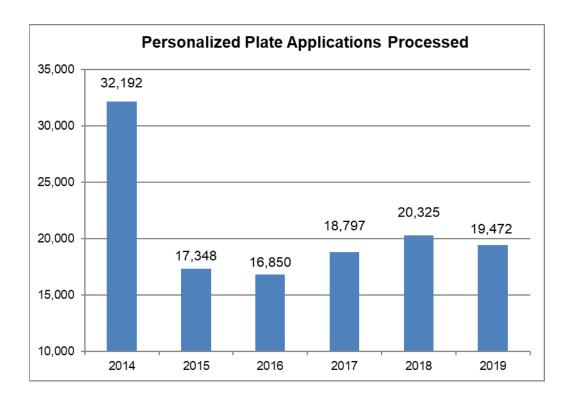
Source: BVS Title Renewal (Monthly T&R) Report

Personalized License Plate

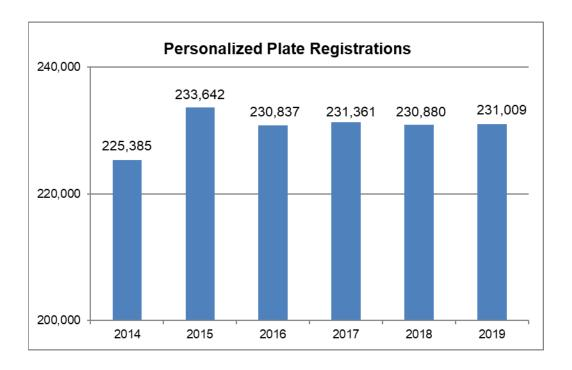
A license plate consisting of requested numbers or letters or both, not exceeding 7 positions and not less than 1 position on regular registration plates, In God We Trust and Wisconsin National Guard, and not exceeding 6 positions and not less than 1 position on special group plates. Disabled and Disabled Veteran plates may also be personalized.

Bureau of Vehicle Services Special Plates Unit (608) 266-3041

Email: special-plates.dmv@dot.wi.gov



Source: Weekly Work Report 62

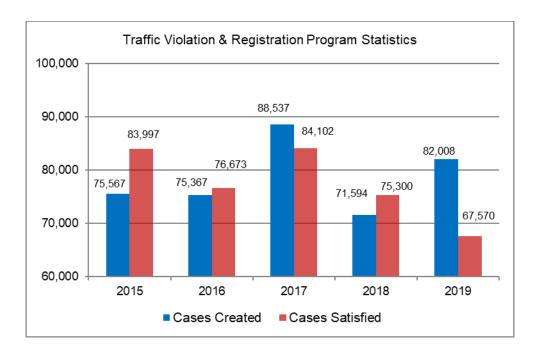


Source: File Analysis Report 29 REG PLT

Traffic Violation & Registration Program (TV&RP)

The Traffic Violation and Registration Program (TV&RP) was created by state law in 1981. Under this program, DMV imposes sanctions for unpaid tickets resulting from unpaid non-moving traffic violations (unpaid parking citations) and/or unpaid towing/storage charges.

Bureau of Vehicle Services Vehicle Registration and Titling Unit (608) 267-9791



Source: TV & RP Unit Work Statistics

Vehicle Emission Inspection Program (I/M)

The federal Clean Air Act spells out air quality standards that all areas of the United States must meet. Motor vehicles are one of the major sources of air pollutants in metropolitan areas. Vehicle exhaust emissions include nitrogen oxide, carbon monoxide and hydrocarbons. Vehicle testing assures that in-use vehicle emissions are within specified standards.

I/M Customer Service Representatives at (866) OBD-TEST ((866) 623-8378) or www.wisconsinvip.org

Plate/Registration/Vehicle Type Abbreviations

Abbreviations for License Plate Types

Code	Description	Code	Description
4HF	Wisconsin 4H Foundation	HFM	Farm Truck — Heavy
AMA	Amateur Radio	HMC	Hobbyist Motorcycle
AMC	Antique Motorcycle	HMM	Historic Military Vehicle (motorcycle)
ANT	Antique	HMV	Historic Military Vehicle
APO	Apportioned – Power Unit	HOB	Hobbyist
AUT	Automobile	HSV	Human Service Vehicle
BRV	Bad River Band Tribe	HTK	Heavy Truck
BSA	Scouting Alumni	IGT	In God We Trust
BUS	Bus	KID	Celebrate Children
CCC	Cure Childhood Cancer	LCF	Lions Foundation
CHW	Children's Hospital of Wisconsin	LCO	Lac Courte Oreilles Tribe
CLS	Collector Special	LDF	Lac du Flambeau Tribe
CLW	Choose Life Wisconsin	LEM	Law Enforcement Memorial
CMC	Collector Motorcycle	LIF	Donate Life
COL	Collector Vehicle	LSV	Low Speed Vehicle
CVG	Civilian Group (Civil Air Patrol, EMT	LTK	Light Truck
	white design, Rescue squad member)	LTL	Light Trailer
CYC	Motorcycle	MBK	Milwaukee Bucks
DIS	Disabled Parking	MBN	Milwaukee Brewers ("M" logo)
DMC	Disabled Motorcycle	MBO	Milwaukee Brewers (Ball & Glove logo)
DUK	Ducks Unlimited	MCA	Musky Clubs Alliance of Wisconsin
DVC	Driver Education Motorcycle	MCW	Medical College of Wisconsin
ELK	Rocky Mountain Elk Foundation	MDC	Medal of Honor Motorcycle
EMT	Emergency Medical Tech (Red design)	MDH	Medal of Honor
END	Endangered Resources (Wolf)	MEN	Menominee Tribe
ENN	Endangered Resources (Badger)	MGP	Multi-Group (Lao Veteran, Freemason)
FFO	Firefighter (Red design)	MLG	Military Group
FRF	Firefighter (White design)	MNC	Municipal Motorcycle
FRM	Farm Truck	MPD	Moped
FTL	Farm Trailer	MRQ	Marquette University
GLF	Golf Wisconsin	MTM	Motor Home
GST	Gold Star Family	MUN	Municipal
HAR	Harley-Davidson share the road	NUR	Nurses Change Lives
HEG	Higher Education (UW)	OFF	Municipal Official
HEM	Higher Education (UW-Madison)	ONI	Oneida Tribe

Code	Description
PAK	Packers
RCF	Red Cliff Tribe
RVT	Recreational Vehicle Trailer
SOV	State Owned Vehicle
SPT	Wisconsin Salutes Veterans
SPX	Special X
STL	Semi-Trailer
TMP	Temporary
TOR	Tractor
TPD	Temporary Disabled Motorcycle
TRL	Trailer
TRT	Trout Unlimited
VET	Disabled Veteran Parking
VMC	US Veteran Motorcycle
WHF	Wisconsin Women's Health
•••	Foundation
WNG	Wisconsin National Guard
WSC	Wisconsin State Patrol Motorcycle
WSP	Wisconsin State Patrol
WTU	Whitetails Unlimited
XPW	Ex-Prisoner of War

Abbreviations for Registration Types

Code	Description	Code	Description
ANT	Antique	LSV	Low-speed vehicle
AUT	Automobile	LTK	Light Truck
BBX	Bus – Mass Transit Vehicle	LTL	Light Trailer
BSB	School Bus	MDC	Medal of Honor Motorcycle
BUS	Motor Bus	MDH	Medal of Honor
CHT	Charter Bus	MPD	Moped
CYC	Motorcycle	MTM	Motor Home
DEV	Driver Education	RFP	Raw Forest Products
DPF	Dual Purpose Farm	RTR	Road Tractor
DPV	Dual Purpose Vehicle	RVT	Recreational Vehicle Trailer
DRY	Dairy	SDV	Special Design Vehicle
FRM	Farm	SPX	Special X
FTL	Farm Trailer	SPZ	Special Mobile Equipment – Z
FTR	Farm Tractor	STL	Semi-Trailer
GOV	Government	SUX	Special Mobile Equipment – UX
HFM	Heavy Farm	TMP	Temporary
HMV	Historic Military Vehicle	TOR	Tractor
HSV	Human Service Vehicle	TRL	Trailer
HTK	Heavy Truck	XTL	Transferable Trailer

Abbreviations for Vehicle Types

Code	Description
Auto	
Motorcycle	Includes Moped and Special Design Vehicle
Trailer	Includes Camping Trailer, Recreational Vehicle Trailer and Semi-Trailer
Truck	Includes Bus, Motor Home, Road Tractor, SUV, Tractor and Van

Vehicles Registered by County

County Name	AUTO	CYCL	TRLR	TRUK	Totals
ADAMS	8,127	2,051	2,985	17,642	30,805
ASHLAND	4,426	949	1,923	10,939	18,237
BARRON	14,944	3,471	6,887	33,673	58,975
BAYFIELD	4,911	1,340	2,307	13,040	21,598
BROWN	90,131	15,387	31,741	154,021	291,280
BUFFALO	4,744	1,142	2,255	10,841	18,982
BURNETT	5,526	1,366	2,270	13,343	22,505
CALUMET	16,509	3,617	4,324	30,524	54,974
CHIPPEWA	21,002	4,855	9,777	44,225	79,859
CLARK	9,650	2,186	5,574	24,126	41,536
COLUMBIA	21,095	4,296	6,686	38,974	71,051
CRAWFORD	5,205	1,103	2,190	11,467	19,965
DANE	193,038	22,701	35,675	262,220	513,634
DODGE	31,967	6,855	12,202	58,725	109,749
DOOR	12,033	3,735	3,090	24,583	43,441
DOUGLAS	14,600	2,749	7,169	28,284	52,802
DUNN	14,387	2,954	5,672	28,141	51,154
EAU CLAIRE	32,612	5,386	10,229	55,749	103,976
FLORENCE	1,631	362	915	4,406	7,314
FOND DU LAC	36,060	7,459	10,861	64,099	118,479
FOREST	2,682	709	1,719	8,067	13,177
GRANT	15,578	3,745	6,715	32,417	58,455
GREEN	13,107	3,199	4,045	25,294	45,645
GREEN LAKE	6,543	1,390	2,726	14,051	24,710
IOWA	8,127	1,682	3,771	16,698	30,278
IRON	1,835	558	752	5,935	9,080
JACKSON	6,572	1,724	7,001	14,953	30,250
JEFFERSON	32,112	6,476	7,427	53,089	99,104
JUNEAU	8,989	2,221	3,649	19,132	33,991
KENOSHA	53,705	9,686	9,788	80,635	153,814
KEWAUNEE	7,423	2,084	2,511	15,313	27,331
LA CROSSE	38,197	6,280	9,180	63,491	117,148
LAFAYETTE	5,596	1,065	5,883	12,614	25,158
LANGLADE	6,309	1,459	3,404	15,531	26,703
LINCOLN	8,979	2,531	4,736	21,067	37,313
MANITOWOC	30,099	7,482	8,791	51,594	97,966
MARATHON	44,403	9,203	18,259	86,680	158,545
MARINETTE	14,676	3,696	7,836	32,810	59,018
MARQUETTE	6,044	1,422	2,085	12,566	22,117

County Name	AUTO	CYCL	TRLR	TRUK	Totals
MENOMINEE	579	80	107	1,041	1,807
MILWAUKEE	278,415	28,639	53,208	308,836	669,098
MONROE	13,863	3,527	7,041	30,112	54,543
OCONTO	13,943	4,026	5,026	29,733	52,728
ONEIDA	11,700	3,272	4,162	30,720	49,854
OUTAGAMIE	66,499	13,306	18,224	112,313	210,342
OZAUKEE	32,343	5,938	4,325	48,518	91,124
PEPIN	2,530	622	1,333	5,941	10,426
PIERCE	14,772	3,203	5,761	26,764	50,500
POLK	16,075	3,638	5,626	32,904	58,243
PORTAGE	23,882	4,057	9,031	42,015	78,985
PRICE	4,497	1,243	2,472	11,839	20,051
RACINE	65,070	11,542	10,927	97,561	185,100
RICHLAND	5,563	1,376	2,071	11,888	20,898
ROCK	58,229	10,040	13,750	90,889	172,908
RUSK	4,544	928	2,270	10,924	18,666
SAUK	22,172	4,584	6,561	42,721	76,038
SAWYER	4,751	1,065	2,090	13,707	21,613
SHAWANO	13,942	3,098	5,086	28,815	50,941
SHEBOYGAN	38,192	9,885	10,137	62,362	120,576
ST. CROIX	32,343	6,847	10,224	59,299	108,713
TAYLOR	5,774	1,547	5,429	15,308	28,058
TREMPEALEAU	10,728	2,402	7,364	22,862	43,356
VERNON	8,980	2,028	3,056	20,347	34,411
VILAS	7,083	2,063	2,598	21,178	32,922
WALWORTH	41,819	9,000	10,032	66,384	127,235
WASHBURN	5,272	1,186	2,262	13,796	22,516
WASHINGTON	47,058	10,419	11,912	76,107	145,496
WAUKESHA	145,511	24,474	26,117	222,442	418,544
WAUPACA	18,395	4,468	6,474	36,272	65,609
WAUSHARA	9,014	2,210	4,300	19,586	35,110
WINNEBAGO	59,268	10,890	16,478	92,366	179,002
WOOD	24,916	5,767	19,436	50,261	100,380
UNKNOWN	8,805	1,018	15,990	11,876	37,689
TOTAL	1,970,101	358,964	585,890	3,278,646	6,193,601

Source: Business Objects Report - RPT 26 VAL VEH_REG_TY_CNTY_FL_ANLY_CALYR TAB 3

Vehicles Registered by Year

Motor Vehicle Registrations in Wisconsin From 1930 - 2019

	Total		Total
Year	Registrations	Year	Registrations
1930	791,492	1998	4,449,217
1935	771,499	1999	4,713,643
1940	921,149	2000	4,798,056
1945	860,031	2001	4,946,305
1950	1,226,683	2002	5,038,541
1955	1,416,425	2003	5,160,673
1960	1,658,520	2004	5,278,402
1965	1,933,266	2005	5,371,800
1970	2,350,154	2006	5,326,693
1975	2,815,109	2007	5,455,985
1980	3,103,784	2008	5,402,565
1981	3,284,746	2009	5,539,105
1982	3,225,611	2010	5,482,518
1983	3,405,671	2011	5,526,798
1984	3,493,737	2012	5,569,097
1985	3,418,789	2013	5,585,489
1986	3,613,124	2014	5,695,648
1987	3,696,348	2015	5,819,875
1988	3,764,880	2016	5,871,302
1989	3,839,647	2017	6,019,215
1990	3,907,343	2018	6,069,090
1991	3,982,901	2019	6,193,601
1992	4,018,786		
1993	4,129,519		
1994	4,172,462		
1995	4,268,619		
1996	4,241,260		
1997	4,503,904		

Sources: 1930-1975 State of Wisconsin Blue Books; 1980-2004 BVS statistical files; 2005-2019 analysis of current non-expiring vehicles (Business Objects Report 26)