Wisconsin Division of Motor Vehicles

Facts & Figures 2020



A Reference Guide

Contents

Accidents	1
2018 Safety Responsibility Program Results *	2
Dealers	3
Buyer Identification Card	3
Buyer Licenses Issued	3
Consumer Complaints	4
Dealer Inspections Completed	4
Dealer Licenses Issued	5
Salesperson Licenses Issued	6
Drivers	7
Abstracts	7
Citations and Convictions	8
Traffic Convictions Entered	9
Driver License	13
Commercial Driver License (CDL)	14
Class A, B, & C Drivers Licensed by County	15
Commercial Driver License Statistics Endorsements	17
S (School Bus) & P (Passenger Vehicle)	17
Commercial Driver License Statistics Endorsements	19
H (Hazardous Materials), N (Tank Vehicle) & T (Double/Triple Trailers)	19
Instruction Permit Statistics	22
Commercial Driving School	25
Motorcycle License	25
Motorcycle License Class M Statistics	26
Occupational License	29
School Bus (S) endorsement	30
Driver License/ID Cards Issued	31
Drivers Licensed by County	34
Drivers Licensed – Probationary	36
Drivers Licensed – Probationary and Regular	38
Total Licensed Drivers by Year	41
Employer Notification Program	42

	Medical Evaluation for Drivers	43
	Organ Donor	44
	Photo Identification Card (ID)	45
	2019 Counts for Photo Identification Card (ID) Holders	46
	Valid ID Cards by County	49
	Points	51
	Administrative Suspension: Alcohol Concentration	52
	Alcohol/Drug Review	53
	Disqualification	54
	Habitual Traffic Offender	55
	Revocation and Suspension	56
	Revocations or Suspensions by Reason of Conviction	57
	Revocation Suspension Reinstatement	60
	Traffic Safety Programs	62
	Driving Skills Test	63
	Driver License Knowledge Exam	64
	Third Party Testing	66
	Administrative Rules in Calendar 2019	67
	New Laws in Calendar Year 2019	68
	Transportation Fund Revenue	69
٧	Notor Carriers	70
	Heavy Vehicle Use Tax (HVUT)	70
	International Registration Plan (IRP)	71
	Motor Carrier Audit	73
	Motor Carrier Fuel Tax	74
	Motor Carrier Insurance	75
	Motor Carrier Unified Carrier Registration	76
	Telephone Authorization	77
/	ehicles	78
	Certificate of Title	78
	Disabled Parking Identification Card	79
	Electronic Title and Registration	80
	Heavy Vehicle Registration & Titling	81
	Involuntary Transfer	81

License Plates Issued	82
License Plates & Renewal Stickers	84
Online Registration Renewal	85
Personalized License Plate	86
Traffic Violation & Registration Program (TV&RP)	88
Vehicle Emission Inspection Program (I/M)	89
Plate/Registration/Vehicle Type Abbreviations	90
Vehicles Registered by County	93
Vehicles Registered by Year	95

Crashes

Generally, law enforcement agencies investigate and file the written reports with the DOT. In those reportable crashes where an enforcement agency does not investigate and/or file a report, the people involved are required to file one. Go to this site to complete your report: <u>Crash Reporting</u>

The Division of Motor Vehicles (DMV) no longer manages crash reporting.

Please contact:

Crash Records Unit Phone (608) 266-8753

Email: <u>DSPTrafficCrashes@dot.wi.gov</u>

2019 Safety Responsibility Program Results *

The Wisconsin Safety Responsibility Law requires all motorists involved in reportable crashes to submit evidence to the DMV of their financial ability to pay for damages they caused in the crash. A crash is reportable if there is injury or death, if there is \$200 or more damage to government property (except a government owned vehicle), or if there is \$1,000 or more in damages to any one person's property (including government owned vehicles). In 2019 there were 4,050 claims made against 6,205 uninsured drivers and/or owners exceeding \$23.0 million in damages.

2019 – Safety Responsibility (SR) Claims by Type of Claim and Amounts

Claim	Total	Total
Туре	Claims	Amount
Fatalities	1	\$25,250
Personal Injuries	15	\$124,445
Property Damage	267	\$1,139,000
Vehicle Damage	3,767	\$21,820,215
Total	4,050	\$23,099,910

A claim is verification of damages or injuries filed against an uninsured negligent driver and/or vehicle owner resulting from a crash. The claim amount includes estimated court costs.

2019 - Motorists Subject to SR Law

6,205	Notices of Suspension were sent to the drivers and owners of vehicles in 2019. In many crashes, the drivers and owners were different persons.
1,633	(23%) Responded to the Notice of Suspension by settling the claims prior to suspension.
48	Posted the required security deposit.
4,572	Drivers and owners failed to comply with the requirements given on the Notice of Suspension and their operating and registration privileges were suspended.
1,633	Suspended motorists complied with the Safety Responsibility requirements after the Suspension Orders were entered.
1,641	Motorists accepted the one-year suspension of privileges.
1,568	Drivers and owners were still withdrawn as of January 21, 2020.

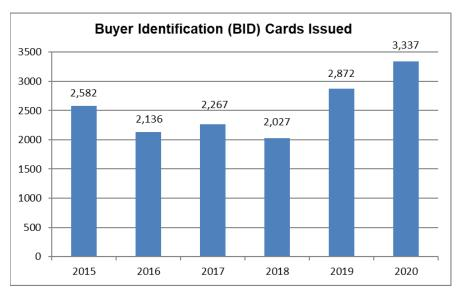
Out of 246,152 vehicles involved in reportable crashes in 2019, only 0.1% were uninsured, failed to pay for the damages and accepted a one-year suspension of privileges.

^{*}Insured parties have up to one year after the crash to file under the SR law, therefore 2019 is the latest year for which full SR program results are available.

Dealers

Buyer Identification Card

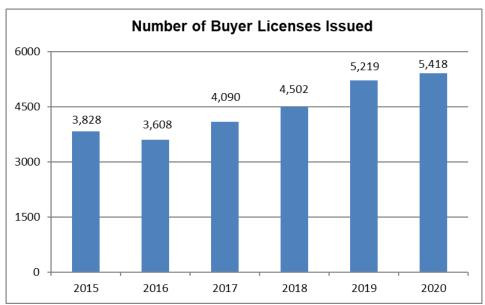
A Salvage Buyer Identification (BID) card permits the holder to attend salvage auction pools. DMV licenses persons who want to purchase damaged motor vehicles from motor vehicle salvage pools. The BID card holder must be an employee of a licensed dealer and may hold BID cards for more than one dealer at a time.



Source: Bureau of Vehicle Services\Dealer and Agent\Business and Customer Services Unit Work Statistics

Buyer Licenses Issued

A buyer's license allows the holder to bid on and purchase vehicles at wholesale motor vehicle auctions or dealerships.

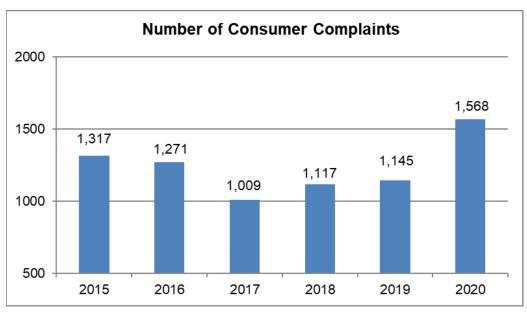


Source: Bureau of Vehicle Services\Dealer and Agent\Business and Customer Services Unit Work Statistics

Buyer's License Implemented in 2004

Consumer Complaints

If a consumer has a problem with a vehicle purchased or leased from a Wisconsin dealer, DMV staff may be able to help.



Source: BVS\DA\Field Investigation Unit Work Statistics

(Note: The methodology used for gathering this data has been corrected and 2019 totals were updated)

Dealer Inspections Completed

DMV staff perform on-site dealership inspections to provide education; evaluate compliance with trade practices, record-keeping and business facility laws; and to resolve consumer complaints.



Source: BVS\DA\Field Investigation Unit Work Statistics

Dealer Licenses Issued

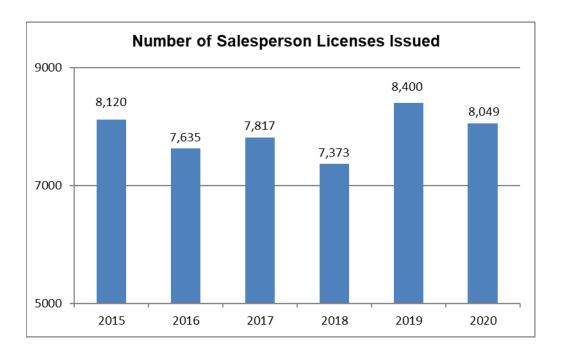
A retail dealer license is required to sell or lease vehicles to the general public.



Source: BVS\DA\Business and Customer Services Unit Work Statistics

Salesperson Licenses Issued

A salesperson license is required to sell vehicles to the public as an employee of a retail dealer or recreational vehicle dealer.



Source: BVS\DA\Business and Customer Services Unit Work Statistics

Bureau of Vehicle Services

Dealer and Agent Section
<u>Dealer Licensing Unit</u>

(608) 266-1425

Email: dealerlicensingunit@dot.wi.gov

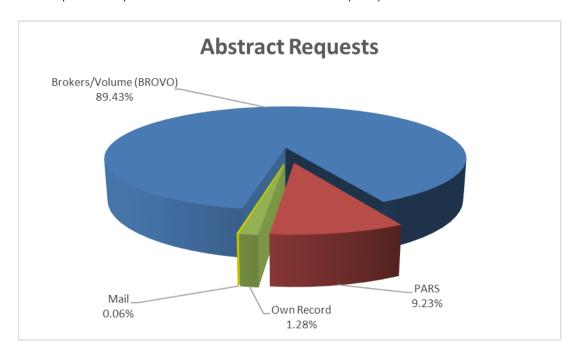
Drivers

Abstracts

Driver record abstracts are computer-generated copies of DMV's driver records. Most driver record entries are retained for the preceding five years; however, certain convictions can result in a driver record being retained indefinitely.

Driver records can be requested in any of several different ways:

- Public Abstract Request System (PARS)
- Purchase Your Own Record Online or by Mail
- Brokers/Volume (BROVO) account holders are authorized under contract to receive driver record
 information and provide it to eligible recipients, as required for their specific business needs and according
 to DPPA guidelines. BROVO account holders are required to maintain a con-tract, updated DPPA form and
 comply with background check requirements at specific intervals. The BROVO service is provided by
 WisDOT in partnership with Wisconsin Interactive Network (WIN).



Source: BDS\DMVCC Work Statistics

Bureau of Driver Services – DMV Communication Center (608) 266-2353

Email: Wisconsin DMV email service

Citations and Convictions

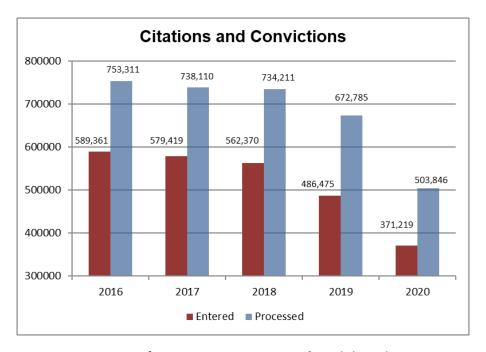
Citations: Enforcement officers issue traffic citations (tickets) to drivers for violations of traffic laws. Most citations are written on the Wisconsin Uniform Traffic Citation (UTC) form. Each citation must be resolved by a court action.

Convictions: Convictions result from a guilty plea or court finding of guilty when a person is cited for a traffic violation. When a court finds a driver guilty of a charge, the person usually pays a fine or forfeiture and is assessed demerit points on point assessable offenses.

The courts forward all citations to the DMV. The DMV is required to record convictions to establish a person's driving history. The DMV maintains this history of Wisconsin drivers to determine when license withdrawal is necessary. Some single convictions require that DMV withdraw a license. Other times a driver's accumulation of demerit points triggers an action.

Bureau of Driver Services DMV Communication Center (608) 266-2261

Email: Wisconsin DMV email service



Source: Bureau of Driver Services, Citations & Withdrawals Section

'Entered' means convictions were posted to the Driver Record.

'Processed' includes convictions posted to the Driver Record and those that do not post to the Driver Record. For example, tickets that are written to out-of-state drivers and to companies, or tickets that are dismissed or the driver was found not guilty, etc., still need to be sorted, stored electronically and processed because of UTC accountability issues.

Traffic Convictions Entered

Traffic Convictions Entered on Driver Record File January - December 2020

Rank		Charge	Quantity YTD	% of Total
		0	Laborator , 112	,,,,,,,,,,,,,,,,,,,,,,,,,,,,,,,,,,,,,,,
1	SI	Speeding Intermediate (11-19 over limit)	62,783	12.46%
2	OWS	Operating While Suspended	51,517	10.22%
3	CNI	Compulsory Insurance - No Insurance	41,601	8.26%
4	SE	Speeding Excess (20 or more over limit)	30,544	6.06%
5	S	Speeding (1-10 over speed limit)	28,484	5.65%
6	FFS	Failure to Fasten Seat Belt	27,411	5.44%
7	CNP	Compulsory Insurance - No Proof	26,858	5.33%
8	OWL	Operating w/o Driver License	23,268	4.62%
9	UV	Unregistered Vehicle	22,533	4.47%
10	OWI	Operating under influence intoxicant/controlled substance	19,261	3.82%
11	FOS	Failure to Obey Traffic Sign or Signal	17,767	3.53%
12	BAC	Blood Alcohol Concentration (prohibited)	15,501	3.08%
13	OAR	Operating After Revocation	10,625	2.11%
14	DS	Defective Speedometer	9,767	1.94%
15	ORS	Operating while Registration Suspended (209)	8,678	1.72%
16	FYR	Failure to Yield Right of Way	7,812	1.55%
17	LNP	License not on person	6,898	1.37%
18	ID	Inattentive Driving	5,643	1.12%
19	IS	Imprudent Speed	5,597	1.11%
20	OT	Obstructing Traffic	5,046	1.00%
21	UAL	Underage Alcohol (207)	4,701	0.93%
22	SVL	Signal Violation	4,658	0.92%
23	FVC	Failure to Keep Vehicle Under Control	4,554	0.90%
24	ΙP	Improper Plates	4,363	0.87%
25	FTC	Following too Closely	4,165	0.83%
26	DLT	Deviating from Lane of Traffic	3,682	0.73%
27	IC	Implied Consent	3,218	0.64%
28	IL	No or improper lights	3,026	0.60%
29	PAC	Prohibited Alcohol Concentration (212)	2,700	0.54%
30	IVO	Intoxicant in Vehicle - Operator	2,656	0.53%
31	VOR	Violation of Restriction	2,397	0.48%
32	PI	Passing Illegally	2,356	0.47%
33	DOF	Deface or Obstruct Official Sign	2,239	0.44%
34	FPS	Failure to Pay Support (205)	2,189	0.43%
35	FRA	Failure to Report Accident	2,064	0.41%
36	ΙΤ	Illegal Turn	1,977	0.39%
37	RD	Reckless Driving	1,852	0.37%

Traffic Convictions Entered on Driver Record File January - December 2020

R	lank	Charge	Quantity YTD	% of Total
38	DWS	Driving on Wrong Side of Highway	1,803	0.36%
39	CSR	Child Safety Restraint	1,764	0.35%
40	TFC	Too Fast for Conditions	1,742	0.35%
41	OV	Obstructed View or Control	1,622	0.32%
42	DSP	Duty Upon Striking property	1,235	0.25%
43	FSU	Failure to Stop After Accident unattended vehicle	1,110	0.22%
44	IM	Improper Muffler	1,055	0.21%
45	ВІ	Backing Illegally	1,014	0.20%
46	JA	Juvenile Alcohol*	979	0.19%
47	AEO	Attempt to Elude Officer	963	0.19%
48	Т	Truancy	769	0.15%
49	FSB	Failure to Stop for School Bus	648	0.13%
50	DOW	Driving over Walk	640	0.13%
51	POH	Parking on Highway	506	0.10%
52	FSA	Failure to Stop After Accident	470	0.09%
53	RPS	Restrictions on Parking and Stopping	445	0.09%
54	IVP	Intoxicant in Vehicle - Passenger	420	0.08%
55	PUP	Permitting Unauthorized Person to Operate	403	0.08%
56	ΙE	Improper Equipment	374	0.07%
57	VUF	Vehicle Used in Commission of Felony	364	0.07%
58	FNC	Failure to Notify of Address or Name Change	348	0.07%
59	FTT	Failure to Transfer Title	329	0.07%
60	IDT	Ignition/Immobilization Device Tampering	297	0.06%
61	D	Drug Conviction	270	0.05%
62	TWD	Texting While Driving	248	0.05%
63	UAO	Underage Alcohol Operation**	243	0.05%
64	IB	Improper Brakes	221	0.04%
65	FGS	Failure to Give Signal	211	0.04%
66	CDL	Commercial Deviating from Lane of Traffic	204	0.04%
67	CSI	Commercial Speeding Intermediate (15-19 over)	197	0.04%
68	OII	Operating while Intoxicated Causing Injury	183	0.04%
69	IIV	Intoxicant in Vehicle - Underage Person	168	0.03%
70	SLL	Special Limitations on Load	164	0.03%
71	UID	Underage ID (208)	151	0.03%
72	DAT	Driving Against Traffic	146	0.03%
73	R	Racing	144	0.03%
74	CUL	Commercial Unlawful License	135	0.03%
75	UA	Unnecessary Acceleration	135	0.03%
76	CFC	Commercial Following too Closely	109	0.02%
77	JCS	Juvenile Controlled Substances (under 17)	88	0.02%

Traffic Convictions Entered on Driver Record File January - December 2020

R	ank	Charge	Quantity YTD	% of Total
78	MDO	Miscellaneous Driving Offenses (204)	82	0.02%
79	FDL	Failure to Dim Lights	81	0.02%
80	CFP	Commercial Failure to Pay (out-of-state only)	72	0.01%
81	CTU	Commercial Telephone Use While Driving	70	0.01%
82	CFA	Commercial Failure to Appear (out-of-state only)	64	0.01%
83	IPW	Improper Use Phone While Driving in Work Zone	61	0.01%
84	LH	Littering highway	59	0.01%
85	DDH	Driving on Divided Highway	53	0.01%
86	CPI	Commercial Passing Illegally	40	0.01%
87	TPV	Transporting Person or Vehicle Illegally	40	0.01%
88	GBH	Great Bodily Harm	37	0.01%
89	CTF	Commercial Too Fast for Conditions	34	0.01%
90	CWI	Commercial Operating while Intoxicated	31	0.01%
91	FYL	Flashing Yellow Violation	30	0.01%
92	UN	Unnecessary noise	28	0.01%
93	CIS	Commercial Imprudent Speed	27	0.01%
94	NH	Negligent Homicide	26	0.01%
95	NHI	Negligent Homicide Intoxicated	26	0.01%
96	UTD	Use Telephone While Driving with Probationary/Instructional Permit	25	0.00%
97	CSE	Commercial Speeding Excess (20 or more over)	22	0.00%
98	CDS	Comm. Duty upon Striking Property	20	0.00%
99	CD	Careless Driving (out-of-state only)	16	0.00%
100	CFR	Commercial Failure to Report Accident	15	0.00%
101	OCS	Operating while Intoxicated-Controlled Substance	15	0.00%
102	CAC	Commercial Admin. Suspension	14	0.00%
103	FA	Falsified Application	14	0.00%
104	CCD	Commercial Careless Driving (out-of-state only)	13	0.00%
105	OSO	Operating while Out of Service	13	0.00%
106	TCC	Transporting Children in Cargo Area of Motor Vehicle	10	0.00%
107	COO	Commercial 0.0 -Not-a-Drop	8	0.00%
108	MSC	Miscellaneous	8	0.00%
109	PLS	Projecting Loads on Side of Vehicle	8	0.00%
110	FAR	Falsified Accident Report	7	0.00%
111	CRD	Commercial Reckless Driving	6	0.00%
112	CFH	Crossing Fire Hose	5	0.00%
113	CFU	Comm. Failure to Stop after Accident (unattended Veh)	5	0.00%
114	CNC	Commercial Failure to Comply (out-of-state only)	5	0.00%
115	CPB	Commercial Possession of Intoxicant Beverage	5	0.00%
116	SOL	Surrender of License upon Cancellation Revocation or Suspension	5	0.00%
117	ICU	Implied Consent Underage	4	0.00%

Traffic Convictions Entered on Driver Record File January - December 2020

Rank		Charge	Quantity YTD	% of Total
118	CFI	Compulsory Insurance - Fraudulent, False or Invalid Proof of Insurance	3	0.00%
119	JID	Juvenile ID	3	0.00%
120	RRP	Reproducing Evidence of Registration Prohibited	3	0.00%
121	CIC	Commercial Implied Consent	2	0.00%
122	FD	Found Delinquent	2	0.00%
123	FEM	Following Emergency Vehicle	2	0.00%
124	IUC	Insufficient Undercarriage Clearance	2	0.00%
125	IUL	Illegal use of Operator's License	2	0.00%
126	OML	Operating with Multiple Licenses	2	0.00%
127	OWD	Operating while Disqualified	2	0.00%
128	SLR	Surrender of Licenses and Registrations upon Rev or Sus	2	0.00%
129	CA	Commercial Alcohol	1	0.00%
130	CIN	Commercial Implied Consent-not-a-drop	1	0.00%
131	CVF	Comm. Vehicle used in Commission of Felony	1	0.00%
132	HDS	Haz. Commercial Duty Upon Striking Property	1	0.00%
133	HFR	Haz. Commercial Failure to Report Accident	1	0.00%
134	HWI	Haz. Commercial Operating while Intoxicated	1	0.00%
135	IR	Illegal Riding	1	0.00%
136	RRF	Railroad Failure to Stop	1	0.00%
137	RVL	Roadway Violation	1	0.00%
		Total	503,846	

^{*} Under the legal drinking age (under 21); violation under Chapter 48 & 125

Source: TSO Job -- CVCNTMTH

^{**} Under 21 years of age; not-a-drop, Statute 346.63(2m)

^{***} Note: This report only includes convictions entered on the driving record

Driver License

A driver license is evidence of authority to operate a motor vehicle. The two types of driver licenses are probationary or regular.

Bureau of Driver Services

(608) 266-2353

Email: <u>Wisconsin DMV email service</u> Internet: Driver License ID Card Guide

License fees in 2020 are: \$35 Non-Commercial Driver License Instruction permit \$32 Motorcycle instruction permit Driving skills exam Auto (Class D) \$15 Motorcycle (Class M) \$15 Original Probationary or Regular License \$28 Auto (Class D) Motorcycle (Class M) \$22 Renewal License –8 year \$34 Auto (Class D) Motorcycle (Class M) \$18 \$42 Auto and Motorcycle (Class D/M) Commercial Driver License Instruction permit \$30 Driving skills exam - Class A, B, C (except school bus) \$20 School bus skills exam - Class B, C, D \$15 Original or Renewal License (Classes A, B and/or C with or without endorsements \$74 \$5 Add Class(es) to existing license (cost is for each class added, with an additional \$10 Federal Verification fee) HME-TSA Assessment Fee \$34 (this is in addition to the Regular Renewal fee, Duplicate fee, etc. which would include the \$10. The only time it would be \$44 would be for a HazMat renewal application) \$5 Add Endorsements (each) to existing license Lift (No CMV operation in interstate commerce) restriction \$14 Lift (No CMV operation with air brakes) restriction \$14

Commercial Driver License (CDL)

A commercial driver license (CDL) is required for anyone operating a vehicle that:

- Weighs over 26,000 pounds. To determine the weight of the vehicle, use the highest of the following weights:
 - manufacturer's gross vehicle weight rating (GVWR)
 - o manufacturer's gross combination weight rating (GCWR)
 - actual weight
 - registered weight
- Carries hazardous materials that require placarding under federal law. (Placarding requirements are found in <u>Title 49</u>, <u>Code of Federal Motor Carrier Safety Regulations</u>, part 397.)
- Is designed or used to carry 16 or more persons including the driver.

Class A, B, & C Drivers Licensed by County

	Valid (1)	Withdrawn (2)	Total (1) and (2)	Expired (3)
ADAMS	1,384	676	2,060	89
ASHLAND	878	378	1,256	39
BARRON	2,910	1,212	4,122	186
BAYFIELD	825	403	1,228	63
BROWN	7,852	4,124	11,976	562
BUFFALO	1,083	374	1,457	55
BURNETT	966	441	1,407	59
CALUMET	1,961	788	2,749	56
CHIPPEWA	3,895	1,520	5,415	148
CLARK	2,288	808	3,096	74
COLUMBIA	2,978	1,361	4,339	133
CRAWFORD	871	349	1,220	45
DANE	9,612	5,278	14,890	1,213
DODGE	4,599	1,791	6,390	199
DOOR	1,203	539	1,742	47
DOUGLAS	2,019	1,062	3,081	252
DUNN	2,418	909	3,327	127
EAU CLAIRE	3,322	1,676	4,998	202
FLORENCE	326	169	495	29
FOND DU LAC	4,521	1,876	6,397	227
FOREST	660	339	999	36
GRANT	2,707	1,066	3,773	141
GREEN	2,131	798	2,929	79
GREEN LAKE	1,196	473	1,669	51
IOWA	1,438	545	1,983	55
IRON	414	181	595	36
JACKSON	1,274	559	1,833	75
JEFFERSON	3,653	1,625	5,278	170
JUNEAU	1,604	729	2,333	106
KENOSHA	5,186	2,247	7,433	621
KEWAUNEE	1,350	403	1,753	24
LA CROSSE	3,535	1,834	5,369	227
LAFAYETTE	1,224	399	1,623	52
LANGLADE	1,304	586	1,890	67
LINCOLN	1,606	772	2,378	74
MANITOWOC	3,486	1,456	4,942	146
MARATHON	5,728	2,600	8,328	284
MARINETTE	2,069	1,180	3,249	145
MARQUETTE	954	493	1,447	42
MENOMINEE	117	91	208	15
MILWAUKEE	20,396	10,989	31,385	3,849
MONROE	2,606	1,058	3,664	136
OCONTO	2,508	1,055	3,563	95
ONEIDA	1,807	1,002	2,809	92
OUTAGAMIE	6,380	3,196	9,576	346

	Valid (1)	Withdrawn (2)	Total (1) and (2)	Expired (3)
OZAUKEE	1,952	974	2,926	112
PEPIN	550	216	766	27
PIERCE	2,088	749	2,837	157
POLK	2,431	1,053	3,484	158
PORTAGE	3,060	1,268	4,328	166
PRICE	963	444	1,407	35
RACINE	6,411	3,094	9,505	633
RICHLAND	900	402	1,302	36
ROCK	5,625	3,028	8,653	538
RUSK	1,032	433	1,465	50
SAUK	3,061	1,488	4,549	166
SAWYER	781	486	1,267	80
SHAWANO	2,469	1,082	3,551	109
SHEBOYGAN	3,559	1,593	5,152	206
ST. CROIX	3,833	1,447	5,280	255
TAYLOR	1,680	511	2,191	48
TREMPEALEAU	1,937	718	2,655	82
UNKNOWN	3,466	2,150	5,616	199
VERNON	1,810	740	2,550	69
VILAS	1,068	614	1,682	55
WALWORTH	3,899	1,755	5,654	313
WASHBURN	1,022	506	1,528	71
WASHINGTON	4,919	2,237	7,156	233
WAUKESHA	8,741	5,123	13,864	607
WAUPACA	2,699	1,212	3,911	141
WAUSHARA	1,589	688	2,277	72
WINNEBAGO	4,835	2,858	7,693	343
WOOD	3,487	1,634	5,121	188
Total	211,111	99,913	311,024	15,918

(1) Valid

Number of Valid D and Probationary License Holders by County Excludes Revoked/Suspended/Canceled/Surrendered/Disqualified and Expired

(2) Withdrawn

Number of Revoked/Suspended/Canceled/Surrendered/Disqualified by County Excludes Expired Licenses

(3) Expired

Number of Expired Licenses That Are Less Than One Year Expired, by County

Source: Bureau of Drivers Services, Report YRENDDL

Commercial Driver License Statistics --- Endorsements

S (School Bus) & P (Passenger Vehicle)

Birth	(Р Е	ndorseme	nts		ndorseme	nts	S & F	P Endorseme	ents
Year	Age	Male	Female	Total	Male	Female	Total	Male	Female	Total
2002	18	13	2	15	8	2	10	5	1	6
2001	19	31	17	48	21	14	35	15	8	23
2000	20	40	3	43	26	1	27	20	1	21
1999	21	70	20	90	39	15	54	33	11	44
1998	22	71	31	102	42	22	64	33	19	52
1997	23	91	40	131	45	29	74	44	28	72
1996	24	103	41	144	50	26	76	53	27	80
1995		131	82	213	63	56	119	61	50	111
1994		126	100	226	55	77	132	52	71	123
1993	27	145	111	256	55	77	132	53	69	122
1992		179	122	301	85	79	164	82	74	156
1991		204	156	360	75	98	173	74	88	162
1990		207	177	384	78	122	200	69	109	178
1989		213	180	393	83	124	207	80	116	196
1988		237	183	420	86	111	197	81	108	189
1987		243	178	421	85	114	199	80	104	184
1986		243	200	443	78	126	204	77	117	194
1985		235	185	420	85	121	206	78	117	195
1984		283	186	469	102	112	214	94	107	201
1983		271	188	459	107	126	233	97	119	216
1982		284	186	470	105	112	217	97	110	207
1981		294	218	512	96	121	217	91	119	210
1980		312	222	534	102	134	236	99	124	223
1979		360	240	600	125	135	260	119	128	247
1978		340	219	559	110	123	233	104	115	219
1977		379	206	585	129	117	246	127	111	238
1976		399	221	620	143	133	276	142	124	266
1975		363	239	602	100	134	234	103	127	230
1974		425	236	661	110	114	224	106	111	217
1973	47	437	260	697	131	151	282	130	147	277
1972	48	511	275	786	140	137	277	139	126	265
1971	49	556	285	841	151	125	276	151	119	270
1970		552 541	291	843	156	151	307	155	146	301
1969		541	254	795	155	139	294	149	138	287
1968		552	268	820	158	140	298	153	136	289
1967		637 589	296 309	933	191 147	151 151	342	188	145 150	333
1966				898			298	142	150	292
1965		597 654	244	841	181	131	312	174	127	301
1964 1963	56 57	654 743	275 224	929 1,067	224 259	136 176	360 435	220 239	133 173	353 412
			324 217							412 409
1962 1961		776 752	317 319	1,093 1,071	250 261	170 177	420 438	242 252	167 171	409 423
1961		752 742	282	1,071 1,024	261	177 157	438 417	252 255	153	423 408
1950		742 757	282	990		137	417 406	255 262		
1959	01	/5/			268	138	400		134	396

2020 Facts and Figures

	Birth		P F	indorseme	nts	S F	ndorseme	nts	5 & F	P Endorseme	ents
	Year	Age	Male	Female	Total	Male	Female	Total	Male	Female	Total
_	1958	62	755	223	978	303	130	433	290	126	416
	1957	63	728	252	980	265	151	416	256	148	404
	1956	64	788	209	997	304	125	429	297	125	422
	1955	65	748	179	927	297	98	395	291	96	387
	1954	66	696	149	845	305	79	384	292	78	370
	1953	67	681	156	837	268	91	359	260	88	348
	1952	68	690	120	810	282	62	344	277	60	337
	1951	69	611	98	709	260	56	316	257	54	311
	1950	70	499	96	595	217	56	273	213	56	269
	1949	71	435	64	499	180	27	207	177	26	203
	1948	72	403	57	460	170	33	203	166	33	199
	1947	73	354	50	404	132	26	158	130	26	156
	1946	74	291	36	327	106	16	122	106	16	122
	1945	75	228	38	266	80	17	97	80	17	97
	1944	76	218	26	244	77	13	90	76	13	89
	1943	77	210	25	235	74	13	87	73	13	86
	1942	78	178	22	200	68	10	78	67	10	77
	1941	79	137	17	154	51	10	61	51	10	61
	1940	80	93	12	105	29	6	35	29	6	35
	1939	81	88	6	94	34	0	34	34	0	34
	1938	82	71	6	77	14	3	17	14	3	17
	1937	83	46	8	54	12	3	15	12	3	15
	1936	84	41	4	45	10	1	11	10	1	11
	1935	85	29	5	34	11	2	13	11	2	13
	1934	86	26	1	27	7	0	7	7	0	7
	1933	87	18	1	19	6	0	6	6	0	6
	1932	88	10	1	11	1	0	1	1	0	1
	1931	89	7	0	7	3	0	3	3	0	3
	1930	90	6	0	6	1	0	1	1	0	1
	1929	91	4	0	4	1	0	1	1	0	1
	1928 1927	92 93	1 1	0	1 1	0 0	0	0 0	0 0	0 0	0 0
	1927 1926	93 94	1	0	1	1	0		0	0	0
	1926	94 95	0	0	0	0	0	1 0	0	0	0
	1923	95 97	0	0	0	0	0	0	0	0	0
_	Total	31	24,780	10,282	35,062	8,789	5,833	14,622	8,508	5,588	14,096
	10141		27,700	10,202	33,002	0,703	5,055	17,022	0,500	3,300	17,000

Data shown reflects counts for the number of Valid and unexpired endorsements as of 12/01/19.

This data reflects the number of endorsements and not the number of drivers who hold these endorsements since drivers can hold multiple endorsements.

Source: Bureau of Drivers Services

Report: YRNDORS

CDL Instructions Permits are excluded.

Commercial Driver License Statistics --- Endorsements H (Hazardous Materials), N (Tank Vehicle) & T (Double/Triple Trailers)

Birth		НЕ	indorseme	nts		Endorseme			Endorsemei	nts
Year	Age	Male	Female	Total	Male	Female	Total	Male	Female	Total
2002	18	0	0	0	72	0	72	7	0	7
2001	19	4	0	4	161	2	163	35	0	35
2000	20	14	0	14	250	12	262	43	2	45
1999	21	27	2	29	354	9	363	65	3	68
1998	22	49	1	50	429	11	440	77	1	78
1997	23	70	4	74	483	15	498	90	5	95
1996	24	87	4	91	620	21	641	114	8	122
1995	25	116	3	119	617	18	635	147	5	152
1994	26	151	3	154	780	31	811	161	6	167
1993	27	150	4	154	849	27	876	205	10	215
1992	28	187	2	189	911	28	939	236	8	244
1991	29	216	8	224	995	28	1,023	258	9	267
1990	30	206	14	220	973	45	1,018	254	9	263
1989	31	232	10	242	1056	27	1,083	304	12	316
1988	32	221	9	230	1117	32	1,149	346	13	359
1987	33	213	2	215	1157	30	1,187	294	12	306
1986	34	243	6	249	1247	30	1,277	347	14	361
1985	35	253	9	262	1352	25	1,377	398	6	404
1984	36	242	7	249	1446	33	1,479	420	9	429
1983	37	279	5	284	1411	38	1,449	400	11	411
1982	38	263	5	268	1427	32	1,459	419	10	429
1981	39	289	6	295	1550	46	1,596	441	15	456
1980	40	294	8	302	1597	40	1,637	535	17	552
1979	41	317	15	332	1678	52	1,730	507	24	531
1978	42	320	10	330	1649	62	1,711	514	20	534
1977	43	349	12	361	1687	53	1,740	556	20	576
1976	44	326	14	340	1645	55	1,700	590	22	612
1975	45	345	17	362	1734	63	1,797	623	27	650
1974	46	351	16	367	1850	57	1,907	683	24	707
1973	47	347	12	359	1808	60	1,868	629	30	659
1972	48	385	7	392	2068	54	2,122	760	31	791
1971	49	473	15	488	2241	77	2,318	837	38	875

Birth		ЦБ	Indorseme			ndorseme		Т	ndorseme	ntc	
Year	Age	Male	Female	Total	Male	Female	Total	Male		Total	
1970	50	477	13	490	2442	90	2,532	940	26	966	
1969	51	440	15	455	2345	95	2,440	906	49	955	
1968	52	484	20	504	2356	93	2,449	950	41	991	
1967	53	483	14	497	2542	101	2,643	1114	38	1,152	
1966	54	532	17	549	2715	81	2,796	1159	43	1,202	
1965	55	517	23	540	2726	88	2,814	1153	41	1,194	
1964	56	551	14	565	2946	102	3,048	1253	41	1,294	
1963	57	564	23	587	3063	98	3,161	1302	37	1,339	
1962	58	634	15	649	3208	95	3,303	1398	49	1,447	
1961	59	565	12	577	3118	96	3,214	1325	41	1,366	
1960	60	525	12	537	3159	77	3,236	1388	28	1,416	
1959	61	522	15	537	3041	68	3,109	1323	30	1,353	
1958	62	509	8	517	2823	64	2,887	1235	28	1,263	
1957	63	458	9	467	2765	76	2,841	1276	37	1,313	
1956	64	370	2	372	2641	63	2,704	1211	30	1,241	
1955	65	320	6	326	2459	50	2,509	1172	31	1,203	
1954	66	274	4	278	2260	42	2,302	1062	26	1,088	
1953	67	239	3	242	2065	42	2,107	1005	28	1,033	
1952	68	162	4	166	1990	28	2,018	911	14	925	
1951	69	108	2	110	1664	37	1,701	840	23	863	
1950	70	95	3	98	1368	24	1,392	680	17	697	
1949	71	77	0	77	1201	20	1,221	618	12	630	
1948	72	62	1	63	1035	17	1,052	516	10	526	
1947	73	48	0	48	986	15	1,001	493	11	504	
1946	74	37	1	38	768	11	779	381	8	389	
1945	75	29	1	30	637	11	648	329	9	338	
1944	76	15	0	15	557	11	568	297	8	305	
1943	77	22	0	22	578	10	588	304	7	311	
1942	78	16	0	16	479	5	484	257	5	262	
1941	79	8	0	8	385	5	390	225	4	229	
1940	80	5	0	5	293	3	296	155	2	157	
1939	81	4	0	4	237	2	239	121	3	124	
1938	82	4	0	4	185	2	187	102	0	102	
1937	83	4	0	4	135	2	137	71	1	72	
1936	84	1	0	1	112	0	112	50	0	50	

											_
Birth		H E	ndorseme	nts	N E	ndorseme	ents	T E	ndorseme	nts	
 Year	Age	Male	Female	Total	Male	Female	Total	Male	Female	Total	
1935	85	0	0	0	80	2	82	33	0	33	
1934	86	3	0	3	72	0	72	39	0	39	
1933	87	0	0	0	33	0	33	10	0	10	
1932	88	0	0	0	30	1	31	11	1	12	
1931	89	0	0	0	21	0	21	8	0	8	
1930	90	0	0	0	15	0	15	6	0	6	
1929	91	0	0	0	12	0	12	5	0	5	
1928	92	0	0	0	10	0	10	4	0	4	
1927	93	0	0	0	4	0	4	1	0	1	
1926	94	0	0	0	1	0	1	1	0	1	
1925	95	0	0	0	1	0	1	0	0	0	
 1923	97	0	0	0	0	0	0	1	0	1_	
Total		16,183	467	16,650	98,761	2,740	101,501	38,929	1,200	40,129	

Footnote: Data shown reflects counts for the number of Valid and unexpired endorsements as of 12/01/20. CDL Instructions Permits are excluded.

This data reflects the number of endorsements and not the number of drivers who hold these endorsements since drivers can hold multiple endorsements.

Source: Bureau of Drivers Services

Report: YRNDORS

Instr	ructio	n Peri	mit Sta	tistics							
				Commerci	al		Regular			Motorcyc	le
D:	مالم			CDLI			REGI			CYCI	
	rth ear	Age	Male	Female	Total	Male	Female	Total	Male	Female	Total
-	2004	16	0	0	0	23,778	24,240	48,018	26	1	27
	2003	17	0	0	0	4,292	3,911	8,203	96	10	106
	2002	18	142	2	144	3,572	3,208	6,780	271	19	290
	2001	19	195	12	207	2,874	2,694	5,568	461	36	497
	2000	20	174	12	186	1,884	1,930	3,814	458	38	496
	1999	21	198	12	210	1,462	1,630	3,092	460	38	498
	1998	22	176	21	197	1,236	1,374	2,610	397	44	441
	1997	23	179	9	188	1,028	1,204	2,232	379	37	416
	1996	24	166	8	174	870	1,075	1,945	356	47	403
	1995	25	164	8	172	769	952	1,721	337	34	371
	1994	26	158	12	170	720	876	1,596	311	25	336
	1993	27	169	22	191	652	844	1,496	294	43	337
	1992	28	151	13	164	593	715	1,308	255	32	287
	1991	29	139	20	159	564	693	1,257	270	25	295
	1990	30	138	25	163	499	660	1,159	189	28	217
	1989	31	139	19	158	417	587	1,004	228	31	259
	1988	32	115	13	128	440	510	950	203	28	231
	1987	33	125	19	144	320	423	743	170	29	199
	1986	34	117	19	136	297	397	694	166	34	200
	1985	35	119	12	131	294	357	651	167	35	202
	1984	36	124	9	133	298	312	610	169	24	193
	1983	37	113	17	130	255	302	557	144	29	173
	1982	38	99	8	107	196	255	451	135	21	156
	1981	39	83	10	93	197	271	468	144	9	153
	1980	40	75	17	92	184	265	449	143	28	171
	1979	41	95	17	112	187	214	401	142	22	164
	1978	42	86	11	97	187	191	378	108	22	130
	1977	43	79	15	94	143	156	299	98	24	122
	1976	44	72	14	86	110	165	275	103	18	121
	1975	45	60	10	70	123	157	280	123	26	149
	1974	46	57	6	63	126	136	262	121	22	143
	1973	47	62	11	73	105	126	231	107	25	132
	1972	48	52	17	69	111	132	243	83	15	98
	1971	49	75	15	90	97	141	238	92	31	123
	1970	50	80	11	91	99	131	230	97	29	126

			Commerci	al		Regular	5 55		Motorcyc	le
			CDLI	ai		REGI			CYCI	ic
Birth										
Year	Age	Male	Female	Total	Male	Female	Total	Male	Female	Total
196	9 51	59	11	70	108	106	214	96	23	119
196	8 52	60	11	71	104	134	238	79	32	111
196	7 53	55	17	72	105	102	207	98	15	113
196	6 54	37	7	44	78	103	181	84	22	106
196	5 55	47	7	54	81	106	187	91	20	111
196	4 56	49	5	54	82	104	186	73	21	94
196	3 57	56	8	64	84	104	188	51	20	71
196	2 58	54	9	63	69	89	158	66	12	78
196	1 59	63	13	76	66	100	166	65	11	76
196	0 60	34	6	40	78	70	148	49	7	56
195	9 61	34	7	41	58	59	117	42	10	52
195	8 62	37	3	40	59	65	124	35	8	43
195	7 63	24	7	31	41	50	91	37	4	41
195	6 64	17	3	20	42	48	90	33	5	38
195	5 65	14	2	16	35	34	69	34	3	37
195	4 66	19	1	20	34	31	65	25	2	27
195	3 67	23	2	25	34	40	74	15	4	19
195	2 68	10	2	12	33	23	56	18	4	22
195	1 69	7	3	10	18	29	47	14	1	15
195	0 70	7	1	8	14	25	39	15	1	16
194	9 71	8	1	9	14	13	27	7	3	10
194	8 72	6	0	6	13	16	29	9	0	9
194	7 73	8	0	8	8	11	19	4	2	6
194	6 74	4	0	4	10	12	22	6	0	6
194	5 75	0	1	1	7	6	13	2	1	3
194	4 76	2	0	2	9	10	19	0	0	0
194	3 77	2	0	2	6	10	16	3	0	3
194	2 78	1	0	1	7	7	14	1	0	1
194	1 79	1	0	1	5	4	9	1	0	1
194	0 80	0	0	0	2	5	7	1	0	1
193	9 81	0	0	0	3	6	9	3	0	3
193	8 82	0	0	0	7	5	12	2	0	2
193	7 83	0	0	0	2	6	8	1	0	1
193	6 84	0	0	0	3	7	10	1	0	1
193	5 85	0	0	0	3	2	5	0	0	0
193	4 86	0	0	0	6	1	7	0	0	0

_											
				Commerci	al		Regular			Motorcycl	e
				CDLI			REGI			CYCI	
	Birth										
_	Year	Age	Male	Female	Total	Male	Female	Total	Male	Female	Total
	1933	87	0	0	0	4	4	8	0	0	0
	1932	88	0	0	0	5	4	9	0	0	0
	1931	89	0	0	0	6	2	8	0	0	0
	1930	90	0	0	0	4	1	5	0	0	0
	1929	91	0	0	0	0	2	2	1	0	1
	1928	92	0	0	0	4	1	5	0	0	0
	1927	93	0	0	0	1	1	2	0	0	0
	1926	94	0	0	0	2	1	3	0	0	0
	1925	95	0	0	0	1	0	1	0	0	0
	1924	96	0	0	0	1	0	1	0	0	0
	Total	•	4,714	573	5,287	50,335	52,793	103,128	8,365	1,190	9,555

Footnote: Commercial and Regular instruction permit statistics include all types of status except those which expired prior to 12/01/20.

Motorcycle instruction permit statistics include all types of status except those which expired prior to 06/01/19 (due to seasonal nature of this license type)

Source: Bureau of Drivers Services

Report: YRIPRMIT

Commercial Driving School

A driver training school teaches students to operate a motor vehicle. DMV licenses schools and instructors and inspects them to ensure they continue to meet licensing requirements. There are 177 licensed driving schools employing 846 instructors.

Bureaus of Driver Services Qualifications and Issuance Section (608) 264-7495

Email: dotdrvrtrnschool@dot.wi.gov

Motorcycle License

A motorcycle is a motor vehicle designed and built to have no more than three wheels. It must have its own power source capable of speeds more than 30 mph with a 150-pound rider, under ideal road conditions.

For questions, contact: Bureau of Driver Services DMV Communication Center (608) 266-2261

Email: Wisconsin DMV email service

Motorcycle License Class M Statistics

		Pr	obationary	/		Regular	
Birth Year	Λαο	Male	Female	Total	Male	Female	Total
2004	Age 16	80	11	91	0	0	0
2004	17	295	41	336	0	0	0
2003	18	534	72	606	16	0	16
2002	19	104	6	110	639	94	733
2000	20	43	13	56	1,073	142	1,215
1999	21	33	7	40	1,484	226	1,710
1998	22	21	4	25	1,791	252	2,043
1997	23	9	1	10	2,101	335	2,436
1996	24	2	0	2	2,555	450	3,005
1995	25	8	0	8	2,864	506	3,370
1994	26	3	1	4	3,049	531	3,580
1993	27	4	2	6	3,224	600	3,824
1992	28	6	1	7	3,810	692	4,502
1991	29	5	0	5	4,160	799	4,959
1990	30	3	0	3	4,413	854	5,267
1989	31	5	2	7	4,903	924	5,827
1988	32	0	0	0	4,948	990	5,938
1987	33	3	1	4	5,181	1,061	6,242
1986	34	2	2	4	4,983	971	5,954
1985	35	4	0	4	5,117	999	6,116
1984	36	2	0	2	5,462	1,093	6,555
1983	37	3	0	3	5,464	1,115	6,579
1982	38	1	0	1	5,773	1,202	6,975
1981	39	3	0	3	5,758	1,352	7,110
1980	40	5	0	5	6,088	1,340	7,428
1979	41	1	0	1	6,264	1,425	7,689
1978	42	2	0	2	5,975	1,372	7,347
1977	43	3	0	3	6,212	1,494	7,706
1976	44	2	0	2	6,289	1,527	7,816
1975	45	1	0	1	6,721	1,580	8,301
1974	46	3	0	3	6,898	1,569	8,467
1973	47	1	1	2	6,758	1,647	8,405
1972	48	4	0	4	7,536	1,768	9,304
1971	49	1	0	1	8,436	2,031	10,467
1970	50	2	0	2	9,202	2,173	11,375
1969	51	0	0	0	9,178	2,145	11,323
1968	52	4	0	4	9,753	2,218	11,971
1967	53	1	0	1	10,264	2,343	12,607
1966	54	1	0	1	10,645	2,341	12,986
1965	55	2	0	2	11,320	2,439	13,759

		Pr	obationary	/		Regular	
Birth	_						
Year	Age	Male	Female	Total	Male	Female	Total
1964	56 	2	0	2	12,651	2,744	15,395
1963	57	1	0	1	13,161	2,729	15,890
1962	58	1	0	1	13,339	2,794	16,133
1961	59	0	0	0	14,044	2,686	16,730
1960	60	2	0	2	13,906	2,570	16,476
1959	61	0	0	0	14,122	2,447	16,569
1958	62	1	0	1	13,833	2,255	16,088
1957	63	1	0	1	14,036	2,242	16,278
1956	64	0	0	0	13,439	2,007	15,446
1955	65	0	0	0	13,078	1,946	15,024
1954	66	0	0	0	12,786	1,821	14,607
1953	67	1	0	1	11,763	1,603	13,366
1952	68	0	0	0	11,068	1,447	12,515
1951	69	0	0	0	10,712	1,230	11,942
1950	70	0	0	0	9,469	1,081	10,550
1949	71	0	0	0	8,811	1,066	9,877
1948	72	0	0	0	7,966	906	8,872
1947	73	0	0	0	7,537	783	8,320
1946	74	0	0	0	5,989	671	6,660
1945	75	0	0	0	4,615	540	5,155
1944	76	0	0	0	4,306	475	4,781
1943	77	0	0	0	4,100	408	4,508
1942	78	0	0	0	3,570	404	3,974
1941	79	0	0	0	2,895	245	3,140
1940	80	0	0	0	2,471	257	2,728
1939	81	0	0	0	2,042	165	2,207
1938	82	0	0	0	1,892	209	2,101
1937	83	0	0	0	1,558	130	1,688
1936	84	0	0	0	1,398	105	1,503
1935	85	0	0	0	1,165	99	1,264
1934	86	0	0	0	930	67	997
1933	87	0	0	0	754	64	818
1932	88	0	0	0	642	50	692
1931	89	0	0	0	488	38	526
1930	90	0	0	0	424	24	448
1929	91	0	0	0	335	15	350
1928	92	0	0	0	302	14	316
1927	93	0	0	0	226	20	246
1926	94	0	0	0	172	12	184
1925	95	0	0	0	97	5	102
1924	96	0	0	0	81	5	86

		Pr	obationar	у		Regular	
Birth							
Year	Age	Male	Female	Total	Male	Female	Total
1923	97	0	0	0	58	1	59
1922	98	0	0	0	28	3	31
1921	99	0	0	0	14	0	14
1920	100	0	0	0	15	0	15
1919	101	0	0	0	6	0	6
1918	102	0	0	0	2	0	2
1915	105	0	0	0	1	0	1
Total		1,215	165	1,380	462,604	82,983	545,587

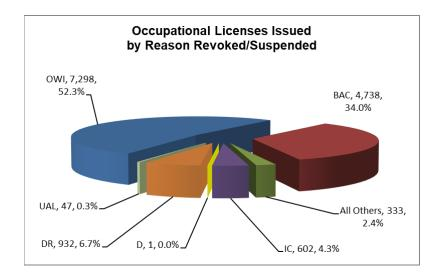
Footnote: Data shown reflects counts for the number Class M license holders and includes those drivers who were Revoked, Suspended, Canceled, Surrendered or Disqualified. Licenses which expired prior to 12/01/20 are not included.

Source: Bureau of Drivers Services

Report: YRMOTOR

Occupational License

An occupational license is a restricted license that allows a person to drive to and from work, school, church, and to meet the requirements of a driver safety plan.



BAC - Administrative Suspension, Blood Alcohol Content

D - Drug Conviction, 17 years old or older on date of conviction

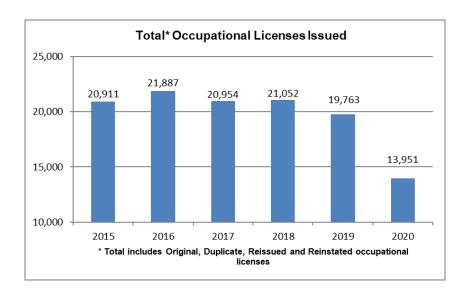
DR - Driver Record, Accumulation of Points

IC - Implied Consent

OWI - Operating under the influence of Intoxicant or Controlled Substance

UAL - Underage Alcohol

Source: Bureau of Driver Services, TSO Report OCCUPTNL



Source: Bureau of Driver Services, TSO Report OCCUPTNL

School Bus (S) endorsement

A School Bus Endorsement (S) is required for anyone operating a school bus to transport:

- Pupils to/from public and private schools (and in some instances vocational, technical and adult education programs)
- Pupils to/from curricular or extra-curricular school activities
- Pupils to/from religious instruction when school is in session
- Children (under 21) with exceptional needs to/from approved educational programs

Bureau of Driver Services

(608) 264-7447

Email: Wisconsin DMV email service

Driver License/ID Cards Issued

ID/Licenses Issued in 2020													
Туре	Jan	Feb	Mar	Apr	May	Jun	Jul	Aug	Sep	Oct	Nov	Dec	Year to Date
Photo Identification Card													
Original	3,439	3,656	2,906	1,131	1,762	3,558	3,798	3,830	3,903	4,568	2,844	2,329	37,724
Renewal	3,644	3,382	2,718	1,229	1,564	2,344	2,521	2,454	2,708	3,350	2,022	1,777	29,713
Duplicate	6,629	6,318	5,089	2,606	3,611	5,404	5,761	5,831	6,357	7,064	5,030	4,785	64,485
Regular Instruction Permit (Class D)													
Original	5,770	6,050	5,096	642	5,665	7,164	7,440	7,182	5,485	6,175	5,208	5,493	67,370
Renewal	1,746	1,969	1,981	656	2,268	2,998	3,141	2,824	2,270	2,407	1,589	1,556	25,405
Duplicate	302	301	242	85	217	298	296	248	233	245	235	229	2,931
Motorcycle Instruction Permit (Class M)													
Original	20	80	475	163	1,158	1,588	1,179	794	362	98	50	15	5,982
Renewal	45	114	598	229	786	903	510	270	163	32	25	22	3,697
Duplicate	0	1	0	0	1	2	3	3	4	1	0	0	15
Commercial Instruction Permit (Class ABC)													
Original	837	763	533	270	350	498	549	646	547	538	381	452	6,364
Renewal	429	368	287	142	156	289	299	333	350	277	176	254	3,360
Duplicate	39	35	35	14	11	23	33	35	29	29	24	28	335
Change of Authority	43	53	31	19	15	19	13	26	42	28	24	38	351
Probationary (Class DM)													
Original	6,271	5,116	3,760	130	11,006	9,900	8,696	8,250	6,893	4,332	6,490	6,684	77,528
Duplicate	1,246	1,225	1,021	496	772	1,185	1,247	1,393	1,230	1,349	1,001	980	13,145
Change of Authority	10	9	8	3	36	128	155	189	104	65	22	14	743

ID/Licenses Issued in 2020													
Туре	Jan	Feb	Mar	Apr	May	Jun	Jul	Aug	Sep	Oct	Nov	Dec	Year to Date
Regular (Class ABCDM)													
Original	10,906	7,559	7,971	3,142	8,417	12,925	12,917	12,909	11,085	11,138	7,629	8,446	115,044
Renewal	44,960	41,173	35,263	3,737	35,322	57,690	53,878	44,859	45,293	44,145	34,364	34,083	474,767
Duplicate	32,185	30,886	24,383	7,826	11,512	19,291	22,085	24,614	29,054	29,011	17,998	16,359	265,204
Change of Authority	921	840	926	546	723	1,776	1,854	1,837	1,518	1,266	733	745	13,685
Occupational (Class DM)													
Original	1,125	898	965	399	614	646	667	760	790	839	756	776	9,235
Duplicate	23	26	22	2	7	25	12	14	21	21	12	16	201
Moped Instruction Permit (Class D)													
Original	0	0	0	0	0	0	0	0	0	0	0	0	0
Renewal	2	0	0	1	0	1	1	0	0	0	0	0	5
Juvenile Instruction Permit (Class D)													
Original	0	0	0	0	0	0	0	0	0	0	0	0	0
Renewal	0	0	0	0	0	0	0	0	0	0	0	0	0
Duplicate	0	0	0	0	0	0	0	0	0	0	0	0	0
Juvenile Probationary (Class D)													
Original	0	0	0	0	0	0	0	0	0	0	0	0	0
Duplicate	0	0	0	0	0	0	0	0	0	0	0	0	0
Special Restricted Instruction Permit (Class D)													
Original	0	0	0	0	0	0	0	0	0	0	0	0	0
Renewal	0	0	0	0	0	0	0	0	0	0	0	0	0

Jan	Feb	Mar	Apr	May	Jun	Jul	Aug	Sep	Oct	Nov	Dec	Year to Date
0	0	0	0	0	0	0	0	0	0	0	0	0
0	0	0	0	0	1	0	0	0	0	0	0	1
0	0	0	0	0	0	0	0	0	0	0	0	0
28,368	24,122	21,706	5,877	28,972	36,279	35,246	34,371	29,065	27,688	23,358	24,195	319,247
50,826	47,006	40,847	5,994	40,096	64,226	60,349	50,741	50,784	50,211	38,176	37,692	536,948
40,424	38,792	30,792	11,029	16,131	26,228	29,437	32,138	36,928	37,720	24,300	22,397	346,316
974	902	965	568	774	1,923	2,022	2,052	1,664	1,359	779	797	14,779
	0 0 0 28,368 50,826 40,424	0 0 0 0 0 0 28,368 24,122 50,826 47,006 40,424 38,792	0 0 0 0 0 0 0 0 0 28,368 24,122 21,706 50,826 47,006 40,847 40,424 38,792 30,792	0 0 0 0 0 0 0 0 0 0 0 0 0 0 0 0 0 0 0	0 0 0 0 0 0 0 0 0 0 0 0 0 0 0 0 0 0 0	0 0 0 0 0 0 0 0 1 0 0 0 0 0 0 0 0 0 0 0 0 0	0 0 0 0 0 0 0 0 0 0 0 0 0 0 0 0 0 0 0	0 0 0 0 0 0 0 0 0 0 0 0 0 0 0 0 0 0 0	0 0 0 0 0 0 0 0 0 0 0 0 0 0 0 0 0 0 0	0 0	0 0 0 0 0 0 0 0 0 0 0 0 0 0 0 0 0 0 0	0 0 0 0 0 0 0 0 0 0 0 0 0 0 0 0 0 0 0

Source: WISDOT/DMV-Bureau of Driver Services-Report No. P7913205

Drivers Licensed by County

a by county	Valid (1)	Withdrawn (2)	Total (1) and (2)	Expired (3)
ADAMS	15,830	397	16,227	508
ASHLAND	11,478	245	11,723	398
BARRON	35,941	657	36,598	1,100
BAYFIELD	12,436	201	12,637	365
BROWN	186,732	3,355	190,087	5,530
BUFFALO	10,398	130	10,528	300
BURNETT	13,646	205	13,851	483
CALUMET	34,573	378	34,951	682
CHIPPEWA	47,310	914	48,224	1,168
CLARK	21,604	298	21,902	508
COLUMBIA	43,477	874	44,351	1,032
CRAWFORD	11,797	187	11,984	302
DANE	389,750	5,406	395,156	16,774
DODGE	63,461	1,266	64,727	1,639
DOOR	24,543	300	24,843	676
DOUGLAS	32,326	866	33,192	1,386
DUNN	30,345	556	30,901	966
EAU CLAIRE	71,746	1,485	73,231	2,422
FLORENCE	3,810	49	3,859	125
FOND DU LAC	73,701	1,438	75,139	1,991
FOREST	6,941	190	7,131	258
GRANT	33,811	492	34,303	908
GREEN	27,666	424	28,090	682
GREEN LAKE	13,893	293	14,186	369
IOWA	18,182	236	18,418	436
IRON	5,042	59	5,101	153
JACKSON	13,884	381	14,265	426
JEFFERSON	60,426	1,103	61,529	1,583
JUNEAU	19,193	547	19,740	615
KENOSHA	119,509	2,691	122,200	4,369
KEWAUNEE	15,563	198	15,761	299
LA CROSSE	83,225	1,542	84,767	2,758
LAFAYETTE	11,745	158	11,903	2,738
LANGLADE	15,023	275	15,298	433
LINCOLN	22,167	375	22,542	601
MANITOWOC	59,645	936	60,581	1,620
MARATHON	101,714	1,668	103,382	2,717
MARINETTE	32,047	526	32,573	1,014
MARQUETTE	12,057	258	12,315	309
MENOMINEE	2,343	141	2,484	153
MILWAUKEE	552,513		572,178	28,344
MONROE	332,313	19,665 655	31,829	28,344 924
OCONTO	29,856	423	30,279	639
ONEIDA	30,451	423 441	30,279	855
ONLIDA	30,431	441	30,032	

	Valid (1)	Withdrawn (2)	Total (1) and (2)	Expired (3)
OUTAGAMIE	142,720	2,126	144,846	3,501
OZAUKEE	72,210	723	72,933	2,008
PEPIN	5,400	723 71	72,533 5,471	127
PIERCE	31,334	371	31,705	1,030
POLK	35,730	544	36,274	1,067
PORTAGE	50,741	819	51,560	1,346
PRICE	11,199	176	11,375	304
RACINE	136,273	3,725	139,998	4,854
RICHLAND	11,554	229	11,783	304
ROCK	116,438	2,805	119,243	4,308
RUSK	10,823	198	11,021	294
SAUK	47,969	1,103	49,072	1,438
SAWYER	13,306	260	13,566	490
SHAWANO	30,021	596	30,617	807
SHEBOYGAN	84,269	1,580	85,849	2,282
ST. CROIX	71,994	760	72,754	2,041
TAYLOR	14,310	193	14,503	354
TREMPEALEAU	21,487	336	21,823	562
UNKNOWN	81,657	1,116	82,773	2,286
VERNON	21,171	310	21,481	509
VILAS	19,363	364	19,727	648
WALWORTH	76,782	1,360	78,142	2,565
WASHBURN	13,509	192	13,701	397
WASHINGTON	105,382	1,465	106,847	2,383
WAUKESHA	318,844	3,814	322,658	8,799
WAUPACA	39,424	681	40,105	1,048
WAUSHARA	18,045	346	18,391	479
WINNEBAGO	123,306	2,272	125,578	3,681
WOOD	55,244	994	56,238	1,588
Total	4,233,479	82,413	4,315,892	140,618

⁽¹⁾ Valid -- Number of Valid D and Probationary License Holders by County Excludes Revoked/Suspended/Canceled/Surrendered/Disqualified and Expired

(3) Expired -- Number of Expired Licenses That Are Less Than One Year Expired by County

Source: Bureau of Drivers Services, Report YRENDDL

⁽²⁾ Withdrawn -- Number of Revoked/Suspended/Canceled/Surrendered/Disqualified by County Excludes Expired Licenses

Drivers Licensed – Probationary

Dinth			Valid (1)		W	/ithdrawn (2))	(Valid and Withdrawn)			
Birth Year	Age	Male	Female	Total	Male	Female	Total	Male	Female	Total	
2004	16	18,270	18,999	37,269	62	27	89	18,332	19,026	37,358	
2003	17	24,230	24,524	48,754	336	163	499	24,566	24,687	49,253	
2002	18	24,315	23,792	48,107	717	387	1,104	25,032	24,179	49,211	
2001	19	7,528	6,551	14,079	554	277	831	8,082	6,828	14,910	
2000	20	5,062	4,525	9,587	499	284	783	5,561	4,809	10,370	
1999	21	3,104	2,957	6,061	353	192	545	3,457	3,149	6,606	
1998	22	2,099	2,168	4,267	227	152	379	2,326	2,320	4,646	
1997	23	1,522	1,565	3,087	182	121	303	1,704	1,686	3,390	
1996	24	1,243	1,219	2,462	142	105	247	1,385	1,324	2,709	
1995	25	1,030	1,052	2,082	136	76	212	1,166	1,128	2,294	
1994	26	1,000	974	1,974	120	72	192	1,120	1,046	2,166	
1993	27	895	869	1,764	100	67	167	995	936	1,931	
1992	28	821	800	1,621	113	64	177	934	864	1,798	
1991	29	738	754	1,492	92	48	140	830	802	1,632	
1990	30	722	694	1,416	84	53	137	806	747	1,553	
1989	31	575	629	1,204	72	41	113	647	670	1,317	
1988	32	581	555	1,136	62	37	99	643	592	1,235	
1987	33	489	463	952	55	21	76	544	484	1,028	
1986	34	451	439	890	39	31	70	490	470	960	
1985	35	411	349	760	48	20	68	459	369	828	
1984	36	397	318	715	32	11	43	429	329	758	
1983	37	369	322	691	32	11	43	401	333	734	
1982	38	302	271	573	33	9	42	335	280	615	
1981	39	297	268	565	30	10	40	327	278	605	
1980	40	290	232	522	32	6	38	322	238	560	
1979	41	242	221	463	24	8	32	266	229	495	
1978	42	242	171	413	11	8	19	253	179	432	
1977	43	198	165	363	15	6	21	213	171	384	
1976	44	151	155	306	8	1	9	159	156	315	
1975	45	165	146	311	10	4	14	175	150	325	
1974	46	174	105	279	7	2	9	181	107	288	
1973	47	129	106	235	9	2	11	138	108	246	
1972	48	145	122	267	5	1	6	150	123	273	
1971	49	119	104	223	4	2	6	123	106	229	
1970	50	140	80	220	11	2	13	151	82	233	
1969	51	103	72	175	5	3	8	108	75	183	
1968	52	95	79	174	3	1	4	98	80	178	
1967	53	89	61	150	5	1	6	94	62	156	
1966	54	80	51	131	4	3	7	84	54	138	
1965	55	90	57	147	4	2	6	94	59	153	
1964	56	79	56	135	4	0	4	83	56	139	
1963	57	67	55	122	5	0	5	72	55	127	
1962	58	61	46	107	3	0	3	64	46	110	
1961	59	68	43	111	2	1	3	70	44	114	
1960	60	55	35	90	4	1	5	59	36	95	
1959	61	41	28	69	2	1	3	43	29	72	
1958	62	57	18	75	2	0	2	59	18	77	

		Valid (1)			V	/ithdrawn (2)		(Valid and Withdrawn)		
Birth										
Year	Age	Male	Female	Total	Male	Female	Total	Male	Female	Total
1957	63	40	19	59	2	1	3	42	20	62
1956	64	32	10	42	3	0	3	35	10	45
1955	65	34	9	43	0	0	0	34	9	43
1954	66	24	10	34	1	0	1	25	10	35
1953	67	16	7	23	0	0	0	16	7	23
1952	68	19	4	23	0	0	0	19	4	23
1951	69	19	8	27	0	0	0	19	8	27
1950	70	10	3	13	0	0	0	10	3	13
1949	71	9	1	10	0	0	0	9	1	10
1948	72	6	4	10	0	0	0	6	4	10
1947	73	7	2	9	0	0	0	7	2	9
1946	74	6	1	7	0	0	0	6	1	7
1945	75	8	1	9	0	0	0	8	1	9
1944	76	2	1	3	0	0	0	2	1	3
1943	77	1	2	3	0	0	0	1	2	3
1942	78	3	0	3	0	0	0	3	0	3
1940	80	3	0	3	0	0	0	3	0	3
1939	81	1	0	1	0	0	0	1	0	1
1938	82	2	2	4	0	0	0	2	2	4
1937	83	0	1	1	0	0	0	0	1	1
1936	84	1	0	1	0	0	0	1	0	1
1928	92	0	0	0	0	0	0	0	0	0
Total	•	99,403	97,459	196,862	4,644	2,507	7,151	104,047	99,966	204,013

(1) Valid

Number of Valid Probationary License Holders by Age and Sex Excludes Revoked/Suspended/Canceled/Surrendered/Disqualified and Expired

(2) Withdrawn

Number of Revoked/Suspended/Canceled/Surrendered/Disqualified by Age and Sex Excludes Expired Licenses

Source: Bureau of Drivers Services, Report YRNDPROB

Drivers Licensed – Probationary and Regular

Birth			Valid (1)		W	ithdrawn ((2)	(Valid	and Withdr	awn)
Year	Age	Male	Female	Total	Male	Female	Total	Male	Female	Total
2004	16	16,148	16,864	33,012	55	21	76	16,203	16,885	33,088
2003	17	23,903	24,195	48,098	289	143	432	24,192	24,338	48,530
2002	18	26,573	26,242	52,815	665	368	1,033	27,238	26,610	53,848
2001	19	27,179	26,806	53,985	693	344	1,037	27,872	27,150	55,022
2000	20	29,374	28,626	58,000	920	506	1,426	30,294	29,132	59,426
1999	21	30,312	29,399	59,711	1,110	558	1,668	31,422	29,957	61,379
1998	22	30,891	30,390	61,281	1,271	721	1,992	32,162	31,111	63,273
1997	23	31,514	30,940	62,454	1,354	794	2,148	32,868	31,734	64,602
1996	24	32,395	31,503	63,898	1,614	872	2,486	34,009	32,375	66,384
1995	25	32,719	32,178	64,897	1,719	943	2,662	34,438	33,121	67,559
1994	26	33,562	33,242	66,804	1,831	1,027	2,858	35,393	34,269	69,662
1993	27	32,520	31,935	64,455	1,530	887	2,417	34,050	32,822	66,872
1992	28	33,489	32,630	66,119	1,589	869	2,458	35,078	33,499	68,577
1991	29	34,404	33,956	68,360	1,525	834	2,359	35,929	34,790	70,719
1990	30	35,095	34,828	69,923	1,606	968	2,574	36,701	35,796	72,497
1989	31	34,749	34,642	69,391	1,668	899	2,567	36,417	35,541	71,958
1988	32	34,470	34,608	69,078	1,677	905	2,582	36,147	35,513	71,660
1987	33	34,679	34,875	69,554	1,616	896	2,512	36,295	35,771	72,066
1986	34	35,246	35,132	70,378	1,560	843	2,403	36,806	35,975	72,781
1985	35	34,803	34,671	69,474	1,312	763	2,075	36,115	35,434	71,549
1984	36	34,819	34,576	69,395	1,274	708	1,982	36,093	35,284	71,377
1983	37	34,008	34,479	68,487	1,169	657	1,826	35,177	35,136	70,313
1982	38	35,037	34,888	69,925	1,204	670	1,874	36,241	35,558	71,799
1981	39	34,714	34,530	69,244	1,183	658	1,841	35,897	35,188	71,085
1980	40	35,011	34,656	69,667	1,224	680	1,904	36,235	35,336	71,571
1979	41	34,516	33,853	68,369	1,120	629	1,749	35,636	34,482	70,118
1978	42	32,569	32,262	64,831	1,012	517	1,529	33,581	32,779	66,360
1977	43	32,200	31,848	64,048	880	492	1,372	33,080	32,340	65,420
1976	44	30,732	30,375	61,107	812	440	1,252	31,544	30,815	62,359
1975	45	30,887	30,289	61,176	770	431	1,201	31,657	30,720	62,377
1974	46	30,950	30,146	61,096	764	417	1,181	31,714	30,563	62,277
1973	47	29,336	29,477	58,813	694	373	1,067	30,030	29,850	59,880
1972	48	30,524	30,421	60,945	696	382	1,078	31,220	30,803	62,023
1971	49	33,378	33,139	66,517	678	380	1,058	34,056	33,519	67,575
1970	50	35,446	35,210	70,656	761	374	1,135	36,207	35,584	71,791
1969	51	33,873	33,265	67,138	640	327	967	34,513	33,592	68,105
1968	52	33,763	33,684	67,447	616	298	914	34,379	33,982	68,361
1967	53	34,165	34,105	68,270	590	286	876	34,755	34,391	69,146
1966	54	35,315	35,659	70,974	631	310	941	35,946	35,969	71,915
1965	55	36,172	36,425	72,597	570	292	862	36,742	36,717	73,459

Birth			Valid (1)		W	ithdrawn	(2)	(Valid	and Withdr	awn)
Year	Age	Male	Female	Total	Male	Female	Total	Male	Female	Total
1964	56	38,407	38,979	77,386	595	274	869	39,002	39,253	78,255
1963	57	38,809	39,271	78,080	547	243	790	39,356	39,514	78,870
1962	58	39,537	40,307	79,844	560	252	812	40,097	40,559	80,656
1961	59	40,142	40,897	81,039	535	230	765	40,677	41,127	81,804
1960	60	39,675	41,065	80,740	523	202	725	40,198	41,267	81,465
1959	61	39,275	40,135	79,410	448	207	655	39,723	40,342	80,065
1958	62	38,446	38,854	77,300	427	153	580	38,873	39,007	77,880
1957	63	37,929	38,878	76,807	385	138	523	38,314	39,016	77,330
1956	64	37,070	36,988	74,058	342	135	477	37,412	37,123	74,535
1955	65	35,524	35,962	71,486	278	141	419	35,802	36,103	71,905
1954	66	34,953	35,747	70,700	275	129	404	35,228	35,876	71,104
1953	67	32,776	33,406	66,182	242	98	340	33,018	33,504	66,522
1952	68	32,064	32,878	64,942	247	112	359	32,311	32,990	65,301
1951	69	30,882	31,260	62,142	193	114	307	31,075	31,374	62,449
1950	70	28,275	29,056	57,331	190	103	293	28,465	29,159	57,624
1949	71	27,084	28,245	55,329	181	125	306	27,265	28,370	55,635
1948	72	25,837	26,970	52,807	187	130	317	26,024	27,100	53,124
1947	73	25,616	26,674	52,290	174	115	289	25,790	26,789	52,579
1946	74	21,746	23,161	44,907	161	139	300	21,907	23,300	45,207
1945	75	17,481	18,553	36,034	163	110	273	17,644	18,663	36,307
1944	76	16,814	18,228	35,042	153	131	284	16,967	18,359	35,326
1943	77	16,783	18,359	35,142	159	143	302	16,942	18,502	35,444
1942	78	15,617	17,613	33,230	142	166	308	15,759	17,779	33,538
1941	79	13,066	14,775	27,841	156	135	291	13,222	14,910	28,132
1940	80	11,657	13,449	25,106	146	162	308	11,803	13,611	25,414
1939	81	10,422	11,966	22,388	156	151	307	10,578	12,117	22,695
1938	82	9,969	11,481	21,450	179	186	365	10,148	11,667	21,815
1937	83	8,646	10,356	19,002	129	180	309	8,775	10,536	19,311
1936	84	7,902	9,146	17,048	179	193	372	8,081	9,339	17,420
1935	85	6,781	8,044	14,825	169	179	348	6,950	8,223	15,173
1934	86	5,970	7,074	13,044	130	173	303	6,100	7,247	13,347
1933	87	4,842	5,944	10,786	136	171	307	4,978	6,115	11,093
1932	88	4,252	5,442	9,694	145	194	339	4,397	5,636	10,033
1931	89	3,535	4,314	7,849	136	130	266	3,671	4,444	8,115
1930	90	3,106	3,911	7,017	138	141	279	3,244	4,052	7,296
1929	91	2,467	3,492	5,959	133	177	310	2,600	3,669	6,269
1928	92	2,088	3,036	5,124	152	193	345	2,240	3,229	5,469
1927	93	1,559	2,281	3,840	125	147	272	1,684	2,428	4,112
1926	94	1,138	1,629	2,767	76	111	187	1,214	1,740	2,954
1925	95	722	1,137	1,859	65	81	146	787	1,218	2,005
1924	96	478	791	1,269	43	57	100	521	848	1,369
1923	97	315	500	815	33	39	72	348	539	887

Birth			Valid (1)		W	ithdrawn	(2)	(Valid	and Withdi	rawn)
Year	Age	Male	Female	Total	Male	Female	Total	Male	Female	Total
1922	98	213	330	543	21	33	54	234	363	597
1921	99	105	195	300	13	12	25	118	207	325
1920	100	58	96	154	6	6	12	64	102	166
1919	101	25	65	90	3	5	8	28	70	98
1918	102	22	29	51	6	2	8	28	31	59
1917	103	6	14	20	5	1	6	11	15	26
1916	104	3	10	13	2	0	2	5	10	15
1915	105	1	4	5	0	1	1	1	5	6
1914	106	0	1	1	0	0	0	0	1	1
1912	108	2	0	2	0	0	0	2	0	2
Total		2,101,532	2,131,947	4,233,479	52,481	29,932	82,413	2,154,013	2,161,879	4,315,892

(1) Valid

Number of Valid D and Probationary License Holders Excludes Revoked/Suspended/Canceled/Surrendered/Disqualified and Expired

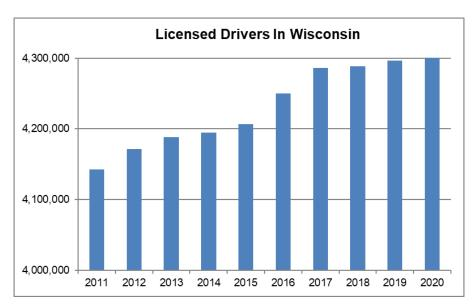
(2) Withdrawn

Number of Revoked/Suspended/Canceled/Surrendered/Disqualified Excludes Expired Licenses

Source: Bureau of Drivers Services, Report YRENDDL

Total Licensed Drivers by Year

Year	Count	Year	Count	Year	Count	Year	Count
1928	893,450	1961	2,069,750	1984	3,192,135	2007	4,075,764
1930	995,000	1962	2,048,300	1985	3,265,322	2008	4,079,562
1940	1,230,000	1963	2,076,500	1986	3,288,517	2009	4,085,833
1941	1,246,600	1964	2,089,700	1987	3,308,903	2010	4,114,622
1942	1,309,475	1965	2,155,007	1988	3,329,557	2011	4,142,823
1943	1,369,750	1966	2,197,038	1989	3,357,339	2012	4,171,428
1944	1,422,050	1967	2,280,544	1990	3,394,203	2013	4,188,194
1945	1,505,700	1968	2,360,815	1991	3,473,236	2014	4,194,760
1946	1,547,100	1969	2,458,037	1992	3,481,421	2015	4,206,700
1947	1,553,500	1970	2,459,539	1993	3,502,347	2016	4,250,018
1948	1,575,500	1971	2,465,315	1994	3,554,003	2017	4,286,263
1949	1,613,800	1972	2,527,731	1995	3,601,619	2018	4,288,173
1950	1,661,700	1973	2,593,838	1996	3,723,685	2019	4,296,646
1951	1,721,700	1974	2,663,796	1997	3,672,469	2020	4,315,892
1952	1,750,100	1975	2,721,284	1998	3,709,957		
1953	1,804,300	1976	2,792,905	1999	3,733,077		
1954	1,817,700	1977	2,864,689	2000	3,801,798		
1955	1,848,700	1978	2,927,546	2001	3,835,549		
1956	1,879,750	1979	2,964,404	2002	3,839,930		
1957	1,910,500	1980	3,014,715	2003	3,933,924		
1958	1,930,500	1981	3,059,428	2004	3,993,348		
1959	1,936,600	1982	3,070,956	2005	4,049,450		
1960	2,002,900	1983	3,123,649	2006	4,066,273		



Source: Bureau of Drivers Services, Report YRENDDL

Employer Notification Program

The Employer Notification program is part of the Public Abstract Request System (PARS), a secure Webbased system that allows participating account holders to have instant access to driver and vehicle record abstracts via Portable Document Format (PDF) images. The Employer Notification program will identify any enrolled employee with recent activity on their driving record and allow the account holder immediate access to the current driver record abstract.

NIC Wisconsin (608) 250-4606

Email: mnrandol@egov.com
Internet: NIC Wisconsin

Medical Evaluation for Drivers

DMV evaluates whether each applicant for a license can exercise reasonable control over a vehicle. To carry out this responsibility, the DMV conducts written exams, road tests, sign identification tests, and vision screenings. Some persons have medical conditions or disabilities which the DMV cannot adequately assess using these tests. These individuals are required to submit medical information to aid the division in making licensing decisions.

The Medical Review and Fitness Unit reviewed over 21,670 medical reports in 2020, a 3% decrease* from 2019. In addition, staff updated 53,918 Federal Medical Certificates** for Commercial Drivers. 2,266 reports reviewed resulted in the cancellation or denial of driving privileges due to a medical condition. 233 drivers were cancelled for not taking the re-examination tests when requested by DMV. Out of 1,243 special examinations conducted in 2020, only 73 drivers were cancelled for not being able to pass a portion of the required tests.

494 drivers voluntarily surrendered their license when asked for a medical report or to take the knowledge, sign and highway tests.

DMV Examiners conducted 1,243[^] driving skills test*** re-examinations:

- 980 successful tests were conducted (78.84%)
- 263 unsuccessful tests were conducted (21.16%)

^NOTE: Applicants may take the driving skills test up to five times in a one-year period. This number does not reflect the number of applicants re-tested during 2020, merely the number of re-exams conducted by DMV Examiners. The total conducted shows a 41.51 % increase from 2019.

DMV attempts to allow each person to drive under conditions which are safe for them. For example, some drivers will be restricted to an area within 15 miles of their home if they can demonstrate good driving skills in that limited area. Physicians often recommend restrictions such as daytime driving only, no driving on freeways, or driving with an automatic transmission. Through the use of restrictions, driving tests and medical reports, the DMV ensures that people with conditions limiting their functional ability can maintain a safe level of driving.

- *Medical Review and Fitness delayed requesting medical reports in March of 2020 for all medical conditions except any condition related to a loss of consciousness. This process resumed in June.
- **Federal Medical Certificate processing duties were shifted from one DMV work unit to the Medical Review and Fitness Unit during Fall of 2019. This shift in work assignments account for the increase in volume compared to 2019.
- ***Skills test re-examinations were not offered between March 18 and July 27 resulting from the Covid-19 Pandemic. This stoppage accounts for the decrease in tests conducted compared to 2019.

Medical Review & Fitness Unit P.O. Box 7918, Madison WI 53707-7918

Email: Wisconsin DMV email service

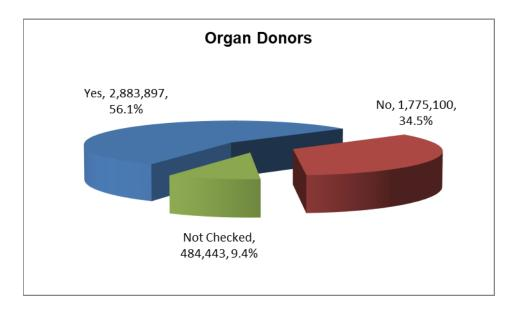
Phone: (608) 266-2327, Fax: (608) 267-0518

Organ Donor

Anyone can be an organ donor. The Anatomical Gift Act in $\underline{s.157.06(2)}$ requires persons 15 and one-half years of age or older to indicate if they wish to be a donor.

Bureau of Driver Services (608) 266-2353

Email: <u>Wisconsin DMV email service</u> Or visit: <u>donatelifewisconsin.org/</u>



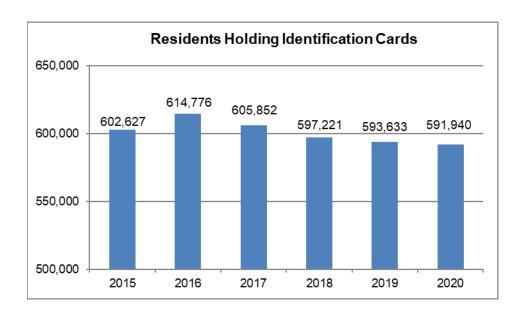
NOTE: Does not include under 18-years old or "NON" records Source: Bureau of Driver Services, YRDONOR Report

Photo Identification Card (ID)

Any Wisconsin resident who does not presently hold a valid driver license (from Wisconsin or another jurisdiction) may apply for an ID card. You may not hold a valid driver license and an ID card at the same time. If you hold a valid driver license and wish to obtain an ID card, you will be required to surrender your driver license and driving privilege. There is no age limit to apply for an ID card.

For more information: Obtaining an identification (ID) card

Bureau of Field Services
Technical and Training Services Section
(608) 266-8686
or any local DMV Customer Service Center



Source: Bureau of Driver Services, Photo Identification Card Statistics

2020 Counts for Photo Identification Card (ID) Holders

Birth Year	Age	Male	Female	Total
2020	0	10	9	19
2019	1	34	36	70
2018	2	55	54	109
2017	3	78	87	165
2016	4	97	138	235
2015	5	157	155	312
2014	6	225	213	438
2013	7	295	251	546
2012	8	356	276	632
2011	9	410	344	754
2010	10	464	377	841
2009	11	551	521	1,072
2008	12	665	575	1,240
2007	13	802	765	1,567
2006	14	1,194	1,242	2,436
2005	15	1,849	1,900	3,749
2004	16	2,919	3,139	6,058
2003	17	4,428	4,489	8,917
2002	18	7,561	7,281	14,842
2001	19	9,248	8,616	17,864
2000	20	9,700	9,120	18,820
1999	21	10,212	9,157	19,369
1998	22	10,455	9,550	20,005
1997	23	10,284	9,341	19,625
1996	24	10,357	9,135	19,492
1995	25	9,987	8,606	18,593
1994	26	9,397	7,595	16,992
1993	27	7,469	5,901	13,370
1992	28	7,391	5,961	13,352
1991	29	7,401	5,927	13,328
1990	30	7,428	5,870	13,298
1989	31	6,906	5,268	12,174
1988	32	6,629	4,910	11,539
1987	33	6,296	4,712	11,008
1986	34	6,039	4,321	10,360
1985	35	5,907	4,213	10,120
1984	36	5,546	3,953	9,499
1983	37	5,128	3,735	8,863
1982	38	4,920	3,653	8,573
1981	39	4,707	3,254	7,961
1980	40	4,695	3,261	7,956

Birth Year	Age	Male	Female	Total
1979	41	4,313	3,107	7,420
1978	42	3,708	2,771	6,479
1977	43	3,696	2,643	6,339
1976	44	3,250	2,467	5,717
1975	45	3,255	2,402	5,657
1974	46	3,084	2,358	5,442
1973	47	2,973	2,324	5,297
1972	48	3,002	2,299	5,301
1971	49	3,058	2,519	5,577
1970	50	3,182	2,524	5,706
1969	51	2,964	2,400	5,364
1968	52	2,910	2,445	5,355
1967	53	2,920	2,367	5,287
1966	54	2,895	2,544	5,439
1965	55	3,039	2,653	5,692
1964	56	3,171	2,684	5,855
1963	57	3,127	2,767	5,894
1962	58	3,076	2,791	5,867
1961	59	3,134	2,808	5,942
1960	60	2,983	2,890	5,873
1959	61	2,840	2,789	5,629
1958	62	2,650	2,703	5,353
1957	63	2,485	2,686	5,171
1956	64	2,298	2,516	4,814
1955	65	2,134	2,534	4,668
1954	66	2,052	2,383	4,435
1953	67	1,855	2,389	4,244
1952	68	1,771	2,271	4,042
1951	69	1,662	2,269	3,931
1950	70	1,461	2,113	3,574
1949	71	1,414	2,145	3,559
1948	72	1,311	2,081	3,392
1947	73	1,270	2,176	3,446
1946	74	1,096	2,007	3,103
1945	75	1,012	1,771	2,783
1944	76	923	1,852	2,775
1943	77	940	1,910	2,850
1942	78	897	2,013	2,910
1941	79	901	1,922	2,823
1940	80	880	1,869	2,749
1939	81	828	1,966	2,794
1938	82	890	1,945	2,835
1937	83	862	2,031	2,893

Birth Year	Age	Male	Female	Total
1936	84	892	2,219	3,111
1935	85	877	2,281	3,158
1934	86	846	2,355	3,201
1933	87	841	2,296	3,137
1932	88	890	2,492	3,382
1931	89	854	2,515	3,369
1930	90	912	2,681	3,593
1929	91	826	2,411	3,237
1928	92	785	2,333	3,118
1927	93	722	2,196	2,918
1926	94	644	2,040	2,684
1925	95	568	1,821	2,389
1924	96	518	1,522	2,040
1923	97	420	1,300	1,720
1922	98	343	976	1,319
1921	99	243	799	1,042
1920	100	166	554	720
1919	101	90	363	453
1918	102	101	287	388
1917	103	53	167	220
1916	104	18	103	121
1915	105	11	77	88
1914	106	7	40	47
1913	107	2	13	15
1912	108	5	13	18
1911	109	2	5	7
1910	110	1	2	3
1909	111	0	2	2
1908	112	0	1	1
Total		298,061	293,879	591,940

Includes all types of status except those which expired prior to 12/01/20 Source: Bureau of Driver Services, TSO Report YRIDCARD

Valid ID Cards by County

County	Male	Female
ADAMS	974	896
ASHLAND	667	708
BARRON	1965	1795
BAYFIELD	452	422
BROWN	13063	12712
BUFFALO	330	327
BURNETT	659	576
CALUMET	1095	1181
CHIPPEWA	2588	1946
CLARK	1242	1117
COLUMBIA	2246	1893
CRAWFORD	626	573
DANE	23660	22918
DODGE	3573	3205
DOOR	895	858
DOUGLAS	2678	2492
DUNN	1464	1383
EAU CLAIRE	4343	3922
FLORENCE	127	110
FOND DU LAC	4503	4394
FOREST	453	397
GRANT	1355	1383
GREEN	1180	1122
GREEN LAKE	720	732
IOWA	619	593
IRON	243	216
JACKSON	1057	855
JEFFERSON	3088	2873
JUNEAU	1383	1199
KENOSHA	10596	10065
KEWAUNEE	463	442
LA CROSSE	5039	4614
LAFAYETTE	490	392
LANGLADE	766	832
LINCOLN	1128	1000
MANITOWOC	3627	3545
MARATHON	5038	4801
MARINETTE	1891	1607
MARQUETTE	647	605
MENOMINEE	602	542
MILWAUKEE	95850	100320
MONROE	2115	1849
OCONTO	1098	973
ONEIDA	1181	1162

County	Male	Female
OUTAGAMIE	6471	5977
OZAUKEE	1907	2250
PEPIN	213	163
PIERCE	1068	965
POLK	1278	1210
PORTAGE	2308	2167
PRICE	421	429
RACINE	13234	13320
RICHLAND	599	633
ROCK	10730	9503
RUSK	584	566
SAUK	2833	2570
SAWYER	823	722
SHAWANO	1548	1479
SHEBOYGAN	5370	5261
ST. CROIX	2130	1981
TAYLOR	491	497
TREMPEALEAU	1562	1291
UNKNOWN	2738	3082
VERNON	816	809
VILAS	769	715
WALWORTH	4267	4083
WASHBURN	617	571
WASHINGTON	3568	3837
WAUKESHA	9936	11403
WAUPACA	2070	1785
WAUSHARA	1029	965
WINNEBAGO	7957	7081
WOOD	2945	3017
Total	298061	293879

Includes all types of status except those which expired prior to 12/01/20 Source: Bureau of Driver Services, TSO Report YRIDCARD

Demerit Points

Persons who accumulate 12 or more demerit points in any one-year period may be subject to a driver license suspension. The points are counted by date of violation. Offenses include:

- Speeding
- Failure to obey a sign
- Failure to yield right of way
- Other moving traffic violations

Suspension of driving privilege

The type of driver license you have determines the requirements and timeframe of a suspension:

- If you have a probationary driver license, instruction permit or have never been issued a license:
 - o 12-30 points assessed 6-month suspension
 - o More than 30 points assessed 1-year suspension
- If you have a regular driver license including a commercial driver license (CDL):
 - o 12-16 points assessed 2-month suspension
 - o 17-22 points assessed 4-month suspension
 - o 23-30 points assessed 6-month suspension
 - o More than 30 points assessed 1-year suspension

Bureau of Driver Services DMV Communication Center Section (608) 266-7447

Email: Wisconsin DMV email service

Administrative Suspension: Alcohol Concentration

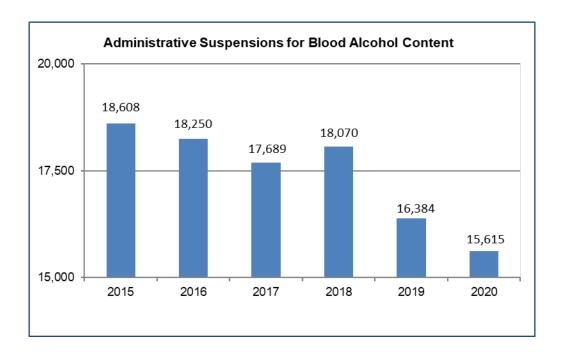
The administrative suspension law provides for the withdrawal of a person's operating privilege if he or she is arrested for operating a motor vehicle with a prohibited alcohol concentration, submits to chemical testing and fails the test.

The arresting officer issues a notice of intent to suspend.

The driver has 10 days to request a review of the suspension. If no review is requested, or if a review is held and the outcome goes against the person, the suspension will take effect 30 days after the notice date on the Notice of Intent to Suspend form.

Bureau of Driver Services Citations and Withdrawals Section (608) 261-0127

Email: AdminSuspensions.dmv@dot.wi.gov



Source: Bureau of Driver Services

Alcohol/Drug Review

An alcohol or drug assessment is an interview between a driver and an alcohol and other drug abuse (AODA) assessor. The assessor identifies the driver's alcohol/drug use. As part of the assessment, the assessor develops a driver safety plan for the driver. There were 27,544 assessments and 21,492 completions in 2020.

Bureau of Driver Services Citations and Withdrawals Section (608) 261-8202

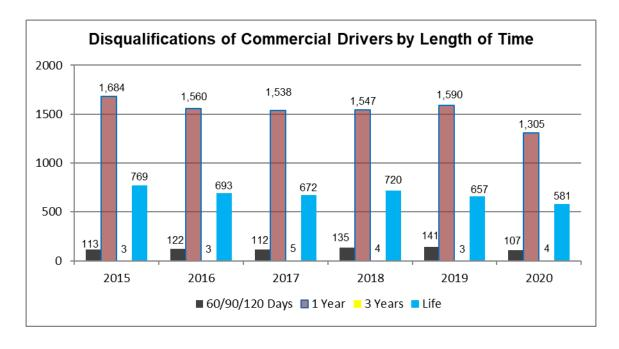
Email: dotdmvadru@dot.wi.gov

Disqualification

Disqualification means the withdrawal of a person's privilege to operate a commercial motor vehicle because of certain offenses committed by the person. Effective September 30, 2005, disqualifications apply to Commercial Motor Vehicle privileges for offenses committed in a Commercial Motor Vehicle or a Non-Commercial Motor Vehicle when the violation is classified as a major or serious traffic violation.

Bureau of Driver Services DMV Communication Center Section (608) 266-2261

Email: Wisconsin DMV email service



Source: Bureau of Driver Services, Citations and Withdrawals Section TSO Report: WDRLWEEK

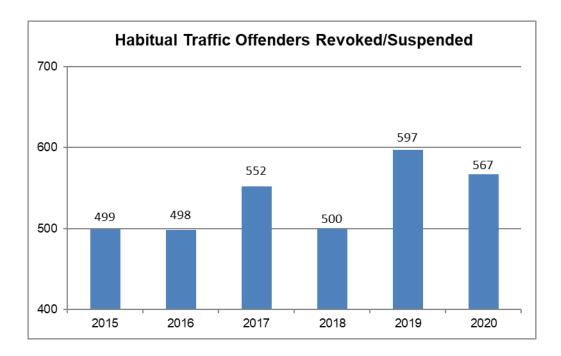
Habitual Traffic Offender

Persons who accumulate four major traffic convictions, (including those from other jurisdictions) or a combination of 12 minor and major convictions in a five-year period, are identified as habitual traffic offenders. Major offenses include:

- Operating while under the influence
- Eluding an officer
- Reckless driving

Bureau of Driver Services DMV Communication Center (608) 266-2261

Email: Wisconsin DMV email service



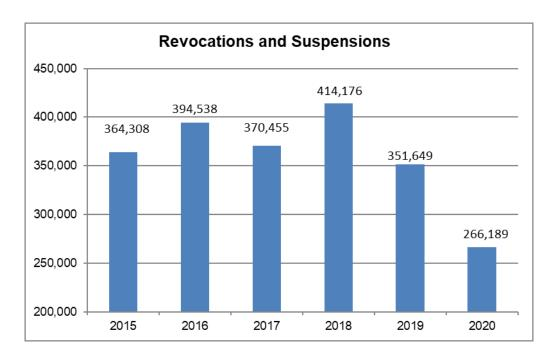
Source: Bureau of Driver Services, Report #P7011924-2

Revocations and Suspensions

Revocations and suspensions are the two most common actions taken to withdraw a driver's operating privilege. Suspension is the more lenient action and means the privilege is put on hold for a given time. Revocation means complete termination of the driving privilege.

Bureau of Driver Services DMV Communication Center (608) 266-2261

Email: Wisconsin DMV email service



Source: Bureau of Driver Services, Citations and Withdrawals Section

Revocations or Suspensions by Reason of Conviction

Revocations or Suspensions by Reason of Conviction From January to December 2020

			Quantity	
Rank		Charge	YTD	% of Total
1	FPF	Failure to pay forfeiture	127,430	47.87%
2	DR	Driver record	41,372	15.54%
3	OWI	Operating under influence of intoxicant or con. sub.	20,221	7.60%
4	BAC	Blood alcohol concentration	15,615	5.87%
5	NCI	Noncompliance with Assessment Interview	9,917	3.73%
6	FCC	Failure to complete course	7,130	2.68%
7	FPJ	Failure to pay forfeiture-juvenile	6,316	2.37%
8	INC	Insurance Cancelled	6,316	2.37%
9	SE	Speeding excess	4,494	1.69%
10	IC	Implied consent	3,382	1.27%
11	NCP	Noncompliance with Driver Safety Plan	3,280	1.23%
12	FPS	Failure to pay support	2,713	1.02%
13	DQF	Disqualification	2,237	0.84%
14	OWS	Operating while suspended	2,225	0.84%
15	LR1	Lifetime revocation 1	1,819	0.68%
16	DJN	Damage judgment accruing from negligent operation	1,782	0.67%
17	PAC	Prohibited Alcohol Concentration	1,720	0.65%
18	SRR	Safety Responsibility suspension of registration and operating privilege	1,346	0.51%
19	UAL	Underage alcohol	1,188	0.45%
20	SR	Safety Responsibility - suspension	936	0.35%
21	AEO	Attempt to elude officer	751	0.28%
22	HTO	Habitual traffic offender	567	0.21%
23	OAR	Operating after revocation	527	0.20%
24	VUF	Vehicle used in commission of felony	419	0.16%
25	Т	Truancy	346	0.13%
26	DPI	DJN default on PIAG	277	0.10%
27	JA	Juvenile alcohol	246	0.09%
28	SVO	Serious violation-occupational license	239	0.09%
29	OII	Operating while intoxicated causing injury	190	0.07%
30	UAO	Underage alcohol operation	135	0.05%
31	SDD	SRR default on installment	123	0.05%
32	NCT	Noncompliance Pay Treatment Fee	112	0.04%
33	FSA	Failure to stop after accident	107	0.04%
34	NCA	Noncompliance Arrest while in Plan	61	0.02%
35	SRD	SR default on installment	61	0.02%
36	ocs	Operating while intoxicated-controlled substance	58	0.02%

Donk		Charge	Quantity YTD	% of Total
Rank 37	INF	Charge Insurance Filed	51	0.02%
38	NCF	Noncompliance with Assessment Fee	42	0.02%
39	GBH	Great bodily harm	37	0.01%
40	S	Speeding	37	0.01%
41	CWI	Commercial operating while intoxicated	31	0.01%
42	FYR	Failure to yield right of way	31	0.01%
43	JCS	Juvenile controlled substances	26	0.01%
44	RD	Reckless driving	22	0.01%
45	OWL	Operating without driver license	21	0.01%
46	DWS	Driving on wrong side of highway	20	0.01%
47	NHI	Negligent homicide intoxicated	20	0.01%
48	NH	Negligent homicide	18	0.01%
49	DCI	DJN default on CIAG	17	0.01%
50	CAC	Commercial administrative suspension	13	0.00%
51	D	Drug convictions	13	0.00%
52	FOS	Failure to obey traffic sign or signal	13	0.00%
53	RHT	Repeat HTO	13	0.00%
54	LR2	Lifetime revocation 2	12	0.00%
55	OSS	SR out of state	9	0.00%
56	FA	Falsified application	7	0.00%
57	ICU	Implied consent underage	7	0.00%
58	FPN	Failure to pay non-traffic	6	0.00%
59	OSJ	Out of state judgment certified by state	6	0.00%
60	СВН	Commercial OWI causing great bodily harm	4	0.00%
61	R	Racing	4	0.00%
62	SI	Speeding intermediate	4	0.00%
63	CIC	Commercial implied consent	3	0.00%
64	CNI	Compulsory insurance - no insurance	3	0.00%
65	CSR	Child safety restraint	3	0.00%
66	FFS	Failure to fasten seat belt	3	0.00%
67	ID	Inattentive driving	3	0.00%
68	ORS	Operating while Registration Suspended	3	0.00%
69	PI	Passing illegally	3	0.00%
70	CIN	Commercial implied consent-not a drop	2	0.00%
71	CNP	Compulsory insurance - no proof	2	0.00%
72	DSP	Duty upon striking property	2	0.00%
73	IS	Imprudent speed	2	0.00%
74	IUL	Illegal use of operator's license	2	0.00%
75	IVO	Intoxicant in vehicle-operator	2	0.00%
76	CAD	Commercial alcohol causing death	1	0.00%
77	COO	Commercial 0.0 - not a drop	1	0.00%

			Quantity	
Rank		Charge	YTD	% of Total
78	CPI	Commercial passing illegally	1	0.00%
79	CSE	Commercial speeding excess (20 or more over)	1	0.00%
80	FD	Found delinquent	1	0.00%
81	FSU	Failure to stop after accident-unattended vehicle	1	0.00%
82	FVC	Failure to keep vehicle under control	1	0.00%
83	GPV	GDL Passenger Violation	1	0.00%
84	HWI	Haz commercial operating while intoxicated	1	0.00%
85	IE	Improper equipment	1	0.00%
86	IP	Improper plates	1	0.00%
87	LNP	License not on person	1	0.00%
88	OV	Obstructed view or control	1	0.00%
89	UID	Underage ID	1	0.00%

Total: **266,189**

Source: WISDOT/DMV - Bureau of Driver Services - Report No. WDRLSUM

^{*}The total includes all revocations and suspensions for both in-state and out-of-state residents.

Revocation or Suspension Reinstatement

In most cases, after the period of suspension or revocation expires, and all other eligibility requirements have been met, a person may either pay the \$60 or \$200 reinstatement fee online by visiting https://wisconsindot.gov/Pages/online-srvcs/check-elig/eligibility.aspx, mail the reinstatement fee to the DMV or go to a DMV Customer Service Center to pay the reinstatement fee. DMV will replace the license, if necessary.

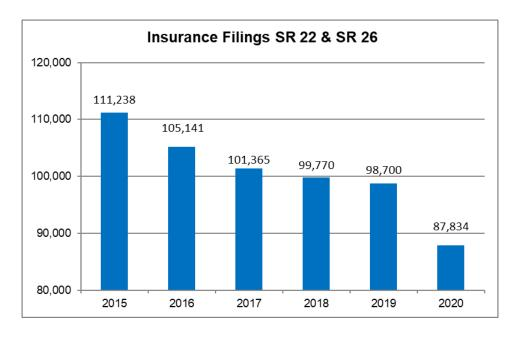
A person whose license was suspended must also pay the appropriate renewal fee if their license has expired.

A person whose license was revoked must complete an application for reinstatement and take any required tests.

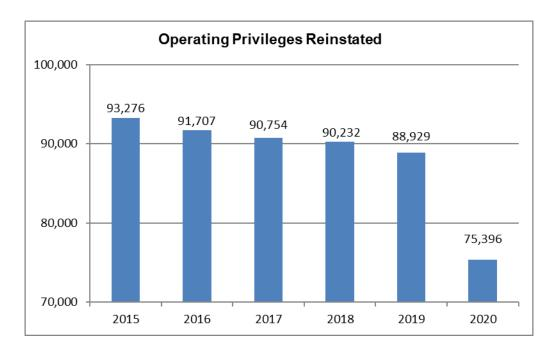
Except for a person revoked for a first offense of OWI and non-compliance with alcohol assessment or driver safety plan, a person whose driving privilege is revoked must file proof of financial responsibility with the division continuously for three years following the end of the withdrawal period.

Proof of financial responsibility is usually a certificate (SR-22) issued by an insurance company licensed to do business in Wisconsin. The SR-22 must certify that the person has liability insurance in the amounts of at least \$25,000 and \$50,000, for personal injury or death and \$10,000 for property damage. A person can also post a bond or make a cash deposit for these amounts with DMV.

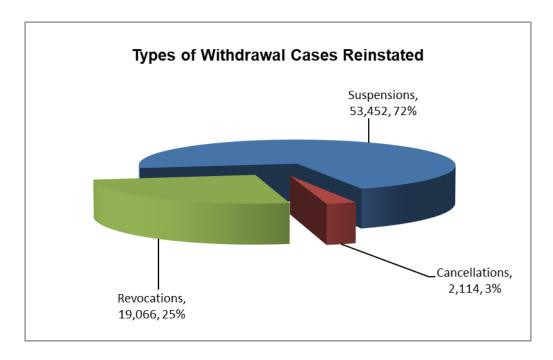
The SR26 is the Notice of Cancellation of the SR22



Source: Bureau of Driver Services, Weekly Workload Report



Source: Bureau of Driver Services, Weekly Workload Report



Source: Bureau of Driver Services, Weekly Workload Report

Traffic Safety Programs

The DMV, along with the Wisconsin Technical College System (WTCS), administers traffic safety courses to assist individuals in modifying their driving behavior. The courses include:

- Traffic Safety School (TSS) course which reviews basic safe driving concepts
- Group Dynamics course designed for drivers who have been convicted of operating while intoxicated (OWI), and are assessed to demonstrate irresponsible use
- Multiple Offender Program (MOP) course for drivers who have been convicted of OWI more than once and are assessed to demonstrate irresponsible use
- Basic Rider & Experienced Rider courses (see "Motorcycle License-Class M")

Bureau of Driver Services (608) 266-7386

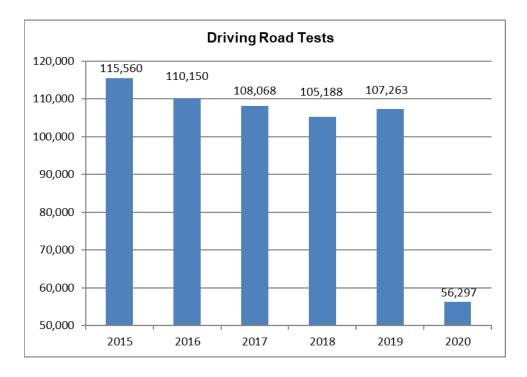
Driving Road Test

Anyone applying for the following licenses are required to take a driving road test:

- an original Class D operator's license (auto and small trucks)
- an original Class A, B, or C commercial operator's license
- an original P (passenger) endorsement to operate large motor buses
- an original or renewal S (school bus) endorsement to operate any school bus
- renewal or reinstatement of a license not valid more than eight years
- a restricted juvenile license
- a special restricted license
- an original Class M (motorcycle) license (unless they complete a Basic Motorcycle Rider course)

Tests may be waived for drivers with a valid out-of-state license and for drivers who have had a valid license within the last eight years. DMV may require a driving road test whenever it has good cause to question a person's ability to operate a motor vehicle safely due to a physical or medical disability. DMV Customer Service Centers do not conduct any CDL road tests.

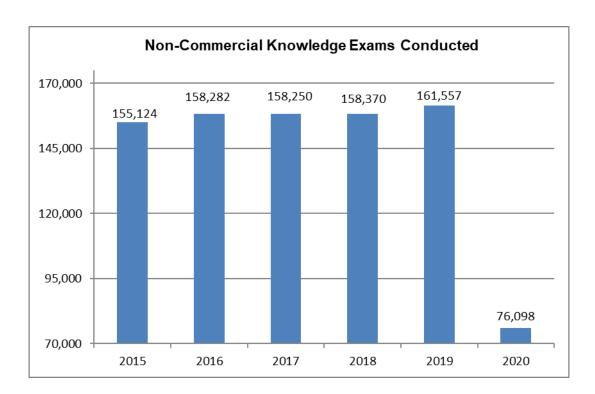
Bureau of Field Services
Technical and Training Services Section
(608) 266-8686
or any local DMV Service Center



Source: Bureau of Field Services, 3089 Annual Report

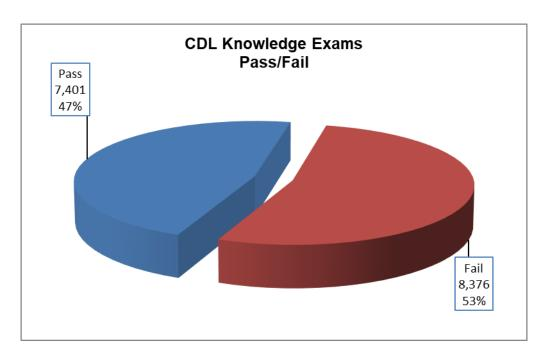
Driver License Knowledge Exam

DMV uses knowledge exams to test applicants' ability to recognize highway signs and knowledge of traffic laws and safe-driving practices.

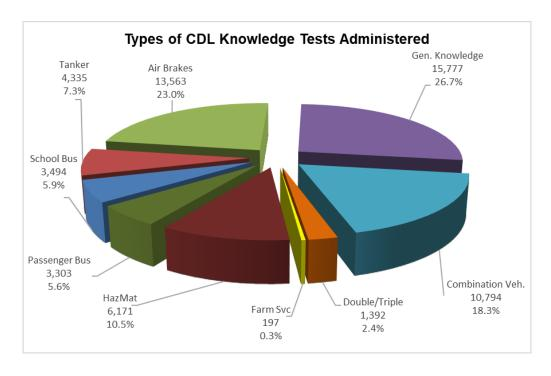


Source: Bureau of Field Services, 3089 Annual Report

Commercial Driver License Tests



Source: Bureau of Field Services, 3089 Annual Report



Source: Bureau of Field Services, 3089 Annual Report

Third Party Testing

State law allows authorized persons other than employees of the department to administer CDL skills tests to applicants for a commercial driver's license (CDL).

Bureau of Driver Services CDL Third Party Audit Program dotdmvcdlunit@dot.wi.gov

Administrative Rules in Calendar 2020

No Administrative Rule updates for 2020

Rob Combs (Driver related Rules) -- (608) 266-1449

Reed McGinn (Vehicle related Rules) -- (608) 266-7857

New Laws in Calendar Year 2020

Act 27 - relating to: driver education instruction on human trafficking.

Act 50 - relating to: registration and operation of vehicles defined as autocycles.

<u>Act 53</u> - relating to: evidence of ownership for purposes of obtaining certain motor vehicle certificates of title.

Act 89 - relating to: driver school offices located in residences

<u>Act 106</u> - relating to: committing a fifth or sixth offense related to operating a vehicle while intoxicated and providing a penalty.

Act 165 - relating to: fee for certain motor vehicle certificate of title transfers (surviving spouse).

<u>Act 173</u> - relating to: exempting autocycles from emission inspections and providing registration plates to autocycles previously registered as motorcycles.

Rob Combs - (608) 266-1449 Reed McGinn - (608) 266-7857

Transportation Fund Revenue

Acct Code	Obj. Code	<u>ltem</u>	FY 2017	FY 2018	FY 2019	FY 2020
4652000	7209	Counter Service Fees	3,021,829	3,242,667	3,070,593	2,322,777
4655000	7210	Registration Fees (1)	370,066,236	399,078,289	392,571,864	513,610,333
4668000	7228	Permit Fees - Heavy Trucks	82,006	84,688	85,591	81,955
4656000	7239	Dealers - Electronic filing fee	61,272	55,712	55,443	58,628
4656000	7249	Dealers - Surcharge fee	39,973	48,918	63,050	90,823
4656000	7211	Dealer License Fees	408,330	728,014	764,870	786,405
4670000	7235	Federal Security Verification Fee	11,124,849	11,377,845	11,880,662	11,823,136
4658000	7212	Fast Service Fees	69,142	75,626	85,599	101,889
4660000	7213	Domestic IRP	33,106,280	31,406,239	33,355,268	38,588,892
4662000	7214	Foreign IRP (2)	38,765,938	39,001,160	44,432,605	48,333,569
4668000	7220	Permit Fees	0	0	0	0
4685000	9308	Motor Carrier Filing Fee	220,200	260,050	251,950	244,850
4668000	7225	Unified Carrier Registration Fee-max floor to hold (4)	2,196,680	2,093,461	2,138,295	2,343,680
4729000	7218	Supplemental Title Fees	6,905,254	7,135,915	7,045,593	7,016,136
4665000	7215	Traffic Violation & Reg. Fees	361,690	392,305	280,690	170,653
4655000	7229	Telephone Access Fees	17,472	19,076	16,570	23,032
4670000	7230	Driver License Fees	28,253,448	28,507,326	28,683,758	27,220,714
4675000	7008	Occupational License Fees	672,763	670,288	649,200	533,397
4655000	7231	Handicapped Cards	257,989	265,941	281,994	250,506
4670000	7232	Financial Reinstatement	119	0	0	0
4655000	9065	Registration Reinstatement Fee	157,684	164,663	162,520	170,873
5080000	9309	Driver Abstract Fees	15,236,869	17,140,914	16,241,657	14,413,758
5080000	9310	Registration Abstract Fees	191,414	226,943	266,946	298,816
5000000	9400	Sales to Others	3,533	4,977	2,300	2,901
4690000	9690	Oversize/Overweight Fees	6,168,448	6,691,064	6,849,053	6,919,302
5240000	9060	Salvage Vehicle Inspection Fee	308,471	379,747	414,092	313,571
		Total	517,697,890	549,051,827	549,650,163	675,720,595

- (1) Registration Fees include registration, hybrid, electric, title, lien and late fees. Title fees increased from \$69.50 to \$164.50 on October 1, 2019.
- (2) IRP Foreign Fees are overstated by \$38,550,348 because of a transfer of funds from the IRP clearing account The Bonding Program was expanded in October 2003 to include additional revenue sources. The following amounts were retained by the Trustee for the Bonding Program
- (3) Revenues reported are excluding any refunds issued
- (4) Over cap because JAN2019 fee booked in FY20.

	Obj. Code	<u>ltem</u>	<u>FY 2017</u>	FY 2018	FY 2019	FY 2020
4652000	7209	Counter Service Fees	1,754,424	1,627,991	1,617,744	1,069,371
4655000	7210	Registration Fees	204,056,540	186,817,224	190,292,130	193,192,568
4656000	7211	Dealer License Fees	197,562	183,747	223,480	146,348
4658000	7212	Fast Service Fees	36,192	37,571	43,066	40,742
4660000	7213	Domestic IRP	16,155,501	20,760,533	15,016,782	18,893,586
4662000	7214	Foreign IRP	1,038,763	155,803	12,383	53,418
4729000	7218	Supplemental Title Fee	3,859,604	3,591,804	3,638,281	2,733,389
4655000	7229	Telephone Access Fees	24,983	18,413	19,520	22,122
4670000	7232	Financial Reinstatement	3	0	0	0
4655000	9065	Registration Reinstatement Fees	80,114	68,593	72,528	58,802
5080000	9310	Registration Abstract Fees	112,422	112,585	135,181	117,108
		Total	227,316,107	213,374,264	211,071,096	216,327,454
		Grand Total	745,013,996	762,426,091	760,721,259	892,048,048

Motor Carriers

Heavy Vehicle Use Tax (HVUT)

Heavy Vehicle Use Tax (HVUT) is an annual tax assessed by the Federal Internal Revenue Service (IRS) on vehicles operating on public highways at a gross weight of 55,000 lbs. and greater.

Although the tax has been in effect since 1954, the federal government held the states responsible for enforcement beginning in October 1985. The federal government distributes revenues back to states for highway construction and maintenance.

Bureau of Vehicle Services Interstate -- (608) 266-9900 Intrastate -- (608) 264-8735

International Registration Plan (IRP)

The International Registration Plan (IRP) is a vehicle registration system which registers interstate motor carrier vehicles for all participating jurisdictions in by filing one application with their 'base' or home state. Registration fees are calculated on the percentage of miles a carrier travels in each jurisdiction. The base jurisdiction collects the fees for all jurisdictions where the carrier operates and forwards the fees to those jurisdictions. The carrier is issued one license plate and cab card for each vehicle. The cab card lists all jurisdictions and the registered weight. IRP registration is valid for both interstate and intrastate operations.

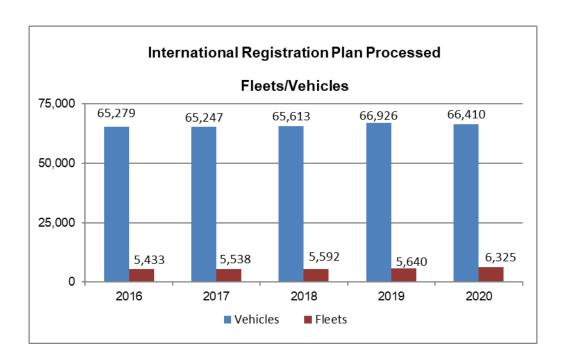
Bureau of Vehicle Services Motor Carrier Services Section Motor Carrier Registration Unit

Hotline: (608) 266-9900 Email: irp-ifta@dot.wi.gov

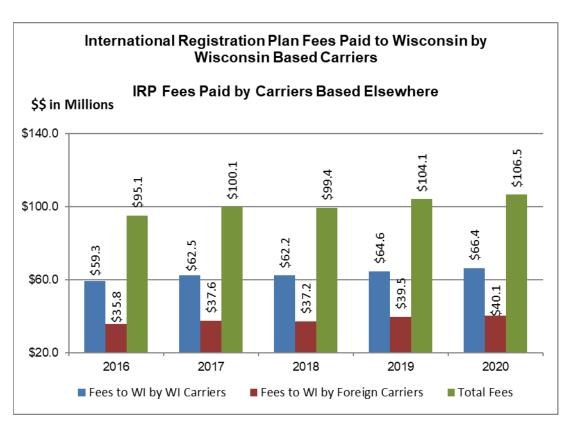
Dustin Sweeny, Section Chief

(608) 261-8206

Email: dustin.sweeney@dot.wi.gov



Source: WISCRS database



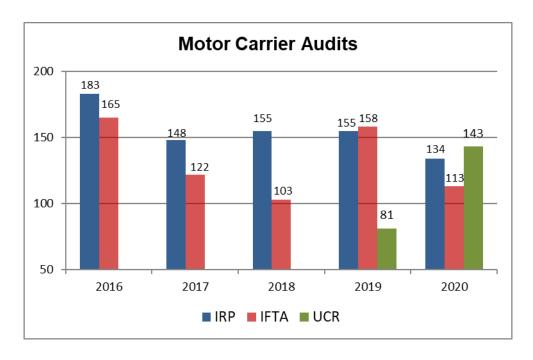
Source: WISCRS Database

Motor Carrier Audit

Wisconsin based motor carriers licensing their vehicles under the International Registration Plan (IRP), International Fuel Tax Agreement (IFTA) and Unified Carrier Registration (UCR).

Bureau of Vehicle Services Motor Carrier Services Section Fuel Tax and Registration Audit Unit Kurt Grajkowski (608) 264-7239

Email: <u>kurt.grajkowski@dot.wi.gov</u>



Source: Work Unit Statistics

NOTE: No UCR Audits were performed before 2019 as it was a new requirement and we did not have the authority to perform them until 2019.

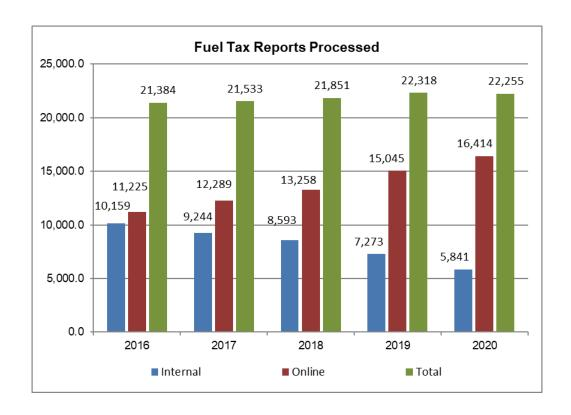
Motor Carrier Fuel Tax

Fuel tax is collected at the pump (retail sales), through payments made to the Wisconsin Department of Revenue as bulk fuel is used, or when the motor carrier files quarterly fuel tax reports with the Department of Transportation.

Bureau of Vehicle Services Motor Carrier Services Section Motor Carrier Registration Unit

Hotline: (608) 266-9900 Email: irp-ifta@dot.wi.gov

Dustin Sweeny, Section Chief Email: dustin.sweeney@dot.wi.gov



Source: WISCRS Database

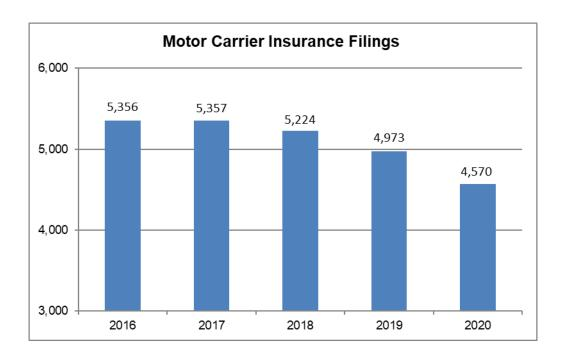
Motor Carrier Insurance

All intrastate carriers of passengers or property for-hire rental companies, owners of all buses, human service vehicles, driver education vehicles, and dealer demo vehicles (demonstrated with a load) are required to file proof of insurance before operating in Wisconsin.

Bureau of Vehicle Services Motor Carrier Services Section Motor Carrier Registration Unit

Hotline: (608) 266-9900, Email: irp-ifta@dot.wi.gov

Dustin Sweeny, Section Chief Email: <u>dustin.sweeney@dot.wi.gov</u>



Source: CATS Database

Motor Carrier Unified Carrier Registration

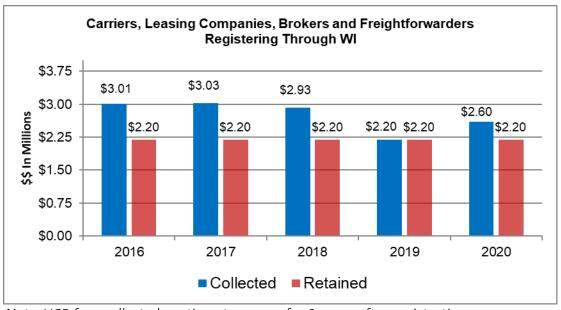
The Unified Carrier Registration (UCR) collects fee to be used to be for motor carrier safety and enforcement program. The UCR applies to more business operations. Fees are lower and vary by the number of vehicles operated intrastate by the covered businesses.

Motor Carrier Insurance

Bureau of Vehicle Services Motor Carrier Services Section Motor Carrier Registration Unit

Hotline: (608) 266-9900 Email: <u>irp-ifta@dot.wi.gov</u>

Dustin Sweeney: (608) 261-8206 Email: dustin.sweeney@dot.wi.gov



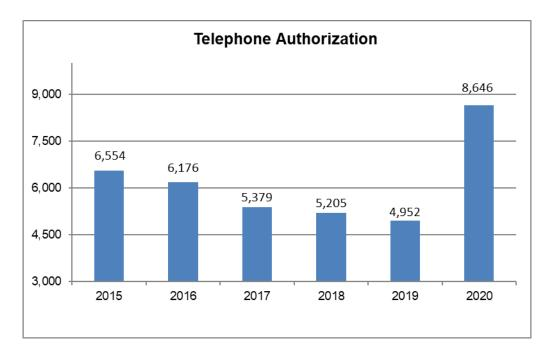
Note: UCR fees collected continue to accrue for 2 years after registration year. Numbers subject to change. Fees collected reflect amount collected up to report generation.

Source: Bureau of Vehicles Services, Motor Carrier Services Section

Telephone Authorization

Telephone Authorization (TA) is a call-in procedure that allows registrants to operate on Wisconsin highways without displaying evidence of registration. The program meets a registrant's immediate need to place an unregistered or newly acquired vehicle into service in an emergency.

Bureau of Vehicle Services Title and Registration Processing Section Vehicle Registration and Titling Unit (608) 267-5103



Represents the number of vehicles with Telephone authorization calls; a vehicle may receive several Telephone authorizations in a year.

Source: Business Objects Report - TA Authorization Processor Activity (RPT49_TA)

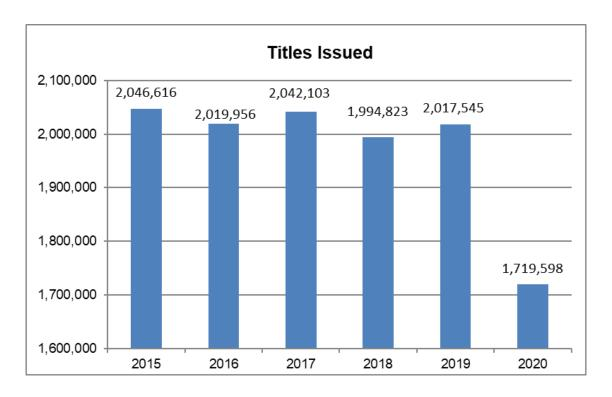
Vehicles

Certificate of Title

A Certificate of Title is evidence of vehicle ownership.

DMV Communications Center (608) 264-7447

Wisconsin Dept of Transportation P.O. Box 7949 Madison, WI 53707-7949



Source: BVS Title Statistics by Month (From T&R Report)

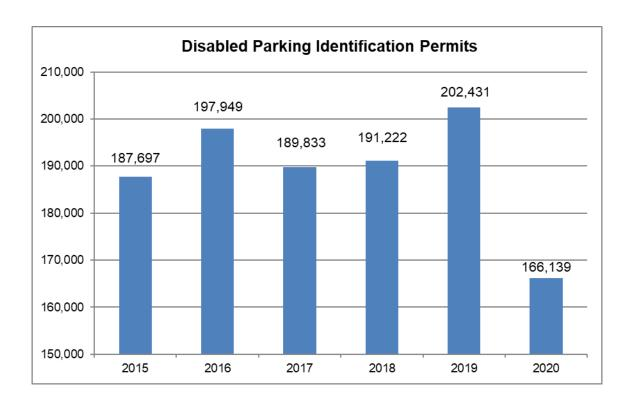
Disabled Parking Identification Card

DMV issues Disabled Parking Identification Permits (DIS IDs) to any person certified by an authorized health care specialist as having a disability.

Bureau of Vehicle Services Special Plates Unit (608) 264-7169

Email: special-plates.dmv@dot.wi.gov

Note: DIS ID permits are available for individuals at all DMV Service Centers. A comprehensive list of those issuing DIS ID permits may be obtained online at https://wisconsindot.gov/Pages/dmv/vehicles/dsbld-prkg/discards.aspx or by calling (608) 264-7169.



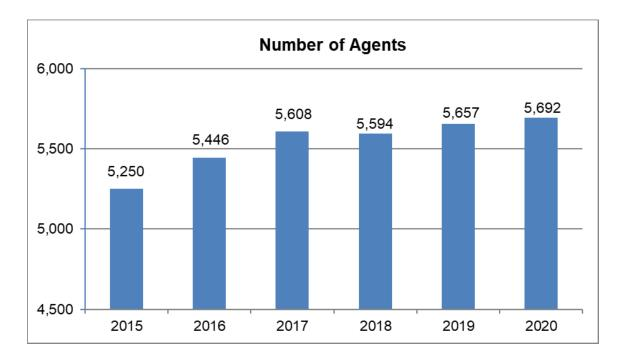
Source: Analysis of disabled ID permits issued (Business Objects Report 51)

Electronic Title and Registration

The Electronic Title and Registration program allows dealers, financial institutions, fleets, and other approved businesses as DMV agents to complete title and registration transactions for themselves or their customers electronically. The funds for the registration and title are also submitted electronically. The electronic data updates the DMV database directly and eliminates the need for DMV to re-key the application. The paper applications and source documents can either be uploaded electronically or continue to be submitted to DMV separately for audit and imaging purposes.

Bureau of Vehicle Services Dealer and Agent Section Chris Mellenberger and Amber Graf

Email: emvpartner@dot.wi.gov



Source: Dealer and Agent Section

Heavy Vehicle Registration & Titling

It is the titling and registration of non-autos: trucks (10,000 lbs. and over), tractors, buses, motor homes and trailers, except for those vehicles apportioned under the International Registration Plan (IRP).

DMV Communication Center

Email: Wisconsin DMV email service

(608) 266-7447

Involuntary Transfer

An involuntary transfer of a motor vehicle is a transfer of ownership due to legal action or something other than a voluntary transfer.

DMV Communication Center

Email: Wisconsin DMV email service

(608) 266-7447

License Plates Issued

Plate Type	2016	2017	2018	2019	2020
4H Foundation	NA	NA	36	77	44
Amateur Radio	138	123	120	120	108
Antique	85	117	119	103	83
Apportioned Power	16,071	14,053	14,987	15,467	14,704
Auto	569,490	586,041	581,705	585,433	609,407
Autocycle	NA	NA	NA	NA	667
Boy Scouts	NA	176	97	93	94
Bus	925	1,045	1,560	1,521	1,328
Celebrate Children	125	117	125	57	67
Children's Hospital of Wisconsin	NA	NA	282	186	178
Choose Life	NA	256	839	435	530
Civilian Group*	50	59	58	75	75
Collector	11,299	11,594	13,109	13,715	12,030
Collector Special	178	164	191	170	290
Cure Childhood Cancer	NA	227	157	129	195
Dealer	5,186	6,882	10,463	8,582	8,370
Dealer Annual and Transporter***	6,130	10,631	7,978	7,762	7,539
Disabled	6,179	6,382	6,214	6,489	4,677
Disabled Veteran	367	451	493	513	444
Donate Life	125	115	132	163	182
Ducks Unlimited	108	127	125	107	314
Duplicate Plates	2,802	2,943	3,163	4,033	4,497
ELK	NA	170	144	79	178
EMT (red design)	187	167	206	170	212
Endangered Resources (Badger/Eagle design)	1,615	1,418	1,130	1,100	1,317
Endangered Resources (Wolf design)	346	422	469	486	823
Ex-POW	1	6	0	2	1
Farm Trailer	1,981	2,118	1,924	1,904	2,140
Farm Truck	5,019	5,030	5,141	4,995	6,578
Firefighter (red design)	642	690	691	679	576
Firefighter (white design)	465	473	337	299	260
Gold Star Family	32	31	37	37	37
Green Bay Packers	1,466	1,523	1,311	1,212	1,862
Harley-Davidson share the road	687	719	672	648	954
Heavy Farm Truck	837	899	824	794	789
Heavy Trailer	22,199	24,671	25,069	25,709	26,728
Heavy Truck	22,617	24,874	25,408	26,281	29,286
Historic Military Vehicle	68	82	65	46	58
Hobbyist	1,262	1,355	1,588	1,932	1,901
Human Service Vehicle	107	72	120	98	92
In God We Trust	687	680	680	726	1,852
Junior Golf	57	67	62	62	164

Plate Type	2016	2017	2018	2019	2020
Keeping the Lights On	NA	NA	NA	NA	51
Law Enforcement Memorial	450	452	420	327	360
Light Trailer	556	1,322	765	812	732
Light Truck	148,645	152,984	153,531	158,172	198,962
Lions Foundation	13	20	11	20	34
Low Speed Vehicle	42	44	50	71	69
Marquette University	149	182	171	153	202
Medical College of Wisconsin	NA	NA	NA	77	39
Military Group	2,181	2,533	2,535	2,588	2,424
Milwaukee Brewers (Ball & Glove Logo)	474	537	697	859	1,196
Milwaukee Brewers ('M' Logo)	465	468	671	747	655
Milwaukee Bucks	196	581	505	771	1,107
Moped	4,047	3,807	3,451	2,971	3,501
Motor Home	4,256	4,379	4,215	4,019	5,289
Motorcycle	39,588	35,411	37,915	33,685	38,323
Municipal	2,856	3,116	2,929	2,986	2,937
Municipal Cycle	8	2	4	8	16
Musky Clubs Alliance	NA	NA	189	232	185
National Guard	22	21	15	13	23
Nurses	NA	428	316	219	317
Official	579	619	716	678	775
Operating Engineers Local 139	NA	NA	NA	NA	26
RV Trailer	16,333	16,945	16,849	16,918	20,439
Semi-Trailer	19,257	17,630	19,770	18,545	17,129
Special "X"	143	96	100	119	88
Special Recognition Group**	32	36	36	35	22
State Owned	401	151	217	226	255
Tractor	2,364	2,576	2,475	2,475	3,136
Trout	125	80	101	62	159
University Group	869	994	990	860	1,043
Veteran's Motorcycle	292	158	290	184	257
Whitetail Unlimited	NA	267	317	252	568
Wisconsin Salutes Veterans	192	210	225	270	684
Wisconsin Women's Health Foundation	25	38	29	34	54
Total Metal Plates	923,955	952,934	957,470	961,877	1,042,688
Temporary Plates	182,917	223,475	256,317	270,849	195,854
Total All Plates	1,106,872	1,176,409	1,213,787	1,232,726	1,238,542

^{*} Civilian Group includes: EMT (white design), Civil Air Patrol and Rescue squad member

Source: File analysis Report 62 and License Plate Issuance Unit's System Issuance Report. Includes license plates issued for first time registrations, base plate renewals, duplicates and replacements for calendar years 2016 through 2020.

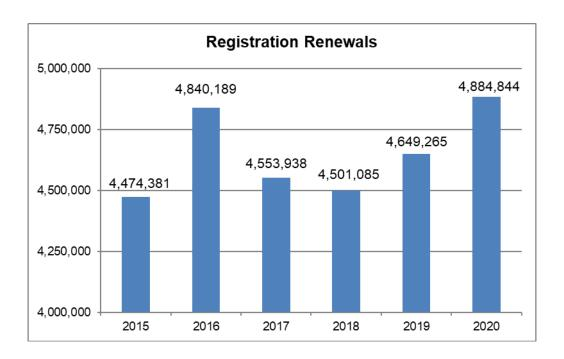
^{**}Special Recognition Group includes: Freemasons and Lao Veterans

^{***}Only Transporter plates were counted until 2018

License Plates & Renewal Stickers

License plates are evidence that registration fees have been paid and are a means of identifying a vehicle and tracing ownership.

DMV Communication Center (608) 267-7447

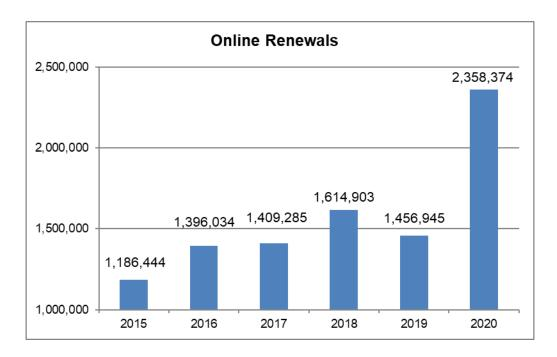


Source: BVS Title Renewal (Monthly T&R) Report

Online Registration Renewal

Online registration renewal is an option available in addition to the traditional mail-in and walk-in methods. Online renewals are available for many license plate types.

DMV Communications Center (608) 264-7447 vehiclequestions@dot.wi.gov



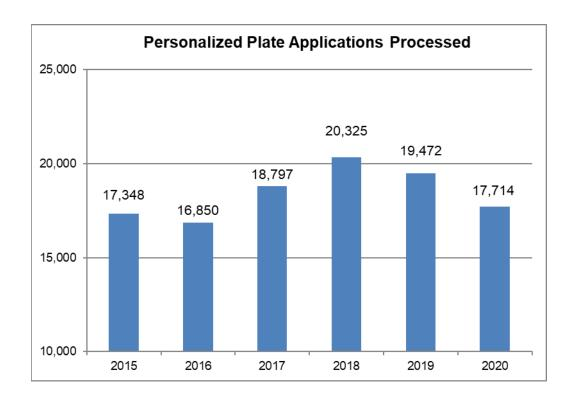
Source: BVS Title Renewal (Monthly T&R) Report

Personalized License Plate

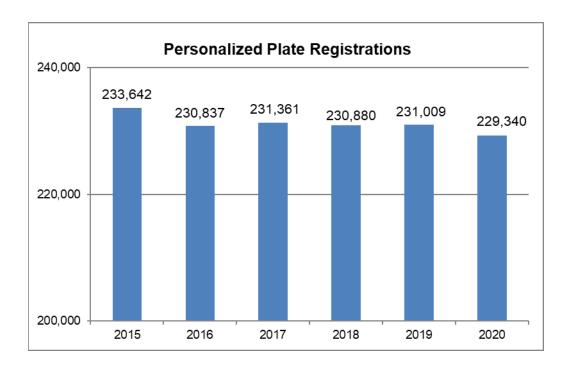
A license plate consisting of requested numbers or letters or both, not exceeding 7 positions and not less than 1 position on regular registration plates, In God We Trust and Wisconsin National Guard, and not exceeding 6 positions and not less than 1 position on special group plates. Disabled and Disabled Veteran plates may also be personalized.

Bureau of Vehicle Services Special Plates Unit (608) 266-3041

Email: special-plates.dmv@dot.wi.gov



Source: Weekly Work Report 62

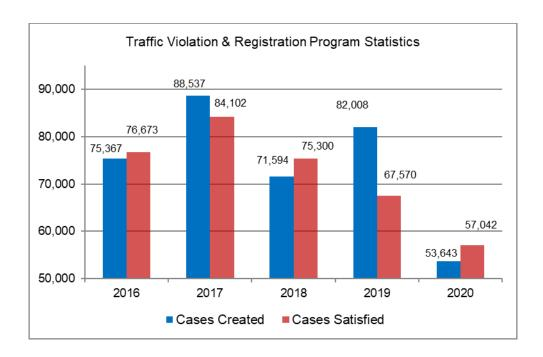


Source: File Analysis Report 29 REG PLT

Traffic Violation & Registration Program (TV&RP)

The Traffic Violation and Registration Program (TV&RP) was created by state law in 1981. Under this program, DMV imposes sanctions for unpaid tickets resulting from unpaid non-moving traffic violations (unpaid parking citations) and/or unpaid towing/storage charges.

Bureau of Vehicle Services Vehicle Registration and Titling Unit (608) 267-9791



Source: TV & RP Unit Work Statistics

Vehicle Emission Inspection Program (I/M)

The federal Clean Air Act spells out air quality standards that all areas of the United States must meet. Motor vehicles are one of the major sources of air pollutants in metropolitan areas. Vehicle exhaust emissions include nitrogen oxide, carbon monoxide and hydrocarbons. Vehicle testing assures that in-use vehicle emissions are within specified standards.

I/M Customer Service Representatives at (866) OBD-TEST ((866) 623-8378) or www.wisconsinvip.org

Plate/Registration/Vehicle Type Abbreviations

Abbreviations for License Plate Types

Code	Description	Code	Description
4HF	Wisconsin 4H Foundation	HEG	Higher Education (UW)
ACY	Autocycle	HEM	Higher Education (UW-Madison)
AMA	Amateur Radio	HFM	Farm Truck – Heavy
AMC	Antique Motorcycle	HMC	Hobbyist Motorcycle
ANT	Antique	HMM	Historic Military Vehicle (motorcycle)
APO	Apportioned – Power Unit	HMV	Historic Military Vehicle
AUT	Automobile	HOB	Hobbyist
BRV	Bad River Band Tribe	HSV	Human Service Vehicle
BSA	Scouting Alumni	HTK	Heavy Truck
BUS	Bus	IGT	In God We Trust
CCC	Cure Childhood Cancer	KID	Celebrate Children
CHW	Children's Hospital of Wisconsin	LCF	Lions Foundation
CLS	Collector Special	LCO	Lac Courte Oreilles Tribe
CLW	Choose Life Wisconsin	LDF	Lac du Flambeau Tribe
CMC	Collector Motorcycle	LEM	Law Enforcement Memorial
COL	Collector Vehicle	LIF	Donate Life
CVG	Civilian Group (Civil Air Patrol, EMT	LSV	Low Speed Vehicle
	white design, Rescue squad member)	LTK	Light Truck
CYC	Motorcycle	LTL	Light Trailer
DIS	Disabled Parking	MBK	Milwaukee Bucks
DMC	Disabled Motorcycle	MBN	Milwaukee Brewers ("M" logo)
DUK	Ducks Unlimited	MBO	Milwaukee Brewers (Ball & Glove logo)
DVC	Driver Education Motorcycle	MCA	Musky Clubs Alliance of Wisconsin
ELK	Rocky Mountain Elk Foundation	MCW	Medical College of Wisconsin
EMT	Emergency Medical Tech (Red design)	MDC	Medal of Honor Motorcycle
END	Endangered Resources (Wolf)	MDH	Medal of Honor
ENG	Operating Engineers Local 139	MEN	Menominee Tribe
ENN	Endangered Resources (Badger)	MGP	Multi-Group (Lao Veteran, Freemason)
FFO	Firefighter (Red design)	MLG	Military Group
FRF	Firefighter (White design)	MNC	Municipal Motorcycle
FRM	Farm Truck	MPD	Moped
FTL	Farm Trailer	MRQ	Marquette University
GLF	Golf Wisconsin	MTM	Motor Home
GST	Gold Star Family	MUN	Municipal
HAR	Harley-Davidson share the road	NUR	Nurses Change Lives

Code	Description
OFF	Municipal Official
ONI	Oneida Tribe
PAK	Packers
RCF	Red Cliff Tribe
RVT	Recreational Vehicle Trailer
SOV	State Owned Vehicle
SPT	Wisconsin Salutes Veterans
SPX	Special X
STL	Semi-Trailer
TMP	Temporary
TOR	Tractor
TPD	Temporary Disabled Motorcycle
TRL	Trailer
TRT	Trout Unlimited
UTL	Keeping The Lights On
VET	Disabled Veteran Parking
VMC	US Veteran Motorcycle
WHF	Wisconsin Women's Health
	Foundation
WNG	Wisconsin National Guard
WSC	Wisconsin State Patrol Motorcycle
WSP	Wisconsin State Patrol
WTU	Whitetails Unlimited
XPW	Ex-Prisoner of War

Abbreviations for Registration Types

Code	Description	Code	Description
ACY	Autocycle	LSV	Low-speed vehicle
ANT	Antique	LTK	Light Truck
AUT	Automobile	LTL	Light Trailer
BBX	Bus – Mass Transit Vehicle	MDC	Medal of Honor Motorcycle
BSB	School Bus	MDH	Medal of Honor
BUS	Motor Bus	MPD	Moped
CHT	Charter Bus	MTM	Motor Home
CYC	Motorcycle	RFP	Raw Forest Products
DEV	Driver Education	RTR	Road Tractor
DPF	Dual Purpose Farm	RVT	Recreational Vehicle Trailer
DPV	Dual Purpose Vehicle	SDV	Special Design Vehicle
DRY	Dairy	SPX	Special X
FRM	Farm	SPZ	Special Mobile Equipment – Z
FTL	Farm Trailer	STL	Semi-Trailer
FTR	Farm Tractor	SUX	Special Mobile Equipment – UX
GOV	Government	TMP	Temporary
HFM	Heavy Farm	TOR	Tractor
HMV	Historic Military Vehicle	TRL	Trailer
HSV	Human Service Vehicle	XTL	Transferable Trailer
HTK	Heavy Truck		

Abbreviations for Vehicle Types

Code	Description
Auto	Passenger Vehicles
Autocycle	Includes Autocycles Only
Motorcycle	Includes Moped and Special Design Vehicle
Trailer	Includes Camping Trailer, Recreational Vehicle Trailer and Semi-Trailer
Truck	Includes Bus, Motor Home, Road Tractor, SUV, Tractor and Van

Vehicles Registered by County

County Name	AUCY	AUTO	CYCL	TRLR	TRUK	Totals
ADAMS	5	8,689	1,959	3,568	19,505	33,726
ASHLAND	1	4,375	838	2,210	11,714	19,138
BARRON	6	14,603	3,218	8,012	35,756	61,595
BAYFIELD	3	4,913	1,259	2,595	13,966	22,736
BROWN	16	90,472	14,488	41,542	163,885	310,403
BUFFALO	5	4,804	1,147	2,642	11,527	20,125
BURNETT	0	5,518	1,331	2,621	14,129	23,599
CALUMET	8	16,701	3,503	5,575	32,695	58,482
CHIPPEWA	10	21,025	4,630	12,195	47,503	85,363
CLARK	3	9,775	2,056	7,080	25,737	44,651
COLUMBIA	13	21,538	4,187	8,597	41,588	75,923
CRAWFORD	4	5,196	1,051	2,552	12,030	20,833
DANE	52	186,587	20,512	42,117	272,246	521,514
DODGE	23	32,309	6,524	14,946	61,731	115,533
DOOR	3	12,222	3,545	3,466	26,275	45,511
DOUGLAS	4	13,875	2,465	9,109	29,808	55,261
DUNN	9	14,014	2,759	6,992	29,562	53,336
EAU CLAIRE	12	32,214	4,963	12,179	59,029	108,397
FLORENCE	0	1,600	330	1,169	4,636	7,735
FOND DU LAC	14	36,511	7,023	13,926	68,143	125,617
FOREST	1	2,677	675	2,281	8,570	14,204
GRANT	5	15,526	3,464	7,717	34,222	60,934
GREEN	11	13,237	3,002	4,938	26,816	48,004
GREEN LAKE	3	6,665	1,308	3,713	15,041	26,730
IOWA	2	8,216	1,593	4,621	17,834	32,266
IRON	1	1,864	506	904	6,272	9,547
JACKSON	4	6,706	1,577	10,147	15,925	34,359
JEFFERSON	12	32,212	6,321	8,766	56,376	103,687
JUNEAU	14	9,161	2,138	4,471	20,691	36,475
KENOSHA	18	53,132	8,954	11,344	84,435	157,883
KEWAUNEE	3	7,599	1,947	3,002	16,284	28,835
LA CROSSE	19	37,677	5,732	10,647	67,585	121,660
LAFAYETTE	4	5,472	1,002	7,905	13,289	27,672
LANGLADE	2	6,329	1,363	4,179	16,372	28,245
LINCOLN	5	8,997	2,384	5,471	22,310	39,167
MANITOWOC	13	30,578	7,231	10,993	54,807	103,622
MARATHON	23	44,002	8,918	23,582	91,999	168,524
MARINETTE	5	14,581	3,484	9,799	34,899	62,768
MARQUETTE	2	6,178	1,417	2,507	13,484	23,588

County Name	AUCY	AUTO	CYCL	TRLR	TRUK	Totals
MENOMINEE	0	700	82	154	1,282	2,218
MILWAUKEE	62	278,042	26,318	71,547	328,918	704,887
MONROE	10	14,031	3,256	8,455	32,031	57,783
OCONTO	5	14,193	3,901	6,271	32,072	56,442
ONEIDA	6	11,649	3,086	4,741	32,587	52,069
OUTAGAMIE	21	65,846	12,578	22,331	118,754	219,530
OZAUKEE	7	31,955	5,639	5,089	51,270	93,960
PEPIN	0	2,482	569	1,514	6,240	10,805
PIERCE	4	14,280	2,951	6,730	28,143	52,108
POLK	8	15,840	3,325	6,260	34,860	60,293
PORTAGE	3	23,615	3,795	10,813	44,433	82,659
PRICE	3	4,461	1,175	2,829	12,467	20,935
RACINE	22	65,823	10,801	13,092	102,760	192,498
RICHLAND	1	5,538	1,256	2,392	12,664	21,851
ROCK	20	57,730	9,035	16,211	95,768	178,764
RUSK	2	4,595	867	2,642	11,634	19,740
SAUK	17	22,262	4,327	7,772	45,254	79,632
SAWYER	1	4,727	996	2,518	14,595	22,837
SHAWANO	5	13,944	3,000	6,288	30,815	54,052
SHEBOYGAN	9	38,305	9,569	12,816	66,289	126,988
ST. CROIX	13	31,675	6,297	11,898	62,795	112,678
TAYLOR	4	5,795	1,458	6,701	16,345	30,303
TREMPEALEAU	3	10,867	2,213	8,910	24,025	46,018
VERNON	4	8,946	1,812	3,601	21,523	35,886
VILAS	4	7,153	1,953	3,006	22,748	34,864
WALWORTH	21	41,689	8,321	12,108	70,243	132,382
WASHBURN	1	5,266	1,077	2,549	14,664	23,557
WASHINGTON	20	47,059	9,971	15,676	80,504	153,230
WAUKESHA	49	144,500	23,074	31,753	235,392	434,768
WAUPACA	20	18,655	4,233	7,788	38,644	69,340
WAUSHARA	5	9,228	2,124	5,416	21,003	37,776
WINNEBAGO	18	58,738	10,151	19,401	98,743	187,051
WOOD	8	25,037	5,527	23,345	53,465	107,382
UNKNOWN	5	12,909	1,394	19,378	15,719	49,405
TOTAL	719	1,965,285	336,935	722,075	3,477,325	6,502,339

Source: Business Objects Report - RPT 26 VAL VEH_REG_TY_CNTY_FL_ANLY_CALYR TAB 3

Vehicles Registered by Year

Motor Vehicle Registrations in Wisconsin From 1930 - 2020

	Total		Total
Year	Registrations	Year	Registrations
1930	791,492	1998	4,449,217
1935	771,499	1999	4,713,643
1940	921,149	2000	4,798,056
1945	860,031	2001	4,946,305
1950	1,226,683	2002	5,038,541
1955	1,416,425	2003	5,160,673
1960	1,658,520	2004	5,278,402
1965	1,933,266	2005	5,371,800
1970	2,350,154	2006	5,326,693
1975	2,815,109	2007	5,455,985
1980	3,103,784	2008	5,402,565
1981	3,284,746	2009	5,539,105
1982	3,225,611	2010	5,482,518
1983	3,405,671	2011	5,526,798
1984	3,493,737	2012	5,569,097
1985	3,418,789	2013	5,585,489
1986	3,613,124	2014	5,695,648
1987	3,696,348	2015	5,819,875
1988	3,764,880	2016	5,871,302
1989	3,839,647	2017	6,019,215
1990	3,907,343	2018	6,069,090
1991	3,982,901	2019	6,193,601
1992	4,018,786	2020	6,502,339
1993	4,129,519		
1994	4,172,462		
1995	4,268,619		
1996	4,241,260		
1997	4,503,904		

Sources: 1930-1975 State of Wisconsin Blue Books; 1980-2004 BVS statistical files; 2005-2020 analysis of current non-expiring vehicles (Business Objects Report 26)