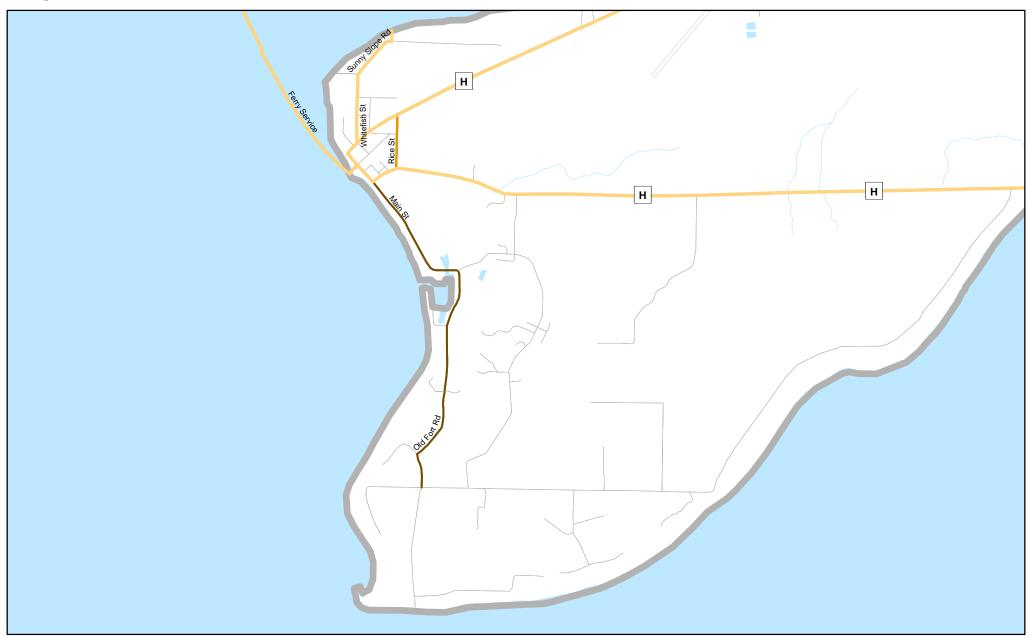


Chart C Community: LA POINTE County: Ashland

Functional Classification - November 25, 2019



Functional Classification

Principal Arterial Minor Arterial Major Collector Minor Collector - Chart C Minor Collector - - planned Principal Arterial - - planned Minor Arterial --planned Major Collector = = planned Minor Collector

WisDOT Bureau of Planning and Economic Development FHWA approval: 11/25/19 PDF created: 11/25/2019

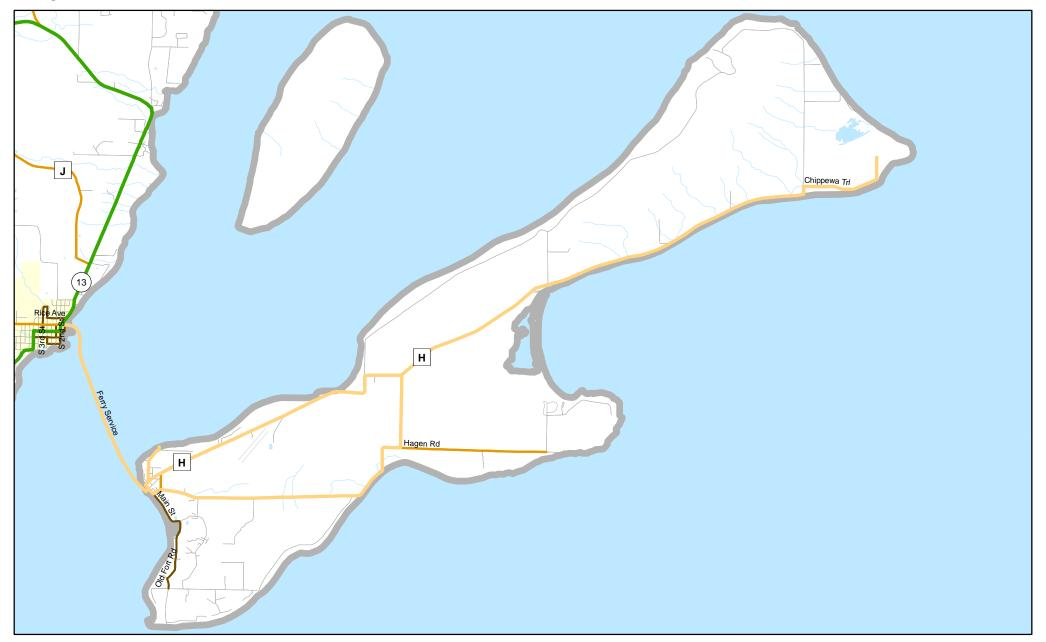
Chart C Community: LA POINTE

County: Ashland



Detail: Madeline Island Detail County: Ashland

Functional Classification - November 25, 2019



Functional Classification

Principal Arterial — Minor Arterial — Major Collector — Minor Collector — Chart C Minor Collector — Planned Principal Arterial — planned Minor Arterial — planned Major Collector — planned Minor Collector

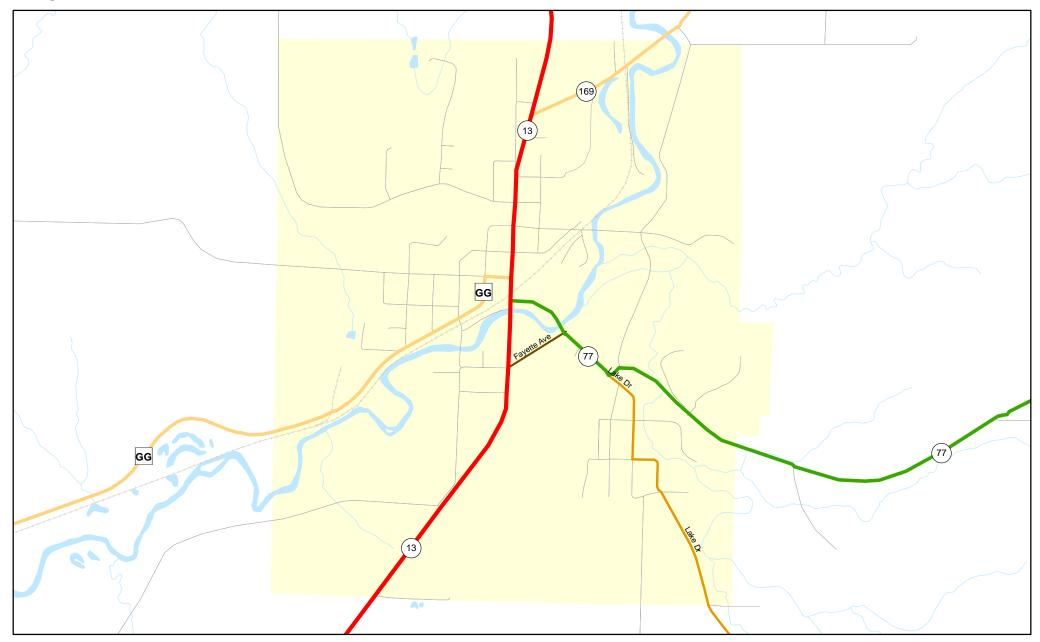
WisDOT Bureau of Planning and Economic Development FHWA approval: 11/25/19 PDF created: 11/25/2019

Detail: MADELINE ISLAND County: Ashland



Chart C Community: MELLEN County: Ashland

Functional Classification - November 25, 2019



Functional Classification

Principal Arterial Minor Arterial Major Collector Minor Collector - Chart C Minor Collector - - planned Principal Arterial - - planned Minor Arterial --planned Major Collector = = = planned Minor Collector

WisDOT Bureau of Planning and Economic Development FHWA approval: 11/25/19 PDF created: 11/25/2019

Chart C Community: MELLEN

County: Ashland