

400

350

300

250

200

150

100

50 0

1995

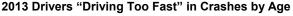




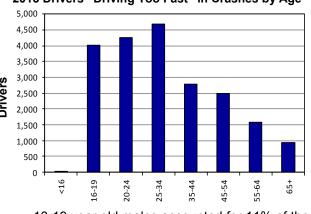
Did You Know...

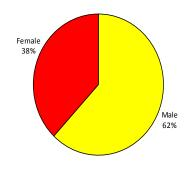
In Wisconsin, in 2013, one person was injured or killed in a speed-related crash every 1.0 hours.

- 21,290 speed-related crashes occurred in Wisconsin in 2013.
- In these crashes, 156 people were killed and 8,037 people were injured.
- Speed was listed as a contributing cause in 18% of all crashes and 30% of all fatal crashes.







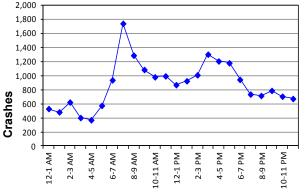


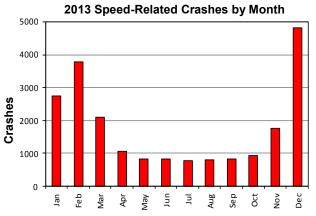
- 16-19 year old males accounted for 11% of the drivers "driving too fast" in crashes.
- This trend was a factor supporting the implementation of Wisconsin's Graduated Driver's License Law (GDL) on February 1, 2000.

Speed-Related Fatalities & Injuries (1993-2013) 500 450

16,000 2.000 1.800 14,000 - Injuries 1.600 12,000 1,400 10,000 1,200 1,000 8,000 800 6,000 600 4,000 400 200 2,000 2005 2011 2013

2013 Speed-Related Crashes by Time of Day





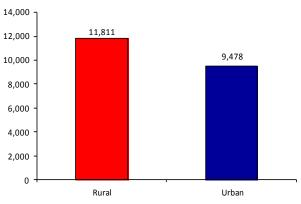
- The peak times for speed-related crashes occur from 7-8 AM and from 3-6 PM.
- Many crashes occur during prime commuter times to and from work and school.
- The varied seasons Wisconsin residents enjoy are echoed by the months the majority of crashes occur.
- Driving too fast for weather conditions was the primary cause of speed-related crashes from December thru February.

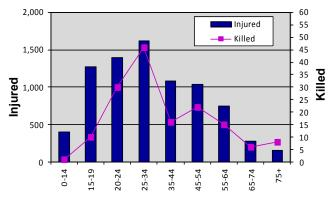




2013 Speed-Related Crashes by Location

2013 Injured & Killed by Age in Speed-Related Crashes





- 55% of speed-related crashes occurred in rural locations and 45% occurred in urban locations for 2013
- Teenagers and young adults sustained between 1/2 and 2/3 of all speed-related injuries and fatalities for 2013.

Current Speed Laws

Wis. Stats. 346.57 (2) and (3) and (4)

Drivers are required to drive vehicles at a speed that does not exceed the
posted limit and is reasonable given conditions of the road. The speed of
the vehicle must be controlled to avoid colliding with any object, person or
vehicle.



- Situations that may require reduced speeds include approaching intersections, railways, curves, hillcrests, narrow and winding roads, the presence of children or adverse weather.
- Drivers may not drive in excess of the following fixed and posted limits: 15 mph in school zones during school hours, 15 mph in safety zones when pedestrians are present, 15 mph in an alley, 25 mph on highways within corporate city limits unless modified and posted, 35 mph in outlying districts of city limits or semi-urban areas outside of city limits, 45 mph on designated rustic roads, 55 mph in the absence of any other fixed or posted limits and 65 mph on freeways and expressways.

What Can You Do?

- Obey posted speed limits.
- Use caution and reduce travel speeds in unfavorable weather and road conditions and sudden, unexpected situations.
- Be alert when traveling in work zones, school zones and railway grade crossings.
- Obey speed limits and wear safety belts to reduce the risk of being injured or killed in a speedrelated crash.

WISCONSIN DEPARTMENT OF TRANSPORTATION/Bureau of Transportation Safety For more information call (608) 266-0402