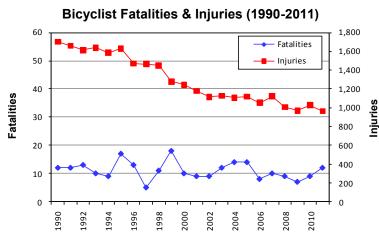
BICYCLISTS



Did You Know...

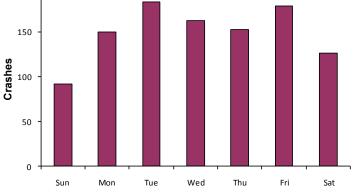
In Wisconsin, in 2011, one bicyclist was injured or killed every 9.0 hours.

- 1,048 crashes involved bicyclists in Wisconsin in 2011.
- Of these crashes, 12 bicyclists were killed and 964 bicyclists were injured.
- The bicyclist is almost always injured in a bicycle/motor vehicle crash.

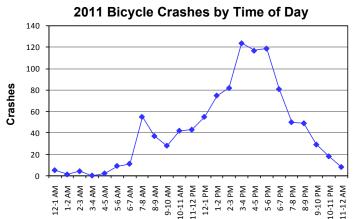


- Over the years, improvements to bicyclist safety have been made in areas such as engineering, education, enforcement, and emergency response.
- The number of bicyclists killed has remained steady for the past 20 years.
- The number of injuries has decreased by 43% since 1990.

2011 Bicycle Crashes by Day of Week



Bicyclist crashes most often occur on weekdays.



Types/Factors of Bicycle Crashes

- The most common types of bicycle/motor vehicle crashes involve: motorists failing to yield the right of way to a straightthrough bicyclist when they make a left turn; motorist drive out at a sign control; bicyclist riding through a sign control; and motorists turning right on a red.
- <u>Impaired:</u> Of the 12 crashes in which a bicyclist was killed, 6 (50%) involved either an impaired bicyclist or motorist.
- Of the 952 crashes in which a bicyclist was injured, 30 (3%) involved either an impaired bicyclist or motorist.
- Most bicyclist crashes occur between 3 and 6 p.m., the hours after school and the prime time that adults commute from work.



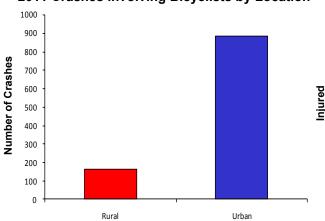
200



Killed

2

1



- Most bicycle crashes occur on local roads and streets.
- This is consistent with the fact that most bicycle travel is in urban areas.

Current Bicycle Laws

Based on Wis. Stats. 340.01(5), 346.02(4)(a) and 346.80(2)(a)

• Vehicular Status-The bicycle is defined as a vehicle. The operator of a vehicle is granted the same rights and subject to the same duties as the driver of any other vehicle.



65-74

55-64 75+

 Any person operating a bicycle at less than normal speed shall ride as close as practicable (not as far right as possible) to the right-hand edge or curb of the unobstructed traveled roadway, including riders who are riding two or more abreast.

What You Can Do

- Give the bicycle at least 3 feet of clearance when passing.
- Bicyclists passing a parked, stopped, or moving vehicle are also required to give at least 3 feet of clearance.
- Be aware that the occupant of a parked vehicle must look before opening their door to ensure it won't interfere with the movement of traffic.
- When turning left, watch for and yield to oncoming bicyclists just as you would yield to oncoming motorists.
- When turning right, yield to any bicyclist traveling on your right. Do not try to pass a bicyclist if you are planning to turn right at the next intersection or driveway.
- Be aware of children riding their bicycles. A child riding in the street may suddenly swerve in front of you or a child on the sidewalk may suddenly ride out in front of you.
- Bicyclists must ride on the right, in the same direction as other traffic.

2011 Crashes involving Bicyclists by Location Bicyclists Killed or Injured in 2011

150

100

50

٥

5-14

1-4

25-34 35-44

Children sustain between 1/3 and 1/2 of all

bicycle injuries each year. They are involved in crashes caused by darting into traffic and

excessive vehicular speeds in neighborhoods

15-24

and school zones.

45-54

350 300 250 200 300 4