FIELD OBSERVATION OF SAFETY BELT USE IN WISCONSIN July 2008

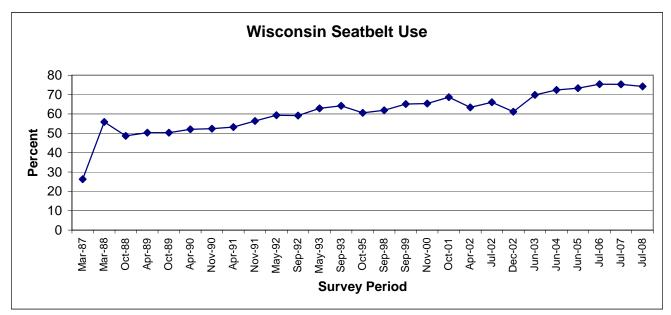
WISCONSA * OLEVAN

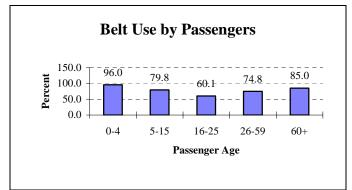
Since March 1987, the Wisconsin Department of Transportation has conducted periodic statewide observation surveys of safety belt use. Wisconsin enacted a mandatory safety belt law in December 1987 and a mandatory child safety seat law in May 1992.

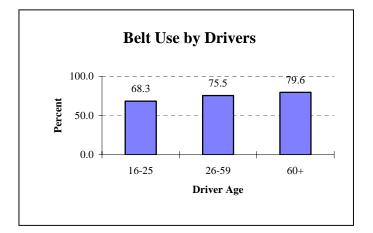
RESULTS

In July 2008, **74.2%** of passenger vehicle occupants (front outboard*) used their safety belts. *Front outboard refers to the driver and the right front seat passenger.

(Note: The chronology on the graph is not to scale due to irregularity in collection dates.)

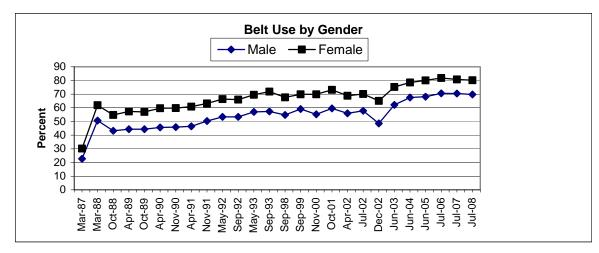






Belt use is highest (96.0%) among children 0-4 years of age. This includes child safety seat use. However, a 16-month, nationwide study completed in 2002 by the National Safe Kids Campaign showed that approximately 72.6% of child safety seats are used improperly in the vehicle, creating a situation where a child would be at increased risk of injury in the event of a crash. Please also note the enactment of *2005 Wisconsin Act 106*. This legislation broadly necessitates the use of booster seats for children from 4 through 7 years of age. The outcome of this statute will hopefully increase the percentage of belt use by passengers in the 5-15 age range statewide.

Belt use is the lowest (68.3%) among drivers ages 16-25. This group represents 15.8% of licensed drivers, yet accounted for 27.4% of drivers involved in crashes in 2007. Wisconsin has consistently displayed a gender difference of approximately 10% or more in safety belt use. In the most recent survey, 80.2% of females wore their belts, while only 69.7% of males did.



Belt Use by Region

100

80

60 40

20

0

Percent

76.3

Standard

Passenger

Belt use varies by 7% across the state. The Green Bay/Appleton area is highest at 79.2%, and the Madison area is lowest at 72.4%.

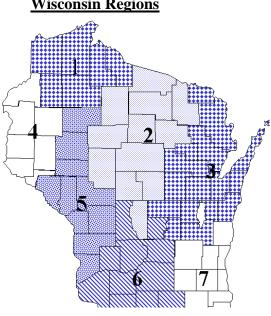
Belt Use by Vehicle Type

79.2

Sport Utility

Vehicle Type

		Belt Usage
	Region	2008 (%)
1	Superior/Northern WI	74.1
2	Wausau/Rhinelander	73.0
3	Green Bay/Appleton	79.2
4	Minneapolis/St. Paul	73.9
5	La Crosse/Eau Claire	74.2
6	Madison	72.4
7	Milwaukee	73.5



Occupants of vans were most likely to be wearing their safety belts. 80.4% of front seat van occupants wore safety belts.

Occupants of pickup trucks were least likely to use their belts. Little more than half (59.5%) of the occupants of pickup trucks wore safety belts.



80.4

Van

For more information call (608) 266-0402

Published August 2008

59.5

Pickup

Wisconsin Regions