HIGHWAY WORK PROPOSAL – RAZING AND REMOVING

Wisconsin Department of Transportation DT1502 10/2010 s .66.29(7) Wis. Stats.

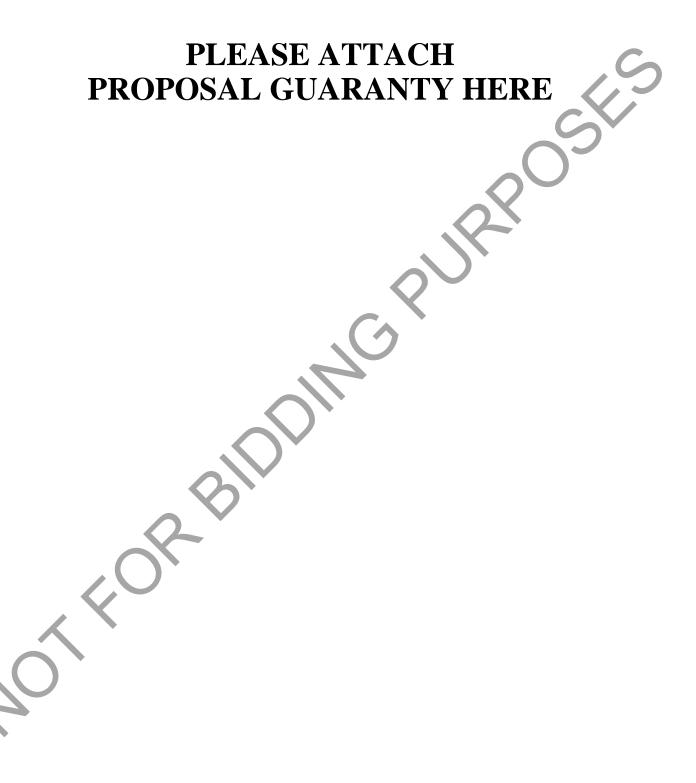
COUNTY	STATE PROJECT ID	PROJECT DESCRIPTION	HIGHWAY
Outagamie, Brown	1130-63-22, Parcels 1, 2	Appleton – De Pere STH 96 – CTH F	IH 41
			<u> </u>
the advertised request for pi	oposals. The bidder is to furni	isconsin Department of Transpo ish and deliver all materials, an in accordance with the appende	d to perform all work for the
conditions.			
Proposal guaranty required, Payable to: Wisconsin Dep		Attach Propo	sal Guaranty.
Bid submittal due		Firm name, address, city, stat	e, zip
Date: August 29, 2022			
Time (local time): 1:00 p.m.			
Contract completion time			
December 31, 2022			
Assigned disadvantaged bu 0 %	siness enterprise goal	This contract is exemp	t from federal oversight.
This certifies that the undersigned bidder, duly sworn, is an authorized representative of the firm named above; that the bidder has examined and carefully prepared the bid from the plans, Highway Work Proposal, and all addenda, and has checked the same in detail before submitting this proposal or bid; and that the bidder or agents, officer, or employees have not, either directly or indirectly, entered into any agreement, participated in any collusion, or otherwise taken any action in restraint of free competitive bidding in connection with this proposal bid. Do not sign, notarize or submit this highway work proposal when submitting an electronic bid on the internet.			
Subscribed and sworn to before me this date			
(Signature, Notary Public	c, State of Wisconsin)	(Bidder S	Signature)
(Print or Type Name, Notary	Public, State Wisconsin)	(Print or Type	Bidder Name)
(Date Commiss	ion Expires)	(Bidde	er Title)
Notary	Seal		
	For Departm	nent Use Only	
	i ei Beparai		

 Type of Work

 Razing and Removing

 Notice of award dated

 Date guaranty returned



Effective with November 2007 Letting

PROPOSAL REQUIREMENTS AND CONDITIONS

The bidder, signing and submitting this proposal, agrees and declares as a condition thereof, to be bound by the following conditions and requirements.

If the bidder has a corporate relationship with the proposal design engineering company, the bidder declares that it did not obtain any facts, data, or other information related to this proposal from the design engineering company that was not available to all bidders.

The bidder declares that they have carefully examined the site of, and the proposal, plans, specifications and contract forms for the work contemplated, and it is assumed that the bidder has investigated and is satisfied as to the conditions to be encountered, as to the character, quality, and quantities of work to be performed and materials to be furnished, and as to the requirements of the specifications, special provisions and contract. It is mutually agreed that submission of a proposal shall be considered conclusive evidence that the bidder has made such examination.

The bidder submits herewith a proposal guaranty in proper form and amount payable to the party as designated in the advertisement inviting proposals, to be retained by and become the property of the owner of the work in the event the undersigned shall fail to execute the contract and contract bond and return the same to the office of the engineer within fourteen (14) days after having been notified in writing to do so; otherwise to be returned.

The bidder declares that they understand that the estimate of quantities in the attached schedule is approximate only and that the attached quantities may be greater or less in accordance with the specifications.

The bidder agrees to perform the said work, for and in consideration of the payment of the amount becoming due on account of work performed, according to the unit prices bid in the following schedule, and to accept such amounts in full payment of said work.

The bidder declares that all of the said work will be performed at their own proper cost and expense, that they will furnish all necessary materials, labor, tools, machinery, apparatus, and other means of construction in the manner provided in the applicable specifications and the approved plans for the work together with all standard and special designs that may be designed on such plans, and the special provisions in the contract of which this proposal will become a part, if and when accepted. The bidder further agrees that the applicable specifications and all plans and working drawings are made a part hereof, as fully and completely as if attached hereto.

The bidder, if awarded the contract, agrees to begin the work not later than ten (10) days after the date of written notification from the engineer to do so, unless otherwise stipulated in the special provisions.

The bidder declares that if they are awarded the contract, they will execute the contract agreement and begin and complete the work within the time named herein, and they will file a good and sufficient surety bond for the amount of the contract for performance and also for the full amount of the contract for payment.

The bidder, if awarded the contract, shall pay all claims as required by Section 779.14, Statutes of Wisconsin, and shall be subject to and discharge all liabilities for injuries pursuant to Chapter 102 of the Statutes of Wisconsin, and all acts amendatory thereto. They shall further be responsible for any damages to property or injury to persons occurring through their own negligence or that of their employees or agents, incident to the performance of work under this contract, pursuant to the Standard Specifications for Road and Bridge Construction applicable to this contract.

In connection with the performance of work under this contract, the contractor agrees to comply with all applicable state and federal statutes relating to non-discrimination in employment. No otherwise qualified person shall be excluded from employment or otherwise be subject to discrimination in employment in any manner on the basis of age, race, religion, color, gender, national origin or ancestry, disability, arrest or conviction record (in keeping with s.111.32), sexual orientation, marital status, membership in the military reserve, honesty testing, genetic testing, and outside use of lawful products. This provision shall include, but not be limited to the following: employment, upgrading, demotion or transfer; recruitment or recruitment advertising; layoff or termination; rates of pay or other forms of compensation, and selection for training, including apprenticeship. The contractor further agrees to ensure equal opportunity in employment to all applicants and employees and to take affirmative action to attain a representative workforce.

The contractor agrees to post notices and posters setting forth the provisions of the nondiscrimination clause, in a conspicuous and easily accessible place, available for employees and applicants for employment.

If a state public official (section 19.42, Stats.) or an organization in which a state public official holds at least a 10% interest is a party to this agreement, this contract is voidable by the state unless appropriate disclosure is made to the State of Wisconsin Ethics Board.

PROPOSAL BID BOND

DT1303 1/2006

Proposal Number	Project Number	Letting Date
Name of Principal		

Name of Surety	State in Which Surety is Organized

We, the above-named Principal and the above-named Surety, are held and firmly bound unto the State of Wisconsin in the sum equal to the Proposal Guaranty for the total bid submitted for the payment to be made; we jointly and severally bind ourselves, our heirs, executors, administrators, successors and assigns. The condition of this obligation is that the Principal has submitted a bid proposal to the State of Wisconsin acting through the Department of Transportation for the improvement designated by the Proposal Number and Letting Date indicated above.

If the Principal is awarded the contract and, within the time and manner required by law after the prescribed forms are presented for signature, enters into a written contract in accordance with the bid, and files the bond with the Department of Transportation to guarantee faithful performance and payment for labor and materials, as required by law, or if the Department of Transportation shall reject all bids for the work described, then this obligation shall be null and void; otherwise, it shall be and remain in full force and effect. In the event of failure of the Principal to enter into the contract or give the specified bond, the Principal shall pay to the Department of Transportation within 10 business days of demand a total equal to the Proposal Guaranty as liquidated damages; the liability of the Surety continues for the full amount of the obligation as stated until the obligation is paid in full.

The Surety, for value received, agrees that the obligations of it and its bond shall not be impaired or affected by any extension of time within which the Department of Transportation may accept the bid; and the Surety does waive notice of any such extension.

IN WITNESS, the Principal and Surety have agreed and have signed by their proper officers and have caused their corporate seals to be affixed this date: (DATE MUST BE ENTERED)

PRINCIPAL	
(Company Name) (Affix Corporate Seal)	
(Signature and Title)	. ()
(Company Name)	
(Signature and Title)	
(Company Name)	
(Signature and Title)	(Name of Surety) (Affix Seal)
(Company Name)	(Signature of Attorney-in-Fact)
(Signature and Title)	
NOTARY FOR PRINCIPAL	NOTARY FOR SURETY
(Date)	(Date)
State of Wisconsin)) ss. County)	State of Wisconsin)) ss. County)
On the above date, this instrument was acknowledged before me by the named person(s).	On the above date, this instrument was acknowledged before me by the named person(s).
(Signature, Notary Public, State of Wisconsin)	(Signature, Notary Public, State of Wisconsin)
(Print or Type Name, Notary Public, State of Wisconsin)	(Print or Type Name, Notary Public, State of Wisconsin)
(Date Commission Expires)	(Date Commission Expires)
Notary Seal	Notary Seal

IMPORTANT: A certified copy of Power of Attorney of the signatory agent must be attached to the bid bond.

CERTIFICATE OF ANNUAL BID BOND

DT1305 8/2003

Time Period Valid (Fron	n/To)	
Name of Surety		,C
Name of Contractor		
Certificate Holder	Wisconsin Department of Transportation	

This is to certify that an annual bid bond issued by the above-named Surety is currently on file with the Wisconsin Department of Transportation.

This certificate is issued as a matter of information and conveys no rights upon the certificate holder and does not amend, extend or alter the coverage of the annual bid bond.

Cancellation: Should the above policy be cancelled before the expiration date, the issuing surety will give thirty (30) days written notice to the certificate holder indicated above.

(Signature of Authorized Contractor Representative)

(Date)

NOTHORBIDDING PURPOSES

March 2010

LIST OF SUBCONTRACTORS

Section 66.0901(7), Wisconsin Statutes, provides that as a part of the proposal, the bidder also shall submit a list of the subcontractors the bidder proposes to contract with and the class of work to be performed by each. In order to qualify for inclusion in the bidder's list a subcontractor shall first submit a bid in writing, to the general contractor at least 48 hours prior to the time of the bid closing. The list may not be added to or altered without the written consent of the municipality. A proposal of a bidder is not invalid if any subcontractor and the class of work to be performed by the subcontractor has been omitted from a proposal; the omission shall be considered inadvertent or the bidder will perform the work personally.

No subcontract, whether listed herein or later proposed, may be entered into without the written consent of the Engineer as provided in Subsection 108.1 of the Standard Specifications.

Name of Subcontractor	Class of Work	Estimated Value
	C	X
)
	δ	
7		

DECEMBER 2000

CERTIFICATION REGARDING DEBARMENT, SUSPENSION, AND OTHER RESPONSIBILITY MATTERS - PRIMARY COVERED TRANSACTIONS

Instructions for Certification

- 1. By signing and submitting this proposal, the prospective contractor is providing the certification set out below.
- 2. The inability of a person to provide the certification required below will not necessarily result in denial of participation in this covered transaction. The prospective contractor shall submit an explanation of why it cannot provide the certification set out below. The certification or explanation will be considered in connection with the department or agency's determination whether to enter into this transaction. However, failure of the prospective contractor to furnish a certification or an explanation shall disqualify such person from participation in this transaction.
- 3. The certification in this clause is a material representation of fact upon which reliance was placed when the department determined to enter into this transaction. If it is later determined that the contractor knowingly rendered an erroneous certification in addition to other remedies available to the Federal Government the department may terminate this transaction for cause or default.
- 4. The prospective contractor shall provide immediate written notice to the department to whom this proposal is submitted if at any time the prospective contractor learns that its certification was erroneous when submitted or has become erroneous by reason of changed circumstances.
- 5. The terms "covered transaction," "debarred," "suspended," "ineligible," "lower tier covered transaction," "participant," "person," "primary covered transaction," "principal," "proposal," and "voluntarily excluded," as used in this clause, have the meanings set out in the Definitions and Coverage sections of the rules implementing Executive Order 12549. You may contact the department to which this proposal is being submitted for assistance in obtaining a copy of those regulations.

The prospective contractor agrees by submitting this proposal that, should this contract be entered into, it shall not knowingly enter into any lower tier covered transaction with a person who is debarred, suspended, declared ineligible, or voluntarily excluded from participation in this covered transaction, unless authorized by the department entering into this transaction.

7. The prospective contractor further agrees by submitting this proposal that it will include the clause titled "Certification Regarding Debarment, Suspension, Ineligibility and Voluntary Exclusion-Lower Tier Covered Transaction," which is included as an addendum to PR-1273 - "Required Contract Provisions Federal Aid Construction Contracts," without

modification, in all lower tier covered transactions and in all solicitations for lower tier covered transactions.

- 8. The contractor may rely upon a certification of a prospective subcontractor/materials supplier that it is not debarred, suspended, ineligible, or voluntarily excluded from the covered transaction, unless it knows that the certification is erroneous. A contractor may decide the method and frequency by which it determines the eligibility of its principals. Each contractor may, but is not required to, check the Disapproval List (telephone # 608/266/1631).
- 9. Nothing contained in the foregoing shall be construed to require establishment of a system of records in order to render in good faith the certification required by this clause. The knowledge and information of a contractor is not required to exceed that which is normally possessed by a prudent person in the ordinary course of business dealings.
- 10. Except for transactions authorized under paragraph 6 of these instructions, if a contractor in a covered transaction knowingly enters into a lower tier covered transaction with a person who is suspended, debarred, ineligible or voluntarily excluded from participation in this transaction, in addition to other remedies available to the Federal Government, the department may terminate this transaction for cause or default.

Certification Regarding Debarment, Suspension, and Other Responsibility Matters - Primary Covered Transactions

- (1) The prospective contractor certifies to the best of its knowledge and belief, that it and its principals:
 - (a) Are not presently debarred, suspended, proposed for debarment, declared ineligible, or voluntarily excluded from covered transactions by any Federal department or agency;
 - (b) Have not within a three-year period preceding this proposal been convicted of or had a civil judgment rendered against them for commission of fraud or a criminal offense in connection with obtaining, attempting to obtain, or performing a public (Federal, State or local) transaction or contract under a public transaction; violation of Federal or State antitrust statutes or commission of embezzlement, theft, forgery, bribery, falsification or destruction of records, making false statements or receiving stolen property;
 - (c) Are not presently indicted for or otherwise criminally or civilly charged by a governmental entity (Federal, State or local) with commission of any of the offense enumerated in paragraph (1)(b) of this certification; and
 - (d) Have not within a three-year period preceding this proposal had one or more public transactions (Federal, State or local) terminated for cause or default.
- (2) Where the prospective contractor is unable to certify to any of the statements in this certification, such prospective contractor shall attach an explanation to this proposal.

Special Provisions

Table of Contents

Description

1. General	Page #
 Scope of Work. Prosecution and Progress. Proposal Requirements and Conditions. Subletting or Assignment of Contract. Award of Contract. Cancellation of Contract. Standard Insurance Requirements. Traffic. Legal Relations and Responsibility to the Public. Protection of Streams, Lakes and Reservoirs. Underground Fuel Storage Tanks. Asbestos Removal. Notice to Department of Natural Resources. Disposal of Materials. Custody of the Building. Removing Buildings. Removal and Razing Operations. Fencing. 	, , ,
 Prosecution and Progress. Proposal Requirements and Conditions. Subletting or Assignment of Contract. Award of Contract. Cancellation of Contract. Standard Insurance Requirements. Traffic. Legal Relations and Responsibility to the Public. Protection of Streams, Lakes and Reservoirs. Underground Fuel Storage Tanks. Asbestos Removal. Notice to Department of Natural Resources. Disposal of Materials. Custody of the Building. Removing Buildings. Removal and Razing Operations. 	
 4. Proposal Requirements and Conditions. 5. Subletting or Assignment of Contract. 6. Award of Contract. 7. Cancellation of Contract. 8. Standard Insurance Requirements. 9. Traffic. 10. Legal Relations and Responsibility to the Public. 11. Protection of Streams, Lakes and Reservoirs. 12. Underground Fuel Storage Tanks. 13. Asbestos Removal. 14. Notice to Department of Natural Resources. 15. Disposal of Materials. 16. Custody of the Building. 17. Removing Buildings. 18. Removal and Razing Operations. 19. Backfill. 20. Fencing. 	
 Subletting or Assignment of Contract	
 6. Award of Contract	6
 7. Cancellation of Contract. 8. Standard Insurance Requirements. 9. Traffic. 10. Legal Relations and Responsibility to the Public. 11. Protection of Streams, Lakes and Reservoirs. 12. Underground Fuel Storage Tanks. 13. Asbestos Removal. 14. Notice to Department of Natural Resources. 15. Disposal of Materials. 16. Custody of the Building. 17. Removing Buildings. 18. Removal and Razing Operations. 19. Backfill. 20. Fencing. 	
 8. Standard Insurance Requirements	
 Legal Relations and Responsibility to the Public. Protection of Streams, Lakes and Reservoirs. Underground Fuel Storage Tanks. Asbestos Removal. Asbestos Removal. Notice to Department of Natural Resources. Disposal of Materials. Custody of the Building. Removing Buildings. Removal and Razing Operations. Fencing. 	7
 10. Legal Relations and Responsibility to the Public. 11. Protection of Streams, Lakes and Reservoirs. 12. Underground Fuel Storage Tanks. 13. Asbestos Removal. 14. Notice to Department of Natural Resources. 15. Disposal of Materials. 16. Custody of the Building. 17. Removing Buildings. 18. Removal and Razing Operations. 19. Backfill. 20. Fencing. 	
 Protection of Streams, Lakes and Reservoirs. Underground Fuel Storage Tanks. Asbestos Removal. Notice to Department of Natural Resources. Disposal of Materials. Custody of the Building. Removing Buildings. Removal and Razing Operations. Backfill. Fencing. 	8
 Asbestos Removal	
 Asbestos Removal	
 17. Removing Buildings. 18. Removal and Razing Operations. 19. Backfill. 20. Fencing. 	9
 17. Removing Buildings. 18. Removal and Razing Operations. 19. Backfill. 20. Fencing. 	9
 17. Removing Buildings. 18. Removal and Razing Operations. 19. Backfill. 20. Fencing. 	
 17. Removing Buildings. 18. Removal and Razing Operations. 19. Backfill. 20. Fencing. 	
 18. Removal and Razing Operations. 19. Backfill. 20. Fencing. 	
 19. Backfill 20. Fencing 	
CRBIN	

State Highway Project ID 1130-63-22, Parcels 1, 2

SPECIAL PROVISIONS

1. General.

The work under this contract for the construction of the following projects in Wisconsin:

Project ID 1130-63-22, Parcels 1, 2; Appleton – De Pere; STH 96 – CTH F; IH 41; Outagamie and Brown County

Perform the work under this construction contract as the plans show and execute the work as specified in the State of Wisconsin, Department of Transportation, Standard Specifications for Highway and Structure Construction 2022 Edition and these special provisions including the Additional Special Provisions (ASP's).

This Razing and Removing Proposal has been developed under the U.S. standard measure system.

The Standard Specifications for Highway and Structure Construction 2022 Edition is available for browsing, download, or to place an order for a hard copy at:

http://wisconsindot.gov/Pages/doing-bus/eng-consultants/cnslt-rsrces/rdwy/stndspec.aspx

Those who do not have access to the web may order a hard copy of the specifications through:

WI Department of Administration - Document Sales and Distribution Section 202 S. Thornton Avenue, PO Box 7840, Madison WI 53707-7840 Phone: (608) 266-3358

2. Scope of Work.

Work under this contract includes razing and removing buildings, disposing of all material and debris, removing all miscellaneous land improvements, if any, placing compacted backfill in the exposed basements and openings resulting from the removal of the buildings, and grading the vacant site. (See Parcel Exhibits included in this proposal.) Do not disturb adjacent property.

Keep the abutting highway free of debris and mud throughout performance of the work under this contract.

Abandon the present sanitary sewer or septic system and water systems in accordance to current statutes, ordinances, and regulations.

Plank with suitable timbers the public streets and highways, which serve as access for heavy equipment, to preclude any damages to said facilities. Repair all damages to these public facilities or replace them with like materials at contractor expense.

Maintain all roads, highways, or public places adjacent to any building or buildings being razed or removed, in a debris or litter-free condition throughout the life of this contract.

However, should the use of the above highways be required for razing or backfilling operations, erect splashboards or reflector panels and place warning signs at appropriate locations to protect the general public.

Raze and remove the buildings and backfill the resulting exposed openings at the following locations:

<u>Project</u>	Parcel	Type of Building	Address
1130-63-22		Raze and removal of off- premise sign and foundation. The billboard is a steel monopole with two sign faces. Two sign faces measure $14'\pm$ in height by $48'\pm$ in length. The signs are a total height of $30'\pm$ in height. There is a catwalk and a ladder mounted to the steel monopole. The pole is $2.25'\pm$ in diameter. The bottom of the sign is $15'\pm$ above the ground.	2031 Orange Ln, De Pere, WI 54115
1130-63-22	2	A one-story (\pm 1,556 SF) residential home with an unfinished basement of \pm 1,321 SF. Wood frame home with a cut stone veneer. Home constructed in 1954. Asphalt shingle roof. Most windows are vinyl windows installed in 2009. Basement floor is concrete. Floor of mud room and laundry room is concrete	N1635 County Rd CC Kaukauna, WI 54130

slab. Main floor is wood deck on wood joists. Basement walls are concrete block. Oil forced air furnace in the basement. Heating oil tank in the basement. 50-gallon water heater. 200-amp electric service. Flooring a mixture of sheet vinyl, carpeting, and luxury vinyl tile. Plaster ceilings and walls.

Remove out garage slab. Remove asphalt and concrete driveway. $\pm 2,600$ sf of asphalt driveway. ± 600 sf of concrete driveway. $\pm 1,000$ sf of out garage slab. Remove attached garage and attached garage slab.

Well, septic, site improvements

Perform the following:

- 1. Remove the structures and septic tank from the premises.
- 2. Remove and dispose of all asbestos and hazardous materials in compliance with this contract and current local, state, and federal guidelines and laws, including asbestos not discovered in the pre-razing inspections included in these specifications. The most recent edition of any applicable standard, code, or regulation shall be in effect. Where conflict among the requirements of these specifications occurs, follow the most stringent. Only a qualified and certified asbestos removal contractor shall perform the removal of asbestos. If not licensed to remove asbestos, employ a certified subcontractor to perform this work. An inspection report for each building indicating the presence or absence of asbestos in exposed positions of the structure is included in this proposal, unless otherwise indicated.
- 3. The successful bidder shall arrange for the public and/or private utility companies to disconnect their services and remove meters. Make arrangements with the local plumbing inspectors to inspect the abandonment of well and septic systems and/or sewer and water laterals. In accordance to state laws and administrative rules, licensed well driller and pump installer contractors shall accomplish all water well abandonment.

State Highway Project ID 1130-63-22, Parcels 1, 2

- 4. Conduct all demolition, removal, and backfilling operations in such a manner that all conflicts with vehicular traffic on adjacent streets and highways are avoided. Use barricades or fencing, or both, when needed to guarantee the safety of pedestrians or motorists.
- 5. Upon completion of the backfilling operations of the exposed basements and other openings, fine-grade and shape the area. Also, topsoil (conforming to standard spec 625.2), fertilize (conforming to standard spec 629.2.1.3), seed using #10 mixture (conforming to standard spec 630.2.1.5.1.1.1), and mulch (conforming to standard spec 627.3.1) right of way affected.

3. Prosecution and Progress.

Begin work within ten calendar days after the engineer issues a written notice to do so.

The Notice to Proceed will be issued such that no work shall begin until after October 17, 2022, unless otherwise approved by the engineer.

Give definite notice of intention to start work to the Wisconsin Department of Transportation, Northeast Region, Attn: Ken Baierl, 944 Vanderperren Way, Green Bay, WI 54304, Phone (920) 366-2272 at least 72 hours in advance of beginning work.

In the event that some structures are not vacant and available when the order to start is issued, begin work on the parcels that are vacant and available, and continue with operations until the available structures have been razed or removed, the resulting exposed basements removed in their entirety and removed from the site, and all openings backfilled. Notify the department's representative when the vacated and available structures have been removed and the exposed openings backfilled. Suspend operations until the remaining structures become vacant and available; contract time will not be charged during such period of suspension. Resume work within ten days after the date the department representative has issued a written order to do so. In the event that a structure or structures are not available to the contractor within a period of 270 days subsequent to the execution of the contract by the State, due to their occupancy or other circumstances, the contractor may have the option to request release of said unavailable structure or structures from the contract.

On those contracts executed under Option B, the contractor may, after the expiration of the period defined above, request the deletion of a parcel or parcels from the group in the contract. The deletion of a parcel or parcels shall be accomplished by contract change order negotiated at the price listed for such parcel in the contract.

However, should the contractor submit his bid under Option A, in which payment is made to the State by the contractor, and the above unavailable conditions should exist, the unavailable parcel or parcels shall be deleted from the contract. The unavailable parcel or parcels shall be released from the contract at no expense to the State, except for the return of the money in the amount or amounts entered and submitted for said parcel or parcels under contract change order.

The contract time affected by the deletion of the parcel or parcels will be terminated on the date of the last suspension date of the completion of the work of the last structure or structures.

Unless otherwise specifically provided, no additional or extra compensation or additional contract time will be allowed due to deferment or suspension of operations.

Should the contractor, whether the bid is submitted under Option "A" or Option "B", fail to complete the work within the time agreed upon in the contract or within such extra time as may be allowed by extension, there shall be liquidated damages deducted from any monies due the contractor, for each and every calendar day, including Sundays and holidays, that the work shall remain uncompleted, in accordance with standard spec 108.11. The sum shall be considered and treated not as a penalty, but as fixed, agreed, and liquidated damages due the State from the contractor by reason of inconvenience to the public, added cost of engineering and supervision, and other items that have caused an expenditure of public funds resulting from the failure to complete the work within the time specified in the contract.

Permitting the contractor to continue and finish the work or any part of it after the time fixed for its completion, or after the date to which the time for completion may have been extended, shall in no way operate as a waiver on the part of the department of any of its rights under the contract.

4. **Proposal Requirements and Conditions.**

Standard spec 102.1, Prequalifying Bidders, shall not apply to this contract; however, prior to awarding a contract, the department may require the bidder to produce evidence that he, she or it has performed work of a similar character in a satisfactory manner.

5. Subletting or Assignment of Contract.

Standard spec 108.1, which prescribes the minimum amount of work to be performed with the contractor's own organization, shall not apply to this contract. However, if a subcontractor (including, but not limited to, asbestos removal specialists) will be employed, the bidder shall attach the name, address and specialty of that contractor to the page of the bid in the spaces indicated for that use.

Award of Contract.

The department will consider the bids submitted in the proposal and reserve the right to award the work on the basis of lowest responsible bidder, meeting all terms and conditions of these specifications.

7. Cancellation of Contract.

In the event the building(s) should be so severely damaged by fire, windstorm, or other act of God as to materially impair the salvage value of the material contained therein after the bid has been made and submitted on the date and hour set forth and before the contract has been executed by the state and the contractor notified thereof, the contractor may file a request for the cancellation of the contract. If, upon finding by the department that such is the fact, the department will cancel the contract and relieve the contractor of all responsibility there under.

In the event, however, that the department should determine that such damage is only minor or inconsequential, the contractor will be required to fulfill the terms of this contract.

8. Standard Insurance Requirements.

Standard insurance requirements shall be in accordance with standard spec 107.26 and as hereinafter provided.

If this project includes only razing and removing of residential units, revise the insurance table provided in paragraph 1 of standard spec 107.26 as follows:

Type of Insurance	Minimum Limits Required*
 Commercial General Liability Insurance; shall be endorsed to include blanket contractual liability coverage. 	\$2 Million Combined Single Limits per Occurrence; may be subject to an Annual Aggregate Limit of not less than \$2 Million.
2. Workers' Compensation and Employer's	Workers' Compensation: Statutory
Liability Insurance.	Limits Employer's Liability:
	Bodily Injury by Accident: \$100,000 Each Accident
	Bodily Injury by Disease:
	\$500,000 Each Accident
	\$100,000 Each Employee
3. Commercial Automobile Liability	\$1 Million-Combined Single Limits Per
Insurance; shall cover all contractor-	Occurrence.
owned, non-owned, and hired vehicles	
used in carrying out the contract.	

*The contractor may satisfy these requirements through primary insurance coverage or through a combination of primary and excess/umbrella policies.

9. Traffic.

Maintain pedestrian and vehicular traffic on the roads and highways adjacent to these premises through the life of this contract.

10. Legal Relations and Responsibility to the Public.

Add the following to standard spec 107.3:

Procure all permits necessary to carry out the work, including those necessary while the roads and highways are obstructed either by operations or by the storage of equipment or materials.

The awarding of this contract does not guarantee the issuance of a permit to move any structures over state highways.

The contractor agrees not to move any of the structures within a proposed highway corridor of the State of Wisconsin.

Add the following to standard spec 107.8:

Notify the local law enforcement agency, fire department, and any surface transportation company that may be affected by the anticipated street obstructions or hazards.

Add the following to standard spec 107.22

Notify the various public or municipal utility companies to disconnect and remove such of their facilities as may be in the buildings, or attached to them, sufficiently in advance of beginning razing operations to allow the utilities to make their disconnections.

11. Protection of Streams, Lakes and Reservoirs.

Standard spec 107.18 shall apply.

12. Underground Fuel Storage Tanks.

The successful bidder will be supplied with a copy of the Environmental Site Assessment for each parcel for which an assessment was deemed necessary or for sites on which underground storage tanks were removed. A private consultant will remove any tanks discovered during the Environmental Site Assessment before razing activities begin.

If tanks are discovered on the site during razing that were not removed as part of or in the absence of an Environmental Site Assessment, immediately cease razing operations on the

State Highway Project ID 1130-63-22, Parcels 1, 2

site and contact the department. The department will hire a private consultant to remove the discovered tanks.

13. Asbestos Removal.

An asbestos inspection has been completed for the buildings to be demolished. Copies of the inspection reports can be obtained from: WisDOT-DTSD-Northeast Region - Attn: Jordan Maternoski, 944 Vanderperren Way, Gren Bay, WI 54304.

Comply with the requirements of the Environmental Protection Agency (EPA) regulations, National Emission Standards for Asbestos, the Occupational, Safety and Health Administration (OSHA) regulations on asbestos removal, all applicable Wisconsin Department of Natural Resources (DNR) Department of Health Services (DHS) regulations, and local government regulations. The most recent editions of all applicable standards, codes or regulations shall be in effect. Where conflict among the requirements of these specifications occurs, follow the most stringent. In addition, the following requirements apply to this work:

Any person performing asbestos abatement must comply with all training and certification requirements, rules, regulations and laws of the State of Wisconsin regarding asbestos removal. A copy of the abatement and disposal report must be submitted to : WisDOT-DTSD-Northeas Region - Attn: Ken Baierl, 944 Vanderperren Way, Green Bay, WI 54304. Or via email : Kenneth.Baierl@dot.wi.gov

Asbestos removal is considered incidental to razing and removing buildings and will not be measured for payment separately.

14. Notice to Department of Natural Resources.

For all buildings to be razed or removed, a notification of demolition and/or Renovation (form 4500-113) and all applicable fees must be provided to the Department of Natural Resources (DNR) and the Wisconsin Department of Health Services (DHS), at least 10 working days before starting the work. A copy of this notice must be submitted to: WisDOT-DTSD-Northeast Region - Attn: Ken Baierl, 944 Vanderperren Way, Green Bay, WI 54304. Or via email : Kenneth.Baierl@dot.wi.gov

Note: Wisconsin DNR Central Office phone: (608) 266-2621 – reference: *DNR Form* 4500-113 "Notification of Demolition and/or Renovation and Application for Permit Exemption". Wisconsin DHS Asbestos & Lead Section Central Office phone (608) 261-6876 - reference: *DHS Form F-00041* "Asbestos Project Notification.

Reference: http://dnr.wi.gov/topic/Demo/Asbestos.html

Reference: <u>http://dhs.wisconsin.gov/waldo</u>

State Highway Project ID 1130-63-22, Parcels 1, 2

. In the notice to DNR, include the address and type of building(s) to be razed or removed, the proposed date that each will be razed or removed, and the name of the licensed or approved landfill where the demolition waste will be disposed. Mail or email a copy of this notice within ten days of DNR notification to: Email: Kenneth.Baierl@dot.wi.gov Or WisDOT-DTSD-Northeast Region - Attn: Ken Baierl, 944 Vanderperren Way, Green Bay, WI 54304.

The contractor's failure to comply with the requirements of this article shall subject the contractor to a penalty of liquidated damages pursuant to standard spec 108.11. The liquidated damages formula will apply for each day in which the provisions of this article are not met.

The well abandonment subcontractor shall prepare and submit to the DNR the Well Abandonment Report form(s), required by law in the manner prescribed herein. https://dnr.wi.gov/warsreport/report

Provide a copy of the Well Abandonment Report form(s), within 30 days of abandonment, to: Email: Kenneth.Baierl@dot.wi.gov Or WisDOT-DTSD-Northeast Region - Attn: Ken Baierl, 944 Vanderperren Way, Green Bay, WI 54304.

15. Disposal of Materials.

Add the following to standard spec 104.8:

All salvage removed from the buildings, including fixtures and appurtenances such as screens and storm sash, shall be the property of the contractor and shall be entirely removed from the premises.

Clear the entire premises of all decomposable and combustible refuse, debris, and materials resulting from the removal of the buildings. Upon completion of the work, leave the entire premises in a neat condition. Do not deposit or leave decomposable or combustible refuse, debris, or materials resulting from the removal of the buildings on any state-owned lands, or right-of-way of any highways, including any exposed openings resulting from razing activities.

All living trees, shrubs, evergreens and other vegetation shall remain the department's property. Use care to preserve as much of the landscaping as is reasonably possible.

All hazardous waste, lamps, ballasts, or mercury containing items must be disposed of through the mandatory statewide hazardous waste contract. Follow the procedures in FDM https://wisconsindot.gov/rdwy/fdm/fd-21-35.pdf#fd21-35-35 21-35-35. Contact disposal vendor information for the hazardous waste is found here: https://wisconsindot.gov/Documents/doing-bus/eng-consultants/cnsltrsrces/environment/hazwaste-contacts.pdf

16. Custody of the Building.

Upon written order by the department representative to commence work, the buildings and surrounding state-owned property shall be under the custody of the contractor. Nothing in this proposal shall be interpreted as setting forth the condition of any building or the appurtenances thereto. Except as otherwise provided herein, it is to be understood that the department accepts no responsibility for the protection of buildings and appurtenances against damages sustained either prior to or subsequent to the time of the letting of the work under this contract. The contractor shall take such measures as are necessary to safeguard the public from damages or injury.

While the buildings are in the contractor's custody, keep the buildings in a closed condition. Do not remove doors or windows from the buildings until the actual day of razing, unless all openings are sealed as approved by the engineer. Only the contractor and his subcontractor shall salvage building components. At all times, do not allow the general public in the buildings or on the grounds.

17. Removing Buildings.

Amend standard spec 204.3.2.3 to allow removal of buildings, by relocation, intact to a new site beyond the right of way limits.

If the contractor elects to move structure(s) from the parcels, regardless if bidding under Option A or B, but fails to remove the structure(s) from the premises by the time set forth earlier in this contract for completion, the contractor shall forfeit any and all rights, title and interest in the structure(s), and the structure(s) and any salvageable materials remaining on the premises shall revert to the ownership and control of the Wisconsin Department of Transportation to dispose of as it sees fit; but nothing shall in any way release the contractor from any of the contractor's duties, obligations or liability under the terms and provisions of this contract. The contractor shall not sell, nor in any manner transfer title of the structure(s) to a third party until the structure(s) is removed from the right-of-way limits.

The department has no knowledge regarding the condition of the structure(s) or their related components. The department cannot and does not warrant the condition of the structure(s) or their components, nor does the department warrant, guarantee, or imply the suitability of the structure(s) for moving.

18. Removal and Razing Operations.

This work shall be in accordance with standard spec 204 and as hereinafter provided.

Furnish all labor, equipment, tools, transportation, and incidentals necessary for the performance of the work.

Remove all concrete steps, concrete sidewalks, and concrete slabs from the premises.

In compliance with the ordinances and permit requirements of the municipality in which the buildings are situated, and in the presence of the local governing unit, a certified/licensed well driller, pump installer or water system operator shall seal or abandon all sewer and water lines and/or wells pursuant to Wisconsin Statute §280.30 and the Natural Resources portion of the Wisconsin Administrative Code covered under NR 811 and 812 and submit a completed abandonment report to: .

Until standing walls have been razed, the walls shall be reasonably and safely braced at all times to ensure complete safety during the wrecking operations.

Break and remove entirely from the site all basement walls, floors and footings.

Dispose of all non-hazardous demolition waste in a landfill licensed or approved in writing by the Department of Natural Resources and in accordance with NR500, Wisconsin Administrative Code. Failure to properly dispose of solid waste is a violation of State Solid Waste Statutes and Administrative code and is subject to issuance of a citation under Wisconsin Statute §287.81(2)(a).

All hazardous waste, lamps, ballasts, or mercury containing items must be disposed of through the mandatory statewide hazardous waste contract. Follow the procedures in FDM https://wisconsindot.gov/rdwy/fdm/fd-21-35.pdf#fd21-35-35 21-35-35. Contact hazardous waste information disposal vendor is for the found here: https://wisconsindot.gov/Documents/doing-bus/eng-consultants/cnsltrsrces/environment/hazwaste-contacts.pdf

Remove all material from the premises in a safe manner and in compliance with all applicable laws and ordinances. Do not disturb adjacent property.

19. Backfill.

Prior to any backfill operations, notify the regional office of the Department of Transportation to inspect all exposed areas resulting from the razing and removal operations. Contact Wisconsin Department of Transportation, Northeast Region, Attn: Ken Baierl, 944 Vanderperren Way, Green Bay, WI 54304, Phone (920) 366-2272 for this inspection.

Ensure that all exposed basements and openings are free of all refuse and debris.

Backfill exposed basements and openings in accordance with standard spec 204.3.1.2 to the present surrounding ground elevation. Compaction of backfill shall be in accordance with standard spec 207.3.6.2. Furnish backfill meeting the requirements of standard spec 209 for use as backfill material.

Fill the septic systems with granular material and abandon all wells and/or sanitary sewers, if any, in compliance with all ordinances and permit requirements of the municipality in which the buildings are situated and those of the State of Wisconsin.

20. Fencing.

After removing the buildings, furnish and erect suitable fencing around the basement, porch openings, and other large open excavations to protect and safeguard the public from all hazardous conditions created by the operations. Install the fencing in such a manner to ensure that the general public is prevented from falling into any openings. The fence shall be a height of 52 inches, and the posts shall be at least 58-inches high and spaced at a distance no greater than ten feet apart. After all open excavations have been backfilled satisfactorily, remove the fencing.

NOTHORBIDDING PURPOSES

Effective December 2020 Letting

ADDITIONAL SPECIAL PROVISION 4

This special provision does not limit the right of the department, prime contractor, or subcontractors at any tier to withhold payment for work not acceptably completed or work subject to an unresolved contract dispute.

Payment to First-Tier Subcontractors

Within 10 calendar days of receiving a progress payment for work completed by a subcontractor, pay the subcontractor for that work. The prime contractor may withhold payment to a subcontractor if, within 10 calendar days of receipt of that progress payment, the prime contractor provides written notification to the subcontractor and the department documenting "just cause" for withholding payment.

The prime contractor is not allowed to withhold retainage from payments due subcontractors.

Payment to Lower-Tier Subcontractors

Ensure that subcontracting agreements at all tiers provide prompt payment rights to lowertier subcontractors that parallel those granted first-tier subcontractors in this provision.

NOTHORBIDDING PURPOSES

Additional Special Provision 6

ASP 6 - Modifications to the standard specifications

Make the following revisions to the standard specifications:

415.3.16 Tolerance in Pavement Thickness

Replace the entire text with the following effective with the November 2021 letting:

415.3.16.1 General

(1) Construct the plan thickness or thicker. The department will accept pavement thickness based on the results of department-performed acceptance testing conforming to:

Magnetic Pulse Induction	CMM 870: ASTM E3209 WTM
Probing	
Preplacement Measurement	

415.3.16.2 Pavement Units

415.3.16.2.1 Basic Units

⁽¹⁾ Basic unit is defined as a slip formed, single lane, with a minimum lane width of 10 feet, measured, from the pavement edge to the adjacent longitudinal joint; from one longitudinal joint to the next; or between pavement edges if there is no longitudinal joint.

415.3.16.2.2 Special Units

(2) Establish special units for areas of fillets, intersections, gaps, gores, shoulders, ramps, pavement lanes less than 10 feet wide and other areas not included in basic units.

415.3.16.3 Test Plate Locations

(1) Place department-furnished test plates. Within 5 business days after paving, enter the sequential number and associated position data into MRS available at:

http://www.atwoodsystems.com/

(2) Contractor will maintain plate location markings for 10 business days after paving.

415.3.16.4 Acceptance Testing

415.3.16.4.1 Basic Units

415.3.16.4.1.2 Magnetic Pulse Induction

- (1) The department will measure thickness within 10 business days of paving. Upon completion of the project thickness testing, the department will provide the test results to the contractor within 5 business days.
- (2) Department will establish a project reference plate at the start of each paving stage. Project reference plate will be measured before each day of testing. Department will notify the contractor of project reference plate locations before testing.
- ⁽³⁾ If the random plate test result falls within 80 to 50 percent pay range specified in 415.5.2, the department will measure the second plate in that unit. The department will notify the contractor immediately if the average of the 6 readings falls within the 80 to 50 percent pay range.
- (4) If an individual random plate test result is more than 1 inch thinner than contract plan thickness, the pavement is unacceptable. Department will determine limits of unacceptable pavement by performing the following:

The engineer will test each consecutive plate stationed ahead and behind until the thickness test result is plan thickness or greater.

- The engineer will direct the contractor to core the hardened concrete to determine the extent of the unacceptable area. In each direction, the contractor shall take cores at points approximately 20 feet from the furthest out of specification plate towards the plate that is plan thickness of greater. Once a core is within 80 to 100 percent pay range, the coring is complete and the limits of unacceptable pavement extend from the stationing between the core test results of 80 to 100 percent payment, inclusive of all unacceptable core and plate test results.
- The contractor shall perform coring according to AASHTO T24. The department will evaluate the results according to AASHTO T148
- The contractor shall fill core holes with concrete or mortar.

415.3.16.4.2 Special Units

415.3.16.4.2.1 Magnetic Pulse Induction

- (1) The department will measure thickness within 10 business days of paving. Upon completion of the project thickness testing, the department will provide the test results to the contractor within 5 business days.
- (2) Department will establish a project reference plate at the start of each paving stage. Project reference plate will be measured before each day of testing. Department will notify the contractor of project reference plate locations before testing.
- (3) If the random plate test result falls within 80 to 50 percent pay range specified in 415.5.2, the department will measure the second plate in that unit. The department will notify the contractor immediately if the average of the 6 readings falls within the 80 to 50 percent pay range.
- (4) If an individual random plate test result is more than 1 inch thinner than contract plan thickness, the department will measure the second plate in that unit. If both plates are required to be measured, then all six thickness measurements will be averaged for that unit. If the average of the six measurements is more than 1 inch thinner than contract plan thickness, the pavement is unacceptable.

415.3.16.4.2.2 Probing

- (1) The department will measure slip form special units during concrete placement. Upon completion of the project thickness testing, the department will provide the test results to the contractor within 5 business days.
- (2) Department will probe 2 random locations within the special unit. The average of the two readings will be the reported measurement for the special unit.

415.3.16.4.2.3 Preplacement Measurement

- (1) The department will measure non-slip form special units before concrete placement.
- (2) Thickness corrections will be made to a conforming thickness by reshaping the base aggregate before the pavement is placed.

415.5.2 Adjusting Pay for Thickness

Replace the entire text with the following effective with the November 2021 letting:

(1) The department will adjust pay for pavement thickness under the Nonconforming Thickness Concrete Pavement administrative item as follows:

FOR PAVEMENT

THINNER THAN PLAN THICKNESS BY:

> 1/4 inch but <= 1/2 inch

> 1/2 inch but <= 3/4 inch

> 3/4 inch but <= 1 inch

PERCENT OF THE CONTRACT UNIT PRICE 80 60 50

- (2) When pavement of unacceptable final thickness is determined, as specified in 415.3.16.4, the department will direct the contractor to either:
 - 1. Remove and replace unacceptable concrete pavement to the nearest joint with new concrete pavement of conforming thickness. The department will pay once for the area at the full contract price.
 - 2. If the unacceptable pavement is less than 100 LF, the department may allow the concrete to remain in place without payment for the unacceptable area.

460.2.6 Recovered Asphaltic Binders

Replace paragraph two with the following effective with the November 2021 letting:

- (2) The contractor may replace virgin binder with recovered binder up to the maximum percentage allowed under 460.2.5 without further testing. When the design percent asphalt binder replaced exceeds the allowable limits in 460.2.5, the contractor must:
 - Document adjustments made to the mix design in the mix design submittal.
 - Submit test results that indicate the mixture's asphaltic binder meets or exceeds the upper and lower temperature grade requirements the bid item designates.
 - If only one recycled asphaltic material source is used, furnish one of the following:
 - Test results from extracted and recovered binder from the resultant mixture.
 - Blending charts that indicate the resultant mixture's high and low temperature PG as an interpolation of the percent binder replaced between the virgin binder's and the recycled asphaltic material source binder's high and low temperature PG.
 - If two or more recycled asphaltic material sources are used, furnish test results from extracted and

501.2.6 Water

Retitle with the following effective with the November 2021 letting:

501.2.6 Mixing Water

501.2.6.2 Requirements

Replace paragraph two with the following effective with the November 2021 letting:	
(2) Water from other sources must comply with the following:	
Acidity, maximum of 0.1N NaOH to neutralize 200 mL of water; CMM 870: WTP C-001	
Alkalinity, maximum of 0.1N HCL to neutralize 200 mL of water; CMM 870: WTP C-001	15 mL
Maximum sulphate (S04); CMM 870: WTP C-001	0.05 percent
Maximum chloride; CMM 870: WTP C-001	0.10 percent
Maximum total solids; CMM 870: WTP C-001	
Organic	0.04 percent
Inorganic	0.15 percent

501.3.2.2.2 Supplementary Cementitious Material

Replace the entire text with the following effective with the May 2022 letting

- (1) Replace 15 to 30 percent by weight of the total cementitious material content with approved SCMs for class I concrete as specified in 715.
- (2) Replace a maximum of 30 percent by weight of the total cementitious material content with approved SCMs for class II and class III concrete as specified in 716.
- (3) Limit Class F fly ash sources not on the APL to maximum 15 percent.
- (4) Minimum SCM content may be waived by the engineer.

501.3.2.4.2 Air Entrainment

Replace paragraph two with the following effective with the November 2021 letting:

(2) Test fresh concrete air content according to AASHTO T152 or AASHTO TP118 at the contract-required frequency and as the engineer directs. Test concrete placed by pumping or belting at the point of discharge from the pump line or belt.

501.3.7.1 Slump

Replace paragraph one with the following effective with the November 2021 letting:

- (1) Use a 1-inch to 4-inch slump for concrete used in structures or placed in forms, except as follows:
 - Do not exceed a slump of 2 inches for grade E concrete.
 - Increase slump as specified in 502.3.5.3 for concrete placed underwater.
 - If BTS approves a concrete mixture using a superplasticizer, the contractor may increase slump for that mixture to a maximum of 9 inches without exceeding the maximum mix water allowed for that grade.

531.5 Payment

Replace paragraph two with the following effective with the November 2021 letting:

(2) Payment for Concrete Masonry Ancillary Structures Type NS is full compensation for providing concrete for non-standard sign structure foundations; and for anchor rod assemblies. The department will pay separately for excavating and backfilling drilled shafts under the Drilling Shafts bid items.

Replace paragraph five with the following effective with the November 2021 letting:

(5) Payment for the Foundation bid items is full compensation for providing concrete foundations; for anchor rod assemblies; for reinforcing steel; and for embedded conduit and electrical components. The department will pay separately for excavating and backfilling drilled shafts under the Drilling Shafts bid items.

642.2.2.1 General

Replace paragraph one with the following effective with the November 2021 letting:

(1) Provide each field office with two rooms, separated by an interior door with a padlock. Ensure that each room has a separate exterior door and its own air conditioner. Locate the office where a quality internet connection can be achieved. Ensure quality cell phone reception is achievable inside the field office.

701.3.1 General

Replace table 701-1 with the following effective with the November 2021 letting:

TABLE 701-1 TESTING AND CERTIFICATION STANDARDS			
TEST	TEST	MINIMUM REQUIRED CERTIFICATION	
	STANDARD	(any one of the certifications listed for each test)	
		Transportation Materials Sampling Technician (TMS)	
		TMS Assistant Certified Technician (ACT-TMS)	
		Aggregate Technician I (AGGTEC-I) AGGTEC-I Assistant Certified Technician (ACT-AGG)	
Random Sampling	CMM 830.9.2	PCC Technician I (PCCTEC-I)	
Random Gamping	000.0.2	PCCTEC-I Assistant Certified Technician (ACT-PCC)	
		Grading Technician I (GRADINGTEC-I)	
		Grading Assistant Certified Technician (ACT-	
		GRADING)	
Sampling Aggregates	AASHTO T2 ^{[1] [4]}	TMS, ACT-TMS, AGGTECT-1, ACT-AGG	
Percent passing the No. 200 sieve	AASHTO T11 ^[1]		
Fine & coarse aggregate gradation	AASHTO T27 ^[1]	AGGTEC-I, ACT-AGG	
Aggregate moisture content	AASHTO T255 ^[1]		
Fractured faces	ASTM D5821 ^[1]		
Liquid limit	AASHTO T89	Aggregate Testing for Transportation Systems (ATTS)	
Plasticity index	AASHTO T90 ^[3]	GRADINGTEC-I, or ACT-GRADING	
Sampling freshly mixed concrete	AASHTO R60		
Air content of fresh concrete	AASHTO T152 ^[2] AASHTO TP118 ^[5]		
Air void system of fresh concrete	AASHTO TP118 ^[5]	PCCTEC-1	
Concrete slump	AASHTO T119 ^[2]	ACT-PCC	
Concrete temperature	ASTM C1064		
Making and curing concrete specimens	AASHTO T23		
Moist curing for concrete specimens	AASHTO M201		
Concrete compressive strength	AASHTO T22	Concrete Strength Tester (CST)	
Concrete flexural strength	AASHTO T97	Concrete Strength Tester (CST) CST Assistant Certified Technician (ACT-CST)	
Concrete surface resistivity ^[2]	AASHTO T358		
Voids in aggregate	AASHTO T19	PCCTEC-II	
Profiling		PROFILER	

^[1] As modified in CMM 860.

^[2] As modified in CMM 870.

A plasticity check, if required under individual QMP specifications, may be performed by an AGGTEC-I in addition to the certifications listed for liquid limit and plasticity index tests.

^[4] Plant personnel may operate equipment to obtain samples under the direct observation of a TMS or higher.

^[5] Consolidate by rodding.

710.2 Small Quantities

Replace the entire text with the following effective with the November 2021 letting:

(1) The department defines small quantities as follows:

- As specified in 715.1.1.2 for class I concrete.
- Less than 50 cubic yards of class II ancillary concrete placed under a single bid item.
- (2) For contracts with only small quantities of material subject to testing, modify the requirements of 710 as follows:

- 1. The contractor may submit an abbreviated quality control plan as allowed in 701.1.2.3.
- 2. Provide one of the following for aggregate process control:
 - Documented previous testing dated within 120 calendar days. Provide gradation test results to the engineer before placing material.
 - Non-random start-up gradation testing.

710.4 Concrete Mixes

Replace paragraph two with the following effective with the November 2021 letting:

- (2) At least 7 business days before producing concrete, document that materials conform to 501 unless the engineer allows or individual QMP specifications provide otherwise. Include the following:
 - 1. For mixes: quantities per cubic yard expressed as SSD weights and net water, water to cementitious material ratio, air content, and SAM number.
 - 2. For cementitious materials and admixtures: type, brand, and source.
 - 3. For aggregates: absorption, SSD bulk specific gravity, wear, soundness, freeze thaw test results if required, and air correction factor. Also include aggregate production records dated within 2 years if using those results in the design. Submit component aggregate gradations, aggregate proportions, and target combined blended aggregate gradations using the following:
 - DT2220 for combined aggregate gradations.
 - DT2221 for optimized aggregate gradations.
 - 4. For optimized concrete mixtures:
 - Complete the worksheets within DT2221 according to the directions.
 - Ensure the optimized aggregate gradations and the optimized mix design conform to WisDOT specifications and pass the built-in tests within DT2221.
 - Verify slip-form mixture workability according to AASHTO TP137 and conformance to specifications through required trial batching.
 - Submit the completed DT2221 to the engineer electronically. Include the trial batch test results with the mix design submittal.

Replace paragraph four with the following effective with the November 2021 letting:

- (4) Prepare and submit modifications to a concrete mix to the engineer for approval 3 business days before using that modified mix. Modifications requiring the engineer's approval include changes in:
 - 1. Source of any material. For paving and barrier mixes, a source change for fly ash of the same class does not constitute a mix design change.
 - 2. Quantities of cementitious materials.
 - 3. Addition or deletion of admixtures. Minor admixture dosage adjustments required to maintain air content or slump do not require engineer review or approval.

710.5.5 Strength

Replace paragraph one with the following effective with the November 2021 letting:

(1) Cast all 6" x 12" cylinders or all 6" x 6" x 21" beams in a set from the same sample. Do not cast more than one set of specimens from a single truckload of concrete. Mark each specimen to identify the lot and sublot or location on the project it represents.

710.5.6 Aggregate Testing

Retitle and replace the entire text with the following effective with the November 2021 letting:

710.5.6 Aggregate Testing During Concrete Production

710.5.6.1 General

The department will accept gradation based on the results of department-performed acceptance testing.

(2) The department and contractor will obtain samples using the same method. When belt sampling, contractor personnel shall obtain samples for the department under the direct observation of the department personnel. Contractor will define sampling method in the QMP or abbreviated QMP.

710.5.6.2 Contractor Control Charts

710.5.6.2.1 General

⁽¹⁾ Test aggregate gradations during concrete production except as allowed for small quantities under 710.2. Required contractor testing will be performed using non-random samples.

- (2) Sample aggregates from either the conveyor belt or from the working face of the stockpiles.
- (3) Sample aggregates within 2 business days before placement for each mix design. Include this gradation on the control charts.
- ⁽⁴⁾ Report gradation test results and provide control charts to the engineer within 1 business day of obtaining the sample. Submit results to the engineer and electronically into MRS as specified in 701.1.2.7.
- (5) Conduct aggregate testing at the minimum frequency shown based on the anticipated daily cumulative plant production for each mix design. The contractor's concrete production tests can be used for the same mix design on multiple contracts.

TABLE 710-1 CONTRACTOR GRADATION TESTING FREQUENCE - CLASSI				
DAILY PLANT PRODUCTION RATE FOR WisDOT WORK	MINIMUM FREQUENCY			
Gradation Report E	Before Placement			
1000 cubic yards or less	one test per day			
more than 1000 cubic yards	two tests per day			

TABLE 710-1 CONTRACTOR GRADATION TESTING FREQUENCY - CLASS I

TABLE 710-2 CONTRACTOR GRADATION TESTING FREQUENCY - CLASS II

MINIMUM FREQUENCY		V	
Gradation Report Before Placement			
One test per calendar week of product	on		

710.5.6.2.2 Optimized Aggregate Gradation Control Charts

- (1) Determine the complete gradation using a washed analysis for both fine and coarse aggregates. Report results for the following:
 - 1 1/2", 1", 3/4", 1/2", 3/8", #4, #8, #16, #30, #50, #100, and #200 sieves.
 - Sum of volumetric percentages retained on No. 8, No. 16, and No. 30 sieves.
 - Sum of volumetric percentages retained on No. 30, No. 50, No. 100, and No. 200 sieves.
- (2) Calculate blended aggregate gradations using the mix design batch percentages for the component aggregates. Ensure the blended aggregate gradation conforms to the volumetric percent retained of the optimized aggregate gradation limits specified in table 501-4.
- ⁽³⁾ Throughout the contract, construct a 4-point running average of the volumetric percent retained for each sieve to determine if the blended aggregate gradation is within the tarantula curve limits specified in table 501-4.

710.5.6.2.3 Combined Aggregate Gradation Control Charts

- (1) Determine the complete gradation using a washed analysis for both fine and coarse aggregates. Report results for the 1 1/2", 1", 3/4", 1/2", 3/8", #4, #8, #16, #30, #50, #100, and #200 sieves.
- (2) Calculate blended aggregate gradations using the mix design batch percentages for the component aggregates. Ensure the blended aggregate gradation conforms to the percent passing by weight requirements of the combined aggregate gradation limits specified in table 501-4.
- ⁽³⁾ Throughout the contract, construct a 4-point running average of the percent passing by weight for each sieve to determine if the blended aggregate gradation is within the combined aggregate gradation limits specified in table 501-4.

710.5.6.3 Department Acceptance Testing

- (1) Department testing frequency is based on the quantity of each mix design placed under each individual WisDOT contract.
- (2) The department will split each sample, test for acceptance, and retain the remainder for a minimum of 10 calendar days.
- (3) The department will obtain the sample and deliver to regional testing lab in the same day. Department will report gradation test results to the contractor within 1 business day of being delivered to the lab. Department and contractor can agree to an alternative test result reporting timeframe; alternative timeframe is required to be documented in the QMP.
- (4) Additional samples may be taken at the engineer's discretion due to change in condition.

TABLE 710-3 DEPARTMENT GRADATION TESTING FREQUENCY

Effective with May 2022 Letting

CONCRETE CLASSIFICATION	MINIMUM DEPARTMENT FREQUENCY	
Class I: Pavement	1 test per placement day for first 5 days of placement. If all samples are passing, reduced frequency is applied.	
	Reduced frequency: 1 test per calendar week of placement	
Class I: Structures	1 test per 250 CY placed - Minimum of 1 test per substructure - Minimum of 1 test per superstructure	.6
Class I: Cast-in-Place Barrier	1 test per 500 CY placed	
Class II	No minimum testing	

710.5.7 Corrective Action

Replace the entire text with the following effective with the November 2021 letting:

710.5.7.1 Optimized Aggregate Gradations

- (1) If the contractor's 4-point running average or a department test result of the volumetric percent retained exceeds the tarantula curve limits by less than or equal to 1.0 percent on a single sieve size, do the following:
 - 1. Notify the other party immediately.
 - 2. Perform corrective action documented in the QC plan or as the engineer approves.
 - 3. Document and provide corrective action results to the engineer as soon as they are available.
 - 4. Department will conduct two tests within the next business day after corrective action is complete.
 - 5. If blended aggregate gradations are within the tarantula curve limits by the second department test:
 - Continue with concrete production.
 - Contractor will include a break in the 4-point running average.
 - For Class I: Pavements, department will discontinue reduced frequency testing and will test at a frequency of 1 test per placement day. Once 5 consecutive samples are passing at the 1 test per placement day frequency, the reduced frequency testing will be reapplied.
 - 6. If blended aggregate gradations are not within the tarantula curve limits by the second department test:
 - Provide a new mix design with an increased cementitious content.
 - If the mix design already has a cementitious content of 565 or more pounds per cubic yard, provide a new mix design.
 - If the contract requires optimized aggregate gradations under 501.2.7.4.2.1(2), stop concrete production and submit a new mix design.
- (2) If the contractor's 4-point running average or a department test result of the volumetric percent retained exceeds the tarantula curve limits by more than 1.0 percent on one or more sieves, stop concrete production and submit a new mix design.
- (3) Department and contractor will sample and test aggregate of the new mix design at the frequency defined in 710.5.6.1.

710.5.7.2 Combined Aggregate Gradations

- (1) If the contractor's 4-point running average or a department test result of the percent passing by weight exceeds the combined aggregate gradation limits by less than or equal to 1.0 percent on a single sieve size, do the following:
 - 1. Notify the other party immediately.
 - 2. Perform corrective action documented in the QC plan or as the engineer approves.
 - 3. Document and provide corrective action results to the engineer as soon as they are available.
 - 4. Department will conduct two tests within the next business day after corrective action is complete.
 - 5. If blended aggregate gradations are within the combined aggregate gradation limits by the second department test:
 - Continue with concrete production.
 - Contractor will include a break in the 4-point running average.

- For Class I: Pavements, department will discontinue reduced frequency testing and will test at a frequency of 1 test per placement day. Once 5 consecutive samples are passing at the 1 test per placement day frequency, the reduced frequency testing will be reapplied.
- 6. If blended aggregate gradations are not within the combined aggregate gradation limits by the second department test, stop concrete production and submit a new mix design.
- (2) If the contractor's 4-point running average or a department test result of the percent passing by weight exceeds the combined aggregate gradation limits by more than 1.0 percent on one or more sieves, stop concrete production and submit a new mix design.
- (3) Department and contractor will sample and test aggregate of the new mix design at the frequency defined in 710.5.6.1.

715.3.1.1 General

Replace paragraphs three and four with the following effective with the November 2021 letting:

(3) Cast a set of 3 additional 6"x12" cylinders and test the concrete surface resistivity according to AASHTO T358. Perform this testing at least once per lot if total contract quantities are greater than or equal to the following:

- 20,000 square yards for pavements.
- 5,000 linear feet for barriers.
- 500 cubic yards for structure concrete.

Submit the resistivity to the nearest tenth into MRS for information only. Resistivity testing is not required for the following:

- Lot with less than 3 sublots.
- Concrete items classified as ancillary.
- Concrete placed under the following bid items:
 - Concrete Pavement Approach Slab
 - Concrete Masonry Culverts
 - Concrete Masonry Retaining Walls
- (4) Test the air void system at least once per lot and enter the SAM number in MRS for information only. SAM testing is not required for the following:
 - For lots with less than 3 sublots.
 - High early strength (HES) concrete.
 - Special high early strength (SHES) concrete.
 - Concrete placed under the following bid items:
 - Concrete Pavement Approach Slab
 - Concrete Masonry Culverts
 - Concrete Masonry Retaining Walls
 - Steel Grid Floor Concrete Filled
 - Crash Cushions Permanent
 - Crash Cushions Permanent Low Maintenance
 - Crash Cushions Temporary

715.3.1.2.3 Lots by Cubic Yard

Replace the entire text with the following effective with the November 2021 letting:

(n) Define standard lots and sublots conforming to the following:

TABLE 715-1 CLASS I - LOT AND SUBLOT SIZES			
CONCRETE CLASSIFICATION	LOT SIZE	SUBLOT SIZE	NUMBER OF SUBLOTS PER LOT
Class I: Pavement	1250 cubic yards	250 cubic yards	5
Class I: Structures	250 cubic yards	50 cubic yards	5
Class I: Cast-in-Place Barrier	500 cubic yards	100 cubic yards	5

Effective with May 2022 Letting

(3) An undersized lot is eligible for incentive payment under 715.5 if the lot has 3 or more sublots for that lot.

715.3.2 Strength Evaluation

Replace the entire text with the following effective with the November 2021 letting:

715.3.2.1 General

- (1) The department will make pay adjustments for strength on a lot-by-lot basis using the compressive strength of contractor QC cylinders or the flexural strength of contractor QC beams.
- (2) Randomly select 2 QC specimens to test at 28 days for percent within limits (PWL). Compare the strengths of the 2 randomly selected QC specimens and determine the 28-day sublot average strength as follows:
 - If the lower strength divided by the higher strength is 0.9 or more, average the 2 QC specimens.
 - If the lower strength divided by the higher strength is less than 0.9, break one additional specimen and average the 2 higher strength specimens.

715.3.2.2 Removal and Replacement

715.3.2.2.1 Pavement

- (1) If a sublot strength is less than 2500 psi in compressive strength or 500 psi in flexural strength, the department may direct the contractor to core that sublot to determine its structural adequacy and whether to direct removal.
- (2) If the engineer directs coring, obtain three cores from the sublot in question. Have an HTCP-certified PCC technician I perform or observe core sampling according to AASHTO T24.
- (3) Have an independent consultant test cores according to AASHTO T24.
- (4) The department will assess concrete for removal and replacement based on a sublot-by-sublot analysis of core strength. Perform coring and testing, fill core holes with an engineer-approved non-shrink grout or concrete, and provide traffic control during coring.
- (5) The sublot pavement is conforming if the compressive strengths of all cores from the sublot are 2500 psi or greater.
- (6) The sublot pavement is nonconforming if the compressive strengths of any core from the sublot is less than 2500 psi. The department may direct removal and replacement or otherwise determine the final disposition of nonconforming material as specified in 106.5.

715.3.2.2.2 Structures and Cast-in-Place Barrier

- (1) The department will evaluate the sublot for possible removal and replacement if the 28-day sublot average compressive strength is lower than f'c minus 500 psi. The value of f'c is the design stress the plans show. The department may assess further strength price reductions or require removal and replacement only after coring the sublot.
- (2) The engineer may initially evaluate the sublot strength using a non-destructive method. Based on the results of non-destructive testing, the department may accept the sublot at the previously determined pay for the lot, or direct the contractor to core the sublot.
- ⁽³⁾ If the engineer directs coring, obtain three cores from the sublot in question. Have an HTCP-certified PCC technician I perform or observe core sampling according to AASHTO T24. Determine core locations, subject to the engineer's approval, that do not interfere with structural steel.
- (4) Have an independent consultant test cores according to AASHTO T24.
- (5) The department will assess concrete for removal and replacement based on a sublot-by-sublot analysis of core strength. Perform coring and testing, fill core holes with an engineer-approved non-shrink grout or concrete, and provide traffic control during coring.
- ⁽⁶⁾ If the 3-core average is greater than or equal to 85 percent of f^c, and no individual core is less than 75 percent of f^c, the engineer will accept the sublot at the previously determined pay for the lot. If the 3-core average is less than 85 percent of f^c, or an individual core is less than 75 percent of f^c, the engineer may require the contractor to remove and replace the sublot. The department may direct removal and replacement or otherwise determine the final disposition of nonconforming material as specified in 106.5.

ASP-6

715.3.3 Aggregate

Replace the entire text with the following effective with the November 2021 letting:

715.3.3.1 General

(1) Except as allowed for small quantities in 710.2, test aggregate conforming to 710.5.6.

715.3.3.2 Structures

- (1) In addition to the aggregate testing required under 710.5.6, determine the fine and coarse aggregate moisture content for each sample.
- (2) Calculate target batch weights for each mix when production of that mix begins. Whenever the moisture content of the fine or coarse aggregate changes by more than 0.5 percent, adjust the batch weights to maintain the design w/cm ratio.

716.2.1 Class II Concrete

Replace paragraph two with the following effective with the May 2022 letting:

(2) Perform random QC testing at the following frequencies:

- 1. Test air content, temperature, and slump a minimum of once per 100 cubic yards for each mix design and placement method.
- 2. Cast one set of 2 cylinders per 200 cubic yards for each mix design and placement method. Cast a minimum of one set of 2 cylinders per contract for each mix design and placement method. Random 28-day compressive strength cylinders are not required for HES or SHES concrete.
- 3. For deck overlays, perform tests and cast cylinders once per 50 cubic yards of grade E concrete placed.
- 4. For concrete base, one set of tests and one set of cylinders per 250 cubic yards.

The department will allow concrete startup test results for quantities under 50 cubic yards. Cast one set of 2 cylinders if using startup testing for acceptance.

	8	
4		

ERRATA

460.2.2.3 Aggregate Gradation Master Range

Correct errata by adding US Standard equivalent sieve sizes.

(1) Ensure that the aggregate blend, including recycled material and mineral filler, conforms to the gradation requirements in table 460-1. The values listed are design limits; production values may exceed those limits.

	TABLE 460-	1 AGGREG	ATE GRADA	TION MASTI	ER RANGE A	AND VMA RE		тs
			PERCEN	T PASSING [DESIGNATEI	D SIEVES		
				NOMIN	AL SIZE			
SIEVE	No. 1 (37.5 mm) (1 1/2 inch)	No. 2 (25.0 mm) (1 inch)	No.3 (19.0 mm) (3/4 inch)	No. 4 (12.5 mm) (1/2 inch)	No. 5 (9.5 mm) (3/8 inch)	No. 6 (4.75 mm) (3/16 inch)	SMA No. 4 (12.5 mm) (1/2 inch)	SMA No. 5 (9.5 mm) (3/8 inch)
50.0-mm (2-inch)	100							
37.5-mm (1 1/2-inch)	90 - 100	100						
25.0-mm (1-inch)	90 max	90 - 100	100					
19.0-mm (3/4-inch)		90 max	90 - 100	100			100	
12.5-mm (1/2-inch)			90 max	90 - 100	100		90 - 97	100
9.5-mm (3/8-inch)			_	90 max	90 - 100	100	58 - 80	90 - 100
4.75-mm (No. 4)			_	_	90 max	90 - 100	25 - 35	35 - 45
2.36-mm (No. 8)	15 - 41	19 - 45	23 - 49	28 - 58	32 - 67	90 max	15 - 25	18 - 28
1.18-mm (No. 16)			_			30 - 55		
0.60-mm (No. 30)							18 max	18 max
0.075-mm (No. 200)	0 - 6.0	1.0 - 7.0	2.0 - 8.0	2.0 - 10.0	2.0 - 10.0	6.0 - 13.0	8.0 - 11.0	8.0 - 12.0
% VMA	11.0 min	12.0 min	13.0 min	14.0 min ^[1]	15.0 min ^[2]	16.0 - 17.5	16.0 min	17.0 min

^[1] 14.5 for LT and MT mixes.

^[2] 15.5 for LT and MT mixes.

715.5.1 General

Correct the bid item number for Incentive Compressive Strength Concrete Pavement.

(1) The department will pay incentive for compressive strength under the following bid items:

ITEM NUMBER	DESCRIPTION	<u>UNIT</u>
715.0502	Incentive Strength Concrete Structures	DOL
715.0603	Incentive Strength Concrete Barrier	DOL
715.0715	Incentive Flexural Strength Concrete Pavement	DOL
715.0720	Incentive Compressive Strength Concrete Pavement	DOL

Non-discrimination Provisions

During the performance of this contract, the contractor, for itself, its assignees, and successors in interest (hereinafter referred to as the "contractor") agrees as follows:

1. Compliance with Regulations: The contractor (hereinafter includes consultants) will comply with the Acts and the Regulations relative to Non-discrimination in Federally-assisted programs of the U.S. Department of Transportation, Federal Highway Administration, as they may be amended from time to time, which are herein incorporated by reference and made a part of this contract.

2. Non-discrimination: The contractor, with regard to the work performed by it during the contract, will not discriminate on the grounds of race, color, or national origin in the selection and retention of subcontractors, including procurements of materials and leases of equipment. The contractor will not participate directly or indirectly in the discrimination prohibited by the Acts and the Regulations, including employment practices when the contract covers any activity, project, or program set forth in Appendix B of 49 CFR Part 21.

3. Solicitations for Subcontracts, Including Procurements of Materials and Equipment: In all solicitations, either by competitive bidding, or negotiation made by the contractor for work to be performed under a subcontract, including procurements of materials, or leases of equipment, each potential subcontractor or supplier will be notified by the contractor of the contractor's obligations under this contract and the Acts and the Regulations relative to Non-discrimination on the grounds of race, color, or national origin.

4. Information and Reports: The contractor will provide all information and reports required by the Acts, the Regulations, and directives issued pursuant thereto and will permit access to its books, records, accounts, other sources of information, and its facilities as may be determined by the Recipient or the Federal Highway Administration to be pertinent to ascertain compliance with such Acts, Regulations, and instructions. Where any information required of a contractor is in the exclusive possession of another who fails or refuses to furnish the information, the contractor will so certify to the Recipient or the Federal Highway Administration, as appropriate, and will set forth what efforts it has made to obtain the information.

5. Sanctions for Noncompliance: In the event of a contractor's noncompliance with the Nondiscrimination provisions of this contract, the Recipient will impose such contract sanctions as it or the Federal Highway Administration may determine to be appropriate, including, but not limited

- a. Withholding payments to the contractor under the contract until the contractor complies; and/or
- b. Cancelling, terminating, or suspending a contract, in whole or in part.

to:

6. Incorporation of Provisions: The contractor will include the provisions of paragraphs one through six in every subcontract, including procurements of materials and leases of equipment, unless exempt by the Acts, the Regulations and directives issued pursuant thereto. The contractor will take action with respect to any subcontract or procurement as the Recipient or the Federal Highway Administration may direct as a means of enforcing such provisions including sanctions for noncompliance. Provided, that if the contractor becomes involved in, or is threatened with litigation by a subcontractor, or supplier because of such direction, the contractor may request the Recipient to enter into any litigation to protect the interests of the Recipient. In addition, the contractor may request the United States to enter into the litigation to protect the interests of the United States.

During the performance of this contract, the contractor, for itself, its assignees, and successors in interest (hereinafter referred to as the "contractor") agrees to comply with the following non-discrimination statutes and authorities; including but not limited to:

Pertinent Non-Discrimination Authorities:

- Title VI of the Civil Rights Act of 1964 (42 U.S.C. § 2000d et seq., 78 stat. 252), (prohibits discrimination on the basis of race, color, national origin); and 49 CFR Part 21.
- The Uniform Relocation Assistance and Real Property Acquisition Policies Act of 1970, (42 U.S.C. § 4601), (prohibits unfair treatment of persons displaced or whose property has been acquired because of Federal or Federal-aid programs and projects);
- Federal-Aid Highway Act of 1973, (23 U.S.C. § 324 et seq.), (prohibits discrimination on the basis of sex);
- Section 504 of the Rehabilitation Act of 1973, (29 U.S.C. § 794 et seq.), as amended, (prohibits discrimination on the basis of disability); and 49 CFR Part 27;
- The Age Discrimination Act of 1975, as amended, (42 U.S.C. § 6101 et seq.), (prohibits discrimination on the basis of age);
- Airport and Airway Improvement Act of 1982, (49 USC § 471, Section 47123), as amended, (prohibits discrimination based on race, creed, color, national origin, or sex);
- The Civil Rights Restoration Act of 1987, (PL 100-209), (Broadened the scope, coverage and applicability of Title VI of the Civil Rights Act of 1964, The Age Discrimination Act of 1975 and Section 504 of the Rehabilitation Act of 1973, by expanding the definition of the terms "programs or activities" to include all of the programs or activities of the Federal-aid recipients, sub-recipients and contractors, whether such programs or activities are Federally funded or not);
- Titles II and III of the Americans with Disabilities Act, which prohibit discrimination on the basis of disability in the operation of public entities, public and private transportation systems, places of public accommodation, and certain testing entities (42 U.S.C. §§ 12131-12189) as implemented by Department of Transportation regulations at 49 C.F.R. parts 37 and 38;
- The Federal Aviation Administration's Non-discrimination statute (49 U.S.C. § 47123) (prohibits discrimination on the basis of race, color, national origin, and sex);

- Executive Order 12898, Federal Actions to Address Environmental Justice in Minority Populations and Low-Income Populations, which ensures Non-discrimination against minority populations by discouraging programs, policies, and activities with disproportionately high and adverse human health or environmental effects on minority and low-income populations;
- Executive Order 13166, Improving Access to Services for Persons with Limited English Proficiency, and resulting agency guidance, national origin discrimination includes discrimination because of Limited English proficiency (LEP). To ensure compliance with Title VI, you must take reasonable steps to ensure that LEP persons have meaningful access to your programs (70 Fed. Reg. at 74087 to 74100);
- Title IX of the Education Amendments of 1972, as amended, which prohibits you from discriminating because of sex in education programs or activities (20 U.S.C. 1681 et seq).

Effective November 2020 letting

BUY AMERICA PROVISION

All steel and iron materials permanently incorporated in this project shall be domestic products and all manufacturing and coating processes for these materials from smelting forward in the manufacturing process must have occurred within the United States. Coating includes epoxy coating, galvanizing, painting and any other coating that protects or enhances the value of a material subject to the requirements of Buy America. The exemption of this requirement is the minimal use of foreign materials if the total cost of such material permanently incorporated in the product does not exceed one-tenth of one percent (1/10 of 1%) of the total contract cost or \$2,500.00, whichever is greater. For purposes of this paragraph, the cost is that shown to be the value of the subject products as they are delivered to the project. The contractor shall take actions and provide documentation conforming to CMM 2-28.5 to ensure compliance with this "Buy America" provision.

https://wisconsindot.gov/rdwy/cmm/cm-02-28.pdf

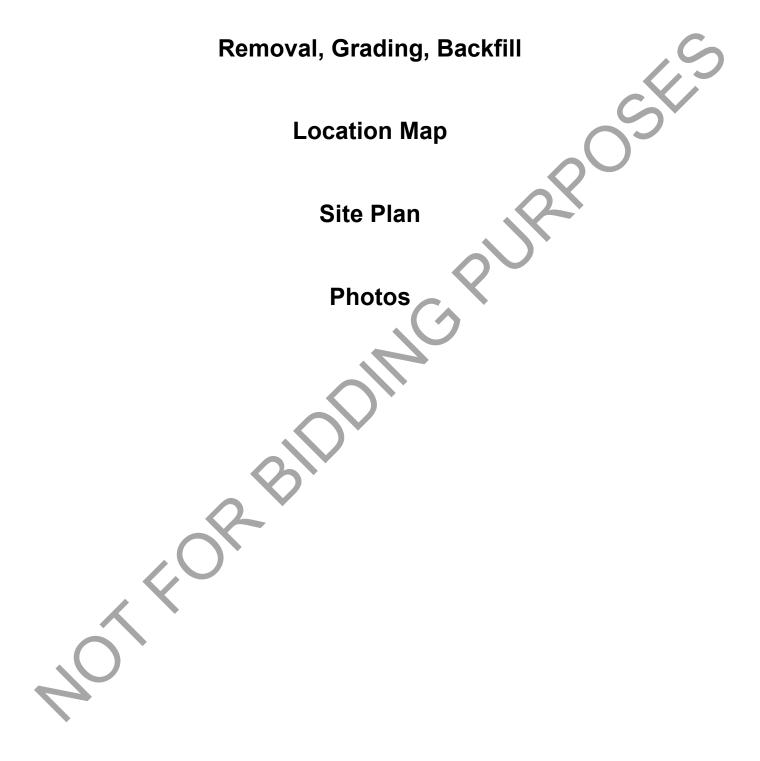
Upon completion of the project certify to the engineer, in writing using department form DT4567, that all steel, iron, and coating processes for steel or iron incorporated into the contract work conform to these "Buy America" provisions. Attach a list of exemptions and their associated costs to the certification form. Department form DT4567 is available at:

https://wisconsindot.gov/Documents/formdocs/dt4567.docx

NOTHORBIDDING PURPOSES

EXHIBITS

Parcel 1



<u>REMOVE</u>: 2031 Orange Ln, Town of Lawrence – Raze and removal of sign and foundation. The billboard is a steel monopole with two sign faces. Two sign faces measure $14'\pm$ in height by $48'\pm$ in length. The signs are a total height of $30'\pm$ in height. There is a catwalk and a ladder mounted to the steel monopole. The pole is 2.25'± in diameter. The bottom of the sign is $15'\pm$ above the ground.

<u>GRADING</u>: As directed by the State Department of Transportation inspector. Reference Special Provisions – Article 2 – Item #5.

BACKFILL: Reference Subsection 204.3.1.2 of the Standard Specification; Septic Tank – granular material; Well-concrete or other material acceptable to Wisconsin Department of Natural Resources. Furnish backfill meeting the requirements of Standard Specification 209.







North Face of Billboard

Project ID 1130-63-22, Parcel 1; 2031 Orange Ln, Town of Lawrence, Brown County

2



Looking West at Billboard from Mid-Valley Drive

NOTFOR



South Face of Billboard (Looking Northwest)

Project ID 1130-63-22, Parcel 1; 2031 Orange Ln, Town of Lawrence, Brown County

Parcel 2

Removal, Grading, Backfill

Location Map

Site Plan

Photos

Asbestos Report

Previous Septic Permits & Information

<u>REMOVE</u>: N1635 CTH CC, Town of Vandenbroek – Raze and removal of house, garage slab, asphalt and concrete driveway, septic, and well.

A one-story (\pm 1,556 SF) residential home with an unfinished basement of \pm 1,321 SF. Wood frame home with a cut stone veneer. Home constructed in 1954. Asphalt shingle roof. Most windows are vinyl windows installed in 2009. Basement floor is concrete. Floor of mud room and laundry room is concrete slab. Main floor is wood deck on wood joists. Basement walls are concrete block. Oil forced air furnace in the basement. Heating oil tank in the basement. 50-gallon water heater. 200-amp electric service. Flooring a mixture of sheet vinyl, carpeting, and luxury vinyl tile. Plaster ceilings and walls.

Remove out garage slab. Remove asphalt and concrete driveway. $\pm 2,600$ sf of asphalt driveway. ± 600 sf of concrete driveway. $\pm 1,000$ sf of out garage slab. Remove attached garage and attached garage slab.

Well, septic, site improvements

<u>GRADING</u>: As directed by the State Department of Transportation inspector. Reference Special Provisions – Article 2 – Item #5.


BACKFILL: Reference Subsection 204.3.1.2 of the Standard Specification; Septic Tank – granular material; Well-concrete or other material acceptable to Wisconsin Department of Natural Resources. Furnish backfill meeting the requirements of Standard Specification 209.





Location Map

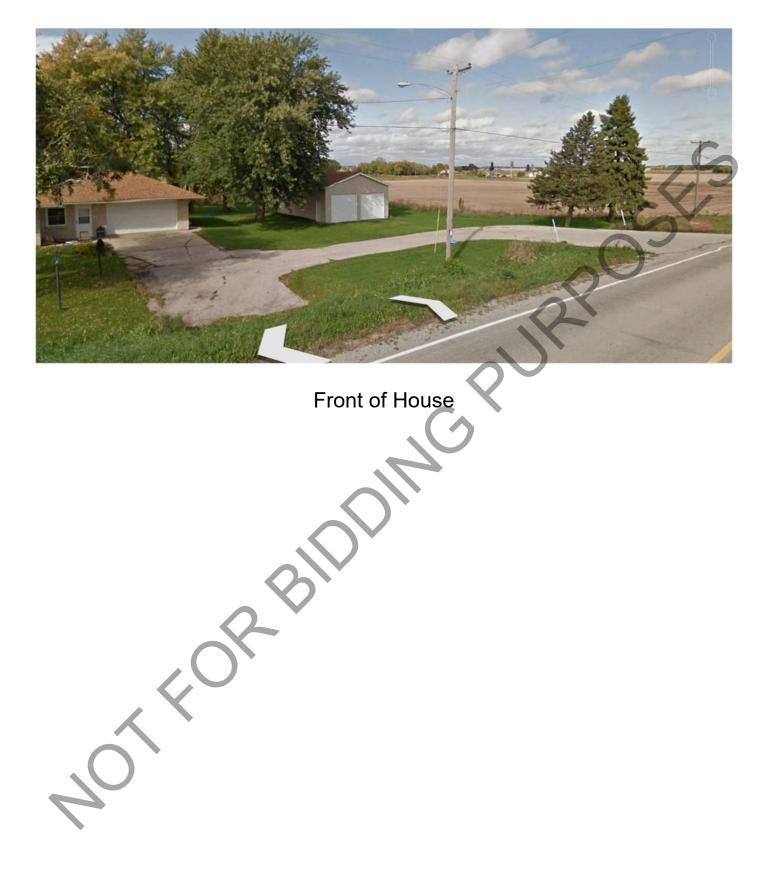
NOTFOR

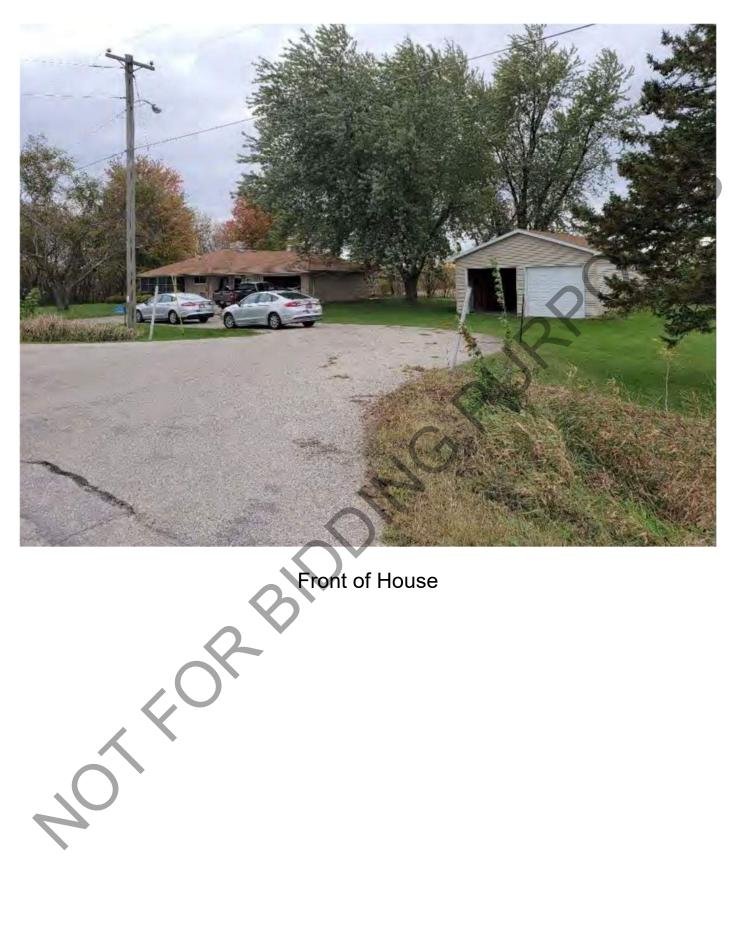




Front of House

JOI FOR





Front of House



Mud room



Kitchen



Kitchen/dining area



Eat-in dining area

Project ID 1130-63-22, Parcel 2; N1635 CTH CC, Town of Vandenbroek, Outagamie County



Kitchen




West end of living room.



East end of living room



Half bathroom



Bedroom 1

Bedroom 2



Bedroom 3



Full bathroom vanity





Tub/shower



Steps to basement



Laundry room.

Project ID 1130-63-22, Parcel 2; N1635 CTH CC, Town of Vandenbroek, Outagamie County



Basement



Basement



Step cracking in foundation walk



Heating oil tank



Forced air furnace



Pressure tank





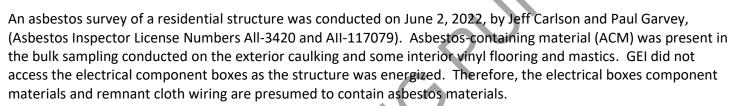
Garage Slab



Asbestos Building Inspection Report

WisDOT Project ID: 1130-63-22 Structure: Parcel 2, N1635, CTH CC, Residential Structure and Detached Garage Slab Location: N1635, CTH CC, Kaukauna, WI City/County: Town of Vandenbroek, Outagamie County, Wisconsin GEI project Number: 2202077 Date Inspected: June 2, 2022 Inspected by: Jeffrey L. Carlson and Paul M. Garvey Asbestos Inspector License Number: All-3420 and All-117079 Consultant Company: GEI Consultants, Inc.

Executive Summary:



The inspection to identify and collect samples of potential ACM was completed following WisDOT standard sampling procedures for inspections found in FDM 21-5.

The ACM and presumed ACM (PACM) have been found in the Parcel 2 Structure (Table 1). Analytical results for bulk sample materials indicated no asbestos detected (NAD) except for the following:

- Bulk Sample 3A: Light tan exterior (non-silicone) caulk (Category II good condition) containing 3% chrysotile asbestos. The material was observed on external seams around window and door extrusions.
- Bulk Sample 18A: Green 12" x 12" vinyl floor tile and tan mastic (tile is Category I in good condition, mastic is Category II in good condition). The floor tile contains 18% chrysotile asbestos, and the mastic contains 2% chrysotile asbestos. The material was observed on the laundry room floor.
- Bulk Sample 33A: Tan 9" x 9" vinyl floor tile and black mastic (tile is Category I in good condition, mastic is Category II in good condition). The floor tile contains 5% chrysotile asbestos, and the mastic contains 6% chrysotile asbestos. The material was observed on steps leading to the basement. Additional similar tiles are stacked on a shelf in the basement AST room.
- The electrical boxes containing PACM should be removed and recycled or handled appropriately with the other universal wastes.
- The remnant cloth wiring which contains PACM should also be managed appropriately and landfilled.

In addition to ACM and PACM, the hazardous materials assessment also included visual observations for other materials identified in the WDNR's Planning Your Demolition or Renovation Project (DNR Publication WA-651). A list of the other potentially hazardous materials is summarized on Table 2. All lamps, ballasts, mercury containing switches or other universal wastes must be disposed of through the statewide hazardous waste disposal contract. Disposal procedures are outlined in FDM 21-35-35. The contractor will be responsible for completion of the Notification of Demolition and/or Renovation (DNR form 4500-113), if required.

A copy of the inspection report is available from the region office.

Table of Contents:

Body of Report ACM Presumed ACM Regulated ACM Other Potential Hazardous Materials Recommendations General Qualifications Attachment

Body of Report:

SUS

The project consisted of performing a pre-demolition asbestos and hazardous materials assessment associated with the demolition of the structure. The asbestos and hazardous materials assessment activities were performed in general accordance with the Wisconsin Department of Natural Resources (WDNR) *Planning Your Demolition or Renovation Project* (DNR Publication WA-651). Hazardous materials assessment field activities were conducted on June 2, 2022, by GEI representatives Jeffrey Carlson (Wisconsin Certified Asbestos Inspector No. All-3420) and Paul Garvey (Wisconsin Certified Asbestos Inspector No. All-117079). The property consisted of an unoccupied single-family structure with an attached garage and a recently removed detached garage (the concrete slab remains).

During this assessment bulk samples of building materials were collected (see attached Table 1) in accordance with Occupational Safety and Health Administration (OSHA) Standard 1926.1101(k)(5)(ii)(b), Communication of Hazards. The site location is shown on Figure 1. Asbestos bulk sample locations are illustrated on Figures 2 and 3. The bulk samples were submitted to Environmental Hazards Services, LLC (EHS) of Richmond, Virginia, a National Volunteer Laboratory Accreditation Program laboratory, for bulk asbestos sample analysis. Analysis was conducted using the EPA-recommended "Polarized Light Microscopy with Dispersion Staining Method." Point counting of bulk samples is required by the Wisconsin Department of Natural Resources (WDNR) Bureau of Air Management to confirm the PLM analytical results for materials which are reported to contain less than 10 percent asbestos unless the material is presumed to be asbestos and handled as such.

ACM

Administrative Code Chapter NR 447.02 (NR 447.02), any material containing greater than 1% asbestos is a potentially regulated ACM. For the purposes of this report, we are assuming any detectable asbestos is a potentially regulated ACM. Analytical results for bulk sample materials submitted indicated no asbestos detected (NAD) except for the following.

- Bulk Sample 3A: Light tan exterior (non-silicone) caulk (Category II good condition) containing 3% chrysotile asbestos. The material was observed on external seams around window and door extrusions.
- Bulk Sample 18A: Green 12" x 12" vinyl floor tile and tan mastic (tile is Category I in good condition, mastic is Category II in good condition). The floor tile contains 18% chrysotile asbestos, and the mastic contains 2% chrysotile asbestos. The material was observed on the laundry room floor.
- Bulk Sample 33A: Tan 9" x 9" vinyl floor tile and black mastic (tile is Category I in good condition, mastic is Category II in good condition). The floor tile contains 5% chrysotile asbestos, and the mastic contains 6% chrysotile asbestos. The material was observed on steps leading to the basement. Additional similar tiles are stacked on a shelf in the basement AST room.

- GEI did not access the electrical component boxes. Therefore, the electrical component materials are assumed to contain Category II non-friable asbestos in the phenolic resin components. If the material is to be removed in such a manner as to make the material friable, confirmatory bulk sample collection and analysis should occur or the material should be considered an asbestos containing material and should be handled appropriately.
- GEI did not access the remaining cloth wiring in the structure. The cloth wiring component materials are assumed to contain Category II non-friable asbestos in the cloth wire wrap. If the material is to be removed in such a manner as to make the material friable, confirmatory bulk sample collection and analysis should occur or the material should be considered an asbestos containing material and should be handled appropriately.

Presumed ACM

In addition to identifying ACM within a structure to comply with WDNR and EPA regulations, OSHA requires that building owners identify presumed asbestos-containing material (PACM). OSHA Standard 1926.1101 defines PACM as thermal system insulation (TSI), sprayed or troweled-on materials, asphalt, and vinyl flooring materials found in structures constructed no later than 1980. According to OSHA Standard 1926.1101(k)(1), "Employers and building owners shall identify TSI and sprayed or troweled-on surfacing materials in buildings as asbestos-containing, unless they determine, in compliance with Paragraph (k)(5) of 1926.1101, that the material is not asbestos-containing." The Standard also considers asphalt and vinyl flooring material installed no later than 1980 as PACM, unless analytical results from bulk samples collected and analyzed in compliance with Paragraph (k)(5) of 1926.1101 indicate that they are not asbestos-containing. This survey is intended to comply only with WDNR and EPA regulations. Accordingly, the information provided on OSHA is supplemental to this report.

Regulated ACM

Wisconsin Administrative Code Chapter NR 447.02 defines a regulated asbestos-containing material (RACM) as any ACM that is "friable; Category I non-friable in poor condition; Category I non-friable that will be or has been subject to sanding, cutting, grinding, or abrading; or Category II non-friable that has a high probability of becoming, or has become, friable due to demolition or renovation activities." **To comply with EPA and NR 447, RACM must be removed prior to demolition or renovation activities.** Analytical results for all bulk sample materials submitted did not indicate the presence of RACM.

Analytical results for bulk sample materials submitted indicated no RACM detected except for the following.

 Any of the Category I or Category II non-friable ACM materials listed above which will be subject to sanding, cutting grinding, abrading, or burning during demolition activities.

Other Potential Hazardous Materials

In addition to ACM, the hazardous materials assessment also included visual observations for other materials identified in the WDNR's Planning Your Demolition or Renovation Project (DNR Publication WA-651). The facility equipment designated for disposal was assessed for components potentially containing lead (e.g., soldered electrical components and batteries); mercury (e.g., fluorescent lights, metal halide lamps, electrical switches, temperature, pressure and flow switches and measurement devices); PCBs (e.g., light ballasts); refrigerants and halons (e.g., air conditioners, refrigerators, fire control equipment); oil and chemicals; and radioactive materials (e.g., self-luminous exit signs, smoke detectors). GEI visually assessed the structure for the presence of hazardous materials.

A list of the other potentially hazardous materials is summarized on Table 2. All lamps, ballasts, mercury containing switches or other universal wastes must be disposed of through the statewide hazardous waste disposal contract. Disposal procedures are outlined in FDM 21-35-35. Locations of some materials summarized above are shown on Figure 3.

Recommendations

Methodology employed while conducting this survey complies with state and federal regulations concerning identification, sample collection, analytical processes, and reporting. Therefore, we recommend the building owner communicate this information to outside contractors performing any construction activities that would disturb the ACM.

To comply with OSHA regulations, ACM that will be disturbed during demolition or renovation activities should be removed and properly disposed of by an asbestos abatement contractor prior to any renovation.

Suspect ACM and PACM encountered during demolition or renovation activities, which was hidden from view, located in areas not accessible, or not sampled at Client's request will require further sampling and analysis.

General Qualifications

The scope of this asbestos survey is limited to the location of the sampling described herein. Conclusions in this report are based on conditions observed in the accessible areas of the structure. Test results submitted with this report represent specific area(s) as identified by the sample numbers. Material quantities summarized on the Material Identification Tables are approximate estimates only and should not be used for bidding purposes by contractors. Contractors shall measure and verify quantities on location prior to bidding asbestos-related activities. Variations may be present within the structure, which were not observed during this building survey. This report has been prepared with generally accepted environmental practices and procedures. No other warranty, either expressed or implied, is made. Additional PACM encountered that will be disturbed during demolition or renovation activities, differs from materials sampled during this survey, was hidden from view, or located in areas not accessible, will require further sampling and analysis.

If you have any questions, please contact us at (920) 455-8200.

GEI CONSULTANTS, INC.

Jeffrey S. Carlson Environmental Scientist

ParlM. Man

Paul M. Garvey Senior Scientist

Attachments:

Attachments: Table 1 – Bulk Asbestos Sample Log Table 2 – Other Potential Hazardous Materials Inventory Figure 1 – Site Location Diagram Figure 2 – Asbestos Bulk Sample Locations – Main Floor Figure 3 – Asbestos Bulk Sample Locations – Basement Level Photographic Log Laboratory Analytical Report Inspector Certification Credentials

GEI Consultants, Inc. Table 1 - Bulk Asbestos Sample Log



Project Name GEI Project No. Inspector(s):

WisDOT Project ID 1130-63-22, Parcel 2 2202077 Jeffrey S. Carlson (AII-3420), Paul M. Garvey (AII-117079) N1635 CTH CC, T-Vandenbroek, Outagamie Co.

June 2, 2022

Location:

Date:

Sample No.	Sample Location	Material Description	Material Code	Approx. Quantity	Unit	Asbestos Type	Condition	Asbestos Content	Friable/ Non-Friable
NT - energized	Interior	remnant cloth covered electrical wiring	М	~500	LF	Category II	good	presumed	Non-friable
NT - energized	Basement	electrical box phenolic resin components	М	~2	SF	Category II	good	presumed	Non-friable
1A	Exterior soffit and trim	white paint	S	N/A	N/A	N/A	N/A	NAD	N/A
1B	Exterior soffit and trim	white paint	S	N/A	N/A	N/A	N/A	NAD	N/A
1C	Exterior soffit and trim	white paint	S	N/A	N/A	N/A	N/A	NAD	N/A
2A	Exterior masonry	tan grout	М	N/A	N/A	N/A	N/A	NAD	N/A
2B	Exterior masonry	tan grout	М	N/A	N/A	N/A	N/A	NAD	N/A
2C	Exterior masonry	tan grout	М	N/A	N/A	N/A	N/A	NAD	N/A
3A	Exterior caulk with white paint	light tan non-silicone caulk	М	~500	LF	Category II	Good	3% Chrysotile	Non-friable
3A	Exterior caulk with white paint	white paint on caulk	S	N/A	N/A	N/A	N/A	NAD	N/A
3B	Exterior caulk with white paint	light tan non-silicone caulk	М	Did not ana	alyze -	positive stop -	- See 3A	l.	
3B	Exterior caulk with white paint	white paint on caulk	S	N/A	N/A	N/A	N/A	NAD	N/A
3C	Exterior caulk with white paint	light tan non-silicone caulk	М	Did not and	alyze -	positive stop -	- See 3A	l.	
3C	Exterior caulk with white paint	white paint on caulk	S	N/A	N/A	N/A	N/A	NAD	N/A
4A	Exterior window bases	concrete-like glazing	М	N/A	N/A	N/A	N/A	NAD	N/A
4B	Exterior window bases	concrete-like glazing	М	N/A	N/A	N/A	N/A	NAD	N/A
4C	Exterior window bases	concrete-like glazing	М	N/A	N/A	N/A	N/A	NAD	N/A
5A	Exterior windows	white putty, thin	М	N/A	N/A	N/A	N/A	NAD	N/A
5B	Exterior windows	white putty, thin	М	N/A	N/A	N/A	N/A	NAD	N/A
5C	Exterior windows	white putty, thin	М	N/A	N/A	N/A	N/A	NAD	N/A
6A	Exterior rear door surround	tan fibrous paper-like seal	М	N/A	N/A	N/A	N/A	NAD	N/A
6B	Exterior rear door surround	tan fibrous paper-like seal	M	N/A	N/A	N/A	N/A	NAD	N/A
6C	Exterior rear door surround	tan fibrous paper-like seal	M	N/A	N/A	N/A	N/A	NAD	N/A
7A	Exterior rear door	gray trim paint	M	N/A	N/A	N/A	N/A	NAD	N/A
7B	Exterior rear door	gray trim paint	M	N/A	N/A	N/A	N/A	NAD	N/A
7C	Exterior rear door	gray trim paint	M	N/A	N/A	N/A	N/A	NAD	N/A
8A	Basement foundation windows	white window glazing	M	N/A	N/A	N/A	N/A	NAD	N/A
8B	Basement foundation windows	white window glazing	M	N/A	N/A	N/A	N/A	NAD	N/A
8C	Basement foundation windows	white window glazing	M	N/A	N/A	N/A	N/A	NAD	N/A
9A	Picture windows	white window glazing	M	N/A	N/A	N/A	N/A	NAD	N/A
9B	Picture windows	white window glazing	M	N/A	N/A	N/A	N/A	NAD	N/A
9C	Picture windows	white window glazing	M	N/A	N/A	N/A	N/A	NAD	N/A
10A	Front porch	gray carpet mastic	M	N/A	N/A	N/A	N/A	NAD	N/A
10B	Front porch	gray carpet mastic	M	N/A	N/A	N/A	N/A	NAD	N/A
10D	Front porch	gray carpet mastic	M	N/A	N/A	N/A	N/A	NAD	N/A
100 11A	Roof flashing	black tar	M	N/A	N/A	N/A	N/A	NAD	N/A
11R 11B	Roof flashing	black tar	M	N/A	N/A	N/A	N/A	NAD	N/A N/A
11D	Roof flashing	black tar	M	N/A	N/A	N/A	N/A	NAD	N/A
12A	Roof	tan asphalt shingles	M	N/A N/A	N/A	N/A	N/A	NAD	N/A
12R	Roof	tan asphalt shingles	M	N/A N/A	N/A	N/A N/A	N/A N/A	NAD	N/A N/A
120	1001	un aspirar siningles	141	11/11	1N/A	11/17	11/11	11110	11/11

- Notes: M Miscellaneous Material
- S Surfacing Material
- T Thermal Insulation
- N/A Not Applicable
- SF Square Feet
- NAD No Asbestos Detected NT - Not Tested

CF - Cubic Feet LF - Linear Feet

ACM - Asbestos Containing Material Project ID 1130-63-22, Parcel 2; N1635 CTH CC, Town of Vandenbroek, Outagamie County

GEI Consultants, Inc. Table 1 - Bulk Asbestos Sample Log



Project Name GEI Project No. Inspector(s):

WisDOT Project ID 1130-63-22, Parcel 2 2202077

Jeffrey S. Carlson (AII-3420), Paul M. Garvey (AII-117079)

Location: Date:

N1635 CTH CC, T-Vandenbroek, Outagamie Co.

June 2, 2022

Sample No.	Sample Location	Material Description	Material Code	Approx. Quantity	Unit	Asbestos Type	Condition	Asbestos Content	Friable/ Non-Friable
12C	Roof	tan asphalt shingles	М	N/A	N/A	N/A	N/A	NAD	N/A
13A	Roof	black tar paper under shingles	М	N/A	N/A	N/A	N/A	NAD	N/A
13B	Roof	black tar paper under shingles	М	N/A	N/A	N/A	N/A	NAD	N/A
13C	Roof	black tar paper under shingles	М	N/A	N/A	N/A	N/A	NAD	N/A
14A	Attic	gray blown insulation	М	N/A	N/A	N/A	N/A	NAD	N/A
14B	Attic	gray blown insulation	М	N/A	N/A	N/A	N/A	NAD	N/A
14C	Attic	gray blown insulation	М	N/A	N/A	N/A	N/A	NAD	N/A
15A	Glass block windows	gray mortar	М	N/A	N/A	N/A	N/A	NAD	N/A
15B	Glass block windows	gray mortar	М	N/A	N/A	N/A	N/A	NAD	N/A
15C	Glass block windows	gray mortar	М	N/A	N/A	N/A	N/A	NAD	N/A
16A	Attached garage	gold painted fiberboard	М	N/A	N/A	N/A	N/A	NAD	N/A
16B	Attached garage	gold painted fiberboard	М	N/A	N/A	N/A	N/A	NAD	N/A
16C	Attached garage	gold painted fiberboard	M	N/A	N/A	N/A	N/A	NAD	N/A
17A	Laundry room	brown 12" x 12" vinyl floor tile and tan mastic	М	N/A	N/A	N/A	N/A	NAD	N/A
17B	Laundry room	brown 12" x 12" vinyl floor tile and tan mastic	М	N/A	N/A	N/A	N/A	NAD	N/A
17C	Laundry room	brown 12" x 12" vinyl floor tile and tan mastic	М	N/A	N/A	N/A	N/A	NAD	N/A
18A	Laundry room	green 12" x 12" vinyl floor tile w/ fibrous backing	М	~200	SF	Category I	Good	18% Chrysotile	Non-friable
18A	Laundry room	green 12" x 12" floor tile tan mastic	М	~200	SF	Category II	Good	2% Chrysotile	Non-friable
18B	Laundry room	green 12" x 12" vinyl floor tile w/ fibrous backing	М	Did not ana	alyze -	positive stop -	See 18A		
18B	Laundry room	green 12" x 12" floor tile tan mastic	М	Did not ana	alyze -	positive stop -	See 18A		
18C	Laundry room	green 12" x 12" vinyl floor tile w/ fibrous backing	М			positive stop -			
18C	Laundry room	green 12" x 12" floor tile tan mastic	М	Did not ana	alyze -	positive stop -	- See 18A		
19A	Laundry room	brown vinyl base board and mastic	М	N/A	N/A	N/A	N/A	NAD	N/A
19B	Laundry room	brown vinyl base board and mastic	М	N/A	N/A	N/A	N/A	NAD	N/A
19C	Laundry room	brown vinyl base board and mastic	М	N/A	N/A	N/A	N/A	NAD	N/A
20A	Laundry room	wall plaster	S	N/A	N/A	N/A	N/A	NAD	N/A
20B	Laundry room	wall plaster	S	N/A	N/A	N/A	N/A	NAD	N/A
20C	Laundry room	wall plaster	S	N/A	N/A	N/A	N/A	NAD	N/A
21A	Laundry room	wall patching compound	S	N/A	N/A	N/A	N/A	NAD	N/A
21B	Laundry room	wall patching compound	S	N/A	N/A	N/A	N/A	NAD	N/A
21C	Laundry room	wall patching compound	S	N/A	N/A	N/A	N/A	NAD	N/A
22A	Mud room and kitchen	off-white vinyl flooring	М	N/A	N/A	N/A	N/A	NAD	N/A
22B	Mud room and kitchen	off-white vinyl flooring	М	N/A	N/A	N/A	N/A	NAD	N/A
22C	Mud room and kitchen	off-white vinyl flooring	М	N/A	N/A	N/A	N/A	NAD	N/A
			-	1	1				
23A	Kitchen floor beneath underlayment	Orange linoleum flooring, brown & yellow mastic	М	N/A	N/A	N/A	N/A	NAD	N/A

CF. _

Notes: M – Miscellaneous Material

S - Surfacing Material

T - Thermal Insulation

N/A - Not Applicable

SF - Square Feet

Cubic Feet Linear Feet LF-NAD - No Asbestos Detected NT - Not Tested ACM - Asbestos Containing Material

Project ID 1130-63-22, Parcel 2; N1635 CTH CC, Town of Vandenbroek, Outagamie County

GEI Consultants, Inc. Table 1 - Bulk Asbestos Sample Log



Project Name GEI Project No. Inspector(s): WisDOT Project ID 1130-63-22, Parcel 2 2202077

2202077 Jeffrey S. Carlson (AII-3420), Paul M. Garvey (AII-117079) Location: Date:

June 2, 2022

N1635 CTH CC, T-Vandenbroek, Outagamie Co.

ADDrox. Aspestos Aspestos				_						
24A Kitchen white ceramic tile, grout, & mastic M N/A N/A <th>Sample No.</th> <th>Sample Location</th> <th>Material Description</th> <th>Material Code</th> <th>••</th> <th>Unit</th> <th></th> <th>Condition</th> <th></th> <th>Friable/ Non-Friable</th>	Sample No.	Sample Location	Material Description	Material Code	••	Unit		Condition		Friable/ Non-Friable
24A Kitchen white ceramic tile, grout, & mastic M N/A N/A <td>23C</td> <td>Kitchen floor beneath underlayment</td> <td>Orange linoleum flooring, brown & yellow mastic</td> <td>М</td> <td>N/A</td> <td>N/A</td> <td>N/A</td> <td>N/A</td> <td>NAD</td> <td>N/A</td>	23C	Kitchen floor beneath underlayment	Orange linoleum flooring, brown & yellow mastic	М	N/A	N/A	N/A	N/A	NAD	N/A
24B Kitchen white ceramic tile, grout, & mastic M N/A N/A <td>24A</td> <td>Kitchen</td> <td></td> <td>М</td> <td>N/A</td> <td>N/A</td> <td></td> <td>N/A</td> <td>NAD</td> <td>N/A</td>	24A	Kitchen		М	N/A	N/A		N/A	NAD	N/A
24C Kinchen white ceramic tile, grout, & mastic M N/A N/A N/A N/A N/A 25A Half bah md bah tan vinyl flooring and cream adhesive M N/A N/A N/A N/A N/A 25B Half bah and bath tan vinyl flooring and cream adhesive M N/A N/A N/A N/A N/A 26A Half bah and bath tan vinyl flooring and cream adhesive M N/A		Kitchen							NAD	
25A Half bath and bath tan vinyl flooring and cream adhesive M NA		Kitchen	, and the second s						NAD	
25B Haff bah and bah tan vinyi flooring and cream adhesive M NA	25A	Half bath and bath	tan vinyl flooring and cream adhesive			7 =			NAD	N/A
25C Haff bath and bath un vinyl flooring and cream adhesive M N/A N/A N/A N/A N/A 26A Haff bath white caulk on sink M N/A	25B	Half bath and bath	tan vinyl flooring and cream adhesive			N/A			NAD	N/A
26AHalf bathwhite caults on sinkMN/A </td <td></td> <td>Half bath and bath</td> <td></td> <td></td> <td></td> <td></td> <td></td> <td></td> <td>NAD</td> <td>N/A</td>		Half bath and bath							NAD	N/A
268 Half bath white caulk on sink M N/A N/A N/A N/A N/A 26C Half bath white caulk on sink M N/A N/A N/A N/A N/A 27A Kitchen green paint S N/A N/A N/A N/A N/A N/A 27B Kitchen green paint S N/A N/A N/A N/A N/A 27C Kitchen green paint S N/A N/A N/A N/A N/A 27C Kitchen green paint S N/A N/A N/A N/A N/A 28B Interior main floor white paint S N/A N/A N/A N/A 28C Interior main floor white paint S N/A N/A N/A N/A 29C Mud room and SW bedroom light brown paint S N/A N/A N/A N/A N/A 30A Bath white caulk M N/A N/A N/A N/A N/A 30B Bath white caulk M N/A N/A N/A N/A N/A 30B Bath		Half bath							NAD	
26C Half bath white caulk on sink M NA N/A N/A N/A N/A N/A N/A 27A Kitchen green paint S N/A		Half bath								
27A Kitchen green paint S N/A			white caulk on sink							
27B Kitchen green paint S N/A N/A N/A N/A N/A N/A 27C Kitchen green paint S N/A										
27C Kitchen green paint S N/A										
28AInterior main floorwhite paintSNANANANANANADN/A28BInterior main floorwhite paintSNAN/A			0 1							
28BInterior main floorwhite paintSN/AN/AN/AN/AN/AN/A28CInterior main floorwhite paintSN/AN/AN/AN/AN/AN/A29AMud room and SW bedroomlight brown paintSN/AN/AN/AN/AN/AN/AN/A29BMud room and SW bedroomlight brown paintSN/AN/AN/AN/AN/AN/AN/A29CMud room and SW bedroomlight brown paintSN/AN/AN/AN/AN/AN/AN/A30ABathwhite caulkMN/AN/AN/AN/AN/AN/AN/AN/A30BBathwhite caulkMN/AN/AN/AN/AN/AN/AN/AN/A30CBathwhite caulkMN/AN/AN/AN/AN/AN/AN/A31BN & SW bedroomsfaded plum colored patterned linoleumMN/AN/AN/AN/AN/AN/A31CN & SW bedroomsfaded plum colored patterned linoleumMN/AN/AN/AN/AN/AN/A32ABathroom hallwaytan small square patterned linoleumMN/AN/AN/AN/AN/A33ABasement steps & stored in AST rm9" x 9" fan vinyl floor tileMN/AN/AN/AN/AN/A33BBasement steps & stored in AST rm9" x 9" fan			0 1							
28CInterior main floorwhite paint8N/AN/AN/AN/AN/AN/AN/A29AMud room and SW bedroomlight brown paintSN/AN/AN/AN/AN/AN/A29BMud room and SW bedroomlight brown paintSN/AN/AN/AN/AN/AN/AN/A29CMud room and SW bedroomlight brown paintSN/AN/AN/AN/AN/AN/AN/A30ABathwhite caulkMN/AN/AN/AN/AN/AN/AN/A30CBathwhite caulkMN/AN/AN/AN/AN/AN/AN/A31AN & SW bedroomsfaded plum colored patterned linoleumMN/AN/AN/AN/AN/A31BN & SW bedroomsfaded plum colored patterned linoleumMN/AN/AN/AN/AN/A31CN & SW bedroomsfaded plum colored patterned linoleumMN/AN/AN/AN/AN/A32ABathroom hallwaytan small square patterned linoleumMN/AN/AN/AN/AN/A333ABasement steps & stored in AST rm9''' s''' tin vinyl floor tileM-30SFCategory IIGood5% ChrysotileNon-frial334Basement steps & stored in AST rm9''''' s''' tin vinyl floor tileM-30SFCategory IIGood5% ChrysotileNon-frial3			1	· · · · · · · · · · · · · · · · · · ·						
29AMud room and SW bedroomlight brown paintSN/AN/AN/AN/AN/AN/A29BMud room and SW bedroomlight brown paintSN/AN/AN/AN/AN/AN/A29CMud room and SW bedroomlight brown paintSN/AN/AN/AN/AN/AN/A30ABathwhite caulkMN/AN/AN/AN/AN/AN/AN/A30BBathwhite caulkMN/AN/AN/AN/AN/AN/AN/A30CBathwhite caulkMN/AN/AN/AN/AN/AN/A31AN & SW bedroomsfaded plum colored patterned linoleumMN/AN/AN/AN/AN/A31BN & SW bedroomsfaded plum colored patterned linoleumMN/AN/AN/AN/AN/A31CN & SW bedroomsfaded plum colored patterned linoleumMN/AN/AN/AN/AN/A32ABathroom hallwaytan small square patterned linoleumMN/AN/AN/AN/AN/A32BBathroom hallwaytan small square patterned linoleumMN/AN/AN/AN/AN/A33ABasement steps & stored in AST m9" x 9" tan vinyl floor tileM-50SFCategory IIGood6% ChrysotileNon-frial33BBasement steps9" x 9" tan vinyl floor tileMDid not analyze - positi			÷							
29B Mud room and SW bedroom light brown paint S NA NA <td< td=""><td></td><td></td><td>· ·</td><td></td><td></td><td></td><td></td><td></td><td></td><td></td></td<>			· ·							
29CMud room and SW bedroomlight brown paintSN/AN/AN/AN/AN/AN/A30ABathwhite caulkMN/AN/AN/AN/AN/AN/A30BBathwhite caulkMN/AN/AN/AN/AN/AN/A30CBathwhite caulkMN/AN/AN/AN/AN/AN/A31AN & SW bedroomsfaded plum colored patterned linoleumMN/AN/AN/AN/AN/A31BN & SW bedroomsfaded plum colored patterned linoleumMN/AN/AN/AN/AN/A31CN & SW bedroomsfaded plum colored patterned linoleumMN/AN/AN/AN/AN/A32ABathroom hallwaytan small square patterned linoleumMN/AN/AN/AN/AN/A32BBathroom hallwaytan small square patterned linoleumMN/AN/AN/AN/AN/A33ABasement steps & stored in AST rm9" x 9" tan vinyl floor tileM-50SFCategory IGood6% ChrysotileNon-frial33BBasement steps & stored in AST rm9" x 9" tan vinyl floor tileMDid not analyze - positive stop - See 33A			° .							
30ABathwhite caulkMN/AN/AN/AN/AN/AN/A30BBathwhite caulkMN/AN/AN/AN/AN/AN/A30CBathwhite caulkMN/AN/AN/AN/AN/AN/A31AN & SW bedroomsfaded plum colored patterned linoleumMN/AN/AN/AN/AN/A31BN & SW bedroomsfaded plum colored patterned linoleumMN/AN/AN/AN/AN/A31CN & SW bedroomsfaded plum colored patterned linoleumMN/AN/AN/AN/AN/A32BBathroon hallwaytan small square patterned linoleumMN/AN/AN/AN/AN/A32CBathroon hallwaytan small square patterned linoleumMN/AN/AN/AN/AN/A33ABasement steps & stored in AST rm9" x 9" tan vinyl floor tileM-50SFCategory IGood5% ChrysotileNon-frial33BBasement steps & stored in AST rm9" x 9" tan vinyl floor tileMDid not analyze - positive stop - See 33A-33CBasement steps & stored in AST rm9" x 9" tan vinyl floor tileMDid not analyze - positive stop - See 33A-33CBasement steps & stored in AST rm9" x 9" tan vinyl floor tile black masticMDid not analyze - positive stop - See 33A-33CBasement steps9" x 9" tan vinyl floor tile black masticM										
30B Bath white caulk M N/A N/A N/A N/A N/A N/A 30C Bath white caulk M N/A 31A N & SW bedrooms faded plum colored patterned linoleum M N/A N/A N/A N/A N/A N/A N/A N/A 31B N & SW bedrooms faded plum colored patterned linoleum M N/A N/A N/A N/A N/A N/A N/A N/A N/A 31C N & SW bedrooms faded plum colored patterned linoleum M N/A N/A N/A N/A N/A N/A 32A Bathroom hallway tan small square patterned linoleum M N/A N/A N/A N/A N/A N/A 32C Bathroom hallway tan small square patterned linoleum M N/A N/A N/A N/A N/A N/A N/A N/A 334 Basement steps & stored in AST rm 9" x 9" tan vinyl floor tile <td< td=""><td></td><td></td><td>0 1</td><td></td><td></td><td></td><td></td><td></td><td></td><td></td></td<>			0 1							
30CBathwhite caulkMN/AN/AN/AN/AN/AN/A31AN & SW bedroomsfaded plum colored patterned linoleumMN/AN/AN/AN/AN/A31BN & SW bedroomsfaded plum colored patterned linoleumMN/AN/AN/AN/AN/A31CN & SW bedroomsfaded plum colored patterned linoleumMN/AN/AN/AN/AN/A31CN & SW bedroomsfaded plum colored patterned linoleumMN/AN/AN/AN/AN/A32ABathroom hallwaytan small square patterned linoleumMN/AN/AN/AN/AN/A32BBathroom hallwaytan small square patterned linoleumMN/AN/AN/AN/AN/A32CBathroom hallwaytan small square patterned linoleumMN/AN/AN/AN/AN/A33ABasement steps9" x 9" tan vinyl floor tileM-50SFCategory IIGood6% ChrysotileNon-frial33BBasement steps9" x 9" tan vinyl floor tile black masticM-30SFCategory IIGood6% ChrysotileNon-frial33CBasement steps9" x 9" tan vinyl floor tile black masticMDid not analyze - positive stop - See 33A-33CBasement steps9" x 9" tan vinyl floor tile black masticMDid not analyze - positive stop - See 33A-34ABasement april-airefibrous water										
31A N & SW bedrooms faded plum colored patterned linoleum M N/A										
31BN & SW bedroomsfaded plum colored patterned linoleumMN/AN/AN/AN/ANADN/A31CN & SW bedroomsfaded plum colored patterned linoleumMN/AN/AN/AN/ANADN/A32ABathroom hallwaytan small square patterned linoleumMN/AN/AN/AN/ANADN/A32BBathroom hallwaytan small square patterned linoleumMN/AN/AN/AN/ANADN/A32CBathroom hallwaytan small square patterned linoleumMN/AN/AN/AN/ANADN/A33ABasement steps & stored in AST rm9" x 9" tan vinyl floor tileM~50SFCategory IGood6% ChrysotileNon-frial33BBasement steps & stored in AST rm9" x 9" tan vinyl floor tile black masticMDid not analyze - positive stop - See 33ASa33CBasement steps & stored in AST rm9" x 9" tan vinyl floor tileMDid not analyze - positive stop - See 33ASa33CBasement steps9" x 9" tan vinyl floor tileMDid not analyze - positive stop - See 33ASa34ABasement april-airefibrous water panelsMN/AN/AN/AN/A34BBasement april-airefibrous water panelsMN/AN/AN/AN/A34BBasement april-airefibrous water panelsMN/AN/AN/AN/A34CBasement april-airefibrous										
31CN & SW bedroomsfaded plum colored patterned linoleumMN/AN/AN/AN/AN/AN/A32ABathroom hallwaytan small square patterned linoleumMN/AN/AN/AN/AN/AN/A32BBathroom hallwaytan small square patterned linoleumMN/AN/AN/AN/AN/AN/A32CBathroom hallwaytan small square patterned linoleumMN/AN/AN/AN/AN/AN/A33ABasement steps & stored in AST rm9" x 9" tan vinyl floor tileM~50SFCategory IGood6% ChrysotileNon-frial33BBasement steps9" x 9" tan vinyl floor tileM~30SFCategory IIGood6% ChrysotileNon-frial33BBasement steps9" x 9" tan vinyl floor tileMDid not analyze - positive stop - See 33A	-									
32ABathroom hallwaytan small square patterned linoleumMN/AN/AN/AN/AN/AN/A32BBathroom hallwaytan small square patterned linoleumMN/AN/AN/AN/AN/A32CBathroom hallwaytan small square patterned linoleumMN/AN/AN/AN/AN/A32CBathroom hallwaytan small square patterned linoleumMN/AN/AN/AN/AN/A33ABasement steps & stored in AST rm9" x 9" tan vinyl floor tileM~50SFCategory IGood5% ChrysotileNon-frial33BBasement steps & stored in AST rm9" x 9" tan vinyl floor tileMMN/AN/AN/AN/A33BBasement steps9" x 9" tan vinyl floor tileMDid not analyze - positive stop - See 33AS33CBasement steps9" x 9" tan vinyl floor tileMDid not analyze - positive stop - See 33AS33CBasement steps9" x 9" tan vinyl floor tile black masticMDid not analyze - positive stop - See 33AS33CBasement april-airefibrous water panelsMN/AN/AN/AN/A34ABasement april-airefibrous water panelsMN/AN/AN/AN/A34BBasement april-airefibrous water panelsMN/AN/AN/AN/A34CBasement april-airefibrous water panelsMN/AN/AN/AN/A <tr< td=""><td></td><td></td><td>1 1</td><td></td><td></td><td></td><td></td><td></td><td></td><td></td></tr<>			1 1							
32BBathroom hallwaytan small square patterned linoleumMN/AN/AN/AN/AN/AN/A32CBathroom hallwaytan small square patterned linoleumMN/AN/AN/AN/AN/AN/A33ABasement steps & stored in AST rm9" x 9" tan vinyl floor tileM~50SFCategory IGood5% ChrysotileNon-frial33ABasement steps9" x 9" tan vinyl floor tile black masticM~30SFCategory IIGood6% ChrysotileNon-frial33BBasement steps & stored in AST rm9" x 9" tan vinyl floor tile black masticMDid not analyze - positive stop - See 33AStatesteps9" x 9" tan vinyl floor tile black masticMDid not analyze - positive stop - See 33A33CBasement steps9" x 9" tan vinyl floor tile black masticMDid not analyze - positive stop - See 33AStatestepsStatestepsStatesteps33CBasement steps9" x 9" tan vinyl floor tile black masticMDid not analyze - positive stop - See 33AStatestepsStatestepsStatesteps33CBasement steps9" x 9" tan vinyl floor tile black masticMDid not analyze - positive stop - See 33AStatestepsStatestepsStatesteps34ABasement april-airefibrous water panelsMN/AN/AN/AN/AN/A34BBasement april-airefibrous water panelsMN/AN/AN/AN/AN/A34CBasement april-airefibrous wa										
32CBathroom hallwaytan small square patterned linoleumMN/AN/AN/AN/AN/A33ABasement steps & stored in AST rm9" x 9" tan vinyl floor tileM~50SFCategory IGood5% ChrysotileNon-frial33ABasement steps9" x 9" tan vinyl floor tileM~30SFCategory IIGood6% ChrysotileNon-frial33BBasement steps & stored in AST rm9" x 9" tan vinyl floor tileMDid not analyze - positive stop - See 33A33BBasement steps9" x 9" tan vinyl floor tile black masticMDid not analyze - positive stop - See 33A33CBasement steps & stored in AST rm9" x 9" tan vinyl floor tileMDid not analyze - positive stop - See 33A33CBasement steps9" x 9" tan vinyl floor tile black masticMDid not analyze - positive stop - See 33A33CBasement steps9" x 9" tan vinyl floor tile black masticMDid not analyze - positive stop - See 33A33CBasement april-airefibrous water panelsMN/AN/AN/A34ABasement april-airefibrous water panelsMN/AN/AN/AN/A34BBasement april-airefibrous water panelsMN/AN/AN/AN/A34CBasement april-airefibrous water panelsMN/AN/AN/AN/A35ADetached garage slabresidual tan mastic on concreteMN/AN/AN/AN/A35BDeta										
33ABasement steps & stored in AST rm9" x 9" tan vinyl floor tileM~50SFCategory IGood5% ChrysotileNon-frial33ABasement steps9" x 9" tan vinyl floor tile black masticM~30SFCategory IIGood6% ChrysotileNon-frial33BBasement steps & stored in AST rm9" x 9" tan vinyl floor tileMDid not analyze - positive stop - See 33ANon-frial33BBasement steps9" x 9" tan vinyl floor tileMDid not analyze - positive stop - See 33ANon-frial33CBasement steps & stored in AST rm9" x 9" tan vinyl floor tileMDid not analyze - positive stop - See 33ANon-frial33CBasement steps9" x 9" tan vinyl floor tileMDid not analyze - positive stop - See 33ANANA33CBasement steps9" x 9" tan vinyl floor tile black masticMDid not analyze - positive stop - See 33ANA33CBasement steps9" x 9" tan vinyl floor tile black masticMDid not analyze - positive stop - See 33ANA34ABasement april-airefibrous water panelsMN/AN/AN/AN/A34BBasement april-airefibrous water panelsMN/AN/AN/AN/A34CBasement april-airefibrous water panelsMN/AN/AN/AN/A35ADetached garage slabresidual tan mastic on concreteMN/AN/AN/AN/A35BDetached garage slabresidual tan mastic										
33ABasement steps9" x 9" tan vmyl floor tile black masticM~30SFCategory IIGood6% ChrysotileNon-frial33BBasement steps & stored in AST rm9" x 9" tan vinyl floor tileMDid not analyze - positive stop - See 33A33BBasement steps9" x 9" tan vinyl floor tile black masticMDid not analyze - positive stop - See 33A33CBasement steps & stored in AST rm9" x 9" tan vinyl floor tile black masticMDid not analyze - positive stop - See 33A33CBasement steps9" x 9" tan vinyl floor tile black masticMDid not analyze - positive stop - See 33A33CBasement steps9" x 9" tan vinyl floor tile black masticMDid not analyze - positive stop - See 33A34ABasement april-airefibrous water panelsMN/AN/AN/A34BBasement april-airefibrous water panelsMN/AN/AN/AN/A34CBasement april-airefibrous water panelsMN/AN/AN/AN/A34CBasement april-airefibrous water panelsMN/AN/AN/AN/A35ADetached garage slabresidual tan mastic on concreteMN/AN/AN/AN/A35BDetached garage slabresidual tan mastic on concreteMN/AN/AN/AN/A35BDetached garage slabresidual tan mastic on concreteMN/AN/AN/AN/A										
33BBasement steps & stored in AST rm9" x 9" tan vinyl floor tileMDid not analyze - positive stop - See 33A33BBasement steps9" x 9" tan vinyl floor tile black masticMDid not analyze - positive stop - See 33A33CBasement steps & stored in AST rm9" x 9" tan vinyl floor tile black masticMDid not analyze - positive stop - See 33A33CBasement steps & stored in AST rm9" x 9" tan vinyl floor tile black masticMDid not analyze - positive stop - See 33A33CBasement steps9" x 9" tan vinyl floor tile black masticMDid not analyze - positive stop - See 33A34ABasement april-airefibrous water panelsMN/AN/AN/A34BBasement april-airefibrous water panelsMN/AN/AN/AN/A34CBasement april-airefibrous water panelsMN/AN/AN/AN/A35ADetached garage slabresidual tan mastic on concreteMN/AN/AN/AN/A35BDetached garage slabresidual tan mastic on concreteMN/AN/AN/AN/A							0,		5	
33BBasement steps9" x 9" tan vinyl floor tile black masticMDid not analyze - positive stop - See 33A33CBasement steps & stored in AST rm9" x 9" tan vinyl floor tileMDid not analyze - positive stop - See 33A33CBasement steps9" x 9" tan vinyl floor tile black masticMDid not analyze - positive stop - See 33A34ABasement april-airefibrous water panelsMN/AN/AN/A34BBasement april-airefibrous water panelsMN/AN/AN/AN/A34CBasement april-airefibrous water panelsMN/AN/AN/AN/A35ADetached garage slabresidual tan mastic on concreteMN/AN/AN/AN/A35BDetached garage slabresidual tan mastic on concreteMN/AN/AN/AN/A									6% Chrysotile	Non-friable
33CBasement steps & stored in AST rm9" x 9" tan vinyl floor tileMDid not analyze - positive stop - See 33A33CBasement steps9" x 9" tan vinyl floor tile black masticMDid not analyze - positive stop - See 33A34ABasement april-airefibrous water panelsMN/AN/AN/A34BBasement april-airefibrous water panelsMN/AN/AN/AN/A34CBasement april-airefibrous water panelsMN/AN/AN/AN/A35ADetached garage slabresidual tan mastic on concreteMN/AN/AN/AN/A35BDetached garage slabresidual tan mastic on concreteMN/AN/AN/AN/A										
33CBasement steps9" x 9" tan vinyl floor tile black masticMDid not analyze - positive stop - See 33A34ABasement april-airefibrous water panelsMN/AN/AN/ANADN/A34BBasement april-airefibrous water panelsMN/AN/AN/ANADN/A34CBasement april-airefibrous water panelsMN/AN/AN/AN/AN/A35ADetached garage slabresidual tan mastic on concreteMN/AN/AN/AN/AN/A35BDetached garage slabresidual tan mastic on concreteMN/AN/AN/AN/AN/A										
34ABasement april-airefibrous water panelsMN/AN/AN/AN/ANADN/A34BBasement april-airefibrous water panelsMN/AN/AN/AN/AN/AN/A34CBasement april-airefibrous water panelsMN/AN/AN/AN/AN/AN/A35ADetached garage slabresidual tan mastic on concreteMN/AN/AN/AN/AN/A35BDetached garage slabresidual tan mastic on concreteMN/AN/AN/AN/A		i i								
34BBasement april-airefibrous water panelsMN/AN/AN/AN/ANADN/A34CBasement april-airefibrous water panelsMN/AN/AN/AN/AN/AN/A35ADetached garage slabresidual tan mastic on concreteMN/AN/AN/AN/AN/AN/A35BDetached garage slabresidual tan mastic on concreteMN/AN/AN/AN/AN/A		Ĩ								
34CBasement april-airefibrous water panelsMN/AN/AN/AN/ANADN/A35ADetached garage slabresidual tan mastic on concreteMN/AN/AN/AN/AN/AN/A35BDetached garage slabresidual tan mastic on concreteMN/AN/AN/AN/AN/A			· ·							
35ADetached garage slabresidual tan mastic on concreteMN/AN/AN/AN/ANADN/A35BDetached garage slabresidual tan mastic on concreteMN/AN/AN/AN/AN/A		1	*							
35B Detached garage slab residual tan mastic on concrete M N/A N/A N/A N/A N/A NAD N/A			1							
35C Detached garage slab residual tan mastic on concrete M N/A N/A N/A NAD N/A										
	35C	Detached garage slab	residual tan mastic on concrete	М	N/A	N/A	N/A	N/A	NAD	N/A

Notes:

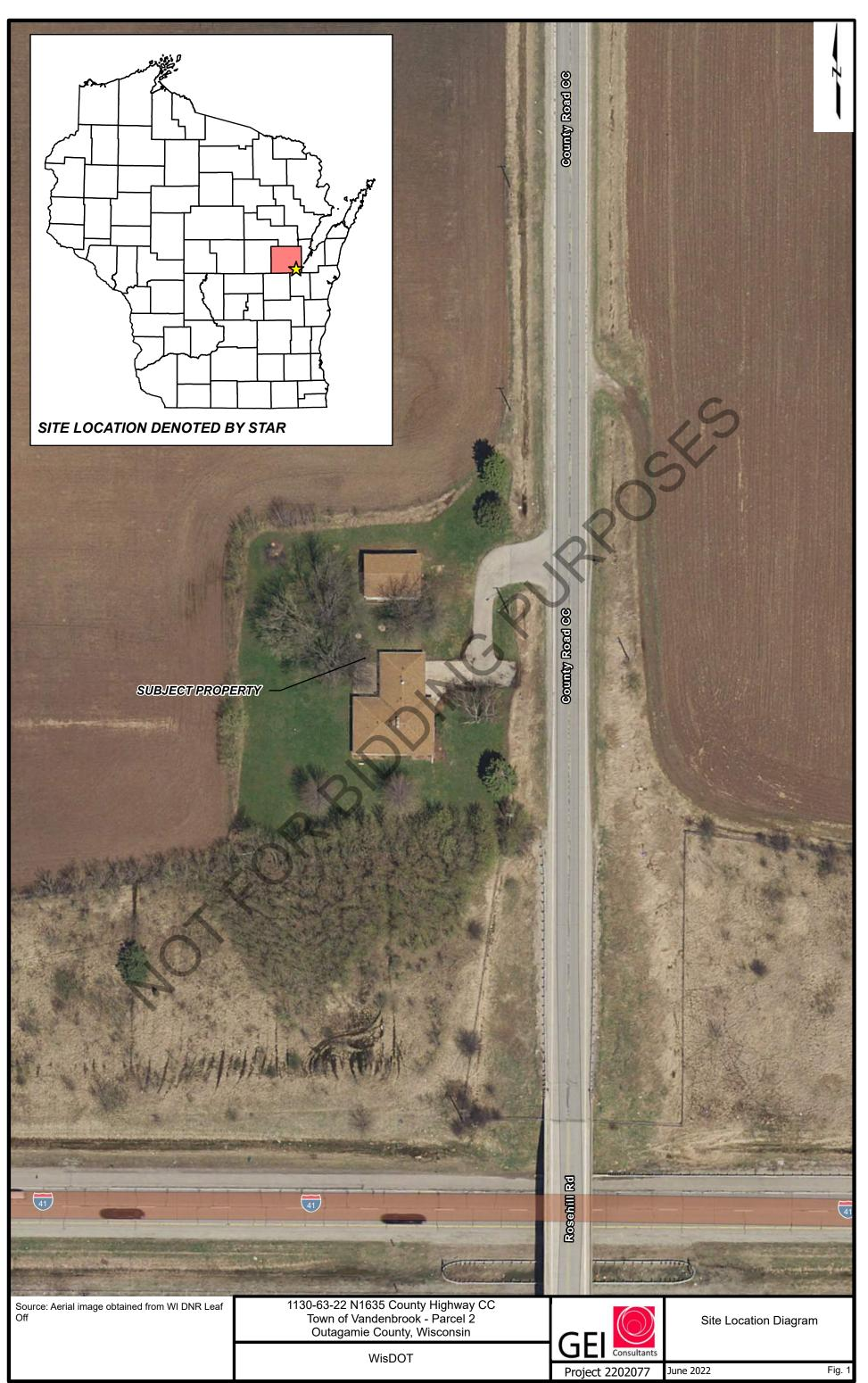
- M Miscellaneous Material
- S Surfacing Material
- T Thermal Insulation
- N/A Not Applicable
- SF Square Feet
- al CF Cubic Feet LR – Linear Feet NAD - No Asbestos Detected NT - Not Tested
 - ACM Asbestos Containing Material

Project ID 1130-63-22, Parcel 2; N1635 CTH CC, Town of Vandenbroek, Outagamie County

TABLE 2 OTHER POTENTIAL HAZARDOUS MATERIALS INVENTORY N1635 CTH CC, Town of Vandenbroek Outagamie County, Wisconsin GEI Project No. 2202077


LOCATION	ITEM	MATERIAL/EQUIPMENT CATEGORY	APPROXIMATE QUANTITY	COMMENTS
Basement	500-gallon capacity fuel oil above ground storage tank	Potential Oil/Chemical & potential PCB containing	1	possible oil stained concrete below tank (3'x3')
	100 amp electrical service box	Universal Waste	1	possible phenolic resin components
	small electrical box for pump/pressure tank	Universal Waste	2	possible phenolic resin components
	Gas furnace	Potential Oil/Chemical & potential PCB containing	1	electric motor with capacitor
	Pressure tank	Solid Waste	1	
	Gas hot water heater	Solid Waste	1	
	Sump pump	Potential Oil/Chemical & potential PCB containing	1	electric motor with capacitor
	4 incandescent bulbs, 3 LED bulbs	Universal Waste	7	6
Kitchen	Stove exhaust fan	Potential Oil/Chemical & potential PCB containing	1	potential oil containing capacitor in motor
	Ceiling fan	Potential Oil/Chemical & potential PCB containing	1	potential oil containing capacitor in motor
	5 incandescent light fixtures	Universal Waste	2	
Laundry Room	1 incandescent light fixture	Universal Waste - Potential Mercury Containing	1	
Living Room	Electric energystat box	Universal Waste	1	mercury switch observed
	Ceiling fan (electric motor w/capacitor)	Potential Oil/Chemical & potential PCB containing		electric motor with capacitor
Half bath	Incandescent light fixture(s)	Universal Waste	2	
Half bath hall	Incandescent light fixture	Universal Waste	1	
Full bath	Incandescent light fixture(s)	Universal Waste	2	
Full bath hall	Incandescent light fixture	Universal Waste	1	
NW Bedroom	Halogen light fixtures	Universal Waste	3	
NE Bedroom	Incandescent light fixture (two bulbs)	Universal Waste	1	
SW Bedroom	Incandescent light fixture, 2 LED light fixtures	Universal Waste	3	
	Ceiling fan (electric motor w/capacitor)	Potential Oil/Chemical & potential PCB containing	1	electric motor with capacitor
Attached Garage	Garage door opener	Potential Oil/Chemical & potential PCB containing	1	electric motor with capacitor
	Smoke detector	Solid Waste/universal waste	1	possible battery
	LED light fixture	Universal Waste	1	
Structure Exterior	Well pump	Potential Oil/Chemical & potential PCB containing	1	electric motor with capacitor
	Halogen light fixtures	Universal Waste	4	
	Holding tank/drainage field	Solid waste	1	

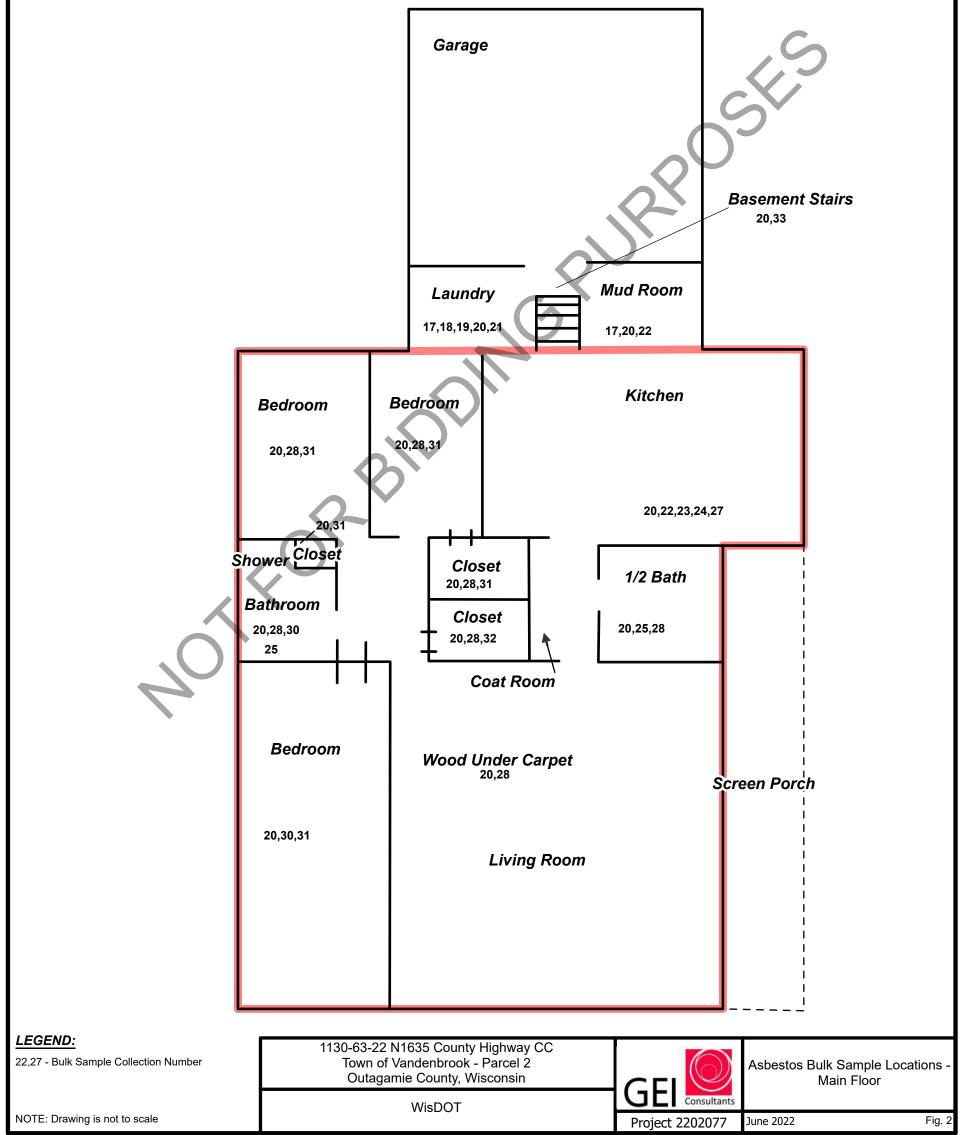
Holding tank/drainage Inca.



Project ID 1130-63-22, Parcel 2; N1635 CTH CC, Town of Vandenbroek, Outagamie County

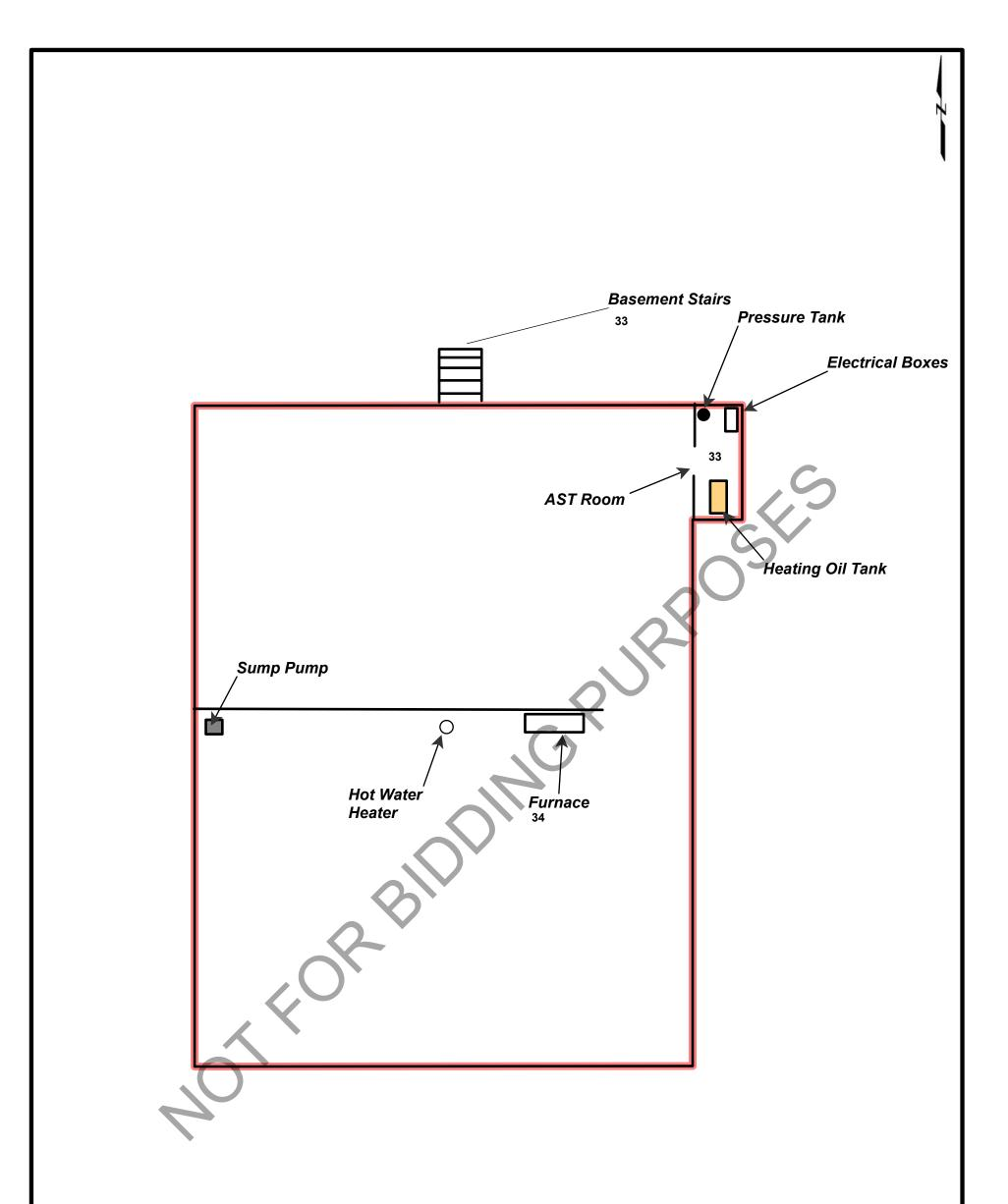
ath: C:\Users\jhansen\OneDrive - GEI Consultants, Inc\Documents\GIS_Work\MISCELLANEOUS\WorkForPaul\2202077_wisDOT\2202077_wisDOT.apr





Project ID 1130-63-22, Parcel 2; N1635 CTH CC, Town of Vandenbroek, Outagamie County

Path: C:\Users\jhansen\OneDrive - GEI Consultants, Inc\Documents\GIS_Work\MISCELLANEOUS\WorkForPaul\2202077_wisDOT\2202077_wisDOT.apr



LEGEND: 22,27 - Bulk Sample Collection Number	1130-63-22 N1635 County Highway CC Town of Vandenbrook - Parcel 2 Outagamie County, Wisconsin	GEI Consultants	Asbestos Bulk Sample Location Basement Level	ns -
NOTE: Drawing is not to scale	WisDOT	Project 2202077	June 2022 F	Fig. 3

Path: C:\Users\jhansen\OneDrive - GEI Consultants, Inc\Documents\GIS_Work\MISCELLANEOUS\WorkForPaul\2202077_wisDOT\2202077_wisDOT.aprx

Project ID 1130-63-22, Parcel 2; N1635 CTH CC, Town of Vandenbroek, Outagamie County

PHOTOGRAPH NO: 1	DATE: June 2, 2022	PROJECT NO: 2202077	CLIENT: WisDOT
DIRECTION: SW	SITE LOCATION: N16	535 CTH CC, T-Vandenbroek	, Outagamie County
DESCRIPTION: Looking southwest at the east (front) of the residential structure.			
		\wedge	

PHOTOGRAPH NO: 2	DATE: June 2, 2022	PROJECT NO: 2202077	CLIENT: WisDOT
DIRECTION: S	SITE LOCATION: N10	535 CTH CC, T-Vandenbroek	, Outagamie County
DESCRIPTION:			Sector A
Looking south at the Structure's north side			
		THE STATE	

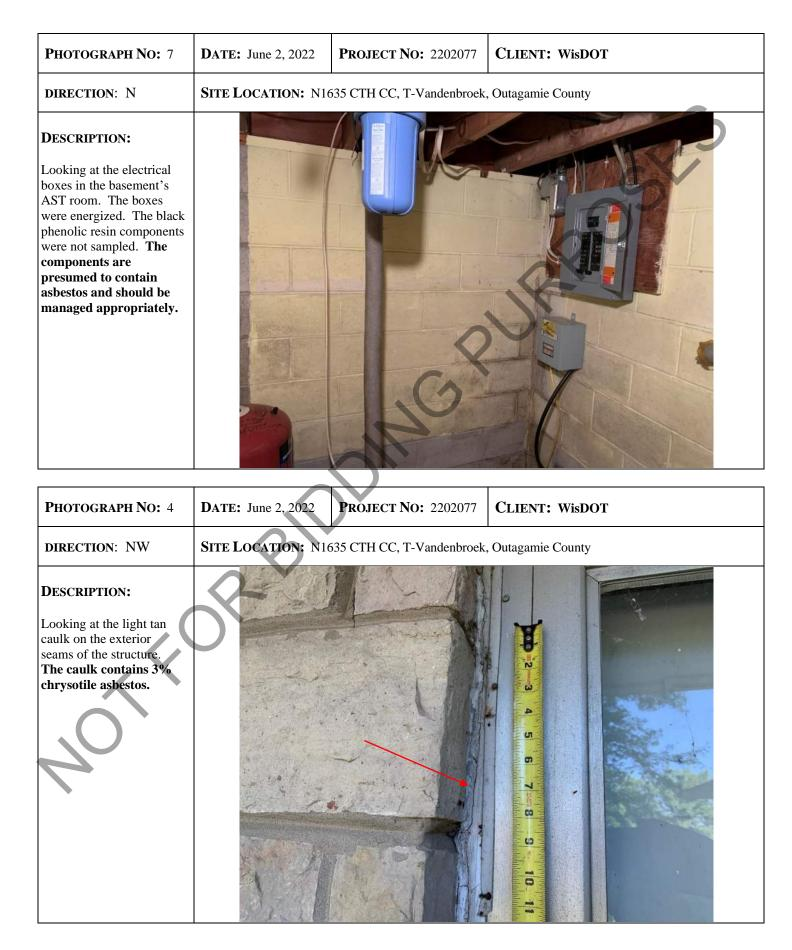
PHOTOGRAPH NO: 3	DATE: June 2, 2022	PROJECT NO: 2202077	CLIENT: WisDOT
DIRECTION: S	SITE LOCATION: N10	535 CTH CC, T-Vandenbroek	, Outagamie County
DESCRIPTION: Looking at the Structure's west side and back patio.			
PHOTOGRAPH NO: 4	DATE: June 2, 2022	PROJECT NO: 2202077	CLIENT: WisDOT
direction : N	SITE LOCATION: NIC	535 CTH CC, T-Vandenbroek	, Outagamie County
DESCRIPTION:			


Loo sout

ESCRIPTION:	
oking at the Structure's ath side.	
× ×	

PHOTOGRAPH NO: 5	DATE: June 2, 2022	PROJECT NO: 2202077	CLIENT: WisDOT
DIRECTION: W	SITE LOCATION: N16	635 CTH CC, T-Vandenbroek	, Outagamie County
DESCRIPTION: Looking at the detached garage's remaining concrete slab north of the Structure.			

PHOTOGRAPH NO: 6	DATE: June 2, 2022	Project No: 2202077	CLIENT: WisDOT
DIRECTION: S	SITE LOCATION: N10	535 CTH CC, T-Vandenbroek,	, Outagamie County
DESCRIPTION: Some cloth-covered wiring remains in place following the upgrade of the Structure's electrical system. The cloth wiring was energized and presumed to contain asbestos.	5		





PHOTOGRAPH NO: 4	DATE: June 2, 2022	PROJECT NO: 2202077	CLIENT: WisDOT
DIRECTION: Down	SITE LOCATION: N10	635 CTH CC, T-Vandenbroek,	, Outagamie County
DESCRIPTION: Looking at the tan 9" x 9" vinyl floor tile and black mastic on the basement stairs. The floor tile in 5% chrysotile asbestos. The black mastic is 6% chrysotile asbestos. Note: Tan 9" x 9" tiles are also stored on a shelf in the basement AST room.	\$		



Asbestos Bulk Analysis Report

	Whitepine Rd ond, VA 23237					C
Telephon	e: 800.347.4010			Report Number:	22-06-01685	1.5
3	El Consultants Inc 159 Voyager Dr. ireen Bay, WI 5431	1		Received Date: Analyzed Date: Reported Date:	06/08/2022 06/11/2022, 06/1 06/13/2022	2/2022
Project/Test Ad <u>Client Number:</u> 200598	ldress: P. Garvey		; T-Vandenbroek; I Ory Res		Fax N	<u>umber:</u>
Lab Sample Number	Client Sample Number	Layer Type	Lab Gross Desc	cription As	bestos	Other Materials
22-06-01685-001	1 1A		White Paint-Like; Homogeneous	NAD		100% Non-Fibrous
22-06-01685-002	2 1B		White Paint-Like; Homogeneous	NAD		100% Non-Fibrous
22-06-01685-003	3 1C	8-0	White Paint-Like; Homogeneous	NAD		100% Non-Fibrous
22-06-01685-004	4 2A		Gray Granular; Homogeneous	NAD		100% Non-Fibrous
22-06-01685-005	5 2B		Gray Granular; Homogeneous	NAD		100% Non-Fibrous

Client Number: 200598 Report Number: 22-06-01685 Project/Test Address: P. Garvey; N1635 CTH CC; T-Vandenbroek; Kaukauna, WI Lab Sample **Client Sample** Layer Type Lab Gross Description Asbestos Other Number Number Materials 22-06-01685-006 2C Gray Granular; NAD 100% Non-Fibrous Homogeneous 22-06-01685-007A 3A Caulk I White Rubbery; Paint-Like; NAD 100% Non-Fibrous Inhomogeneous 3A Caulk II Tan Pliable; 3% Chrysotile 97% Non-Fibrous 22-06-01685-007B Homogeneous 3% Total Asbestos: White Rubbery; Paint-Like; NAD 100% Non-Fibrous 22-06-01685-008A 3B Caulk I Inhomogeneous 22-06-01685-008B 3B Caulk II Did Not Analyze (Positive Stop) 22-06-01685-009A 3C Caulk White Rubbery; Paint-Like; NAD 100% Non-Fibrous Inhomogeneous Did Not Analyze (Positive Stop) Caulk II 22-06-01685-009B 22-06-01685-010 4A Gray Granular; White NAD 100% Non-Fibrous Rubbery; Inhomogeneous

Client Number: Project/Test Add		N1635 CTH CC; T- ek; Kaukauna, WI	Report	t Number: 22-06-01685
Lab Sample Number	Client Sample Number	Layer Type Lab Gross Description	on Asbestos	Other Materials
22-06-01685-011	4B	Gray Granular; Whit Rubbery; Inhomoge		100% Non-Fibrous
22-06-01685-012	4C	Gray Granular; Whit Rubbery; Inhomoge		100% Non-Fibrous
22-06-01685-013	5A	White Rubbery; Homogeneous	NAD	100% Non-Fibrous
22-06-01685-014	5B	White Rubbery; Homogeneous	NAD	100% Non-Fibrous
22-06-01685-015	5C	White Rubbery; Homogeneous	NAD	100% Non-Fibrous
22-06-01685-016	6A	Tan Fibrous; Homogeneous	NAD	96% Cellulose 4% Non-Fibrous
22-06-01685-017	6B	Tan Fibrous; Homogeneous	NAD	96% Cellulose 4% Non-Fibrous
22-06-01685-018	6C	Tan Fibrous; Homogeneous	NAD	96% Cellulose 4% Non-Fibrous

Client Number:	200598		Report Numbe	er: 22-06-01685
Project/Test Add		N1635 CTH CC; T- ek; Kaukauna, WI		
Lab Sample Number	Client Sample Number	Layer Type Lab Gross Description	Asbestos	Other Materials
22-06-01685-019	7A	White Brittle; Gray Paint Like; Inhomogeneous	- NAD	100% Non-Fibrous
22-06-01685-020	7B	Gray Paint-Like; Inhomogeneous	NAD	100% Non-Fibrous
22-06-01685-021	7C	White Brittle; Gray Paint Like; Inhomogeneous	- NAD	100% Non-Fibrous
22-06-01685-022	8A	Gray Brittle; Homogeneous	NAD	2% Wollastonite 98% Non-Fibrous
22-06-01685-023	8B	Gray Brittle; Homogeneous	NAD	2% Wollastonite 98% Non-Fibrous
22-06-01685-024	80	Gray Brittle; Homogeneous	NAD	2% Wollastonite 98% Non-Fibrous
22-06-01685-025	9A	Off-White Brittle; Homogeneous	Trace <1% Chrysotile	100% Non-Fibrous
Ć		Total Asbesto	os: Trace <1%	
22-06-01685-026	9В	Off-White Brittle; Homogeneous	Trace <1% Chrysotile	100% Non-Fibrous
		Total Asbesto	os: Trace <1%	

Client Number: 200598 Report Number: 22-06-01685 Project/Test Address: P. Garvey; N1635 CTH CC; T-Vandenbroek; Kaukauna, WI Lab Sample **Client Sample** Layer Type Lab Gross Description Asbestos Other Number Number Materials 22-06-01685-027 9C Off-White Brittle; Trace <1% Chrysotile 100% Non-Fibrous Homogeneous Total Asbestos: Trace <1% 22-06-01685-028 10A Gray Paint-Like; Brown NAD 100% Non-Fibrous Granular; Inhomogeneous 10B Gray Paint-Like; Brown NAD 100% Non-Fibrous 22-06-01685-029 Granular; Inhomogeneous Gray Paint-Like; Brown NAD 100% Non-Fibrous 22-06-01685-030 10C Granular; Inhomogeneous Black Tar-Like; 22-06-01685-031 11A NAD 20% Cellulose Homogeneous 80% Non-Fibrous NAD 20% Cellulose 22-06-01685-032 11B Black Tar-Like; 80% Non-Fibrous Homogeneous 22-06-01685-033 Black Tar-Like; NAD 20% Cellulose 10 80% Non-Fibrous Homogeneous 22-06-01685-03 23% Fibrous Glass 12A Black Tar-Like; Brown NAD 77% Non-Fibrous Aggregate; Inhomogeneous

Project/Test Add		N1635 CTH CC; T- ek; Kaukauna, WI		Number: 22-06-01685
Lab Sample Number	Client Sample Number	Layer Type Lab Gross Description	Asbestos	Other Materials
22-06-01685-035	12B	Black Tar-Like; Brown Aggregate; Inhomogeneous	NAD	23% Fibrous Glass 77% Non-Fibrous
22-06-01685-036	12C	Black Tar-Like; Brown Aggregate; Inhomogeneous	NAD	23% Fibrous Glass 77% Non-Fibrous
22-06-01685-037	13A	Black Tar-Like; Fibrous; Inhomogeneous	NAD	1% Cellulose 60% Fibrous Glass 39% Non-Fibrous
22-06-01685-038	13B	Black Tar-Like; Fibrous; Inhomogeneous	NAD	1% Cellulose 60% Fibrous Glass 39% Non-Fibrous
22-06-01685-039	13C	Black Tar-Like; Fibrous; Inhomogeneous	; NAD	1% Cellulose 60% Fibrous Glass 39% Non-Fibrous
22-06-01685-040	14A	Gray Fibrous; Homogeneous	NAD	98% Cellulose 2% Non-Fibrous
22-06-01685-041	14B	Gray Fibrous; Homogeneous	NAD	98% Cellulose 2% Non-Fibrous

Client Number: Project/Test Add		N1635 CTH CC; T- ek; Kaukauna, WI		Repor	t Number: 22-06-01685
Lab Sample Number	Client Sample Number	Layer Type Lab G	Gross Description	Asbestos	Other Materials
22-06-01685-042	14C		y Fibrous; nogeneous	NAD	98% Cellulose 2% Non-Fibrous
22-06-01685-043	15A		ny Granular; mogeneous	NAD	100% Non-Fibrous
22-06-01685-044	15B		y Granular; nogeneous	NAD	100% Non-Fibrous
22-06-01685-045	15C		ny Granular; mogeneou s	NAD	100% Non-Fibrous
22-06-01685-046	16A		wn Fibrous; Tan Pa a; Inhomogeneous	aint- NAD	85% Cellulose 15% Non-Fibrous
22-06-01685-047	16B		wn Fibrous; Tan Pa e; Inhomogeneous	aint- NAD	85% Cellulose 15% Non-Fibrous
22-06-01685-048	160		wn Fibrous; Tan Pa e; Inhomogeneous	aint- NAD	85% Cellulose 15% Non-Fibrous
22-06-01685-049/	A 17A		n/Gray Vinyl; omogeneous	NAD	100% Non-Fibrous

Client Number: 200598 Report Number: 22-06-01685 Project/Test Address: P. Garvey; N1635 CTH CC; T-Vandenbroek; Kaukauna, WI Lab Sample **Client Sample** Layer Type Lab Gross Description Asbestos Other Number Number Materials 22-06-01685-049B 17A Mastic Clear Adhesive; NAD 1% Cellulose 99% Non-Fibrous Homogeneous 22-06-01685-050A 17B Tile Tan/Gray Vinyl; NAD 100% Non-Fibrous Inhomogeneous 17B Clear Adhesive; NAD 1% Cellulose 22-06-01685-050B Mastic 99% Non-Fibrous Homogeneous Tile Tan/Gray Vinyl; NAD 100% Non-Fibrous 22-06-01685-051A 17C Inhomogeneous Clear Adhesive; 22-06-01685-051B 17C Mastic NAD 1% Cellulose Homogeneous 99% Non-Fibrous 18% Chrysotile 12% Cellulose 22-06-01685-052A 18A Linoleum Green Vinyl; Off-White 70% Non-Fibrous Fibrous; Inhomogeneous Total Asbestos: 18% Chrysotile present in fibrous backing. 22-06-01685-052B 18A Tan Adhesive; 2% Chrysotile 3% Cellulose Mastic 95% Non-Fibrous Homogeneous Total Asbestos: 2% Possible contamination from fibrous backing. 22-06-01685-053A 18B Linoleum Did Not Analyze (Positive Stop)

Client Number: Project/Test Addr		N1635 CTH C ek; Kaukauna,		Report	Number: 22-06-01685
Lab Sample Number	Client Sample Number	Layer Type	Lab Gross Description	Asbestos	Other Materials
22-06-01685-053B	3 18B	Mastic		Did Not Analyze	e (Positive Stop)
22-06-01685-054A	A 18C	Linoleum		Did Not Analyze	e (Positive Stop)
22-06-01685-054B	3 18C	Mastic		Did Not Analyze	(Positive Stop)
22-06-01685-055A	A 19A	Vinyl	Brown Vinyl; Homogeneous	NAD	100% Non-Fibrous
22-06-01685-055B	3 19A	Mastic	Tan Adhesive; Homogeneous	NAD	100% Non-Fibrous
22-06-01685-056A	A 19B	Vinyl	Brown Vinyl; Homogeneous	NAD	100% Non-Fibrous
22-06-01685-056B	3 19B	Mastic	Tan Adhesive; Homogeneous	NAD	100% Non-Fibrous
22-06-01685-057A	19C	Vinyl	Brown Vinyl; Homogeneous	NAD	100% Non-Fibrous
22-06-01685-057B	3 19C	Mastic	Tan Adhesive; Homogeneous	NAD	100% Non-Fibrous

Client Number: Project/Test Add	200598 Iress: P. Garvey; N Vandenbroe	N1635 CTH CC; T- k; Kaukauna, WI	Report	Number: 22-06-01685
Lab Sample Number	Client Sample Number	Layer Type Lab Gross Description	Asbestos	Other Materials
22-06-01685-058	20A	Yellow/Gray Granular; White Paint-Like; Inhomogeneous	NAD	100% Non-Fibrous
22-06-01685-059	20B	Yellow/Gray Granular; White Paint-Like; Inhomogeneous	NAD	100% Non-Fibrous
22-06-01685-060	20C	Yellow/Gray Granular; White Paint-Like; Inhomogeneous	NAD	100% Non-Fibrous
22-06-01685-061	21A	White Foam; Homogeneous	NAD	100% Non-Fibrous
22-06-01685-062	21B	White Foam; Homogeneous	NAD	100% Non-Fibrous
22-06-01685-063	210	White Foam; Homogeneous	NAD	100% Non-Fibrous
22-06-01685-064	22A	White Vinyl; Fibrous; Yellow Adhesive; Inhomogeneous	NAD	28% Cellulose 2% Fibrous Glass 3% Synthetic 67% Non-Fibrous
Unable to cleanly	separate mastic fro	om fibrous backing.		

Client Number: 200598 Report Number: 22-06-01685 Project/Test Address: P. Garvey; N1635 CTH CC; T-Vandenbroek; Kaukauna, WI Lab Sample **Client Sample** Layer Type Lab Gross Description Asbestos Other Number Number Materials 22-06-01685-065 22B White Vinyl; Fibrous; NAD 28% Cellulose 2% Fibrous Glass Yellow Adhesive; 3% Synthetic Inhomogeneous 67% Non-Fibrous Unable to cleanly separate mastic from fibrous backing. 28% Cellulose 22-06-01685-066 22C White Vinyl; Fibrous; NAD 2% Fibrous Glass Yellow Adhesive; 3% Synthetic Inhomogeneous 67% Non-Fibrous Unable to cleanly separate mastic from fibrous backing. 22-06-01685-067A 23A Mastic I Yellow Adhesive; Gray 2% Cellulose 98% Non-Fibrous Granular; Inhomogeneous 22-06-01685-067B 23A Linoleum Orange/Yellow Vinyl; NAD 28% Cellulose 6% Synthetic Brown Fibrous; 66% Non-Fibrous Inhomogeneous 22-06-01685-067C Mastic II NAD 4% Cellulose 23A Brown Adhesive; 96% Non-Fibrous Homogeneous 22-06-01685-068A NAD 2% Cellulose 23B Mastic I Yellow Adhesive; Gray Granular; Inhomogeneous 98% Non-Fibrous 22-06-01685-068B 23B NAD 28% Cellulose Linoleum Orange/Yellow Vinyl; Brown Fibrous; 6% Synthetic 66% Non-Fibrous Inhomogeneous

Client Number: 200598 Report Number: 22-06-01685 Project/Test Address: P. Garvey; N1635 CTH CC; T-Vandenbroek; Kaukauna, WI Lab Sample **Client Sample** Layer Type Lab Gross Description Asbestos Other Number Number Materials 22-06-01685-068C 23B Mastic II Brown Adhesive; NAD 3% Cellulose 97% Non-Fibrous Homogeneous 22-06-01685-069A 23C Mastic I Yellow Adhesive; Gray NAD 2% Cellulose Granular; Inhomogeneous 98% Non-Fibrous 23C Orange/Yellow Vinyl; NAD 28% Cellulose 22-06-01685-069B Linoleum 6% Synthetic Brown Fibrous: 66% Non-Fibrous Inhomogeneous NAD Mastic II Brown Adhesive 4% Cellulose 22-06-01685-069C 23C 96% Non-Fibrous Homogeneous Off-White Cementitious; NAD 100% Non-Fibrous 22-06-01685-070A 24A Ceramic Homogeneous Tile Grout White Granular; NAD 100% Non-Fibrous 22-06-01685-070B 24A Homogeneous 22-06-01685-070C NAD 1% Cellulose Mastic Off-White Adhesive; 24A 99% Non-Fibrous Homogeneous 22-06-01685-071A 24B Ceramic Off-White Cementitious; NAD 100% Non-Fibrous Tile Homogeneous

Client Number: 200598 Report Number: 22-06-01685 Project/Test Address: P. Garvey; N1635 CTH CC; T-Vandenbroek; Kaukauna, WI Lab Sample **Client Sample** Layer Type Lab Gross Description Asbestos Other Number Number Materials 22-06-01685-071B 24B White Granular; NAD 100% Non-Fibrous Grout Homogeneous 22-06-01685-071C 24B Mastic Off-White Adhesive; NAD 1% Cellulose Homogeneous 99% Non-Fibrous Off-White Cementitious; NAD 100% Non-Fibrous 22-06-01685-072A 24C Ceramic Tile Homogeneous White Granular; NAD 1% Cellulose 22-06-01685-072B 24C Grout 99% Non-Fibrous Homogeneous Off-White Adhesive; 22-06-01685-072C 24C Mastic NAD 2% Cellulose Homogeneous 98% Non-Fibrous NAD 28% Cellulose 25A Beige Vinyl; White 22-06-01685-073 Fibrous; Cream Adhesive; 3% Fibrous Glass 69% Non-Fibrous Inhomogeneous Unable to cleanly separate mastic from fibrous backing 25B NAD 28% Cellulose 22-06-01685-074 Beige Vinyl; White 3% Fibrous Glass Fibrous; Cream Adhesive; 69% Non-Fibrous Inhomogeneous Unable to cleanly separate mastic from fibrous backing. 22-06-01685-075 NAD 25C 28% Cellulose Beige Vinyl; White 3% Fibrous Glass Fibrous; Cream Adhesive; 69% Non-Fibrous Inhomogeneous

Unable to cleanly separate mastic from fibrous backing.

Client Number: Project/Test Add	200598 Iress: P. Garvey; N Vandenbroek	1635 CTH CC; T- ; Kaukauna, WI	Report Number:	22-06-01685
Lab Sample Number	Client Sample Number	Layer Type Lab Gross Description A		Other Materials
22-06-01685-076	26A	White Rubbery; Beige Paint-Like; Inhomogeneous	NAD	100% Non-Fibrous
22-06-01685-077	26B	White Rubbery; Beige Paint-Like; Inhomogeneous	NAD	100% Non-Fibrous
22-06-01685-078	26C	White Rubbery; Beige Paint-Like; Inhomogeneous	NAD	100% Non-Fibrous
22-06-01685-079	27A	Green/White/Beige Paint- Like; Inhomogeneous	NAD	100% Non-Fibrous
22-06-01685-080	27B	Green/White/Beige Paint- Like; Inhomogeneous	NAD	100% Non-Fibrous
22-06-01685-081	270	Green/White/Beige Paint- Like; Inhomogeneous	NAD	100% Non-Fibrous
22-06-01685-082	28A	Off-White Paint-Like; Homogeneous	NAD	100% Non-Fibrous
22-06-01685-083	28B	Off-White Paint-Like; Homogeneous	NAD	100% Non-Fibrous

Client Number: Project/Test Add		N1635 CTH CC; T- ₂k; Kaukauna, WI	Report	t Number: 22-06-01685
Lab Sample Number	Client Sample Number	Layer Type Lab Gross Description	Asbestos	Other Materials
22-06-01685-084	28C	Off-White Paint-Like; Homogeneous	NAD	100% Non-Fibrous
2-06-01685-085	29A	Off-White Paint-Like; Homogeneous	NAD	100% Non-Fibrous
22-06-01685-086	29B	Off-White Paint-Like; Homogeneous	NAD	100% Non-Fibrous
22-06-01685-087	29C	Off-White Paint-Like; Homogeneou s	NAD	100% Non-Fibrous
22-06-01685-088	30A	White Rubbery; Homogeneous	NAD	100% Non-Fibrous
22-06-01685-089	30B	White Rubbery; Homogeneous	NAD	100% Non-Fibrous
2-06-01685-090	300	White Rubbery; Homogeneous	NAD	100% Non-Fibrous
2-06-01685-091	31A	Brown Vinyl; Fibrous; Inhomogeneous	NAD	28% Cellulose 6% Synthetic 66% Non-Fibrous
lo mastic present	t			

Client Number:	200598			Report Number	22-06-01685
Project/Test Add		N1635 CTH CC ek; Kaukauna, V			
Lab Sample Number	Client Sample Number	Layer Type	Lab Gross Description	Asbestos	Other Materials
22-06-01685-092	31B		Brown Vinyl; Fibrous; Inhomogeneous	NAD	28% Cellulose 6% Synthetic 66% Non-Fibrous
No mastic present					
22-06-01685-093	31C		Brown Vinyl; Fibrous; Inhomogeneous	NAD	28% Cellulose 6% Synthetic 66% Non-Fibrous
No mastic present					
22-06-01685-094A	A 32A	Linoleum	Tan Vinyl; Brown Fibrous; Inhomogeneous	NAD	29% Cellulose 6% Synthetic 65% Non-Fibrous
		. .			
22-06-01685-094E	3 32A	Mastic	Brown Adhesive; Homogeneous	NAD	4% Cellulose 96% Non-Fibrous
22-06-01685-095A	32B	Linoleum	Tan Vinyl; Brown Fibrous; Inhomogeneous	NAD	29% Cellulose 6% Synthetic 65% Non-Fibrous
22-06-01685-095E	3 32B	Mastic	Brown Adhesive; Homogeneous	NAD	3% Cellulose 97% Non-Fibrous
22-06-01685-096	32C		Tan Vinyl; Brown Fibrous;	NAD	29% Cellulose
No mastic present			Inhomogeneous		6% Synthetic 65% Non-Fibrous
22-06-01685-097A	33A	Tile	Tan Vinyl; Homogeneous	5% Chrysotile	95% Non-Fibrous
			Total Asbestos	: 5%	

Client Number: 200598 Report Number: 22-06-01685 Project/Test Address: P. Garvey; N1635 CTH CC; T-Vandenbroek; Kaukauna, WI Lab Sample **Client Sample** Layer Type Lab Gross Description Asbestos Other Number Number Materials 22-06-01685-097B 33A Black Tar-Like; 6% Chrysotile 1% Cellulose Mastic 93% Non-Fibrous Homogeneous Total Asbestos: 6% 22-06-01685-098A Tile Did Not Analyze (Positive Stop) 33B 22-06-01685-098B 33B Mastic Did Not Analyze (Positive Stop) Did Not Analyze (Positive Stop) 22-06-01685-099A 33C Tile Did Not Analyze (Positive Stop) 22-06-01685-099B 33C Mastic 22-06-01685-100 34A Off-White Foamy; NAD 86% Fibrous Glass Homogeneous 14% Non-Fibrous 34B Off-White Foamy; NAD 86% Fibrous Glass 22-06-01685-101 14% Non-Fibrous Homogeneous 22-06-01685-102 34C NAD 86% Fibrous Glass Off-White Foamy; 14% Non-Fibrous Homogeneous 22-06-01685-103 35A White Rubbery; NAD 1% Fibrous Glass 99% Non-Fibrous Homogeneous

Client Number: Project/Test Add		N1635 CTH C(ek; Kaukauna,		Repo	rt Number: 22-06-01685
Lab Sample Number	Client Sample Number	Layer Type	Lab Gross Description	Asbestos	Other Materials
22-06-01685-104	35B		White Rubbery; Homogeneous	NAD	1% Fibrous Glass 99% Non-Fibrous
22-06-01685-105	35C		White Rubbery; Homogeneous	NAD	1% Fibrous Glass 99% Non-Fibrous
QC Sample:	50-M22013-3, 44	4-M12018-4			
QC Blank:	SRM 1866 Fiber	glass		\sim	
Reporting Limit:	1% Asbestos	-		X	
Method:	EPA Method 600)/R-93/116, EP	A Method 600/M4-82-020		1
Analyst:	Vickie Holmes		Reviewed By Authorized	Signatory:	Jasha Faddy
			Neviewed by Authonized	Tasha QA/QC	-
component in ar by the client. Sa endorsement by Environmental F sampling locatio Environmental F (TEM), (for enha	n inhomogeneous sam mple location, descript NVLAP or any agence lazards Service, L.L.C n, date, and time can l lazards Services, L.L.C anced detection capab	ple was analyzed ion, area, volume, y of the U.S. Gove . California Certific be found on Chain C. recommends re llities) for materials	etc., was provided by the client. T roment. This report shall not be re- ation #2319 NY ELAP #11714 NV -of-Custody. Environmental Hazar analysis by point count (for more a	posite. Results represe This report cannot be us produced except in full (LAP #101882-0 VELA rds Services, L.L.C. down accurate quantification) ional Emission Standar	ent the analysis of samples submitted sed by the client to claim product , without the written consent of the P 460172. All information concerning es not perform any sample collection. or Transmission Electron Microscopy ds for Hazardous Air Pollutants) and
400 Point Count	Analysis, where noted	d, performed per E	EPA Method 600/R-93/116 with a l	Reporting Limit of 0.25 ⁰	%.

* All California samples analyzed by Polarized Light Microscopy, EPA Method 600/M4-82-020, Dec. 1982.

LEGEND:

NAD = no asbestos detected

Page of 4	VAD 1059M	Kaukauna W/ 2202077 IGED AS 3 - DAV TAT.	· Meekend - Muss Call Ahead	X Positive Stap on all "A"Mru"e" series							Date/Time: 6/2/22 1600 Date/Time: 1,6/2/22 1600
Asbestos Chain-of-Custody Form SHIP TO: 7469 Whitepine Rd. Richmond, VA 23237 Phone: (800) 347-4010 FAX: (804) 275-4907 ONLINE CLIENT PORTAL AVAILABLE FOR ANALYSIS RESULTS AT: www.leadlab.com	atulistate/Zip: Green Bay, WISCONSIN 5431 V	1 Van den broek city/State (Required): Kaukauna P.O. # 220. * 2020	3 Day	TEM - Bulk PLM Point Count PLM Point Count 400 PLM NY Protocol 7000	11.00	//:00 AM / PM X	11:00 AM / PM X X X X X X X X X X X X X X X X X X	r	11.00 AM/PM X X X X X X X X X X X X X X X X X X X	11:00 AM/PM X	att
The second se	Email: D	Marses: N/1635 CTH CC, T M. Garvey, AJZ-117079 TURN AROUND TIMES: IF NO TAT IS SPECIFIE	ZDay	HA Area # Date	C 6-2-22	200	00		0		vertaut .
ELLS EL Laboratories" Environmental Hazards Services, Ltc	2159 Voyac	Project Name / Testing Address: <u>N//6</u> collected by: <i>Paul / M</i> , <i>Gar Wé</i> TURN AROUND	And	Client Sample ID	4	3 A Hrun	44	64	8 A thun	0 10 A Thun	Released by: Paul M. Car.
	Company Na Address: <u>-</u> Phone #: <u>9</u>	Projec		N N		m [7]	5 4		~ 8		K K

Page 2 06: 4	~ For Lab Use Only ~	5. 8225	Kaukauna W/ 2202077 RGED AS 3 - DAY TAT.	Weekend - Wuse Call Ahead	X Positive Stap comments "a" "An" "C" on all "A" "An" c"						5	Date/Time: 6/2/22 /600 Date/Time: / 8/22 3.15
Asbestos Chain-of-Custody Form	SHIP TO: 7469 Whitepine Rd. Richmond, VA 23237 Phone: (800) 347-4010 FAX: (804) 275-4907 ONLINE CLIENT PORTAL AVAILABLE FOR ANALYSIS RESULTS AT: www.leadlab.com	75, Inc. Account Number: City/State/Zip: Green Bay, WISCONSYN 54311 DAARVEY OPEGEONSU/ANTS.COM Fax: 920,455	2 Van den brock City/State (Required):P.O. #P.O. #P.O. #FD, SAMPLE(S) WILL BE PROCESSED AND CHAF	3 Uay - Wust Call Altend	Date Date PLM Point Count PLM Point Count PLM NY Protocol PLM NY Protocol	22 11:00 AM / PM	11:00 AM / PM X	AM / PM	11:00 AM/PM X Y	X WJ MA / MA	0 8	ature: AM / PM ature: ature:
Asbei	Ď	El Consultants, oyager Drive el 710 Emáli Pya	M. Garvey, AIL-117079 TURN AROUND TIMES: IF NO TAT IS SPECIF	AEO Z	Client Sample ID Area #	1/ A thrue C	2 A May C	A three C	A three C	A three C A three C	A thu C	M. Carver
FHS	Laboratories Environmental Hazards Services, LL	Company Name: <u>SE</u> Address: <u>3159 V</u> Phone #: <u>920, 883</u>	Project Name / Testing Address: Collected by: Pau/M . TURN	Aran I.	No.	1	3 7		6 16	7 13	61 01	Received by: Au

Project ID 1130-63-22, Parcel 2; N1635 CTH CC, Town of Vandenbroek, Outagamie County

Page 3 06: 4	1635	~For Lab Use Only ~			5.8225	una, WI	<u> ス 2 6 7 7</u> D AS 3 - DAY TAT.	* Weckend Must Çalî Ahead	X Positive Stop	on all "A"Hru"C" Series							C		1 1 - 1	Date/Time: 6/2/22 16/00
ctor Chain af Curtadu Carm	SHIP TO: 7469 Whitepine Rd. Richmond, VA 23237	ONLINE CLIENT PORTAL AVAILABLE FOR ANALYSIS RESULTS AT: www.leadlab.com		City/State/Zip: Green Bay, WISCONSM 54311	arvey Ogeiconsu/hnrs.com Fax: 920,453	C, T. Van den brock City/State (Required): Kaukauna	P.O. # 2	3 Day	tnuo2 tnuo2	Date Date Collection	6-2-22 11:00 AM I PM X	N 11:00 AM IPM X	AM / PM	N:00 AM / PM X	1		11:00 AM/PM X	11:00 AMI/PM	W 11:00 AMI PM X M	signature:
	D HS	ONLINE CI	ultents,	rive	Email: Ddc	5 CTH C	<i>T, ALL-II</i> IMES: IF NO TAT	2 Dav	ष न	Area #										eg The
		Laboratories" Environmental Hazards Services, LLC	Name: GEI CONSU	3159 Voyager D	920,883,1710	Project Name / Testing Address: N/1635	Ibv: Laul M. Gar vey, AIL-117039 TURN AROUND TIMES: IF NO TAT IS SPECIE	LOan		Client Sample ID	2/ A thin C	22 A Am C	23 A Ame	39 A true C	26 A then (37 A thur C	28 A ohn C	29 H JAN C	۳Ĵ-	Refeased by: Paul Mi, Call V.
Ų		L <i>A.</i> Environ	Company Name:	Address:	Phone #: 920.	Project N.	Collected by:			ÖZ	1	2	m	4 v	9	7	8	6	10	Recei

Fige 4 of 4 168 -For Lab Use Only - -For Lab Use Only - -For Lab Use Only - -For Lab Use Only - 53. 8225 53. 825 53. 825 54. 825 55. 825 55. 825 55. 825 55				C		Date/Time: 6/2/22 /606 Date/Time: 6/8/2 34
Asbestos Chain-of-Custody Form SHIP TO: 7469 Whitepine Rd. Richmond, VA 23237 Phone: [800] 347-4010 FAX: (804) 275-4907 ONLINE CLIENT PORTAL AVAILABLE FOR ANALYSIS RESULTS AT: www.leadlab.com <i>cur K, ThC,</i> Account Number: <i>cur K, ThC,</i> Account Number: <i>cur K, ThC,</i> Account Number: <i>cur K, ThC,</i> Account Number: <i>curv/Siste/zlp: Green Bay, W15C0ASIN 5'4311</i> Mail <i>D DU V EV Q Q P. Co.NS u Hu N 5C0ASIN 5'4311</i> <i>AT V EV C, D/M</i> For <i>Co.NS u Hu N 5C0ASIN 5'4311</i> <i>AT V EV C, D/M</i> For <i>Co.NS u Hu N 5C0ASIN 5'4311</i> <i>AT V EV C, D/M</i> For <i>Co.NS u Hu N 75, CD/M</i> For <i>R</i> . <i>AT V EV C, T V A A D D C Co.NS u Hu N 170, V 11, TO V 400 for the Connt PLM NY Profocol 10000</i> <i>PLM NY Profocol 11, TO V 400 for the Connt PLM NY Profocol 11</i> <i>AT V C, T V M NY Profocol 11, Multiplate PLM NY Profocol 10, PLM NY Profocol 11, Multiplate 11, Multiplate PLM NY Profocol 11, Multiplate 1</i>	AM / PM	X MA / MA	AM / PM	AM / PM AM / PM	AM / PM	-1 31
Asbestos C SHIP TO: 7469 Phone: (80 ONLINE CLIENT POR MULTER TO CITY/State Email DOLACYCY CTH CC CTH CC CC CC Area # CC Date Date Date			>			est the .
ELEBORATORIES Laboratories Laboratories Laboratories Environmental Hazards Services, LLC Company Name: Company Name: EE/ ConSul Address: 3159 Voydger Dr Phone #: 920, B83, e/710 Dr No Collected by: Phone E N/B35 No Dr N Dr No Dr N Dr No Dr N Dr No Dr Dr N <t< td=""><td></td><td>3 33A Mu C</td><td>6 32 A MW. C</td><td></td><td>9 10</td><td>Released by: Paul Pl, Carver</td></t<>		3 33A Mu C	6 32 A MW. C		9 10	Released by: Paul Pl, Carver

Project ID 1130-63-22, Parcel 2; N1635 CTH CC, Town of Vandenbroek, Outagamie County



Environmental Hazards Services, L.L.C. 7469 Whitepine Rd Richmond, VA 23237

Asbestos 400 Point Count Analysis Report

Telephone: 8	800.347.4010		Report Number: 2	22-06-02578
3159 V	onsultants Inc /oyager Dr. Bay, WI 54311		Analyzed Date: 0	06/08/2022 06/15/2022 06/15/2022
Project/Test Addre	ess: P. Garvey; N EHS #22-06-0	1635 CTH CC; T-Vandenbroek; k)1685	Kaukauna, WI;	
Client Number:				ax Number:
200598		Laboratory	Results	
Lab Sample Number	Client Sample Number	Lab Gross Description	% Asbestos	Narrative ID
22-06-02578-001	9A	Off-White Brittle	<0.25% Chrysotile	A12
22-06-02578-002	9B	Off-White Brittle	<0.25 % Chrysotile	A12
22-06-02578-003	9C	Off-White Brittle	<0.25% Chrysotile	A12
Sample Narrativ	/es:			
A12: Chrysotile	e fibers observed but	did not fall under any counted points		
Reporting Limit	: 0.25 % Asbe	estos		
Method:	EPA Method	600/R-93/116, EPA Method 600	/M4-82-020	FO
Analyst:	Keleigh King	2	Vasha	Faddy
		Reviewed By Authorize		. 0
			Tasha Eaddy	
			QA/QC Clerk	
represent the a report cannot b reproduced ex	analysis of samples subr be used by the client to c	nitted by the client. Sample location, des claim product endorsement by NVLAP or vritten consent of the Environmental Haza	ory protocol unless otherwise noted on this i cription, area, volume, etc., was provided by any agency of the U.S. Government. This re ards Service, L.L.C. California Certification #	the client. This port shall not be
LEGEND	NAD = No Asbesto	os Detected		

Laboratories"		POINT C 22-06-02578	
Environmental Hazards Services, L.L.C. 7469 Whitepine Rd Richmond, VA 23237 Telephone: 800.347.4010 Received Date: 06/13/2022 Client #: 200598 Company Name: GEI Consultants Inc Project/Test Address: P. Garvey; N1635 CT Analysis Requested: 4		I	Due Date: 06/16/2022 (Thursday) AE IS #22-06-01685
Client Sample #	EHS Sample #	Sample Location and/or Comments	
QA	22-06-01685	25	
9B	-2(e 🖌	2
90	27		
		G	
	K	· · · · ·	
\square			
4			

Date Samples Received	Received By	Original Analyst	Date Analyzed	Date Request Received	Received By
6/8/22	Tariq	Vickie	6/11-6/12/22	6/13/22	Amy

avejnar@leadlab.com

From: Sent:	Garvey, Paul <pgarvey@geiconsultants.com> Monday, June 13, 2022 10:41 AM</pgarvey@geiconsultants.com>	
To: Cc:	labreports@ehsreports.net; labreports@leadlab.com 'frontdesk@leadlab.com'	•
Subject: Attachments:	FW: [EXT] Report 22-06-01685; P. Garvey; N1635 CTH CC; T-V 22-06-01685.pdf	andenbroek; Kaukauna, WI

Please run point counts on 9A, 9B, and 9C. Thank you. -Paul

GEI

PAUL M. GARVEY Senior Project Scientist 920.455.8200 cell: 920.883.1710 3159 Voyager Drive, Green Bay, WI 54311

From: labreports@ehsreports.net <labreports@ehsreports.net> Sent: Monday, June 13, 2022 9:34 AM To: Garvey, Paul <pgarvey@geiconsultants.com>; labreports@leadlab.com Subject: [EXT] Report 22-06-01685; P. Garvey; N1635 CTH CC; T-Vandenbroek; Kaukauna, WI

EXTERNAL EMAIL

Thank you for choosing EHS Labs for your analytical needs.

Our goal is earned loyalty- we want to be your lab today, tomorrow and far into the future. Lead - Asbestos - Mold - Drinking Water - PCBs - Silica - Radon & Multi-Metals

This message, including any attachments, is intended solely for the use of the named recipient(s) and may contain confidential and/or privileged information. Any unauthorized review, use, disclosure or distribution of this communication is expressly prohibited. If you are not the intended recipient, please contact the sender by reply e-mail and destroy any and all copies of the original message.



OUTA CANALE COUNTY DOWNER MAINTENIANCE DEDODT	7		
OUTAGAMIE COUNTY POWTS MAINTENANCE REPORT			
Property			
Owner(s): S GOTT VAN ASTEN			
Property Address: N1635 COUNTY ROCC System Type: SEPTIC TANK			
Town: UAN DEN BROEK Parcel ID# 200027700			
The purpose of this report is to comply with Section Comm 83.55, Wisconsin Administrative Code and Section 15, Outagamie County Sanitary Code. This report is NOT intended to fulfill the requirements of a septic system inspection for sale of property.			
I certify that I <u>PUMPED</u> the following volumes at the above location and the tank contents were disposed of pursuant to NR 113 requirements:	1		
Septic tank #1gal Septic tank #2gal Drywell lift stationgal			
Other – explain:			
Inspection of tank(s) and associated components in code compliant condition? Check Yes or No. Use back of page	7		
if more comments are necessary: Y N Manhole covers X Locks Y Buried			
Manhole covers X Locks A Dorner			
Riser Baffles X Warning Label X A			
Septic tank watertight Pump chamber watertight			
N/A N/A Is Laundry			
Alarm Working Alar			
Pump Working			
Surface ponding of sewage effluent or wastewater observed by tank(s) or absorption area: yesno^ (if yes, explain/diagram on back of report or attached aerial photo). Do tank(s) or drywell discharge into field tile or ditch? yes noX_ unknown			
Was drainfield located? yes no If yes, how was it located? Explain on back of report. Optional - if soil boring completed, please attach report.			
Dave VagGrall Vais Septic Service 2425 TYPE or PRINT name of Inspecting Person Vand Septic Service 2425 License Number			
Dane Von Misel 8-6-09 788.4991			
SIGNATURE of Inspecting Person Date of Inspection Phone Number			
Please return to: Outagamie County Zoning Administration 410 S. Walnut St			
Appleton WI 54911 (920) 832-5525			
This completed report with an <u>ORIGINAL</u> signature is required by this Department. A FAX OR PHOTOCOPY <u>IS NOT</u> ACCEPTABLE.			
$\overline{\langle}$			
FOR OFFICE USE ONLY			
(OUTAGAMIE COUNTY 410 S. WALNUT ST. APPLETON, WISCONSIN 54911			
Planning and zoning administration			

Project ID 1130-63-22, Parcel 2; N1635 CTH CC, Town of Vandenbroek, Outagamie County



Please have your pumper or inspector locate septic system components on this map using the provided legend symbols. When finished, please return this map, along with the attached green sheet, to the Outagamie County Zoning Department.

 TAX PARCEL NUMBER:
 200027100

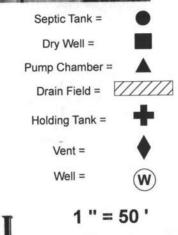
 SANITARY PERMIT #:
 00017291909

 PROPERTY ADDRESS:
 N1635 COUNTY RD CC

VANASTEN, SCOTT D & SHARI SCOTT D & SHARI VANASTEN N1635 COUNTY RD CC

KAUKAUNA WI 541300000

Project ID 1130-63-22, Parcel 2; N1635 CTH CC, Town of Vandenbroek, Outagamie County



AIR PHOTO TAKEN: APRIL 2005

BID FORM INSTRUCTIONS

(Please Read Carefully)

Option A: THE BIDDER INTENDS TO MAKE PAYMENT TO THE STATE OF WISCONSIN.

Option B: THE BIDDER INTENDS TO RECEIVE PAYMENT FROM THE STATE OF WISCONSIN.

- 1. Under the column entitled "Option A," insert the amount, if any, in numerals (dollars and cents) for each parcel that the <u>bidder intends to pay</u> the State of Wisconsin.
- 2. Under the column entitled "Option B," inset the amount, if any, in numerals (dollars and cents) for each parcel that the <u>bidder intends to be paid</u> by the State of Wisconsin.
- 3. A bid of \$0.00 is acceptable.
- 4. Bidder must bid on each parcel but only under one option per parcel.
- 5. A bid, which lists an amount under both options, will be considered an irregular bid and rejected.
- 6. Bidder must either leave blank or line out the blank under the option for which the bidder does not submit a bid.
- 7. The contract, if awarded, will be awarded based on the bid most favorable to the Department. A combined net bid is the difference between bids under Option A and Option B. Therefore, in the "Total Bid or Combined Net Bid" row on the Bid Proposal, if you bid under only one option for all parcels, enter the total amount. If you bid under Option A for some parcels and Option B for other parcels, enter the difference between the two bids. (Reference Article 6, Award of Contract)
- 8. The bid proposal shall remain completely intact when submitted.
- 9. A SEPARATE CERTIFIED CHECK, BANK'S DRAFT, BANK'S CHECK, OR POSTAL MONEY ORDER FOR THE BID AMOUNT IN THE "OPTION A" SUBTOTAL COLUMN SHALL BE ATTACHED TO THE BID PROPOSAL.
- 10. PROPOSAL GUARANTY (see Subsection 102.8 of the Standard Specifications). ONE OF THE FOLLWING NEEDS TO BE COMPLETED BY THE BIDDER AND RETURNED WITH THE BID PROPOSAL: (1) a properly executed Bid Bond (form to be used is found near the front of this proposal *do not* remove from bid proposal); or (2) a properly executed Annual Bid Bond (form to be used is found near the front of this proposal *do not* remove from bid proposal); or (2) a properly executed Annual Bid Bond (form to be used is found near the front of this proposal *do not* remove from bid proposal); or (3) a separate certified check, bank's draft, bank's check, or postal money order in the amount of the proposal guaranty that is to be attached to the second page of this bid proposal under "Please Attach Proposal Guaranty Here."

<u>Note</u>: Deposit a valid surety bond with the department in the amount designated on the bond form covering both performance and payment. Submit the contract bond on a department-furnished form. This is also stated in standard spec 103.5.

BID PROPOSAL

Project I.D. 1130-63-22, Parcel 1, 2031 Orange Lane, Town of Lawrence, Brown County

Project I.D. 1130-63-22, Parcel 2, N1635 CTH CC, Town of Vandenbroek, Outagamie County

		<u> </u>
Project/Parcel Number	Option A – Contractor to Pay WisDOT	Option B – Contractor to Receive Payment from WisDOT
1130-63-22, Parcel 1	\$	\$
1130-63-22, Parcel 2	\$	\$
Option A Total:	\$	
	Option B Total:	\$
	Total Bid or Combined Net Bid	\$
Instructions for specific informa	() Telephone Number reached during busi	with Area Code (where you can be ness hours)
the required asbestos r	Contractor is a Certified Asbestos Aba emovals under this contract, <u>OR</u> com	
IF APPLICABLE:	ed Asbestos Abatement Subcontra	ector to
perform the required asbestos		
Name:		
Address:		
\bigcap		
Phone:		
▼		

7

PLEASE ATTACH ADDENDA HERE

othorebund